BUILDING ICONS FOR THE NATION.

POTOTOTOTOTOT




ANNUAL REPORT

UltraTech Cement Limited

BIG IN YOUR LIFE



Cemen



Mr. Aditya Vikram Birla We live by his values. Integrity, Commitment, Passion, Seamlessness and Speed.

The Chairman's Letter to Shareholders

Dear Shareholder,

Global Economy:

The global economy recorded a healthy growth of 3.6% in 2018. During the second half of the year, however, the global economy lost some momentum, mainly on account of the increased trade frictions. between the US and China, and the tightening of financial conditions. International Monetary Fund (IMF) expects growth to decelerate to 3.3% in 2019 and its projections suggest that all three major engines of the global economy, viz. US, China and Euro area are likely to decelerate in 2019. On the positive side, however, IMF expects world economic output to recover and grow at 3.6% in 2020.

Of late, there have been a few growth-supportive factors such as the announcement of economic stimulus in China and halt to the process of monetary policy tightening in developed countries. But the business sentiment has become somewhat clouded with challenges arising from the apparent setback to the US-China trade talks, the spread of trade frictions to technology sectors and the increased intermingling of economic policies. These challenges signal that global commodity prices could be under pressure.



The Indian cement industry witnessed a year of favourable demand scenario, achieving double-digit volume growth, last seen in FY10. With healthy volume off-take and comparatively lesser new capacity addition of 12 mtpa during FY19, capacity utilisation for the industry improved to 71%, about 5% higher than the previous year.

Indian Economy:

Indian economy exhibited mixed record in the just concluded fiscal. GDP growth slowed from 7.2% in FY18 to 6.8% in FY19. Sub-par rainfall in 2018, tight financial conditions faced by the non-banking financial sector and moderation of external demand were the key challenges faced by the economy. Consumption growth declined during the second half of the year, but there were some signs of revival in the investment cycle, as the rate of gross fixed capital formation improved from 31.4% of GDP in FY18 to 32.3% in FY19.

Macroeconomic stability indicators broadly maintained their health. Low inflation has created the space for monetary policy easing, which will also help support growth revival. The fiscal deficit target for FY19 was adhered to, despite a shortfall in tax revenues. While the current account deficit was high at 2.6% of GDP during the first three quarters of FY19, the softness in international oil prices portends its narrowing in the coming quarters. Following the resounding political mandate for the ruling Government, expectations of further economic reforms and impetus to large infrastructure investments have been reinforced. These are reflected in strong inflows in the capital market, taking equity indices to record levels in the weeks following the general elections.

India's medium-term growth prospects continue to be robust. Significant reforms undertaken in the recent years such as GST and insolvency code would raise India's growth potential in the coming years, amplifying the effect of the long-term structural cornerstones of the Indian growth story such as demography and urbanisation. In the near-term, however, uncertainty over the forthcoming monsoon season and the heightened global risks present headwinds for FY20. Accordingly, the outlook for the Indian economy in FY20 is one of cautious optimism at this juncture.

Your Company's Performance:

The Indian cement industry witnessed a year of favourable demand scenario, achieving double-digit volume growth, last seen in FY10. With healthy volume off-take and comparatively

lesser new capacity addition of 12 mtpa during FY19, capacity utilisation for the industry improved to 71%, about 5% higher than the previous year.

During FY19, your Company put in an impressive performance attaining net revenues of US\$ 5.26 billion (₹ 36,775 crores) and EBITDA of US\$ 1.03 billion (₹ 7,227 crores).

The significant development of the year was the successful acquisition of Binani Cement Limited, renamed as UltraTech Nathdwara Cement Limited, having an installed capacity of 6.25 mtpa in India. The acquisition provides your Company access to large reserves of high-quality limestone. It also consolidates your Company's leadership in the fast-growing Northern and Western markets in the country. After completing quality upgradation, the "UltraTech" brand was successfully launched from the erstwhile Binani plants.

Your Company also commissioned a greenfield cement project of 3.50 mtpa at Manavar in Madhya Pradesh. With this, the total cement capacity for your Company has enhanced to 94.75 mtpa in India.

In the next fiscal, with the acquisition of Century Cement, we expect UltraTech's installed capacity to scale up to over 113 mtpa. It gives me great satisfaction to inform you that UltraTech is today the third largest cement company in the World, excluding China.

Your Company has also made rapid strides in its sustainability journey. UltraTech has a water-positive score of over 2.00 across its plants as appraised by DNV-GL, a global quality assurance and risk management company. Three of its integrated plants became water-sufficient as a first step towards becoming waterpositive in the foreseeable future.

Your Company has developed in-house technology to use all waste generated from the rejected concrete in the form of waste sludge or slurry for recycling into Ready Mix Concrete production. This technology is fully automated and enables the plant to be real zero discharge with no water and solid waste. This eliminates the cost of waste disposal and recycling material Your Company has also made rapid strides in its sustainability journey. UltraTech has a water-positive score of over 2.00 across its plants as appraised by DNV-GL, a global quality assurance and risk management company. I am proud to inform that your Company has commissioned the First Green RMC Plant by using the said technology in Mumbai, having zero discharge - A First of its kind RMC Plant in the World. generated out of the said process. The partial substitution of sand, fly ash and water makes it a sustainable business proposition.

I am proud to inform that your Company has commissioned the First Green RMC Plant by using the said technology in Mumbai, having zero discharge - A First of its kind RMC Plant in the World.

Outlook:

We remain optimistic in our outlook for the cement sector in FY20 and expect the industry to grow at 7 to 8%.

With a stable government at the Centre, we expect a renewed thrust on infrastructure development through the construction of roads, metro rail projects, airports renovation, irrigation projects etc. This augurs well for your Company. UltraTech, with its strategic expansion plans in the last three years, is well positioned to participate in the growth story of a rising India.

The Aditya Birla Group: In Perspective

The Aditya Birla Group in many ways is a proxy for a Rising India, given the diversified nature of our businesses.

FY19 has been one of strategic decisions and partnerships; with many transformational business transactions: Vodafone-Idea merger, purchase of Binani Cement, acquisition of Aleris in Metals and Soktas in Textiles. We have demonstrated the courage to think mega scale, to act decisively and to be calm in a volatile and changing environment. We have reaffirmed the commitment and trust that we can reinvent ourselves and be game changers in the industry. Consequently, we are globally the third largest cement company (outside of China), and among the top 3 telecom players in the world. We closed the year with revenues of US\$ 48.3 billion and an EBITDA of US\$ 6.1 billion.

We believe our people and people processes give us the definitive edge to manage scale and yet remain nimble to embrace change proactively.

On the people front, I am delighted to share that our robust people processes that have been the bedrock of our success over the years continue to evolve and stay contemporary. Let me give you a flavour of what we have accomplished and how it is making a difference. As a Group, we continue to be deeply invested in our talent pipeline across levels. At one level, we have on-boarded over 200 fresh recruits from top engineering and management institutes for premier trainee programs, and at the other end, we are actively building an internal talent pipeline in our businesses. Our Employee Value Proposition of 'A World Of Opportunities' is truly coming alive with this eclectic mix of experienced and young leaders. We have developed a robust leadership pipeline with a healthy ratio of 1:1 identified successors for more than 300 leadership roles across the Group.

Gyanodaya, the Aditya Birla Group Centre for Leadership Development continues to build curiosity for new learning, selfreflection and coaching in existing and future leaders. Broadbased leadership programs like Chairman Series brought 300 top leaders across the globe together on marketing, finance and strategy and built cohesion and cross-functional appreciation.

Functional Academies have been established in 5 distinct areas: Human Resources, Manufacturing, Sales / Marketing and Customer Centricity, Information Technology and Finance to develop cutting edge functional capabilities in these areas. Over the past three years, over 5,000 employees have refreshed their skills, thereby enhancing the functional design and experience across the Group.

ABG Core Conclave, of middle managers across businesses, enabled 3,000 managers and business leaders to share nuances and have candid conversations on missed opportunities and challenges ahead. This unique platform reinforced the One ABG connect, brought new perspectives and gave me a first-hand feel of the excitement, passion and commitment of our vibrant next generation leaders.

Businesses have adopted new areas like Robotic Process Automation, Artificial Intelligence, Machine Learning, Analytics, Design thinking. They are experimenting with the same in manufacturing processes, servicing customers, logistics, enhancing the agility of the business and turnaround times, dramatically.

I believe the real test of HR processes lies in advancing business outcomes, and we have demonstrated a track record of doing

ABG Core Conclave.....

reinforced the One ABG connect, brought new perspectives and gave me a first-hand feel of the excitement, passion and commitment of our vibrant next generation leaders. We are determined to innovate. We are determined to grow...... We move into 2019, with the confidence that we have the right capabilities not just to seize, but pounce on every opportunity that comes our way.

The best is yet to come.

just that. Greenfield projects were commissioned at earlier than planned time, and at a lower cost, acquired units were rebranded and recommissioned in days instead of months, earlier. While saving precious capital and related resources, these initiatives inspire confidence within the organisation and in the ecosystem.

The Aditya Birla Group, over the years, has institutionalised best practices that have led to efficiency, safety, sustainability, and stronger Businesses. We have systematically got the customer to the centre of our Business discussions. As we continue to strive on this front, we need to get closer to the end consumer and innovate continuously to ensure a faster growth trajectory. With this in mind, we have constituted the Central Innovation Team. This team will not only build the innovation framework and pipeline but also get an outside-in perspective to our Businesses. This team works closely with Business R&D and Marketing teams, Technology talent, and a strong team of Data scientists. We are also in the process of evaluating partnerships with Global Universities and Start-ups relevant to the sectors in which we operate. The intent is to shift the Centre of gravity of your Company closer to the consumer.

We are determined to innovate. We are determined to grow.

I am excited with the speed and precision with which we are transforming ourselves to be future-focused while remaining steadfast to our time-tested values. We move into 2019, with the confidence that we have the right capabilities not just to seize, but pounce on every opportunity that comes our way.

The best is yet to come. Thank you for your continuing support.

Yours sincerely,

Kumar Mangalam Birla

BOARD OF DIRECTORS

Kumar Mangalam Birla Chairman

Non-Executive Directors	Independent Directors	Executive Directors
Mrs. Rajashree Birla	Arun Adhikari	K. K. Maheshwari Managing Director
0. P. Puranmalka	Mrs. Alka Bharucha	K. C. Jhanwar
	G. M. Dave	Deputy Managing Director & Chief Manufacturing Officer
	Mrs. Sukanya Kripalu	Atul Daga
	S. B. Mathur	Whole-time Director & CFO
	Mrs. Renuka Ramnath	

COMMITTEES OF THE BOARD

Audit	Corporate Social Responsibility	Nomination, Remuneration & Compensation
S. B. Mathur	Mrs. Rajashree Birla	G. M. Dave
Mrs. Alka Bharucha	G. M. Dave	Arun Adhikari
G. M. Dave	K. K. Maheshwari	Kumar Mangalam Birla
Mrs. Renuka Ramnath	0. P. Puranmalka	
K. K. Maheshwari		
Stakeholders Relationship	Finance	Risk Management & Sustainabilit

Stakeholders Relationship

S. B. Mathur Mrs. Sukanya Kripalu K. C. Jhanwar

Arun Adhikari Mrs. Alka Bharucha Atul Daga

Risk Management & Sustainability

K. K. Maheshwari K. C. Jhanwar Atul Daga

Senior Management

Vivek Agrawal Group Executive President & Chief Marketing Officer

Pramod Rajgaria *President – International Operations*

Company Secretary

S. K. Chatterjee

Statutory Auditors

BSR & Co. LLP, *Chartered Accountants, Mumbai*

Khimji Kunverji & Co., Chartered Accountants, Mumbai

Registrar & Transfer Agent

Karvy Fintech Private Limited, Hyderabad Ramesh Mitragotri Chief Human Resource Officer Sujeet Jain Chief Legal Officer

Cost Auditors

D. C. Dave & Co., Cost Accountants, Mumbai

N. D. Birla & Co., Cost Accountants, Ahmedabad

Secretarial Auditor

BNP & Associates, Company Secretaries, Mumbai

Registered Office

'B' Wing, Ahura Centre, 2nd Floor, Mahakali Caves Road, Andheri (East), Mumbai 400 093. Tel: (022) 6691 7800/2926 7800 Fax: (022) 6692 8109. Website: <u>www.ultratechcement.com / www.adityabirla.com</u> CIN: L26940MH2000PLC128420

Registrar & Transfer Agent

Karvy Fintech Private Limited. "Karvy Selenium", Tower B, Plot No. 31-32, Gachibowli, Financial District, Nanakramguda, Hyderabad-500032. Toll Free No.: 1800 5724 001 Fax: +91 40 2342 0814 At UltraTech, growth is not just about the topline and bottomline.

It is about a number of continuing business-strengthening initiatives.

Expanding scale and presence across a wider geographic footprint

Strengthening market position

Improving processes and resource utilisation

Caring for employees, communities and the environment

These pillars help UltraTech 'Create a Sustainable Ecosystem'.

For today and tomorrow...

UltraTech Cement Limited The largest cement company in the second largest **cement market** in the world





Identity

UltraTech is among the largest global cement manufacturers and the largest manufacturer of grey cement, ready mix concrete and white cement in India.



Network

UltraTech's distribution network comprises a network of 49 cement plants, over 100 ready mix concrete plants, more than 650 warehouses and more than 200 railheads in India. UltraTech services 20,000 orders of different order sizes on a daily basis through a mix of logistical modes comprising rail, road and sea.



Capacity

UltraTech possesses a consolidated capacity of 102.75 million tonnes per annum of grey cement (including 4.00 million tonnes per annum under commissioning), a capacity of 0.68 million tonnes per annum of white cement and two wall care putty plants at the close of FY19.



Certifications

UltraTech's high quality standard has been accredited with the ISO 9001 certification for quality systems, ISO 14001 for environment management systems and OHSAS 18001 for occupational hazard and safety management systems.



UltraTech provides a range of products catering to various construction needs and requirements from foundation to finishing. The Company's 360-degree building solution makes it a dependable one-stop shop for every construction activity.

Respect

UltraTech is a founding member of the Global Cement & Concrete Association (GCCA), which intends to develop the cement sector's role in the over-arching cause of sustainable construction through collaborations with industry associations, architects and engineers.



ULTRATECH POSSESSES A CONSOLIDATED CAPACITY OF 102.75 **MILLION TONNES** PER ANNUM OF **GREY CEMENT, A** CAPACITY OF 0.68 **MILLION TONNES** PER ANNUM OF WHITE CEMENT AND A CAPACITY OF 0.85 **MILLION TONNES** PER ANNUM OF WALL CARE PUTTY AT THE CLOSE OF FY19.





Presence

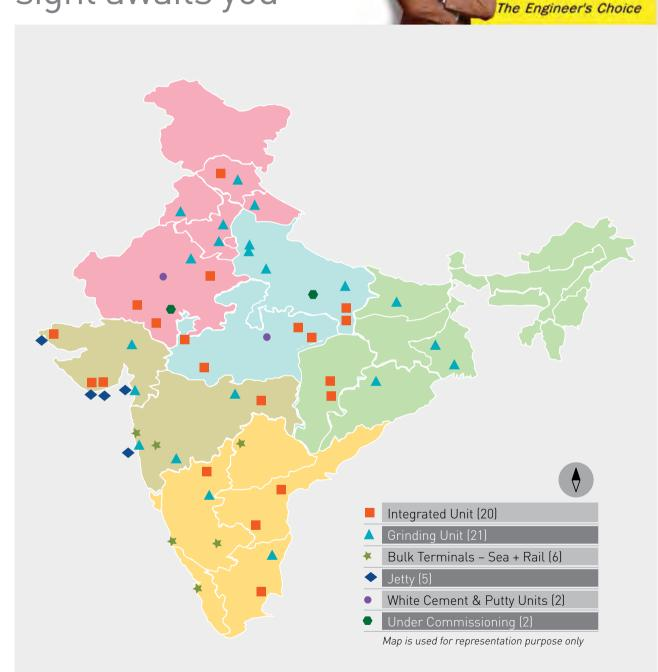
UltraTech enjoys an operational presence in five countries (India, UAE, Bahrain, Bangladesh and Sri Lanka), making it the third largest cement company globally (excluding China).

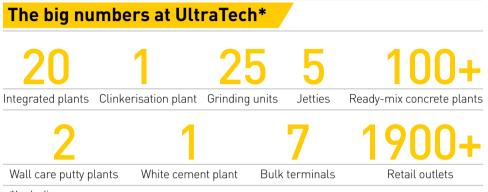
Branding

UltraTech is India's No 1 cement and concrete brand, not just that, it is the brand "Most recommended by Engineers & Architects" across the nation. The brand has been recognised as the 26th most valuable Indian brand across product /service categories by global brand consultancy "InterBrand" in their latest "Best Indian Brands 2019" report.

UltraTech Central The Engineer's Choice	CONCRETE SOLUTIONS The Engineers Choice	UltraTech Building products	UltraTech Solutions	Birla White Me whete count Ng. Kend of design
UltraTech Cement	UltraTech Concrete	UltraTech Building	UltraTech Building	Birla White Cement
Ordinary Portland	Ready-mix-concrete	Products	Solutions	White cement, wall
Cement, Portland	(RMC) and a range	Aerated Autoclaved	Offering a range of	care putty and white
Blast Furnace Slag	of value-added	Concrete blocks	construction products	cement-based
Cement, Portland	concrete varieties,	and dry mix	addressing pan-India	products.
Composite Cement	designed to address	products comprising	construction needs	
and Portland	typical application	waterproofing,	with 1,900+ outlets.	
Pozzolona Cement.	requirements.	grouting and plastering solutions.		

Wherever you go across India, a familiar sight awaits you






*Including overseas

Zonal presence							
Zones		Zonal capacity (MTPA)					
	UTCL capacity	UTCL market mix	Industry capacity [@]	UTCL share in Industry			
North	23.8	24%	102	23%			
Central	21.1*	21%	62	32%			
East	11.7	12%	92	13%			
West	21.7	22%	64	34%			
South	20.5	21%	159	13%			
All India	98.8	100%	480	20%			
Overseas	4.0						
Total	102.8						

*Including 4.0 mtpa under commissioning @ Source: Annual Reports and Analyst Reports



Our Integrated Value-Creation Report for FY19



enablersby a culture of product and pro- cess innovation, reflected in the launch of pre- mium products, improving capacity utilisation and the clinker to cement modefarted carbon footprint.India's largest cement manufacturer and one of the world's uct quality, customised application and other economies to enhance procurement and other economiesreferred supplier on account of its supplier on account of its supplication and other economies to enhance procurement and other economies to enhance procurement and other economies to enhance procuses on the development of new products and processes with a moderated carbon footprint.India's largest and one of the world's uct quality, customised application an engineer's preferred to protect not product.driven by its emplication and other assistance to protect not protourement an engineer's procurement an engineer's processes with a moderated carbon footprint.India's largest and one of the world's uct quality, customised an engineer's profuct.driven by its supplication an engineer's preferred to protect not preferred to protect not product.driven by its supplication an engineer's proturement but all its inhabitants.driven by its emplication after and proture of formance.works in addresset the qualit accost effec- to enhance proture of that extends beyond the product.driven by its supplication an engineer's product.driven by its enhance ta registant proture of to protect not product.driven by its supplication an engineer's p		alegy						
enablers enablersby a culture of product and pro- cess innovation, reflected in the and one of launch of pre- mium products, improving capacity utilisation and the clinker to cement oblending ratio.India's largest cement and one of supplier on account of its supplier on account of its supplication and other and other and other and other and other accounter to enhance cost-effec- tiveness.India's largest, lat supplication account of its supplication assistance to enhance cost-effec- tiveness.a preferred supplication and other and other and other and other and other to enhance cost-effec- tiveness.a preferred supplication to enhance cost-effec- to enhance cost-effec- to enhance to enhance cost-effec- tiveness.a preferred supplication to enhance cost-effec- to enhance cost-effec- to enhance cost-effec- to enhance cost-effec- to enhancea preferred supplication to enhance cost-effec- to enhance to enhance<		Innovate and excel					corporate	on value
issues product differen- addressed iation and carbon footprint reduction Capitals Manufactured, impacted Intellectual and Financial Financial Fina	-	by a culture of product and pro- cess innovation, reflected in the launch of pre- mium products, improving capacity utilisation and the clinker to cement blending ratio. The R&D team focuses on the development of new products and processes with a moderated carbon	India's largest cement manufacturer and one of the world's largest. It leverages procurement and other economies to enhance cost-effec-	a preferred supplier on account of its superior prod- uct quality, customised grades and application assistance that makes it an engineer's preferred choice. The result is a val- ue proposition that extends beyond the	reinforces its sustainable commitment through an enunciation of sustaina- bility-centric targets and commitment to protect not just the earth but all its	driven by its employees. Its competitive- ness is driven by passion, committment innovation, safety and outper-	works in 502 villages across the vicinity of its manu- facturing plants, touching the lives of more than 14 lakhs people. In FY19, UltraTech's CSR spend was a siza- ble ₹74.96	UltraTech addresses the quality conscious and premium cement con- sumer. The Company's products de- liver superior value and discover new price points.
impacted Intellectual and Financial And Social And Social And Human Manufactured and Social And Soc	issues	product differen- tiation and carbon	production	offerings and	Environment	safety culture, employee	Society	Consumer needs
		Intellectual and	Financial	Manufactured	Natural		Social	Intellectual, Manufac- tured and Social

How is UltraTech enhancing value?

Resources

Our strategy

Financial capital: The financial resources that we seek are based on funds we mobilise from investors, banks and financial institutions in the form of debt, equity or accruals. Effective use of funds raised is also part of effective financial capital management.

Manufactured capital: Our

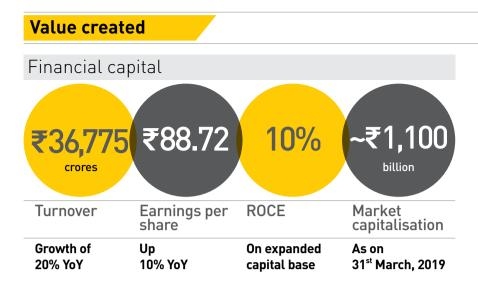
manufacturing assets, technologies, equipment for production and valueadded premium products constitute our manufactured capital. The logistics for the transfer of raw materials and finished products are integral to our manufacturing competence.

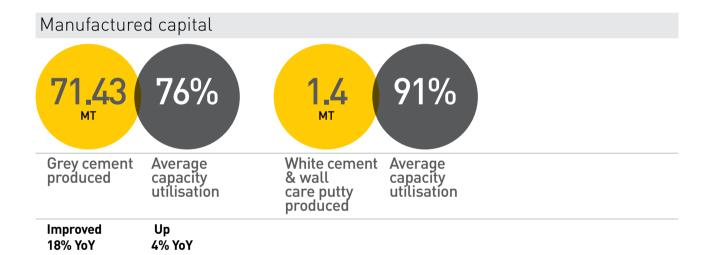
Human capital: Our management, employees and contract workers form a part of our workforce, experience, technical know-how and competence enhancing value.

Intellectual capital: Our focus on cost optimisation, operational excellence and acquired assets' integration capability, as well as our repository of proprietary knowledge account for our intellectual resources.

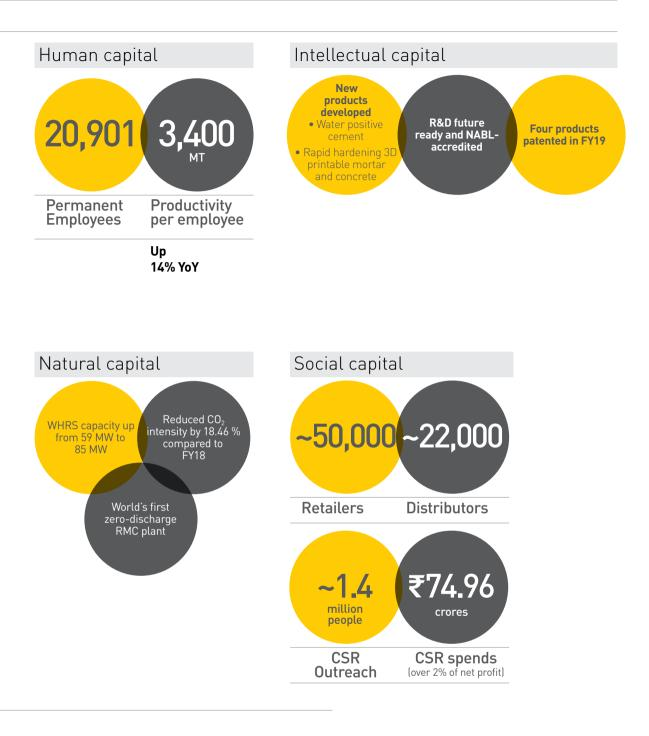
Natural capital: Adopting new technologies that are greener and cleaner. Relentless drive to reduce the consumption of fossil fuels and the use of alternative fuels.

Social and Relationship capital: Our relationships with communities and partners (vendors, suppliers and customers) influence our role as a responsible corporate citizen.













UltraTech A commitment to sustainability

AT ULTRATECH, WE BELIEVE THAT PROTECTING THE ENVIRONMENT IS NOT JUST A BUSINESS TACTIC OR STRATEGY – IT IS A PHILOSOPHY

The commitment to protect the environment is not just a response to a prevailing environment; it is a way of life and the right thing to do.

This commitment has been broadly and comprehensively enshrined in UltraTech's values.

At UltraTech, this philosophy is neatly encapsulated in a simple conviction: less is more.

We have implemented this conviction through the combination of the Three R's – Reduce, Re-use and Recycle. We endeavour to consume less of finite resources, re-use resources to the extent their residual life permits and maximise recycling.

Over the years, we have reinforced our sustainability commitment through an enunciation of sustainability-centric targets with the same seriousness that we bring to our financial numbers, delegation of responsibilities across teams, proactive investment in cuttingedge technologies and commitment to protect not just the earth but everyone who lives within.




UltraTech Creating a sustainable ecosystem through a stronger operational framework


AT ULTRATECH, WE HAVE ADDRESSED SUSTAINABILITY THROUGH A SINGULAR FOCUS ON AGGRESSIVE CAPACITY ACCRETION

This capacity aggression has been made in the last decade-and-a-half with the need to possess adequate cement capacity to service the growing appetite of the world's second-fastest-growing cement market.

The result is that UltraTech enhanced its manufacturing capacity from 31.1 MTPA in 2004 to 102.8 MTPA in 2019 (10% growth in the financial year under review). The compounded annual capacity growth of over 8% is considerably higher than the average national economic growth on the one hand and growth of the country's cement industry on the other.

The result is that in the world's second largest cement market, every fourth cement bag sold is an UltraTech.





UltraTech Strengthening sustainability through complementary and business-strengthening acquisitions

AT ULTRATECH, WE BELIEVE THAT ONE OF THE MOST EFFECTIVE MEANS OF ENHANCING OUR BUSINESS SUSTAINABILITY IS THROUGH COMPLEMENTARY ACQUISITIONS

These acquisitions represent a number of latent advantages.

One, they help service new geographies.

Two, they make it possible to add capacity in a fraction of the time that would have been required to commission a greenfield equivalent.


Three, prudent acquisitions bring a wealth of knowledge capital and distribution networks that are required to succeed in a competitive environment.

Four, acquisitions help plug strategic gaps that enhance the aggregate value of the whole beyond the simple addition of the constituents. Five, acquisitions make it possible to buy into assets and resource linkages at attractive valuations, strengthening overall competitiveness.

Lastly, acquisitions make it possible to raise operational efficiencies around UltraTech's high existing benchmarks, enhancing returns.

In the space of 15 years, UltraTech made five acquisitions aggregating 52 MTPA; 51% of the FY19 capacity was accounted by inorganic growth.

In doing so, UltraTech validated an enduring reality: that a prudent acquisition, when fused with a superior UltraTech way of doing things, represented a platform for profitable and sustainable growth.



UltraTech Strengthening sustainability through a moderating carbon footprint



AT ULTRATECH, WE BELIEVE THAT GREEN BUSINESS IS GOOD BUSINESS

This conviction is particularly relevant in a business that consumes finite mineral resources, consumes a vast quantum of power and emits greenhouse gases.

At UltraTech, we believe that our success is defined by moderating our carbon footprint on the one hand while scaling our manufacturing operations on the other.

At UltraTech, we have targeted a high standard of environmental compliance. We have endeavoured to reduce resource consumption in absolute terms even as our production has increased or generate a decline in our carbon footprint per unit of production.

This green commitment has been reinforced through specific Key Result Areas of our senior management. The result is an organisation-wide clarity on the extent we need to moderate our carbon footprint, by when and through which technologies.

UltraTech increased the share of alternative resources (slag, fly ash and industrial waste) from 14.2% to 16.2% in FY19 and achieved a thermal substitution rate of 3.9%.

In FY19, CO₂ intensity in the business declined from 625.7 kilograms per tonne of cementitious products to 618.86 kilograms per tonne (a ~25% decline since 1990). Specific greenhouse gas emissions declined 18.46% in FY19 over the previous year following a decline in the clinker factor.

This priority was extended to the UltraTech Ready Mix Concrete business as well. UltraTech was the first company in India to implement the Baton Wash (concrete recycling system) technology in 2011, moderating water consumption. UltraTech was also the first to implement the Filter Press Technology resulting in superior industrial waste management. This business is working on a novel approach to recycle solids and become a zero-liquid discharge plant. During the year under review, the manufacture of UltraTech Ready Mix Concrete entailed lower direct specific emissions by 6.17%.

UltraTech achieved a water-positive score of 2.18 across its plants (excluding international) as appraised by DNV-GL, a global quality assurance and risk management company. Rainwater harvesting across most units helped reduce groundwater dependence. Three of 19 integrated plants became water-sufficient as a first step towards becoming water-positive across the foreseeable future.

The knowledge-driven UltraTech took its green commitment ahead through the research-driven filing of four product patents. These patents validate the Company's capacity in utilising a declining quantum of natural resources (fossil fuels and limestone), moderated water consumption and the enhanced ability to utilise multi-industrial waste.

During the reporting period, UltraTech planted more than 314,208 saplings with a survival rate of 84.75%, making the world greener.

ULTRATECH, A SUSTAINABILITY THOUGHT LEADER

ULTRATECH'S SUSTAINABILITY FRAMEWORK IS ALIGNED WITH THE GLOBAL BENCHMARK.

THE COMPANY EMBRACED DEMANDING GLOBAL BENCHMARKS (WORLD BUSINESS COUNCIL FOR SUSTAINABLE DEVELOPMENT'S WATER, SANITATION AND HYGIENE) AND SCORED MORE THAN 1.86.

ULTRATECH JOINED EP100 INITIATIVE, AN INITIATIVE THAT CONVERGES GLOBAL ENERGY-SMART COMPANIES COMMITTED TO THE EFFICIENT USE OF ENERGY, LOWER GREENHOUSE GAS EMISSIONS AND EXTENSIVE RESPONSIBILITY ACROSS OPERATIONS.

BIG O

8.46%

Iargeted reduction in CO₂ intensity in FY19 when compared with FY06

25%

Targeted reduction in CO_2 intensity by FY21 compared with FY06

UltraTech Strengthening sustainability through enhanced energy-efficiency



AT ULTRATECH, WE BELIEVE THAT ENERGY EFFICIENCY REPRESENTS AN IMPORTANT DRIVER OF BUSINESS SUSTAINABILITY

There are good reasons for this.

One, electricity accounts for nearly 10% of the total cost of cement production, so even a reasonable consumption moderation can have a transformative impact on profitability.

Two, power generation in a cement company comprises the use of finite fossil fuels, so an improvement in the inputoutput ratio across a large production base reduces the carbon footprint.

Over the years, UltraTech has invested in a deeper organisational commitment and superior technology investment with the objective to enhance energy efficiency.


UltraTech has been a serious investor in waste heat recovery systems (WHRS) with the objective to channelise released energy into the system. During the year, UltraTech enhanced its WHRS capacity from 59 MW to 85 MW, a 44% increase. The waste heat converted into electricity accounted for ~8% of its power requirements during the year. UltraTech intends to increase it to around 12% over the next two years through capacity enhancements.

UltraTech's captive renewable capacity stands at 66.23 MW. It generated 35 million units of electricity from renewable sources during the year. UltraTech is a signatory of the EP100 and committed to double its energy productivity over the next 25 years.

UltraTech enhanced thermal power plant efficiency by reducing auxiliary power consumption by about 100 bps. The proportion of clean energy in the overall power mix increased to 8%. UltraTech's specific thermal energy consumption of around 708 kilocalories per kilogram of clinker is possibly among the lowest across any cement company in the world.

The result is that UltraTech achieved the Indian government's Perform, Achieve and Trade (PAT) target well ahead of schedule.

A new internal carbon (shadow) pricing mechanism has been introduced for evaluation of capital projects



UltraTech Strengthening sustainability through a safety-centric work culture

AT ULTRATECH, WE BELIEVE THAT SUSTAINABILITY IS NOT JUST ABOUT CARBON FOOTPRINT MODERATION; IT IS ABOUT HOW WE PROTECT OUR MOST VALUABLE CAPITAL – PEOPLE

At UltraTech, we drive sustainability through superior recruitment, training and retention.

The most effective way in which we can protect our knowledge capital is through their physical safety within our manufacturing-led workspace. As an extension of this conviction, we believe that the more we enhance our workplace safety, the stronger our framework for business sustainability.

At UltraTech, this safety priority has been consistently reinforced through a commitment to invest in the most secure technologies, create operating protocols, strengthen process compliance, periodically review performance, engage in cross-functional analysis, create a documentation backbone and analyse every deviation, an effective framework to maximise workplace safety.


During the year, UltraTech conducted 470,890 safety observations. Some 95% of the high-priority points identified during the audit carried out by crossfunctional teams and structural stability assessments carried out by third parties were immediately addressed.

The result is that UltraTech substantially moderated lost-time injury frequency during the year under review.

UltraTech – making societies sustainable

The Company undertook a women empowerment & engagement (wee) initiative to create a level playing field for all employees, irrespective of their gender.

UltraTech conducted an 18-month programme called SPRINGBOARD, based around training, mentorship and gender diversity.



UltraTech Strengthening sustainability through community engagement and welfare

AT ULTRATECH, WE BELIEVE THAT SUSTAINABILITY IS NOT ONLY ABOUT THE EARTH OR OUR PERFORMANCE; IT IS ABOUT COMMUNITIES

UltraTech possesses a long history of being engaged deeply with various communities, well before it became mandatory.

UltraTech's continuous, long-term and need-based response to the subject has helped touch the lives of many.

UltraTech's implementation is centred round two enablers - engagement and empowerment. It engages continuously with local communities to not merely understand their evolving needs but also to measure the impact of its engagement for prospective remedial action.

Based on its learnings, UltraTech empowers communities around holistic growth. As a result, the initiatives have comprised healthcare, education, infrastructure, sustainable livelihood and social reform, which represent an effective spectre of engagement to enhance rural prosperity. UltraTech's model of engagement with peripheral communities around its factories is partnership-based. It collaborates with social institutions district rural development authorities, local hospitals, healthcare institutions and district panchayats - to reach wider, deeper and longer. Monitoring mechanisms help enhance UltraTech's engagement efficiency; periodic community needs assessment makes it possible to align its programmes with community needs; its periodic impact assessment and social satisfaction survey establishes effectiveness.

UltraTech touched the lives of more than 1.4 million people across 502 Indian villages. Some 58 villages were selected to be transformed into model equivalents. In FY19, UltraTech's CSR spend was ₹74 crores.

By embedding community welfare into its business framework, UltraTech explores opportunities to make the act of living sustainable for millions. OUR OBJECTIVE: TO ACTIVELY CONTRIBUTE TO THE SOCIAL AND ECONOMIC DEVELOPMENT OF THE COMMUNITIES IN WHICH WE OPERATE AND, IN SO DOING, BUILD A BETTER, SUSTAINABLE WAY OF LIFE FOR WEAKER SECTIONS OF SOCIETY, HELPING RAISE THE COUNTRY'S HUMAN DEVELOPMENT INDEX.

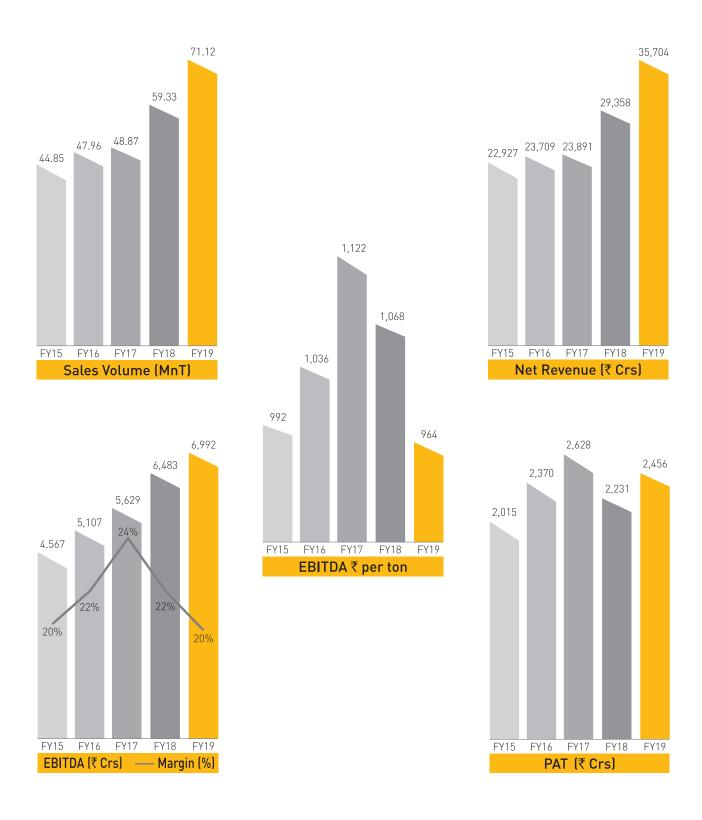
26,000 People benefited by

the Company's reverse osmosis plants providing safe drinking water

CONTENTS

02	Financial Highlights
04	Directors' Report and Management Discussion and Analysis
50	Report on Corporate Governance
68	Shareholder Information
79	Social Report
84	Sustainability and Business Responsibility Report
97	Independent Auditors' Report
108	Standalone Balance Sheet
109	Standalone Statement of Profit and Loss
112	Standalone Cash Flow Statement
114	Notes to Standalone Financial Statements
179	Consolidated Financial Statements

PERFORMANCE INDICATORS (STANDALONE)



FINANCIAL HIGHLIGHTS

Particulars	Units	2018-19 [#]	2017-18#	2016-17#
PRODUCTION (Quantity)				
- Clinker	Mn.T	52.96	45.41	37.10
- Cement	Mn.T	67.20	57.23	47.91
SALES (Quantity)	Mn.T	71.12	59.33	48.87
PROFIT & LOSS ACCOUNT				
Revenue Net of Excise Duty (Including Operating Income)	₹ Crs	35,704	29,358	23,891
Operating Expenses	₹ Crs	29,183	23,475	18,922
Operating Profit	₹ Crs	6,521	5,883	4,969
Other Income	₹Crs	471	600	660
EBITDA	₹ Crs	6,992	6,483	5,629
Depreciation / Amortisation	₹ Crs	2,010	1,764	1,268
EBIT	₹Crs	4,982	4,719	4,361
Interest	₹ Crs	1,419	1,191	571
Profit Before Tax	₹ Crs	3,562	3,528	3,790
Exceptional items Gain / (Loss)	₹ Crs	0,002	(226)	(14)
Profit after Exceptional items	₹ Crs	3,562	3,302	3,776
Tax Expenses	₹ Crs	1,107	1,071	1,148
Net Profit	₹ Crs	2,456	2,231	2,628
Cash Profit	₹ Crs	4,836	4,580	4,251
Proposed Dividend (incl. Dividend distribution tax)	₹ Crs	381	348	330
BALANCE SHEET	(015	001	040	000
Net Fixed Assets including CWIP & Capital Advances	₹ Crs	40,193	40,782	24,387
Investments (Non - Current & Current)	₹ Crs	9,212	6,163	9,409
Net Working Capital	₹ Crs	185	(438)	(956)
Derivative Assets (Net)	₹ Crs	20	10	115
Capital Employed	₹ Crs	49,610	46,517	32,955
Net Worth represented by:-	X 015	47,010	40,517	52,755
Equity Share Capital	₹ Crs	275	275	275
Reserves & Surplus	₹ Crs	27,673	273	23,667
Net Worth	₹ Crs	27,948	25,923	23,941
Loan Funds*	₹ Crs	18,118	17,420	6,240
Deferred Tax Liabilities	₹ Crs	3,544	3,174	2,774
Capital Employed	₹ Crs	49,610	46,517	32,955
RATIOS & STATISTICS	C UIS	47,010	40,517	52,755
EBITDA Margin	%	20%	22%	24%
Net Margin	%	20% 7%	8%	11%
Interest Cover (EBIT/Gross Interest)	Times	3.52	3.98	7.61
ROCE (EBIT/Average Capital Employed)	%	10%	10%	13%
Current Ratio	Times	1.02	0.94	0.85
	1			
Debt Equity Ratio (Net)	Times	0.53	0.46	(0.10)
Net Debt/ EBITDA	Times ₹/Shara	2.13		(0.43)
Dividend per share	₹/Share	11.50	10.50	10.00
Dividend Payout on Net Profit	% ₹/Chara	16%	16%	13%
EPS	₹/Share	89.48	81.27	95.74
Cash EPS	₹/Share	176.24	166.81	154.88
Book Value per share	₹/Share	1018	944	872
No.of Equity Shares	Nos. Crs	27.46	27.46	27.45

 * Short Term Borrowings and Current maturities of Long Term debts have been included in Loan Funds. Current maturities of Long Term debts have been excluded from Current Liabilities.
 # Based on IndAS Financials and remaining Financial figures are as per IGAAP

2015-16 [#]	2014-15	2013-14	2012-13	2011-12	2010-11	2009-10
	05 (0	04.50	04.85		0 / 55	
37.07	35.69	31.52	31.75	31.31	26.75	15.55
47.56	43.88	40.79	40.13	39.43	32.92	17.64
47.96	44.85	41.46	40.66	40.74	34.78	20.23
23,709	22,927	20,280	20,180	18,310	13,312	7,050
19,082	18,732	16,462	15,504	14,162	10,646	5,078
4,627	4,195	3,818	4,675	4,147	2,666	1,972
481	372	329	305	372	155	122
5,107	4,567	4,147	4,980	4,519	2,822	2,094
1,297	1,133	1,052	945	903	766	388
3,810	3,434	3,095	4,035	3,617	2,056	1,706
512	547	319	210	224	273	118
3,299	2,887	2,776	3,825	3,393	1,783	1,588
-	-	-	-	-	- 1.700	1 500
3,299	2,887	2,776	3,825	3,393	1,783	1,588
928	872	631	1,170	947	379	495
2,370	2,015	2,144	2,655	2,446	1,404	1,093
3,972	3,523	3,269	3,765	3,356	2,167	1,589
314	297	289	289	255	191	87
24,499	23,632	18,650	17,415	14,798	12,506	5,201
7,793	5,209	5,392	5,109	3,789	3,730	1,670
(574)	223	551	25	164	305	173
595						
32,313	29,064	24,593	22,549	18,750	16,541	7,044
274	274	274	274	274	274	124
21,357	18,583	16,823	14,961	12,586	10,392	4,484
21,632	18,858	17,098	15,235	12,860	10,666	4,402
8,250	7,414	5,199	5,409	4,153	4,145	4,807
2,432	2,792	2,296	1,906	1,738	1,730	831
32,313	29,064	24,593	22,549	18,750	16,541	7,044
02,010	27,001	2.1070	22,017			,10,1
22%	20%	21%	25%	25%	21%	30%
10%	9%	11%	13%	13%	11%	16%
7.23	5.83	7.81	12.23	13.82	7.46	12.53
12%	12%	13%	20%	20%	16%	25%
0.90	1.04	1.11	1.01	1.04	1.09	1.13
0.05	0.16	0.02	0.05	0.05	0.06	(0.003
0.23	0.64	0.09	0.14	0.14	0.23	(0.01
9.50	9.00	9.00	9.00	8.00	6.00	6.00
13%	15%	14%	11%	10%	14%	8%
86.37	73.44	78.21	96.87	89.26	62.74	87.82
144.74	128.41	119.22	137.36	122.48	95.14	127.65
788	687	623	556	469	389	370
27.44	27.44	27.42	27.42	27.41	27.40	12.45

DIRECTORS' REPORT AND MANAGEMENT DISCUSSION AND ANALYSIS

Dear Shareholders,

Your Directors present the Nineteenth Annual Report together with the Audited Accounts of your Company for the year ended 31st March, 2019.

OVERVIEW AND THE STATE OF THE COMPANY'S AFFAIRS

The global economy is estimated to grow at 3.3% in 2019, according to the International Monetary Fund ("IMF"). This comes on the back of two years of 'cyclical upswing'. However, as the IMF points out, this pace of expansion could be at risk on account of an increase in trade tensions, abrupt tightening of financial conditions and policy uncertainty across economies. Emerging economies though remain on a relatively strong growth trajectory, driven largely by robust domestic demand conditions.

The Indian economic growth forecast is estimated ~7.3% in FY20 as per IMF, benefiting from moderating oil prices and expected fiscal push. India is less exposed to a slowdown in global manufacturing trade growth than other major Asian economies and emerging markets and is poised to grow at a relatively stable pace. During FY19 (up to February, 2019), merchandise exports from India have increased 8.85% year-on-year to US\$ 298.47 billion, while services exports have grown 8.54% year-on-year to US\$ 185.51 billion. Net employment generation in the country reached a 17-month high in January, 2019. With a stable Government at the Centre, the country should continue on its path of economic reforms leading to an increase in employment opportunities and consumption.

The Indian cement industry witnessed another good year of favorable demand scenario. During FY19, industry achieved double digit volume growth, last witnessed in FY10. Commendable to note is the volume growth of ~13% achieved this year in continuation of ~ 9% growth in FY18.

Demand from infrastructure is witnessing growth at a fast pace, backed by Government's thrust on infrastructure development viz. construction of roads, metro rail projects, airports renovation, irrigation projects etc. Besides, there has been a significant improvement in low-cost houses constructed under the Pradhan Mantri Awas Yozana ("PMAY") in rural areas. The government has successfully achieved its target of constructing 10 million houses in Phase I and has accelerated the target for Phase II to 18.5 million houses by FY22. Similarly, the affordable housing segment in the urban areas also gained momentum in the last year. On the individual home building ("IHB") front, the rural housing market has shown demand traction in major markets; however, Tier 2 and Tier 3 urban markets are yet to pick-up. In Tier 1 or metro cities, with the stabilisation of RERA, urban demand has witnessed some improvement.

With healthy volume off-take and comparatively lesser new capacity addition of 12 MTPA during FY19, capacity utilisation for the industry improved to 71%, about 5% higher over the previous year. This is expected to improve further on likely sustained demand growth with incremental new supplies at a slower pace vis-à-vis increment demand.

It is against this background, that we share your Company's performance during FY19.

BUSINESS PERFORMANCE

Production and Capacity Utilisation (grey cement):

Particulars	FY19	FY18	% change
Installed capacity (MTPA)	88.50	85.00	4
Production (MMT)	67.20	57.23	17
Capacity Utilisation	76%	71%	5

MTPA – Million Metric Tonnes Per Annum.

MMT- Million Metric Tonnes.

During the year, your Company commissioned a greenfield cement capacity of 3.50 MTPA at Manavar, District Dhar, Madhya Pradesh, taking its total capacity to 88.50 MTPA. Besides this, your Company also completed the acquisition of Binani Cement Limited ("BCL"), renamed as UltraTech Nathdwara Cement Limited ("UNCL"), having an installed capacity of 6.25 MTPA in India. With this, the total cement capacity for your Company has enhanced to 94.75 MTPA in India and along with its other subsidiary Star Cement the total capacity of your company stands at 98.75 MTPA. UNCL has operations in UAE and China with a total capacity of 5.2 MTPA. These companies are held for disposal and hence not counted as part of your Company's total capacity.

Cement production jumped 17% from 57.23 million tonnes in the previous year to 67.20 million tonnes. The increase in production is on account of healthy cement demand growth and benefit from increased utilisation of the capacities acquired in FY18, where utilisation improved from 53% in the previous year to 72%. Capacity utilisation also improved 5% on expanded capacity base.

With the successful integration of the acquisition completed in June, 2017 and subsequent improvements carried out, these plants are now operating in line with the existing plants of your Company. A planned shutdown was undertaken at one of the acquired plants in Madhya Pradesh for cost improvements, the benefits of which will be fully achieved in Q1FY20. Having achieved a cash break even already, the acquisition is now on course to achieve a PBT break even. The acquisition is generating incremental earnings as planned, which are growing month on month. As the next phase of improvement, it is now proposed to invest in Waste Heat Recovery Systems ("WHRS").

Figures in MM						
Particulars	FY19	FY18	% Change			
Domestic Sales	69.52	57.75	20			
Exports & Others	3.00	2.90	3			
Total Sales Volume	72.52	60.65	20			

Domestic sales volume registered a 20% growth, which is higher as compared to likely industry growth of ~ 13%. Some of the key drivers are:

- (i) Full year benefit of acquired capacity coupled with increased utilisation level;
- Increased rural penetration, with higher contribution from UltraTech Building Solutions ("UBS"). There are altogether 1,915 such outlets, with 300 being added during FY19;
- (iii) higher demand from institutional segment, where UltraTech is the most preferred brand; and
- (iv) Additional sales volume upon acquisition of UNCL w.e.f. 20th November, 2018.

				(₹ in crores)
	Stand	alone	Consol	idated
	FY19	FY18	FY19	FY18
Net Turnover	35,105	28,930	36,775	30,541
Domestic	34,603	28,455	34,626	28,455
Exports	502	475	2,149	2,086
Other Income	1,070	1,027	1,042	1,026
Total Expenditure	29,183	23,475	30,591	24,833
Profit before Interest, Depreciation and Tax (PBIDT)	6,992	6,483	7,226	6,734
Less: Depreciation	2,010	1,764	2,140	1,848
Profit before Interest and Tax (PBIT)	4,982	4,719	5,086	4,885
Interest	1,419	1,191	1,548	1,237
Profit before Impairment and Tax Expenses / share in	3,562	3,528	3,538	3,648
profit of Associates				
Stamp duty on acquisition of assets	-	(226)	-	(226)
Impairment of assets	-	-	-	(75)
Impairment on deconsolidation of subsidiary	-	-	-	(46)
Profit before Tax Expenses	3,562	3,302	3,538	3,301
Tax Expenses	1,106	1,071	1,106	1,077
Profit after tax	2,456	2,231	2,432	2,224
Profit attributable to Non-controlling Interest	-	-	(3)	2
Profit attributable to Owner of the parent	2,456	2,231	2,435	2,222

FINANCIAL PERFORMANCE

Net Turnover:

Your Company's Net Turnover at ₹ 35,105 crores is higher over the previous year, driven by higher sales volume and improvement in cement prices.

Other Income:

Other income is higher compared to the previous year due to an increase in State Industrial incentives benefit consequent to the commissioning of capacity in Madhya Pradesh and full year benefits from the acquired capacities.

Operating Profit (PBIDT) and Margin:

PBIDT for the year at ₹ 6,992 crores is higher by 8% over the previous year. Operating margin declined marginally due to increase in operating costs.

Cost Highlights:

(i) Energy Cost:

Overall energy cost rose 14% from ₹ 938/t to ₹ 1,068/t, attributable to an increase in pet coke and coal prices. Imported pet coke prices rose 6% from US\$ 96/t to US\$ 102/t coupled with the impact of currency depreciation of 8% over previous year and full year impact of hike in import duty on pet coke from 2.5% to 10% w.e.f. December, 2017. Consequently, effective landed cost of imported pet coke in energy terms increased more than 20% over the previous year. Compared to imported pet coke, the average price increase for domestic pet coke was higher at 27%, which forms over 60% of total power consumption during FY19.

To curb the impact of the increase in fuel prices, your Company continuously works on efficiency improvement. Key initiatives towards these are:

 Focus on increasing usage of renewable energy (WHRS, Solar and Wind power), the total share of which increased to 8.5%, which was 100 bps higher over the previous year. During the year, your Company commissioned 26 MW of WHRS capacity, which is under ramp-up and the full benefit of which will be realised from FY20 onwards. Your Company is further setting up 46 MW of WHRS capacity, expected to be commissioned in FY21. This would cater to ~ 12% of your Company's current total power requirement;

- Entering into agreements with third parties for procuring solar power under 'Group captive scheme', which are under implementation. The overall capacity of such tie-ups will increase from 62.5 MW to over 500 MW by end of FY21 and cater to ~ 10% of the total power requirement;
- Use of low cost fuels viz. industrial waste increased from 3% in the previous year to 3.3%. Around 3.48 LMT industrial waste has been used in the kilns;
- Power consumption improvement by 100 bps;
- Improved thermal power plant efficiency by reducing auxiliary consumption power.

(ii) Input material cost:

Raw materials cost saw an increase of 4% from ₹ 473/t to ₹ 491/t due to increase in slag, iron ore, aluminous clay and fly-ash prices and additional limestone on transfer of lime stone mines in your Company's name.

To mitigate the impact of the rise in raw material prices, your Company is working on identifying new sources of materials and alternative low costs materials. Besides, increasing the clinker to cement conversion ratio with the launch of new products, including composite cement have been started.

(iii) Freight and Forwarding expenses:

Logistics cost increased from ₹ 1,124/t to ₹ 1,170/t, due to an increase in diesel prices by 16%.

Increase in cost on account of higher diesel prices was partially negated with optimisation of lead distance, realising synergy benefit from the acquisition and commissioning the 3.5 MTPA capacity in the State of Madhya Pradesh. During the year, your Company has reduced the overall lead distance by ~ 5% over the previous year and 10% since June, 2017.

(iv) Employee costs:

Employee cost went up by 13% from ₹ 1,706 crores in the previous year to ₹ 1,926 crores. This was on account of normal annual increments, commissioning of new plants and full year impact of the cost of employees from the acquisition in June, 2017.

Depreciation:

Depreciation for the year at \gtrless 2,010 crores is higher by $\end{Bmatrix}$ 246 crores over the previous year, mainly on account of the full year impact of the acquisition and capitalisation of new capacity.

Finance Cost:

Increase in finance cost from \mathbf{T} 1,191 crores to \mathbf{T} 1,419 crores relate to the full year impact of the acquisition and additional debt taken during the year for acquiring UNCL.

Your Company does not accept any fixed deposits from the public falling under Section 73 of the Companies Act, 2013 ("the Act") and the Companies (Acceptance of Deposits) Rules, 2014.

Credit rating:

Your Company has adequate liquidity and a strong Balance Sheet. CRISIL and India Ratings and Research have re-affirmed their credit rating as CRISIL AAA and IND AAA for Long Term and CRISIL A1+ and IND A1+ for Short Term respectively.

Income Tax:

Income tax expenses increased in line with an increase in taxable income.

Net Profit:

Profit after tax increased by 10% from ₹ 2,231 crores to ₹ 2,456 crores.

Significant changes in key financial ratios, along with detailed explanations:

There have been no significant changes (more than 25%) in the key financial ratios as indicated below:

Particulars	FY19	FY18	% Change
Debtors Turnover (Days)	22	21	3.96
Inventory Turnover (Days)	41	46	(11.86)
Interest Coverage Ratio	3.50	3.96	(11.61)
Current Ratio	1.02	0.94	8.15
Debt Equity Ratio (Gross)	0.65	0.67	(3.52)
Debt Equity Ratio (Net)	0.53	0.46	15.05
Operating Profit Margin (%)	18.57	19.73	(1.15)
Net Profit Margin (%)	7.00	7.48	(0.49)
Return on Net Worth (%)	9.12	8.95	0.17

Cash Flow Statement

	[₹	in crores)
	FY19	FY18
Sources of Cash		
Cash from operations	5,800	4,885
Non-operating cash flow	285	192
Proceeds from issue of share capital	5	16
Proceeds from sale of investment (net)	-	3,540
Increase in Borrowings	710	-
Total	6,800	8,633
Uses of Cash		
Net capital expenditure	1,527	1,836
Increase in investment	2,653	-
Increase in working capital	464	1,267
Repayment of borrowings (net)	-	4,027
Interest	1,373	1,159
Dividend	346	331
Purchase of Treasury Shares	81	_
Total	6,444	8,620
Increase / (Decrease) in cash & cash equivalents	356	13

Sources of Cash

Cash from operations:

Cash from operations was higher compared to the previous year, on account of higher sales volume.

Non-Operating Cash Flow:

Cash from non – operations was higher due to higher interest income.

Borrowings:

During the year, your Company raised ₹ 5,360 crores for the refinancing of loans availed / transferred for the acquisition of Jaiprakash Associates Limited and Jaypee Cement Corporation Limited's cement capacity. Your Company raised ₹ 1,500 crores, which is placed with UNCL as intercorporate deposits for repayment of financial and operational creditors. Your Company availed ₹ 245.32 crores as interest free loan under an incentive scheme of a State government and repaid existing long-term borrowings of ₹ 884 crores in line with the agreed repayment schedule.

Uses of Cash

Net Capital Expenditure:

Your Company spent over ₹ 1,600 crores on various capex during the year, primarily towards:

- completing work remaining on the green field plant at Manavar, District Dhar, Madhya Pradesh, commissioned during Q1FY19;
- ongoing capex at Bara Grinding Unit, expected to be commissioned by Q2FY20;
- WHRS currently work is in progress at 4 different plant locations, to be operational by FY21; and
- other modernisation capex schemes.

Increase in Investments:

Your Company completed the acquisition of UNCL under the provisions of the Insolvency and Bankruptcy Code, 2016. Upon infusion of funds to the extent of ₹ 3,400 crores; taking over management control and re-constitution of the Board of Directors; UNCL became a wholly-owned subsidiary of your Company w.e.f. 20th November, 2018.

Increase in Working Capital:

Working capital increased on account of an increase in inventory, trade receivables, outstanding incentive receivables under State Industrial Investment Promotion Schemes and upfront royalty payment for the transfer of mines.

Purchase of Treasury Shares:

The UltraTech Employee Welfare Trust constituted in terms of your Company's Employee Stock Option Scheme, 2018 ("ESOS 2018") acquired equity shares of your Company to be allotted to eligible employees under ESOS 2018. As per the Ind AS, purchase of own equity shares are treated as treasury shares.

Transfer to General Reserve:

Your Company proposes to transfer an amount of ₹ 1,800 crores to the General Reserves.

DIVIDEND

Your Directors have recommended a dividend of ₹ 11.50 per equity share (₹ 10.50 per equity share in the previous year) of ₹ 10/- each for the year ended 31st March, 2019. The dividend distribution would result in a cash outgo

of ₹ 380.76 crores (including tax on dividend of ₹ 64.92 crores) compared to ₹ 347.61 crores (including tax on dividend of ₹ 59.27 crores) paid for FY18.

In terms of the provisions of Regulation 43A of the Securities and Exchange Board of India (Listing Obligations and Disclosure Requirements) Regulations, 2015 ("Listing Regulations") your Company has formulated a dividend distribution policy. The policy is given in **Annexure I** to this Report. It is also accessible from your Company's website <u>www.ultratechcement.com</u>.

CAPITAL EXPENDITURE PLAN

Your Company commissioned a greenfield capacity of 3.5 MTPA at Manavar District – Dhar, Madhya Pradesh in June, 2018. This project went on stream in a record time of less than 365 days, setting a global benchmark for size of such capacity. The plant has already scaled up to full capacity and Clinkerisation section operated at 100% during Q4 FY19.

Work on the 4.0 MTPA Bara Grinding unit is now progressing satisfactorily and is expected to be commissioned by Q2 FY20.

Your Company has a current cement capacity of 94.8 MTPA in India, which will be augmented to 98.8 MTPA in India post commissioning of the Bara capacity.

Your Company has further plans to spend ~ ₹ 2,000 crores in FY20, related to remaining work at Bara, WHRS projects, development of coal block at Bicharpur, packaging terminal at Mumbai, wall care putty projects and other normal maintenance capex.

CORPORATE DEVELOPMENT

UltraTech Nathdwara Cement Limited:

The National Company Law Appellate Tribunal ("NCLAT") by its order dated 14th November, 2018 approved your Company's Resolution Plan for acquiring BCL under the provisions of the Insolvency and Bankruptcy Code, 2016, as amended. BCL became a wholly-owned subsidiary of your Company w.e.f. 20th November, 2018 and it was re-named UltraTech Nathdwara Cement Limited, w.e.f. 13th December, 2018.

The acquisition provides your Company access to large reserves of high quality limestone. It consolidates your Company's leadership in the fast growing Northern and Western markets in the country. Major overhauling of the plants was undertaken in Q4FY19 to improve production efficiencies. The plants have been ramping up on capacity utilisation, achieving 72% in the month of March, 2019. After completing quality upgradation, the *UltraTech* brand has been successfully launched from the plants. UNCL has a capacity of 6.25 MTPA in the State of Rajasthan.

<u>Scheme of Demerger – Century Textiles and Industries</u> <u>Limited:</u>

Your Company's Board of Directors approved a Scheme of Demerger amongst Century Textiles and Industries Limited ("Century"), your Company and their respective shareholders and creditors ("the Scheme"). In terms of the Scheme, Century will demerge its cement business into your Company. Century's cement business consists of 3 integrated cement units in Madhya Pradesh, Chhattisgarh and Maharashtra and a grinding unit in West Bengal. In terms of the Scheme, your Company will issue 1 (one) equity share of face value of ₹ 10/- each for every 8 (eight) equity shares of Century of face value of ₹ 10/- each to the shareholders of Century. The Scheme having received the approval from the stock exchanges, Competition Commission of India and the shareholders, is now awaiting approval of the National Company Law Tribunal, Mumbai Bench and other regulatory authorities as may be required.

Upon completion of the acquisition of Century's cement assets, your Company's total capacity will reach 113.35 MTPA.

CORPORATE GOVERNANCE

Your Directors reaffirm their continued commitment to good corporate governance practices. During the year under review, your Company was in compliance with the provisions relating to corporate governance as provided under the Listing Regulations. The compliance report is provided in the Corporate Governance section of this Annual Report. The auditor's certificate on compliance with the conditions of corporate governance of the Listing Regulations is given in **Annexure II** to this Report.

EMPLOYEE STOCK OPTION SCHEMES ESOS-2006

Under ESOS-2006, the Nomination Remuneration and Compensation Committee ("NRC Committee") has allotted a total of 286,504 equity shares of ₹ 10/- each of your Company.

ESOS-2013

During the year, 21,539 Stock Options and 6,207 Restricted Stock Units ("RSUs") have been vested in eligible employees. The NRC Committee allotted 28,735 equity shares of ₹ 10/- each of your Company upon exercise of Stock Options and RSUs by the employees. The paid-up equity share capital of your Company increased from 27,46,13,985 equity shares of ₹ 10/- each to 27,46,42,720 equity shares of ₹ 10/- each.

ESOS-2018

The Board of Directors of your Company have, based on the recommendation of the NRC Committee, approved formulation of a new scheme viz. 'UltraTech Cement Limited Employee Stock Option Scheme 2018' ("ESOS -2018") in terms of the Securities and Exchange Board of India (Share Based Employee Benefits) Regulations, 2014 ("the SEBI SBEB Regulations"). ESOS-2018 will be administered by the NRC Committee through a trust, viz. the UltraTech Employee Welfare Trust. Shareholders of your Company have by resolution dated 4th October, 2018 approved ESOS-2018. The NRC Committee has on 18th December, 2018 formulated ESOS-2018 and granted 158,304 Stock Options at an exercise price of ₹ 4,009.30/- per Stock Option exercisable into the same number of equity shares of ₹ 10/- each and 43,718 RSUs at an exercise price of ₹10/- each.

In terms of the provisions of the SEBI SBEB Regulations, the details of the Stock Options and RSUs granted under the above mentioned Schemes are available on your Company's website viz. <u>www.ultratechcement.com</u>.

A certificate from the Statutory Auditor on the implementation of your Company's Employee Stock Option Schemes will be placed at the ensuing Annual General Meeting ("AGM") for inspection by the Members.

AWARDS

Your Company's efforts in various areas of its operations continue to receive recognition. Some of the prestigious awards and recognition conferred on your Company during the year comprise of:

- Silver Prize in '6th FICCI Quality Systems Excellence Awards 2018' in the Large Category Manufacturing Sector – Aditya Cement Works;
- CII-ITC Sustainability Awards-2018, Government of India – Aditya Cement Works;

- CII-ITC Sustainability Awards (Commendation for Significant Achievement in Environment Management Category) – Vikram Cement Works;
- ET Now CSR Leadership Award, Concern for health 2019 Dhar Cement Works;
- Golden Peacock Award Environmental Management, Ready Mix Concrete ("RMC");
- Ramkrishna Bajaj National Quality Award Certificate of Merit, RMC;
- Ramkrishna Bajaj National Quality Award Best Practice in Manufacturing Sector, RMC;
- Economic Times Innovation Award Innovation for Sustainability; RMC.

RESEARCH AND DEVELOPMENT

Your Company's Research and Development ("R&D") focused on the development of new types of products, processes and technologies in line with current and futuristic customer requirements. It provided topclass scientific and technical support to various manufacturing Units, Key Account customers, Marketing, RMC and Corporate Cells. Your Company's R&D tracked global developments in the fields of cement, concrete and construction materials to ensure it remains at the highest level of scientific and technical progress. Customers, Sustainability, Innovation, Quality and Profitability are key attributes of all R&D projects. These have resulted in process optimisation and debottlenecking, natural raw materials preservation and promotion of alternative raw materials, while complying with quality and environmental norms. It not only explored newer ways of preserving the environment and non-renewable resources but also encouraged all stakeholders to utilise resources responsibly. Towards this end, your Company's R&D has developed premium products that extend the life of limestone deposits, reduce clinker factor, save fossil energy, while ensuring top product attributes and functionality.

Your Company's R&D has developed new products like low clinker composite cement, red mud based cement, crack resisting cement, water repelling cement, masonry cement, a series of ultra-lightweight concrete as per ISO standards, a series of high impact resistance concrete for special applications and a series of cement grinding aids and concrete admixtures. It has also developed and patented the following products:

- Water positive cement;
- Fire resisting cement and concrete;
- Rapid hardening 3D printable mortar and concrete;
- Red mud based cementitious material.

Your Company's R&D is future-ready and already National Accreditation Board for Testing and Calibration Laboratories ("NABL") accredited. It has enhanced its capabilities in Pollution Abatement and Carbon Capture, Nanotechnology of Cement and Concrete, Concrete Durability, Concrete Rheology, 3D printable Concrete, Geopolymer Concrete, Modelling Cement & Concrete hydration and Chemical Admixtures for cement and concrete.

Your Business R&D actively and closely collaborates with the Aditya Birla Science and Technology Company Private Limited ("ABSTCPL") and Academia, and represents your Company in national and international scientific and technical forums.

SUSTAINABILITY

It has always been your Company's endeavor to enhance its environment conservation measures, continue to be profitable and sensitive towards societal wellbeing. Your Company has been consistently adopting new technologies that are cleaner and greener. Your Company's plants and processes are constantly driven to become more energy efficient, given its guest to become better stewards of natural resources. With its thrust on the use of alternative fuels, your Company has been relentlessly striving to reduce consumption of fossil fuels by substituting these with wastes from other industries. These efforts have resulted in around 3% of your Company's fuel requirements being met through the use of alternative fuels. Your Company also continues to increase the use of renewable energy as part of its energy mix. It is currently exploring further opportunities for purchase of green power as well as investment in solar and wind generation.

Your Company has set a target to reduce its CO_2 intensity by 25% by FY21, as compared to FY06. During the year, your Company cut its CO_2 intensity by 18.65% compared to FY06. In energy efficiency, your Company has overachieved the target set by the Government of India for the first Perform, Achieve and Trade ("PAT") cycle.

As part of its continuing initiatives in sustainable growth, your Company has commenced valuation of carbon emissions with the introduction of shadow price of USD 10 per tCO_2 which will enable it to consider the impact on environment of any project / proposed capex in its evaluation and decision making.

HUMAN RESOURCES

The employees of your Company are the pillars of its success and growth. After a phase of rapid growth through acquisitions, your Company's larger employeebase focused on realignment of their work objectives and in setting audacious goals to support business growth. Your Company continued to invest in building talent from within, through a structured process of identification and development in preparation for roles required by your Company, as it grows. Employees are proud to be part of your Company and are engaged to deliver high performance. Employees have also played a voluntary role in community work across manufacturing Units and during natural calamities such as the Kerala floods.

As on 31st March 2019, your Company's employee strength stood at 19,557 employees.

SAFETY

Safety is an integral part of your Company. With a view to further strengthen focus, safety standards have been revised to make them more effective. Standard champions' training is organised to enhance the capability of our internal trainers on safety standards and percolate the learnings down the line. In addition to the existing 7 (seven) safety sub-committees, 2 (two) more project safety and mines safety sub-committees have been constituted and regular review is conducted to track progress of defined key performance indicators of these sub-committees. Your Company's Managing Director chairs the Occupational Health and Safety Board to closely review the safety performance once every two months and decide the next course of action to ensure that each and every person working for and on behalf of your Company remains safe always. Surprise safety audit by external expert agencies and Second Party Safety Audits have been carried out at various units to evaluate the extent of safety system implementation. Further, Safety observation systems for identifying unsafe acts and conditions have been further strengthened. As structural stability is critical from a safety point of view, almost all high-priority action points recommended in structural stability assessment have been completed to ensure that structures at your Company's Units are safe. To take your Company's safety culture to the next higher level, theme-based safety campaigns have been driven across the organisation with an aim to further improve awareness amongst your Company's own and contract employees about various elements of safety.

CORPORATE SOCIAL RESPONSIBILITY

In terms of the provisions of Section 135 of the Act read with the Companies (Corporate Social Responsibility Policy) Rules, 2014, the Board of Directors of your Company has constituted a Corporate Social Responsibility ("CSR") Committee which is chaired by Mrs. Rajashree Birla. The other Members of the Committee are Mr. G. M. Dave, Independent Director; Mr. O. P. Puranmalka, Non-Executive Director and Mr. K. K. Maheshwari, Managing Director. Dr. Pragnya Ram, Group Executive President, CSR is a permanent invitee to the Committee. Your Company also has in place a CSR Policy which is available on your Company's website viz. <u>www.ultratechcement.com</u>.

Your Company's CSR activities are focused on Social Empowerment and Welfare, Infrastructure Development, Sustainable Livelihood, Health Care and Education. Various activities have been initiated during the year in neighbouring villages around its plant locations. It infused ₹ 74.96 crores, being over 2% of the average net profits of the last three years for the purposes of CSR.

A report on CSR activities is attached as **Annexure III** forming part of this report.

SUBSIDIARY, JOINT VENTURE OR ASSOCIATE COMPANIES

In the matter of your Company's wholly-owned subsidiary, Gotan Lime Stone Khanij Udyog Private Limited ("GKUPL"), the Supreme Court of India has directed the State of Rajasthan to frame and notify its policy relating to transfer of mining lease and thereafter pass appropriate order in respect of the mining lease of GKUPL. The State Government has notified the new policy related to transfer of new mining lease, based on which your Company has requested the Government to consider reinstatement of the mines in its favour.

The audited financial statements of your Company's subsidiaries and joint ventures viz. Dakshin Cements Limited, Harish Cement Limited, GKUPL, Bhagwati Lime Stone Company Private Limited, UNCL, UltraTech Cement Middle East Investments Limited, UltraTech Cement Lanka (Pvt.) Limited, PT UltraTech Mining Indonesia and PT UltraTech Investments Indonesia as well as related information are available on the website of your Company viz. <u>www.ultratechcement.com</u> and also available for inspection during business hours at the registered office of your Company.

Any Member who is interested in obtaining a copy of the audited financial statements of your Company's subsidiaries may write to the Company Secretary at the Registered Office of your Company.

In accordance with the provisions of Section 129(3) of the Act, read with the Companies (Accounts) Rules, 2014, a report on the performance and financial position of each of the subsidiaries, joint venture or associate companies is attached as **Annexure IV** to this Report.

PARTICULARS OF LOAN, GUARANTEE AND INVESTMENT

Details of Loan, Guarantee and Investment covered under the provisions of Section 186 of the Act read with the Companies (Meetings of Board and its Powers) Rules, 2014 are given in the Notes to the standalone financial statements.

ENERGY, TECHNOLOGY AND FOREIGN EXCHANGE

Information on conservation of energy, technology absorption and foreign exchange earnings and outgo, required to be disclosed pursuant to Section 134(3)(m) of the Act read with the Companies (Accounts) Rules, 2014 is given in **Annexure V** to this Report.

PARTICULARS OF EMPLOYEES

Disclosures pertaining to remuneration and other details as required under Section 197(12) read with the Companies (Appointment and Remuneration of Managerial Personnel) Rules, 2014 are attached as Annexure VI. In accordance with the provisions of Section 197(12) of the Act read with the Companies (Appointment and Remuneration of Managerial Personnel) Rules, 2014, the names and other particulars of employees drawing remuneration in excess of the limits set out in the aforesaid Rules, forms part of this Report. However, in line with the provisions of Section 136(1) of the Act, the Report and Accounts as set out therein, are being sent to all Members of your Company excluding the aforesaid information. Any Member, who is interested in obtaining these particulars, may write to the Company Secretary at the Registered Office of your Company.

In terms of Regulation 34(2)(f) of the Listing Regulations, a Business Responsibility Report forms part of the Annual Report.

CONTRACT AND ARRANGEMENT WITH RELATED PARTIES

During the financial year, your Company entered into related party transactions which were on arm's length basis and in the ordinary course of business. There are no material transactions with any related party as defined under Section 188 of the Act read with the Companies (Meetings of Board and its Powers) Rules, 2014. All related party transactions have been approved by the Audit Committee of your Company and are reviewed by it on a periodic basis.

The policy on Related Party Transactions as approved by the Audit Committee and the Board is available on your Company's website viz. <u>www.ultratechcement.com</u>.

The details of contracts and arrangement with related parties of your Company for the financial year ended 31st March, 2019 is given in Note 40 to the standalone financial statements of your Company.

RISK MANAGEMENT

Risk is an integral and unavoidable component of business and your Company is committed to managing risk in a proactive manner. Though risks cannot be completely eliminated; an effective risk management plan ensures that risks are reduced, avoided, retained or shared. To have oversight of your Company's risks, the Risk Management and Sustainability Committee of your Company is mandated to review the risk management plan / process of your Company. Through the annual risk report processes which are based upon Business Environment, Operational Controls and Compliance Procedures, your Company aims to assess and prioritise risks according to their significance and likelihood. The Risk Management and Sustainability Committee oversees the risk management processes to analyse the risks more deeply and to define risk mitigation actions where necessary.

Given the challenging and dynamic environment of your Company's operations, strategies for mitigating the inherent risks in accomplishing the ambitious plans for your Company is imperative. The Key Business risks identified by your Company includes economic environment and market leadership, inflation and cost of production, legal and compliance with local laws, financial and accounting, environment and sustainability, information technology and talent management.

The risk horizon considered includes long term strategic risks, short to medium term risks as well as single events. The risks are analysed considering likelihood and impact as a basis of determining their management.

Key Business Risks identified by your Company

Economic Environment and Market Demand

Economic slowdown and subdued infrastructural development might lead to low cement demand in the country. The demand for construction material is fundamentally driven by economic growth / contraction in the country. The growth in construction activity in the country has been slow over the last few years, impacting the cement demand. In a scenario where incremental cement demand exceeds incremental capacity addition and the Government's push on infrastructure and housing will help the growth in the cement consumption and reduce the overcapacity gap.

The cement industry in India is a myriad aggregation of small and large players. In such an environment the risk of protecting market share is optimal. With the expanding capacities of existing players and also the emergence of new entrant's, competition is a sustained risk. Endeavours to enhance brand equity through innovative marketing activities and continuous efforts in improving the product portfolio and value adding services have been the thrust areas for your Company. It is also worthwhile to note that the engineering expertise of your Company and the emphasis on quality also substantially minimises the risk of market fluctuations.

Inflation and Cost of Production

Your Company faces the risk of inflationary nature and market-driven cost of coal, pet coke, power and other fuel. Changes in fuel prices can significantly impact the production costs as the cement industry is extremely energy intensive. To de-risk, your Company has established specific policies of long deliveries and continuously optimises its fuel mix and energy efficiency as well as explores the use of alternative fuels.

The raw materials procurement at economical cost or of suitable quality have a very high degree of inflationary certainty. Your Company has established exhaustive policies of procurement of specific raw materials and stores and those amenable to just in time inventories. Limestone being the primary raw material required for production of cement, its continuous and long term availability is critical, particularly under the dynamic regulatory environment. Your Company currently possesses sufficient limestone reserves. Securing additional reserves is critical to address your Company's expansion plans. Apart from the preservation and elongation of existing reserves, a range of measures including strategic sourcing and changing input mix are adopted by your Company.

Legal and Compliance

The risk that your Company is found to have inadvertently violated laws covering business conduct. The country's regulatory framework is ever evolving and the risk of non-compliance and penalties may increase for your Company, leading to reputational risks. A comprehensive risk based compliance program involving inclusive training and adherence to the Code of Conduct is institutionalised by your Company. The management encourages employees to place reliance on professional guidance and opinion to discuss the impact of any changes in laws and regulations to ensure total compliance. Periodic and ad hoc reporting to various internal committees for oversight ensures effectiveness of such program.

Financial and Accounting Risks

The risk of exposure to interest rates, foreign exchange rates and commodity price fluctuations. The risk management strategy is to identify the risks exposure, measure and evaluate the financial impact, decide on steps to mitigate the risks and regular monitoring and reporting. With the objective of minimising risks arising from uncertainty and volatility of foreign exchange fluctuations an elaborate financial risk management policy is followed for every transaction undertaken in foreign currency. Your Company's policies to counter such risks are reviewed periodically and aligned with the financial market practices and regulations.

Changing laws, rules, regulations and standards relating to accounting, corporate governance, public disclosure and listing regulations are generating newer and unforeseen risks for companies. The new or changed laws, regulations and standards may lack precedence and are subject to varying interpretations. Their application in practice may evolve over time, as new guidance is provided by regulatory and governing bodies. Your Company maintains a high standard of corporate governance and public disclosure to de-risk itself from such dynamic regulatory changes.

Environment and Sustainability

The risks associated with environmental pollution through the discharge of waste causing damages to the fragile surrounding environment is a legal offence. Various initiatives have been undertaken by your Company like sewage treatment plants, recycling of industrial waste water, bag filters, WHRS and extensive plantation and creation of green belts to de-risk and protect the environment.

Information Technology Risks

Risks related to Information Technology systems; data integrity and physical assets. Your Company deploys Information Technology systems including ERP, SCM, Data Historian and Mobile Solutions to support its business processes, communications, sales, logistics and production. Risks could primarily arise from the unavailability of systems and / or loss or manipulation of information. To mitigate these risks, your Company uses back up procedures and stores information at two different locations. Systems are upgraded regularly with the latest security standards. For critical applications, security policies and procedures are updated on a periodic basis and users are educated on adherence to the policies so as to eliminate data leakages.

Talent Management

Your Company's growth has been driven by the ability to attract and retain top quality talent and effectively engage them in the right jobs. The risks in talent management are mitigated by following a policy of being an employer of choice and inculcating a sense of belonging. Specialised training courses are adopted to enhance and re-skill the employees to prepare them for future roles and create a talent pipeline.

Your Company currently operates in 59 locations in India and 3 overseas locations. Managing the risk of multicultural and diverse workforce is extremely critical to the sustained growth of your Company. Continuous dissemination of the Group Values and a strict adherence to the adopted Code of Conduct for the employees is reiterated through various forums.

INTERNAL CONTROL SYSTEM AND THEIR ADEQUACY

Your Company has in place adequate internal control systems commensurate with the size of its operations.

Internal control systems comprising of policies and procedures are designed to ensure sound management of your Company's operations, safekeeping of its assets, optimal utilisation of resources, reliability of its financial information and compliance. Clearly defined roles and responsibilities have been institutionalised. Systems and procedures are periodically reviewed to keep pace with the growing size and complexity of your Company's operations.

DIRECTOR'S RESPONSIBILITY STATEMENT

The audited accounts for the year under review are in conformity with the requirements of the Act and the Accounting Standards. The financial statements reflect fairly the form and substance of transactions carried out during the year under review and reasonably present your Company's financial condition and results of operations.

Your Directors confirm that:

- in the preparation of the Annual Accounts, applicable accounting standards have been followed along with proper explanations relating to material departures, if any;
- the accounting policies selected have been applied consistently and judgments and estimates are made that are reasonable and prudent so as to give a true and fair view of the state of affairs of your Company as at 31st March 2019 and of the profit of your Company for the year ended on that date;
- iii. proper and sufficient care has been taken for the maintenance of adequate accounting records in accordance with the provisions of the Act for safeguarding the assets of your Company and for preventing and detecting frauds and other irregularities;
- iv. the Annual Accounts of your Company have been prepared on a going concern basis;
- v. your Company had laid down internal financial controls and that such internal financial controls are adequate and were operating effectively;
- vi. your Company has devised a proper system to ensure compliance with the provisions of all applicable laws and that such systems were adequate and operating effectively.

DIRECTORS

Re-appointment of Director

Mr. O. P. Puranmalka (DIN: 00062212) whose existing term of office is upto the conclusion of the ensuing AGM and who is eligible for re-appointment, has expressed his unwillingness to be so re-appointed at the ensuing AGM due to other personal commitments.

Meetings of the Board

The Board of Directors of your Company met 7 (seven) times during the year to deliberate on various matters. The meetings were held on 6th April, 2018, 25th April, 2018, 20th May, 2018, 18th July, 2018, 19th October, 2018, 19th November, 2018 and 24th January, 2019. Further details on the Board of Directors are provided in the Corporate Governance Report forming part of this Annual Report.

Independent Director's Statement

Definition of 'Independence' of Directors is derived from Regulation 16(1)(b) of the Listing Regulations and Section 149(6) of the Act and Rules framed thereunder. The Independent Directors on your Company's Board have submitted declarations of independence to the effect that they meet the criteria of independence as provided under Section 149(6) of the Act and Regulation 16(1) (b) of the Listing Regulations.

Formal Annual Evaluation

The evaluation framework for assessing the performance of Directors of your Company comprises of contributions at the meetings, strategic perspective or inputs regarding the growth and performance of your Company, among others.

The NRC Committee and the Board have laid down the manner in which formal annual evaluation of the performance of the Board, its Committees and individual Directors has to be made. It includes circulation of evaluation forms separately for evaluation of the Board and its Committees, Independent Directors / Non-Executive Directors / Executive Directors and the Chairman of your Company. The process of the annual performance evaluation broadly comprises:

Board and Committee Evaluation

Evaluation of Board as a whole and the Committees is done by the individual Directors, followed by submission of collation to the NRC Committee and feedback to the Board.

Independent / Non-Executive Directors Evaluation

Evaluation done by Board members excluding the Director being evaluated is submitted to the Chairman of your Company and individual feedback provided to each Director.

Chairman / Executive Director Evaluation

Evaluation as done by the individual Directors is submitted to the Chairman of the NRC Committee and subsequently to the Board.

The details of program for familiarisation of Independent Directors of your Company are available on your Company's website viz. <u>www.ultratechcement.com</u>.

Policy on Appointment and Remuneration of Directors and Key Managerial Personnel and Remuneration Policy

The NRC Committee has formulated the remuneration policy of your Company which is attached as **Annexure VII** to this report.

KEY MANAGERIAL PERSONNEL

In terms of the provisions of Section 203 of the Act, Mr. K. K. Maheshwari, Managing Director; Mr. K. C. Jhanwar, Whole-time Director (designated as Deputy Managing Director and Chief Manufacturing Officer); Mr. Atul Daga, Whole-time Director and Chief Financial Officer and Mr. S. K. Chatterjee, Company Secretary are the Key Managerial Personnel of your Company.

AUDIT COMMITTEE

The Audit Committee comprises of Mr. S. B. Mathur, Mr. G. M. Dave, Mrs. Renuka Ramnath, Mrs. Alka Bharucha and Mr. K. K. Maheshwari. The Committee comprises of a majority of independent directors with Mr. Mathur being the Chairman. Mr. Atul Daga, Wholetime Director and CFO is the permanent invitee.

Further details relating to the Audit Committee are provided in the Corporate Governance Report, forming part of this Annual Report.

During the year under review, all recommendations made by the Audit Committee were accepted by the Board.

VIGIL MECHANISM / WHISTLE BLOWER POLICY

Your Company has in place a vigil mechanism for directors and employees to report instances and concerns about unethical behaviour, actual or suspected fraud or violation of your Company's Code of Conduct. Adequate safeguards are provided against victimisation of those who avail of the mechanism and direct access to the Chairman of the Audit Committee in exceptional cases is provided to them.

The vigil mechanism and whistle-blower policy is available on your Company's website viz. <u>www.ultratechcement.com</u>.

SIGNIFICANT AND MATERIAL ORDERS PASSED BY THE REGULATORS

Your Company had filed appeals against the orders of the Competition Commission of India ("CCI") dated 31st August, 2016 and 19th January, 2017. Upon the NCLAT disallowing its appeal against the CCI order dated 31st August, 2016, the Hon'ble Supreme Court has, by its order dated 5th October, 2018, granted a stay against the NCLAT order. Consequently, your Company has deposited an amount equivalent to 10% of the penalty amount.

Your Company, backed by a legal opinion, believes that it has a good case in both the matters and accordingly no provision has been made in the accounts.

AUDITORS

Statutory Auditors

Pursuant to the provisions of Section 139 of the Act and the Companies (Audit and Auditors) Rules, 2014, M/s. BSR & Co. LLP, Chartered Accountants, Mumbai (Registration No: 101248W/W-100022) and M/s. Khimji Kunverji & Co., Chartered Accountants, Mumbai (Registration No: 105146W) had been appointed as Joint Statutory Auditors of your Company for a term of five years until the conclusion of the 20th and 21st AGM respectively. Their appointment was subject to ratification by the Members at every subsequent AGM held after their appointment.

Pursuant to the amendments made to Section 139 of the Act by the Companies (Amendment) Act, 2017 effective from 7th May, 2018, the requirement of seeking ratification of Members for the appointment of the Statutory Auditors has been withdrawn. Therefore, ratification by the Members is not being obtained at the ensuing AGM.

The Joint Statutory Auditors have however confirmed that they are not disqualified to continue as Auditors and are eligible to hold office as Auditors of your Company. The observations made in the Auditor's Report are selfexplanatory and therefore, do not call for any further comments under Section 134(3)(f) of the Act.

Cost Records and Cost Auditors

The cost accounts and records as required to be maintained under Section 148 [1] of Act are duly made and maintained by your Company. In terms of the provisions of Section 148 of the Act read with the Companies [Cost Records and Audit] Rules, 2014, the Board of Directors of your Company have on the recommendation of the Audit Committee appointed M/s. D. C. Dave & Co., Cost Accountants, Mumbai and M/s. N. D. Birla & Co., Cost Accountants, Ahmedabad, to conduct the cost audit of your Company for the financial year ending 31st March, 2020, at a remuneration as mentioned in the Notice convening the AGM.

As required under the Act, the remuneration payable to cost auditors has to be placed before the Members at a general meeting for ratification. Hence, a resolution for the same forms part of the Notice of the ensuing AGM.

Secretarial Auditors

In terms of the provisions of Section 204 of the Act read with the Companies (Appointment and Remuneration of Managerial Personnel) Rules, 2014, the Board has appointed M/s. BNP & Associates, Company Secretaries, Mumbai as Secretarial Auditors for conducting Secretarial Audit of your Company for the financial year ended 31st March, 2019. The report of the Secretarial Auditor is attached as **Annexure VIII**. The Secretarial Audit Report does not contain any qualification, reservation or adverse remark.

Your Company is in compliance with the Secretarial Standards specified by the Institute of Company Secretaries of India.

EXTRACT OF ANNUAL RETURN

In terms of the provisions of Section 92 (3) of the Act read with the Companies (Management and Administration) Rules, 2014, an extract of the Annual Return of your Company for the financial year ended 31st March, 2019 is given in **Annexure IX** to this report.

OTHER DISCLOSURES

- There were no material changes and commitments affecting the financial position of your Company

between the end of the financial year and the date of this report.

- Your Company has not issued any shares with differential voting rights.
- There was no revision in the financial statements.
- There has been no change in the nature of business of your Company.
- Your Company has not issued any sweat equity shares.
- Disclosures as per the Sexual Harassment of Women at Workplace (Prevention, Prohibition and Redressal) Act, 2013 ("POSH Act"): Your Company has adopted zero tolerance for sexual harassment at workplace and has formulated a policy on prevention, prohibition and redressal of sexual harassment at workplace in line with the provisions of the POSH Act and the rules framed thereunder for prevention and redressal of complaints of sexual harassment at workplace. Your Company has complied with provisions relating to the constitution of Internal Committee under the POSH Act. During the year under review, your Company received five complaints of sexual harassment, all of which have been resolved. There was no complaint pending as on 31st March, 2019.

CAUTIONARY STATEMENT

Statements in the Directors Report and the Management Discussion and Analysis describing the Company's objectives, projections, estimates, expectations or predictions may be "forward looking statements" within the meaning of applicable securities laws and regulations. Actual results could differ materially from those expressed or implied. Important factors that could make a difference to your Company's operations include global and Indian demand supply conditions, finished goods prices, feed stock availability and prices, cyclical demand and pricing in your Company's principal markets, changes in Government regulations, tax regimes, economic developments within India and the countries within which your Company conducts business and other factors such as litigation and labour negotiations. Your Company is not obliged to publicly amend, modify or revise any forward looking statements, on the basis of any subsequent development, information or events or otherwise.

ACKNOWLEDGEMENT

Your Directors express their deep sense of gratitude to the banks, financial institutions, stakeholders, business associates, Central and State Governments for their support and look forward to their continued assistance in future. We thank our employees for their contribution to your Company's performance. We applaud them for their superior levels of competence, dedication and commitment to your Company.

For and on behalf of the Board

Kumar Mangalam Birla Chairman (DIN: 00012813)

Mumbai, 24th April, 2019

ANNEXURE I

DIVIDEND DISTRIBUTION POLICY

1.0 Introduction

- 1.1 As per the SEBI (Listing Obligations and Disclosure Requirements) Regulations, 2015, as amended, the Company is required to formulate and disclose its Dividend Distribution Policy. Accordingly, the Board of Directors of the Company ('the Board') has approved this Dividend Distribution Policy.
- 1.2 The objective of this policy is to provide clarity to stakeholders on the dividend distribution framework to be adopted by the Company. The Board of Directors shall recommend dividend in compliance with this policy, the provisions of the Companies Act, 2013 and Rules made thereunder and other applicable legal provisions.

2.0 Target Dividend Payout

- 2.1 Dividend will be declared out of the current year's Profit after Tax of the Company.
- 2.2 Only in exceptional circumstances including but not limited to loss after tax in any particular financial year, the Board may consider utilising retained earnings for declaration of dividends, subject to applicable legal provisions.
- 2.3 'Other Comprehensive Income' (as per applicable Accounting Standards) which mainly comprises of unrealized gains/losses, will not be considered for the purpose of declaration of dividend.
- 2.4 The Board will endeavour to achieve a dividend payout ratio (gross of dividend distribution tax) in the range of 15% to 25% of the Standalone Profit after Tax, net of dividend payout to preference shareholders, if any.

3.0 Factors to be considered for Dividend Payout

The Board will consider various internal and external factors, including but not limited to the following before making any recommendation for dividend:

- Stability of earnings
- Cash flow position from operations
- Future capital expenditure, inorganic growth plans and reinvestment opportunities
- Industry outlook and stage of business cycle for underlying businesses
- Leverage profile and capital adequacy metrics
- Overall economic / regulatory environment
- Contingent liabilities
- Past dividend trends
- Buyback of shares or any such alternate profit distribution measure
- Any other contingency plans

4.0 General

Retained earnings will be used for the Company's growth plans, working capital requirements, debt repayments and other contingencies.

5.0 Review

This policy would be subject to revision/amendment on a periodic basis, as may be necessary.

6.0 Disclosure

This policy (as amended from time to time) will be available on the Company's website and in the annual report.

UltraTech Cement Limited 18 | Annual Report 2018-19

ANNEXURE II

AUDITORS' CERTIFICATE ON CORPORATE GOVERNANCE

To the Members of **UltraTech Cement Limited**

We have examined the compliance of conditions of Corporate Governance by UltraTech Cement Limited (the 'Company'), for the year ended March 31, 2019, as per the relevant provisions of the Securities and Exchange Board of India (Listing Obligations and Disclosure Requirements) Regulations, 2015 as amended ('Listing Regulations').

The compliance of conditions of Corporate Governance is the responsibility of the management. This responsibility includes the design, implementation and maintenance of internal control and procedures to ensure the compliance with the conditions of the Corporate Governance stipulated in Listing Regulations.

Our responsibility is limited to examining the procedures and implementation thereof, adopted by the Company for ensuring compliance with the conditions of Corporate Governance. It is neither an audit nor an expression of opinion on the financial statements of the Company.

We have examined the books of account and other relevant records and documents maintained by the Company for the purposes of providing reasonable assurance on the compliance with Corporate Governance requirements by the Company.

We have carried out an examination of the relevant records of the Company in accordance with the Guidance Note on Certification of Corporate Governance issued by the Institute of the Chartered Accountants of India (the ICAI), the Standards on Auditing specified under Section 143(10) of the Companies Act, 2013, in so far as applicable for the purpose of this certificate and as per the Guidance Note on Reports or Certificates for Special Purposes issued by the ICAI which requires that we comply with the ethical requirements of the Code of Ethics issued by the ICAI.

We have complied with the relevant applicable requirements of the Standard on Quality Control (SQC) 1, Quality Control for Firms that Perform Audits and Reviews of Historical Financial Information, and Other Assurance and Related Services Engagements.

Based on our examination of the relevant records and according to the information and explanations given to us, we certify that the Company has complied with the conditions of Corporate Governance as stipulated in the above mentioned Listing Regulations.

We further state that such compliance is neither an assurance as to the future viability of the Company nor the efficiency or effectiveness with which the management has conducted the affairs of the Company.

For **Khimji Kunverji & Co.** Chartered Accountants Firm's Registration No: 105146W

Ketan Vikamsey Partner Membership No: 044000

Mumbai April 24, 2019

ANNEXURE III

ANNUAL REPORT ON CSR ACTIVITIES

1.	A brief outline of the Company's CSR policy, including overview of projects or programs proposed to be undertaken and a reference to the web link to the CSR policy and projects or programs	:	To actively contribute to the social and economic development of the communities in which we operate. In so doing and built a better, sustainable way of life for weaker sections of society, to contribute effectively towards inclusive growth and raise the country's human development index. Our projects focus on – education, healthcare, sustainable livelihood, infrastructure development and social reform, epitomizing a holistic approach
			to inclusive growth. The Company's CSR policy can be accessed on: <u>http://www.ultratechcement.com.</u>
2.	Composition of the CSR Committee	:	Mrs. Rajashree Birla, Chairperson Mr. G. M. Dave, Member Mr. O. P. Puranmalka, Member Mr. K. K. Maheshwari, Member Dr. Pragnya Ram, Group Executive President, CSR, Permanent Invitee
3.	Average net profit of the Company for last three financial years	:	₹3,059 crores
4.	Prescribed CSR Expenditure (two percent of the amount as in item 3 above)	:	₹ 61.18 crores
5.	Details of CSR spent during the financial year		
	Total amount to be spent for the financial year	:	₹74.96 crores
	Amount unspent, if any	:	Nil
	Manner in which the amount spent during the financial year	:	Details given below

(1)	(2)	(3)	[4]	(5)	(6)	[7]	(8)
Sr. No.	CSR Project / Activity identified	Sector in which the project is covered	Project / Programs (1) Local Area / others (2) Specify the State / District where the Project Undertaken	Amount Outlay (budget) Project / Program wise [₹ in crores]	Amount spent on the project / programs Sub-heads: (1) Direct expenditure on project / programs (2) Overheads [₹ in crores]	Cumulative Expenditure upto to the Reporting Period	Amount spent: Direct / through implementing agency
1.	 Preschool education project Balwadis / playschools / crèches, strengthening Anganwadi Centre 	Education	Rajasthan – Jodhpur, Nagaur, Jaipur, Chittorgarh, Jhalawar and Baran; Madhya Pradesh – Neemuch, Dhar; Gujarat – Amreli, Bhuj; Maharashtra – Chandrapur, Solapur, Ratnagiri; Chhattisgarh – Baloda Bazar; Karnataka – Gulbarga; Andhra Pradesh – Kurnool, Anantapur; Tamilnadu – Ariyalur; Odisha – Jharsuguda;	1.03	0.19	36.02	Direct/ Implementing Agency

(1)	[2]	(3)	[4]	(5)	(6)	(7)	(8)
Sr. No.	CSR Project / Activity identified	Sector in which the project is covered		Amount Outlay (budget) Project / Program wise	Amount spent on the project / programs Sub-heads: (1) Direct expenditure on project / programs (2) Overheads (₹ in crores)	Cumulative Expenditure upto to the Reporting Period	Amount spent: Direct / through implementing agency
	 School Education Project Enrollment awareness programs/ event, Formal schools outside campus (Company run), Education Material [Study materials, Uniform, Books etc], Scholarship (merit and need based assistance), School competitions / best teacher award, cultural events, quality of education (support teachers, Improve education methods), specialised coaching, exposure visits / awareness, formal schools inside campus (Company Schools), Support to Midday Meal Project. 		West Bengal – Bolpur; Bihar – Patna, Nalanda; Haryana – Jhajjar, Panipat; Uttar Pradesh – Aligarh; Punjab – Bathinda; Uttar Pradesh - Dalla; Himachal Pradesh - Solan, Bilaspur.	17.74	18.37		
	3. Education support programs Knowledge centre and library, adult and non formal education, celebration of national days / International days, computer education, reducing drop- out and continuing education (Kasturba balika / bridge courses / counseling), Career counseling and orientation.			1.80	0.80	-	
	 Vocational and Technical Education Strengthening ITI's, skills based individual training program 			7.35	6.77	-	
	5. School Infrastructure Buildings and civil structures (new), buildings and civil structures (renovation and maintenance), school sanitation / drinking water, school facilities and fixtures (furniture / blackboards / computers)	-		8.70	9.89	_	
2.	1. Preventive Health Care Immunisation, Pulse polio immunisation, Health Check- up camps, Ambulance Mobile Dispensary Program, Malaria / Diarrhoea / Control programs, Health & Hygiene awareness programs, School health / Eye / Dental camps, Yoga / fitness classes.	Health	Rajasthan – Jodhpur, Nagaur, Jaipur, Chittorgarh; Madhya Pradesh – Neemuch; Gujarat – Amreli, Bhuj; Maharashtra – Chandrapur, Solapur, Ratnagiri; Chhattisgarh – Baloda Bazar; Karnataka – Gulbarga; Andhra Pradesh – Kurnool, Anantapur;		0.49	Im	Direct/ Implementing Agency
	2. Curative Health Care program General Health camps, Specialised Health Camps, Eye camps, Treatment Camps (Skin, cleft,etc.), Cleft camp, Homeopathic / Ayurvedic Camps, Surgical camps, Tuberculosis / Leprosy Company operated hospitals/ dispensaries / clinic.		Tamilnadu – Ariyalur; Odisha – Jharsuguda; West Bengal – Bolpur; Uttar Pradesh - Dalla; Himachal Pradesh - Solan, Bilaspur.	2.87	2.74		

(1)	(2)	(3)	[4]	(5)	(6)	(7)	(8)
ir. 0.	CSR Project / Activity identified	Sector in which the project is covered	Project / Programs (1) Local Area / others (2) Specify the State / District where the Project Undertaken	Amount Outlay (budget) Project / Program wise [₹ in crores]	Amount spent on the project / programs Sub-heads: (1) Direct expenditure on project / programs (2) Overheads [₹ in crores]	Cumulative Expenditure upto to the Reporting Period	Amount spent Direct / through implementing agency
	3. Reproductive and Child Health Mother and child health care (ante natal care, pre natal care and neonatal care), adolescent health care, infant and child health (Healthy baby competition), support to family planning / camps, nutritional programs for mother / child.			0.55	0.11		
	 Quality/ Support Program Referral services treatment of BPL, old age or needy patient, HIV- AIDS Awareness Program, RTI/ STD Awareness Program, Support for differently abled, Ambulance services, Blood donation camps, blood grouping. 			0.17	0.14		
	5. Health Infrastructure Buildings and civil structures (new), buildings and civil structures (renovation and maintenance), village community sanitation (toilets/ drainage), individual toilets, drinking water new sources, (Hand pump / RO / Water Tank / well), drinking water existing sources (operation / maintenance), water source purification.			2.03	3.99		
	1. Agriculture and Farm Based Agriculture & horticulture training program / farmers group transfer of technology-demonstration plots, support for horticulture plots, seeds improvement program, support for improved agriculture equipment and inputs, Exposure visits / support for agricultural mela, integrated agricultural / horticultural improvement program / productivity improvement programs, soil health and organic farming.	Environment and livelihood	Rajasthan – Jodhpur, Nagaur, Jaipur, Chittorgarh; Madhya Pradesh – Neemuch; Gujarat – Amreli, Bhuj; Maharashtra – Chandrapur, Solapur, Ratnagiri, Nagpur; Chhattisgarh – Baloda Bazar; Karnataka – Gulbarga; Andhra Pradesh – Kurnool, Anantapur; Tamilnadu – Ariyalur; Odisha – Jharsuguda; Uttar Pradesh - Dalla; Himachal Pradesh - Solan, Bilaspur.		0.18	4.03	Direct/ Implementing Agency
	 Animal Husbandry Based Treatment and vaccination, breed improvement productivity, improvement programs and training. 			1.04	0.49		
	3. Non-farm & Skills Based Income generation program Capacity building program- Tailoring, Beauty Parlour, Mechanical, Rural Enterprise development & Income Generation Programs, Support to SHGs for entrepreneurial activities.			1.08	0.68		

(1)	[2]	(3)	(4)	(5)	(6)	(7)	(8)
ör. Io.	CSR Project / Activity identified	Sector in which the project is covered	Project / Programs (1) Local Area / others (2) Specify the State / District where the Project Undertaken	Amount Outlay (budget) Project / Program wise [₹ in crores]	Amount spent on the project / programs Sub-heads: (1) Direct expenditure on project / programs (2) Overheads (₹ in crores)	Cumulative Expenditure upto to the Reporting Period	Amount spent: Direct / through implementing agency
	4. Natural Resource			3.08	2.08		
	conservation programs & Non-conventional Energy Bio gas support program, Solar energy support and other energy support programs - (low smoke wood stoves / sky light), Plantation / Green Belt Development / Roadside Plantation, Soil conservation / Land improvement, Water conservation and harvesting (small structures / bigger structures), Community Pasture Land Development / Orchard Development.						
	5. Livelihood Infrastructure			1.01	0.60		
+.	Rural Infrastructure Development other than for the purpose of health/ education / livelihood New roads / culverts / bridges /bus stands, repair roads / community halls / housing, other community assets and shelters.	Rural Development projects	Rajasthan – Jodhpur, Nagaur, Jaipur, Chittorgarh; Gujarat- Amreli; Maharashtra-Chandrapur, Solapur, Ratnagiri; Chhattisgarh- Baloda Bazar; Karnataka- Gulbarga;	7.50	9.09	18.39	Direct/ Implementing Agency
	Support for Roads / Culverts / Bridges / Bus Stands		Andhra Pradesh- Kurnool, Anantapur;	2.50	3.41		
	Community Halls		Tamilnadu- Ariyalur; Odisha- Jharsuguda;	1.03	0.68		
	Street lights and other community infrastructure		Punjab – Bathinda.	0.20	5.21		
5.	 Institutional building & strengthening Strengthening / formation of community based organisation (SHGs), Support to development organisations, Oldage Home, Orphanage 	Social empowerment	Rajasthan- Jodhpur, Nagaur, Jaipur, Chittorgarh; Gujarat- Amreli, Bhuj; Maharashtra - Solapur, Ratnagiri; Chhattisgarh- Baloda bazar; Karnataka- Gulbarga;	0.90	0.08	1.73	Direct/ Implementing Agency
	 Social Security and support to Organisations Support to old age / Widow / physically challenged person / poor Insurance, Pension Scheme 		Andhra Pradesh- Kurnool, Anantapur; Tamilnadu- Ariyalur; Odisha- Jharsuguda.	0.20	0.18		
	3. Awareness programs Community awareness program, Awareness campaign social abuse Early marriage / HIV Prevention			0.10	0.10		
	 Social Events to minimise causes of poverty Support to mass marriage / widow remarriage, National / International day celebrations with community, Support with basic necessities. 			0.35	0.36	-	
	 Promotion of culture/ sports Support to rural cultural program, festivals & melas support to rural sports. 			0.90	0.76		

(1)	(2)	(3)	[4]	(5)	(6)	[7]	(8)
Sr. No.	CSR Project / Activity identified	Sector in which the project is covered	Project / Programs (1) Local Area / others (2) Specify the State / District where the Project Undertaken	Amount Outlay (budget) Project / Program wise	Amount spent on the project / programs Sub-heads: [1] Direct expenditure on project / programs (2) Overheads [₹ in crores]	Cumulative Expenditure upto to the Reporting Period	Amount spent: Direct / through implementing agency
	6. Disaster Relief Programs and others			-	0.25		
6.	Protection of Heritage / Art / Culture	Protection of Heritage, art and culture		4.50	4.41	4.41	Direct/ Implementing Agency
	Overheads			3.50	2.91	2.91	
	TOTAL			72.70	74.96	74.96	

Note: Implementing Agency is UltraTech Community Welfare Foundation, a company within the meaning of section 8 of the Companies Act, 2013.

- 6. Reason for not spending two percent of the average net profit of the last three financial years on CSR: Not Applicable.
- 7. A Responsibility Statement of the Corporate Social Responsibility Committee that the implementation and monitoring of CSR policy is in compliance with CSR objectives and policy of the Company:
- . The implementation and monitoring of CSR Policy is in compliance with CSR objectives and policy of the Company.

24th April, 2019

K.K. Maheshwari Managing Director (DIN: 00017572) Rajashree Birla Chairperson, CSR Committee (DIN: 00022995)

to first proviso to sub-section (3) of Section 129 of the Companies Act, 2013 read with Rule 5 of Companies (Accounts) Rules, 2014	Statement containing salient features of the financial statements of subsidiaries/associate companies/joint ventures
Pursuant to fi	Part "A" - Subsidiaries

Form AOC - 1

													Amor	Amount in crores
S. No.	Name of the Subsidiary Companies	Year	Currency	Share Capital including Share application Money	Reserves and Surplus D	Total Assets (Non Current Assets +Current Assets+ Deferred Tax Assets) excluding Current and Non-Current Investments	Total Liabilities (Non Current Liabilities +Current Liabilities +Deferred tax Liabilities)	Details of Current and Non Current Investments (excluding Investment in the Subsidiary companies)-Treasury Bill	Net Turnover	Profit/ (Loss) before Taxation	Provision for Taxation	Profit/ (Loss) after Taxation	Proposed Dividend (including Corporate Dividend Tax)	% of share- holding
<i></i>	Dakshin Cements Limited	2018-19	ħ	0.05	(0.05)	₹ 37,774	₹ 73,734	•	•	₹ (10,000)	•	₹ (10,000)	•	100%
		2017-18	~	0.05	(0.05)	₹ 37,774	₹ 63,734	1	1	₹ (10,000)		₹ [10,000]	1	100%
5	Harish Cement Limited	2018-19	ĥ	0.25	153.78	156.40	2.37	1		₹ [1,097]	•	₹ [1,097]	•	100%
		2017-18	-	0.25	153.63	156.25	2.37	1	I	₹ (340)	'	₹ (340)	1	100%
ć	Gotan Limestone Khanij Udyog Pvt. Ltd.	2018-19	Ħ	2.33	18.24	21.45	0.88	1		(0.43)	•	(0.43)	•	100%
		2017-18	~	2.33	18.67	21.89	0.89	1	I	(0.43)	1	(0.43)	1	100%
4.	Bhagwati Lime Stone Company Pvt. Ltd.	2018-19	ħ	0.01	1.77	2.05	0.27	1	0.19	0.01	•	0.01	•	100%
		2017-18	*	0.01	1.76	1.95	0.18	1	I	(0.05)	1	(0.05)	1	100%
2	UltraTech Cement Lanka Pvt. Ltd.	01 01 00	SLR	50.00	103.10	397.55	244.45	1	1,581.35	(51.97)	[14.27]	(37.71)	1	000
		1 -01 07	¥	19.76	40.75	157.14	96.63	1	656.16	(21.57)	(5.92)	(15.65)	'	00 00
		01 7 1 0C	SLR	50.00	140.77	355.85	165.08	I	1,340.87	39.25	12.05	27.20	I	7000
		01-/107	¥	20.92	58.91	148.89	69.06	I	563.39	16.50	5.06	11.44	16.81	0/ 00
<i>.</i> 9	UltraTech Cement Middle East Investment Ltd.	01 01 00	AED	25.13	14.43	108.64	69.08	1		(0.08)	•	(0.08)	•	1000/
	(Standalone)	20102	£	473.11	271.76	2,045.42	1,300.54	1		(1.53)	•	(1.53)	•	0/.DDI
		01 7 100	AED	25.13	15.59	112.58	71.86	1	1	[2.96]	1	[2.96]	1	1000
		91-/107	¥	445.28	276.29	1,994.87	1,273.30	1	1	(52.01)		(52.01)	1	0/JUU1
7.	Star Cement Co LLC, Dubai ^a	01 01 00	AED	1.50	[17.82]	35.99	52.31	1	28.94	[2.36]	•	[2.36]	•	1000/
		£1 -01 07	₽	28.24	(335.52)	677.51	984.80	1	550.95	(77.94)	•	[44.94]	•	% NN
		01 7 100	AED	1.50	(15.51)	40.07	54.07	1	33.28	(0.71)	1	(0.71)	1	1000
		01-/107	¥	26.58	(274.75)	710.02	958.19	1	584.19	[12.41]	1	(12.41)	1	0/.001
œ.	Arabian Cement Industry LLC, Abu Dhabi ^a	01 01 00	AED	1.00	(7.11)	16.13	22.23	•	18.97	[0.84]	•	(0.84)	1	1000/
		1 -01 07	¥	18.83	(133.80)	303.62	418.59	1	361.19	(16.05)	•	[16.05]	'	0001
		01 7100	AED	1.00	(6.27)	19.02	24.29	1	21.86	(0.71)	1	(0.71)	I	/0001
		01-/107	¥	17.72	(111.13)	337.08	430.49	1	383.66	[12.45]	'	(12.45)	1	0/ 001
6.	Star Cement Co LLC, Ras Al Khaimah [©]	01 01 00	AED	0.50	14.48	53.38	38.40	1	39.01	3.85	•	3.85	'	1000/
		20107	¥	9.41	272.57	1,004.95	722.96	1	742.74	73.22	•	73.22	I	001
		2017 10	AED	0.50	11.57	95.00	82.93	1	37.62	0.44	1	0.44	I	1000
		01-/107	¥	8.86	204.99	1,683.32	1,469.48	1	660.25	7.67	1	7.67	1	0/ 001
10.	Al Nakhla Crushers LLC, Fujairah ^a	01 01 00	AED	0.20	2.99	4.64	1.45	1	4.51	1.12	•	1.12	•	1000/
		20102	¥	3.77	56.32	87.31	27.22	1	85.93	21.40	•	21.40	ı	0/ nn i
		01 7 100	AED	0.20	1.87	5.00	2.94	1	4.24	0.99	I	0.99	I	1000
		01 -/ 107	¥	3.54	33.05	88.64	52.05	1	74.45	17.38	1	17.38	I	0 <u>/</u> 001

ANNEXURE IV

UltraTech Cement Limited Annual Report 2018-19 | 25

% of share- holding	100%		100%		10001	100%	1000	100%	1000/	0/. NN I	/0001	100%	/00	0/ N	E 10/	0/10	80%	8	7000	0/_00		100%		100%			%66		%66	
Proposed Dividend (including Corporate Dividend Tax)	0.13	24.49	0.15	24.83	•	•	1		•	•	1	1	•		1		•	•	1		•		•	I	1	1		•	I	
Profit/ (Loss) after Taxation	0.14	25.75	0.36	62.44	43.47	36.32	3.75	2.95	4.51	3.77	1	1		•	I		(09.0)	•	(0.19)	1	(3.23)		(0.02)	(0.21)	I	34.53	1	0.17	22.54	5
Provision Profit/ for Taxation (Loss) after Taxation	•	•	1	1	6.35	5.30	2.65	2.09	(4.51)	(3.77)	1	1	•	•	1	1	•	•		1	1		•	I	1	1		•		
Profit/ (Loss) before Taxation	0.14	25.75	0.36	62.44	49.82	41.62	6.40	5.05	'	•	1	1	•	•	1		(09.0)	•	(0.19)	1	[3.23]		(0.02)	(0.21)	1	34.53		0.17	22.54	
Net Turnover	1.28	238.37	2.03	346.46	239.31	199.93	286.49	225.77	2.03	1.69	2.07	1.63	•	•	1	1	•	•		1	1		1	I	1	1		•		
Details of Current and Non Current Investments (excluding Investment in the Subsidiary the Subsidiary companies)-Treasury Bill		1	1	1	1		1	1	1	1	1	1	1	1	1	1	8	1		1	1		I	I	1	1		•	I	
Total Liabilities (Non Current Liabilities +Current Liabilities +Deferred tax Liabilities)	0.10	18.47	0.22	38.33	104.88	87.01	163.44	127.88	5.84	4.84	11.57	9.05		•	1			1	3.50	0.02	10.54		0.06	7.54	0.04	0.78		•	5.78	
Total Assets (Non Current Assets +Current Assets+ Deferred Tax Assets) excluding Current and Non-Current Investments	1.45	266.37	1.57	271.09	207.12	171.82	222.56	174.14	16.17	13.42	17.41	13.62		•	1		120.63	0.58	124.73	0.59	2,037.01		9.90	2,037.24	9.65	648.95		3.15	622.42	
Reserves and Surplus	1.32	242.39	1.32	227.59	[56.69]	(47.03)	(99.81)	[78.09]	[16.66]	[13.82]	(21.15)	(16.55)		•	I		(1,038.26)	(2.05)	(1,037.66)	[4.92]	34.08		0.16	37.30	0.18	[1,382.29]	11	(0/.'9)	[1,416.83]	(10)
Share Capital including Share application Money	0.03	5.51	0.03	5.18	158.93	131.84	158.93	124.35	27.00	22.39	27.00	21.12	•	•	1	1	1,158.90	5.63	1,158.90	5.49	1,992.40		9.68	1,992.40	9.43	2,033.46		7.87	2,033.46	
Currency	Bahrain Dirham (BHD)	¥	Bahrain Dirham (BHD)	¥	Taka	¥	Taka	¥	Taka	¥	Taka	¥	Omani Riyal	₽	Omani Riyal	₽	Indonesian Rupee	÷	Indonesian	₹	Indonesian	Rupee	¥	Indonesian Rupee	¥	Indonesian	Rupee	~	Indonesian Rupee	. ,
Year	2018-19		2017-18		<u> </u>	50 18-13	01 7100	QI -/ I N7	01 01 00	£1 -01 07	01 100	۶I -/ I N7	01 01 00	ZU 10- 17	01 7100	01 - / 1 07	2018-19	2	C 100	01 -/107		2018-19		2017-18			2018-19		2017-18	
Name of the Subsidiary Companies	UltraTech Cement Bahrain Company WLL, Bahrain ^a				Emirates Cement Bangladesh Ltd, Bangladesh 🏻				Emirates Power Company Ltd, Bangladesh ^a				Awam Minerals LLC , Sultanate of Oman $^{\mbox{\tiny G}}$	(Ceased control w.e.f. April 24, 2017)			PT UltraTech Mining Indonesia				PT UltraTech Investment Indonesia					PT UltraTech Cement Indonesia				
No.	E.				12.				13.				14.				15.				16.					17.				-

No.	. Name of the Subsidiary Lompanies	Year	Currency	Share Capital including Share application Money	Reserves and Surplus	Total Assets (Non Current Assets +Current Assets+ Deferred Tax Assets) excluding Current and Non-Current Investments	Total Liabilities (Non Current Liabilities +Current Liabilities +Deferred tax Liabilities)	Details of Current and Non Current Investments (excluding Investment in the Subsidiary companies)-Treasury Bill	Net Turnover	Profit/ (Loss) before Taxation	Provision Profit/ for Taxation (Loss) after Taxation	Profit/ (Loss) after Taxation	Proposed Dividend (including Corporate Dividend Tax)	% of share- holding
18.	. Krishna Holdings Pte. Ltd.(KHL) #	0010	nsD	6.19	0.35	7.70	1.15	1	•	(00.0)	'	(00.0)	•	BCL-55.54%
		2018-19	¥	430.13	24.50	534.79	80.16	1	•	(0.15)	1	(0.15)	•	WHL-44.46%
		01 7100	USD		1	1	1	T	1		1		1	100
		81 -/ 107	¥		1	1		1	1	1	1	1	1	%N
19.	. Mukundan Holdings Ltd. (MHL) #	01 01 00	USD	7.70	(1.83)	10.26	4:39	1		(0.02)	•	(0.02)	•	1000
		4I -9I N7	¥	534.77	[126.96]	712.46	304.65	I	1	[1.24]	•	[1.24]	1	%001
		01 7100	USD	1	I	1	1	I	I		1	I	1	780
		2Π - / I NZ	£	1	1	1	1	1	1		1	1	1	
20.	. Murari Holdings Ltd. (MUHL) #	01 01 00	USD	5.48	(0.79)	7.98	3.29	I	•	(0.05)	1	(0.05)		1000/
		41-9107	¥	380.60	(55.20)	553.94	228.54	1	I	(3.86)	•	[3.86]	•	%.001
		01 7100	USD			1		I			1			/00
		01-/107	£		1	1	1	I			1		1	× 0
21.	. Swiss Merchandise Infrastructure Limited #	2018-19	÷	0.05	1.88	60.14	58.22	1	1	0.01	0.01	0.00	1	100%
		2017-18	-	I	I	1	1	I	I	ı	I	I	1	%0
22.	. Merit Plaza Limited #	2018-19	н	0.05	2.19	46.42	44.18	1		0.01	(0.28)	0.28	•	100%
		2017-18	-	I	ı	1	1	I	I		1	I	1	%0
23.	. Bhumi Resources (Singapore) Pte. Ltd (Bhumi) #	01 01 00	USD	1.50	(0.03)	1.54	0.07	I	1	(90.0)	1	(90.0)	•	1000
		ZU 10- 17	£	104.17	[2.06]	107.18	5.07	I	•	(4.19)	•	(4.19)	•	×.001
		2017 18	USD	1	1	1	I	1	I	I	1	1	1	70 U
		01-/107	₹	1	1	1	1	I	1	1	1	1	1	÷ ∩
24.	. Binani Cement Factory LLC (BCF LLC) #	01 0 1 UC	AED	3.19	(1.81)	25.52	24.14	I	7.57	[1.62]	•	[1.62]	•	MUHL- 51%
		2010-17	£	60.39	[34.29]	482.45	456.34	I	145.14	(31.14)	•	(31.14)	•	MHL-49%
		01 7 10C	AED	1	I	1	1	I	1		1	1	1	700
		01-/107	¥	1	1	I	I	I	I	I	I	I	1	ò
25.	. Binani Cement Fujairah LLC *#	01 01 00	AED			1	ı	I			'			BCFLLC-
		ZU 10- 17	£	•	•	1	1	I			•			80%
		01 7100	AED	1	1	1	1	I	1		1	1	1	200
		ΩI -/ I N7	¥		1	1	1	1	I	I	1	1	I	0%0
26.	. Smooth Energy Private Ltd #	2018-19	÷	0.01	0.02	0.03	₹ 23,107	1	I	₹136	₹5'364	₹5,500	•	100%
		2017-18	-	1	I	I	I	I	I	T	I	I	I	%0
27.	. Shandong Binani Rong'an Cement Co. Ltd.	2018 10	RMB	45.00	[4.61]	75.50	35.11	I	18.98	5.10	1.47	3.63	•	КШ - 07 E%
	(SBRCC) #	20102	₹	465.60	(47.70)	781.16	363.25	I	196.73	52.83	15.26	37.57	•	VUL- 74.3 A
		01 7100	RMB		ı	1	1	I			1	ı		/00/
		71 - 1 1 07	ŧ											× >

													Amor	Amount in crores
Sr. No.	. Name of the Subsidiary Companies	Year	Currency	Capital ar Capital ar including Share application Money	nd Surplus	Total Assets (Non Current Assets +Current Assets+ Deferred Tax Assets excluding Current and Non-Current Investments	Total Liabilities (Non Current Liabilities +Current Liabilities +Deferred tax Liabilities)	Details of Current and Non Current Investments I excluding Investment in the Subsidiary Bill Bill	Net Turnover	Profit/ (Loss) 1 before Taxation	Provision (I	Profit/ (Loss) after Taxation	Proposed Dividend (including Corporate Dividend Tax)	% of share- holding
28.	. PT Anggana Energy Resources #	0100	IDR	546.30	(106.58)	957.83	518.10	•	•	[294.08]	1	(294.08)	•	-IMUHI-
		4I -91 N7	¥	2.66	(0.52)	4.67	2.53		1	₹ (60,450.77)	•	- ₹ (60,450.77)	•	100%
		01 2100	IDR	1	1	1	-	1	1	1	1	1	1	ò
		81 -/ 107	¥	1	1	I		1	1	1	1	1	1	0%N
29.	. BC Tradelink Limited #	0000	TZS	₹2,000	2.21	2.21	0.00	•	•	•	•	1	•	BCFLLC-
		61 -81 NZ	¥	£60	0.07	0.07	0.00	•	•	•	•	•	•	100%
		01 7100	TZS	1	1	I	-	1	1	1	1	1	1	ò
		01 -/ 1 07	¥			I	1	1					•	0 <u>7</u> U
30.	 Binani Cement Tanzania Limited # 	0100	TZS	3.20	(408.67)	330.16	735.63	•	•	[230.46]	•	(230.46)	•	BCFLLC-
		4I -91 N7	¥	0.10	(12.27)	9.91	22.08		•	(1.01)	•	(1.01)	•	100%
		01 7100	TZS	1	1	I		1	1	1	1	1	1	à
		ΩI -/ I N7	₽	1	1	I	-	1	1	1	1	1	1	0/.0
31.	. Binani Cement (Uganda) Ltd #	01 0100	NGX	₹ 2,000	0.59	0.59	(0.00)	1	•	•	•	•	•	BCFLLC-
		41 -91 N7	¥	₹37	0.01	0.01	(0.00)	•	•	•	•	•	•	100%
		01 7100	NGX	1	1	I	1	1	1	1	1	1	1	/80
		01 -/ 1 07	£	1	1	I	1	1	1	1	1	I	1	0 <u>7</u> U
32.	. Bahar Ready Mix Concrete Limited #	2018-19	£	6.21	[9.62]	0.05	3.46	•	•	₹20,089	•	₹20,089	•	100%
		2017-18	¥	1	1	I	•	1	1		1	1		%0
la Su	@ Subsidiaries of UltraTech Cement Middle East Investment Ltd.	ont I td												

@ Subsidiaries of UltraTech Cement Middle East Investment Ltd.
Subsidiaries of UltraTech Nathdwara Cement Ltd. These have been classified as assets held for sale.
PT Ultratech Mining Sumatra is yet to start operations and no equity infusion.

UltraTech Cement Limited 28 | Annual Report 2018-19

Note: For converting the figures given in foreign currency appearing in the accounts of the subsidiary companies into equivalent INR, following exchange rates are used for 1 INR.

Sr. No.	Currency	Balanco (Closin		Profit & Lo (Averag	
		2018-19	2017-18	2018-19	2017-18
1.	Sri Lankan Rupee (SLR)	2.5300	2.3900	2.4100	2.3800
2.	UAE Dirham (AED)	0.0531	0.0564	0.0525	0.0570
3.	Taka (BDT)	1.2055	1.2780	1.1970	1.2689
4.	Bahrain Dirham (BHD)	0.0054	0.0058	0.0054	0.0058
5.	Indonesian Rupiah (IDR)	206.1856	211.1932	205.5580	208.4636
6.	US Dollar (USD)	69.4460	-	70.4582	-
7.	Chinese Yuan (CNY)	10.3468	_	10.3652	_
8.	Ugandan shilling (UGX)	0.0187	_	0.0190	-
9.	Tanzanian shilling (TZS)	0.0300	-	0.0304	-

Part "B" - Joint Ventures

				(₹ in crores)
Sr. No.	Name of Associates/Joint Ventures	Madanpura (North) Coal Company Pvt. Ltd.	Bhaskarpara Coal Company Ltd.	Aditya Birla Renewables SPV 1 Limited
1.	Latest audited Balance Sheet Date	31.03.2019	31.03.2019	31.03.2019
2.	Shares of Joint ventures held by the company on year end Nos.	1,152,560	8,141,050	10,852,442
	Amount of Investment in Joint venture	1.05	8.15	10.81
	Extent of Holding (%)	11.17%	47.37%	26.00%
3.	Networth attributable to shareholding as per latest audited Balance Sheet	0.95	6.24	11.33
4.	Profit/(Loss) for the year	0.06	0.02	2.09
	(i) Considered in consolidation	0.01	0.01	0.54
	(ii) Not considered in Consolidation	0.06	0.01	1.55

For and on behalf of the Board

S.K. Chatterjee	Atul Daga	K.K. Maheshwari	S.B. Mathur
Company Secretary	Whole-time Director & CFO	Managing Director	Director
	(DIN: 06416619)	(DIN: 00017572)	(DIN: 00013239)

Mumbai, 24th April, 2019

ANNEXURE V

DISCLOSURE OF PARTICULARS WITH RESPECT TO CONSERVATION OF ENERGY, TECHNOLOGY ABSORPTION AND FOREIGN EXCHANGE EARNINGS AND OUTGO AS PRESCRIBED UNDER RULE 8(3) OF THE COMPANIES (ACCOUNTS) RULES, 2014.

A. CONSERVATION OF ENERGY:

- (a) Steps taken or impact on conservation of energy
 - Focused drive on improving energy consumption footprint by continual deployment of state-of-art energy efficient equipments.
 - Operational optimisation of Pyro Process & Mills for overall energy optimisation using expert automation systems.
 - Retrofit of old generation coolers to improve kiln heat rate matching performance of new generation cooler.
 - Continual deployment of Non-conventional and clean energy sources like installation of solar heaters and solar lighting.
 - Introduction of novel technology for improving energy efficiency in CPP boilers.
 - Optimisation of grinding media, including size and quantity to reduce power consumption.
 - Introduction of Latest Advance Process Control softwares.
 - Low efficiency process fan impellers are being replaced with high efficiency impellers to improve energy efficiency.
 - Cyclones and ducts modification with CFD analysis to reduce pressure drop.
 - Focused drive for energy conservation by forming task forces and implementation of identified schemes.
 - Installation of different variable speed drives and energy efficient motors.
 - Introduction of latest turbo blower technology wherever applicable.
 - Heat reflective coat paint and Nano technology application on roof walls.

(b) Steps taken by the Company for utilising alternate sources of energy

- The Company has prioritised and is using various waste materials as substitute for convention fossil fuels in its kilns.
- Infrastructure for handling, storage, testing, pre-processing and usage of waste materials as energy source is being augmented at plants in phased manner based on potential availability of such materials.
- Addition of Waste Heat Recovery Systems.
- Addition of renewable energy sources, mainly solar power at different locations.

(c) The capital investment on energy conservation equipment

• During the year, the Company has made ₹ 172 crores investment on equipment or various capital schemes for conserving the energy resources.

B. TECHNOLOGY ABSORPTION:

- (a) Efforts made towards technology absorption
 - Productivity enhancement/energy efficiency improvement through usage of computational techniques and modelling.
 - Installation of advanced process control systems.
 - Implementation of new technology like low NOx burner and low NOx calciner and high frequency controller to meet new environmental dust and gases norms.
 - Six pulse rectifier with three phase transformer technology in electrostatic precipitators.
 - Upgradation of existing electrostatic precipitator with Bag house for particulate matter emission reduction.

UltraTech Cement Limited 30 | Annual Report 2018-19

- Introduction of new Electro Chemical battery technology for battery life enhancement.
- Implementation of latest Advance Process Control for optimising operations.
- Participation in national / international seminars.

(b) Benefits derived like product improvement, cost reduction, product development or import substitution

- Reduction in specific energy consumption in milling and pyro-processing.
- Achieved energy conservation targets assigned under PAT-Cycle-II (Perform, Achieve and Trade) targets.
- Improvement in environmental performance of the manufacturing facilities.
- Improved product quality and customer satisfaction.
- Increased skill development of R&D personnel to face future challenges.
- Raw Mix optimisation for conservation of limestone reserves.
- Use of waste material as substitution of natural raw material.
- Design & development of new product to increase market share & profitability.
- Improvement in packaging bags quality through a systematic study including benchmarking.
- Alternate vendor development for cost reduction.
- Getting R&D future-ready by creating new capabilities in the area of new product development, Pollution abatement, Raw mix optimisation and mill optimisation.

(c) In case of imported technology (imported during the last three years reckoned from the beginning of the financial year)

Nil

(d) Expenditure incurred on Research and Development (R&D)

			(₹ in crores)
		2018-19	2017-18
١.	For In-house R&D:		
	Capital Expenditure	9.92	0.85
	Recurring Expenditure	17.31	14.04
	Total In-house R&D Expenditure	27.23	14.89
11.	Contribution to Scientific Research Company	6.15	14.79
.	Total R&D Expenditure (I+II)	33.38	29.68
IV.	R&D Expenditure as % of turnover	0.10	0.10

C. FOREIGN EXCHANGE EARNINGS AND OUTGO:

- Foreign exchange earnings for the year ended 31st March, 2019: ₹ 567.67 crores.
- Foreign exchange outgo for the year ended 31st March, 2019: ₹ 314.59 crores.

For and on behalf of the Board

Kumar Mangalam Birla Chairman (DIN: 00012813)

Mumbai, 24th April, 2019

ANNEXURE VI

Details pertaining to remuneration as required under section 197(12) of the Companies Act, 2013 read with rule 5(1) of the Companies (Appointment and Remuneration of Managerial Personnel) Rules, 2014

i. The percentage increase in remuneration of each Director, Chief Financial Officer and Company Secretary during the financial year 2018-19, ratio of the remuneration of each Director to the median remuneration of the employees of the Company for the financial year 2018-19 are as under:

Sr. No.	Name of Director / Key Managerial Personnel (KMP) and Designation	Remuneration*of Director / KMP for financial year 2018-19 (₹ in crore)	% increase in remuneration in the Financial Year 2018-19	Ratio of remuneration of each Director/ to median remuneration of employees
1.	Kumar Mangalam Birla, Chairman and Non-Executive Director	15.53	(18.82)	202.9
2.	Mrs. Rajashree Birla, Non-Executive Director	1.32	24.53	17.2
3.	Arun Adhikari, Independent Director	0.17	21.43	2.2
4.	Mrs. Alka Bharucha, Independent Director	0.19	58.33	2.5
5.	G. M. Dave, Independent Director	0.25	4.17	3.3
6.	Mrs. Sukanya Kripalu, Independent Director	0.16	0.00	2.1
7.	S. B. Mathur, Independent Director	0.29	7.41	3.8
8.	Mrs. Renuka Ramnath, Independent Director	0.03	(57.14)	0.4
9.	D. D. Rathi, Non-Executive Director (till 27 th July, 2018)	0.05	0.00	0.7
10.	0. P. Puranmalka, Non-Executive Director	0.01	0.00	0.1
11.	K. K. Maheshwari, Managing Director	12.96	(4.76)	169.4
12.	K. C. Jhanwar, Deputy Managing Director and Chief Manufacturing Officer (w.e.f. 19 th October, 2018)	1.89	Not Applicable	24.7
13.	Atul Daga, Whole-time Director and Chief Financial Officer	2.69	(16.37)	35.1
14.	S. K. Chatterjee, Company Secretary	1.22	11.19	Not Applicable

* Remuneration includes commission payable to Directors for the year ended 31st March, 2019 which is subject to the approval of Members of the Company.

- ii. The median remuneration of employees of the Company during the financial year was ₹ 7.65 lakhs.
- iii. In the financial year, there was an increase of 8.5% in the median remuneration of employees.
- iv. There were 19,557 permanent employees on the rolls of the Company as on 31st March, 2019.
- v. Average percentage increase made in the salaries of employees other than the managerial personnel, in the last financial year i.e. 2018-19 was 8.8% whereas decline in the managerial remuneration for the same financial year was 11.8%.
- vi. It is hereby affirmed that the remuneration paid is as per the Remuneration Policy for Directors, Key Managerial Personnel and other Employees.

ANNEXURE VII

UltraTech Cement Limited ("the Company") an Aditya Birla Group Company adopts/shall adopt this Executive Remuneration Philosophy/Policy as applicable across Group Companies. This philosophy/policy is detailed below.

Aditya Birla Group: Executive Remuneration Philosophy/Policy

At the Aditya Birla Group, we expect our executive team to foster a culture of growth and entrepreneurial risktaking. Our Executive Remuneration Philosophy/Policy supports the design of programs that align executive rewards – including incentive programs, retirement benefit programs, promotion and advancement opportunities – with the long-term success of our stakeholders.

Our business and organisational model

Our Group is a conglomerate and organised in a manner such that there is sharing of resources and infrastructure. This results in uniformity of business processes and systems thereby promoting synergies and exemplary customer experiences.

I. Objectives of the Executive Remuneration Program

Our executive remuneration program is designed to attract, retain, and reward talented executives who will contribute to our long-term success and thereby build value for our shareholders.

Our executive remuneration program is intended to:

- 1. Provide for monetary and non-monetary remuneration elements to our executives on a holistic basis.
- 2. Emphasize "Pay for Performance" by aligning incentives with business strategies to reward executives who achieve or exceed Group, business and individual goals.

II. Executives

Our Executive Remuneration Philosophy/Policy applies to the following:

- 1. Directors of the Company.
- 2. Key Managerial Personnel: Chief Executive Officer and equivalent (eg: Deputy Managing Director), Chief Financial Officer and Company Secretary.
- 3. Senior Management: as may be decided by the Board of Directors.

III. Business and Talent Competitors

We benchmark our executive pay practices and levels against peer companies in similar industries, geographies and of similar size. In addition, we look at secondary reference (internal and external) benchmarks in order to ensure that pay policies and levels across the Group are broadly equitable and support the Group's global mobility objectives for executive talent. Secondary reference points bring to the table, the executive pay practices and pay levels in other markets and industries, to appreciate the differences in levels and medium of pay and build in as appropriate for decision making.

IV. Executive Pay Positioning

We aim to provide competitive remuneration opportunities to our executives by positioning target total remuneration (including perks and benefits, annual incentive pay-outs, long term incentive pay-outs at target performance) and target total cash compensation (including annual incentive pay-outs) at target performance directionally between median and top quartile of the primary talent market. We recognise the size and scope of the role and the market standing, skills and experience of incumbents while positioning our executives.

We use secondary market data only as a reference point for determining the types and amount of remuneration while principally believing that target total remuneration packages should reflect the typical cost of comparable executive talent available in the sector.

V. Executive Pay-Mix

Our executive pay-mix aims to strike the appropriate balance between key components: (i) Fixed Cash compensation (Basic Salary + Allowances) (ii) Annual Incentive Plan (iii) Long-Term Incentives (iv) Perks and Benefits.

Annual Incentive Plan:

We tie annual incentive plan pay-outs of our executives to relevant financial and operational metrics achievement and their individual performance. We annually align the financial and operational metrics with priorities/focus areas for the business.

Long-Term Incentive:

Our Long-term incentive plans incentivise stretch performance, link executive remuneration to sustained long term growth and act as a retention and reward tool.

We use stock options as the primary long-term incentive vehicles for our executives as we believe that they best align executive incentives with stockholder interests.

We grant restricted stock units as a secondary long term incentive vehicle, to motivate and retain our executives.

VI. Performance Goal Setting

We aim to ensure that for both annual incentive plans and long term incentive plans, the target performance goals shall be achievable and realistic.

Threshold performance (the point at which incentive plans are paid out at their minimum, but non-zero, level) shall reflect a base-line level of performance, reflecting an estimated 90% probability of achievement.

Target performance is the expected level of performance at the beginning of the performance cycle, taking into account all known relevant facts likely to impact measured performance.

Maximum performance (the point at which the maximum plan payout is made) shall be based on an exceptional level of achievement, reflecting no more than an estimated 10% probability of achievement.

VII. Executive Benefits and Perquisites

Our executives are eligible to participate in our broad-based retirement, health and welfare, and other employee benefit plans. In addition to these broad-based plans, they are eligible for perquisites and benefits plans commensurate with their roles. These benefits are designed to encourage long-term careers with the Group.

Other Remuneration Elements

Each of our executives is subject to an employment agreement. Each such agreement generally provides for a total remuneration package for our executives including continuity of service across the Group Companies.

We limit other remuneration elements, for e.g. Change in Control (CIC) agreements, severance agreements, to instances of compelling business need or competitive rationale and generally do not provide for any tax gross-ups for our executives.

Risk and Compliance

We aim to ensure that the Group's remuneration programs do not encourage excessive risk taking. We review our remuneration programs for factors such as, remuneration mix overly weighted towards annual incentives, uncapped pay- outs, unreasonable goals or thresholds, steep pay-out cliffs at certain performance levels that may encourage short-term decisions to meet pay-out thresholds.

Claw back Clause

In an incident of restatement of financial statements, due to fraud or non-compliance with any requirement of the Companies Act, 2013 and the rules made thereafter, we shall recover from our executives, the remuneration received in excess, of what would be payable to him/her as per restatement of financial statements, pertaining to the relevant performance year.

Implementation

The Group and Business Centre of Expertise teams will assist the Nomination, Remuneration and Compensation Committee in adopting, interpreting and implementing the Executive Remuneration Philosophy/Policy. These services will be established through "arm's length", agreements entered into as needs arise in the normal course of business.

ANNEXURE VIII

Form No. MR-3 SECRETARIAL AUDIT REPORT

For the Financial Year ended on 31st March, 2019 [Pursuant to Section 204(1) of the Companies Act, 2013 and Rule No.9 of the Companies (Appointment and Remuneration of Managerial Personnel) Rules, 2014]

Τo,

The Members, UltraTech Cement Limited, "B" Wing, 2nd Floor, Ahura Centre, Mahakali Caves Road, Andheri (East), Mumbai 400093.

We have conducted the Secretarial Audit of the compliance of applicable statutory provisions and the adherence to good corporate practices by **UltraTech Cement Limited** (hereinafter called the 'Company') for the audit period from **1**st **April**, **2018 to 31**st **March**, **2019** (the "audit period"). Secretarial Audit was conducted in a manner that provided us a reasonable basis for evaluating the corporate conducts /statutory compliances and expressing our opinion thereon.

Based on our verification of the Company's books, papers, minute books, forms and returns filed and other records maintained by the Company and also the information provided by the Company, its officers, agents and authorized representatives during the conduct of Secretarial Audit, we hereby report that in our opinion, the Company has, during the audit period, complied with the statutory provisions listed hereunder and also that the Company has proper Board processes and compliance mechanism in place to the extent, in the manner and subject to the reporting made hereinafter.

We have examined the books, papers, minute books, forms and returns filed and other records maintained by the Company for the audit period according to the provisions of:

- (i) The Companies Act, 2013 (the 'Act') and the Rules made thereunder;
- (ii) The Securities Contracts (Regulation) Act, 1956 ('SCRA') and the Rules made thereunder;
- (iii) The Depositories Act, 1996 and the Regulations and Bye-laws framed thereunder;
- (iv) Foreign Exchange Management Act, 1999 and the Rules and Regulations made thereunder to the extent of Overseas Direct Investment and External Commercial Borrowings;
- (v) The following Regulations and Guidelines prescribed under the Securities and Exchange Board of India Act, 1992 ('SEBI Act');
 - (a) Securities and Exchange Board of India (Listing Obligations and Disclosure Requirements) Regulations, 2015,
 - (b) The Securities and Exchange Board of India (Substantial Acquisition of Shares and Takeovers) Regulations, 2011,
 - (c) Securities and Exchange Board of India (Depositories and Participants) Regulations, 2018,
 - (d) The Securities and Exchange Board of India (Prohibition of Insider Trading) Regulations, 2015;
 - (e) The Securities and Exchange Board of India (Share Based Employee Benefits) Regulations, 2014,
 - (f) The Securities and Exchange Board of India (Registrars to an Issue and Share Transfer Agents) Regulations,
 1993 to the extent as applicable to the Company; and
 - (g) The Securities and Exchange Board of India (Issue and Listing of Debt Securities) Regulations, 2008
- (vi) We have also examined, on 'test check' basis, the relevant documents and records maintained by the Company under the Mines and Minerals (Development and Regulation) Act, 1957 and Rules thereunder which is applicable specifically to the Company.

We have also examined compliance with the applicable clauses of Secretarial Standards issued by The Institute of Company Secretaries of India relating to Board meetings and General meetings.

During the audit period under review, the Company has complied with the provisions of the Act, Rules, Regulations, Guidelines, Standards, etc. mentioned above.

During the audit period under review, provisions of the following laws though prescribed under the Form no. MR-3 were not applicable to the Company:

- (i) Foreign Exchange Management Act, 1999 and the rules and regulations made thereunder to the extent of Foreign Direct Investment,
- (ii) The Securities and Exchange Board of India (Issue of Capital and Disclosure Requirements) Regulations, 2009,
- (iii) The Securities and Exchange Board of India (Delisting of Equity Shares) Regulations, 2009; and
- (iv) The Securities and Exchange Board of India (Buyback of Securities) Regulations, 1998.

We further report that -

The Board of Directors of the Company is duly constituted with proper balance of Executive Directors, Non-Executive Directors and Independent Directors.

Adequate notice is given to all Directors to schedule the Board meetings. Agenda and detailed notes on agenda were sent at least seven days in advance and where the same were given at shorter notice than 7 days, proper consent thereof were obtained. A system exists for seeking and obtaining further information and clarifications on the agenda items before the meeting and for meaningful participation at the meeting.

Decisions at the meetings of the Board of Directors of the Company and at Committees thereof were carried through unanimously.

We further report that there are adequate systems and processes in the Company commensurate with the size and operations of the Company to monitor and ensure compliance with applicable laws, rules, regulations and guidelines.

We further report that during the audit period, the following specific events were held:

- The Board of Directors of the Company at its meeting held on 20th May, 2018 approved the Scheme of Demerger amongst Century Textiles and Industries Limited ("Century"), the Company and their respective shareholders and creditors ("the Scheme"). The Scheme has received the approval of the stock exchanges, the Competition Commission of India ("CCI") and the shareholders of the Company and is now awaiting the approval of the National Company Law Tribunal and other regulatory authorities.
- 2. The National Company Law Appellate Tribunal ("NCLAT") by its order dated 14th November, 2018, approved the Company's Resolution plan for acquiring Binani Cement Limited ("BCL") under the provision of the Insolvency and Bankruptcy Code, 2016, as amended ("Code"). With effect from 20th November, 2018, being Transfer Date, in terms of the Resolution Plan the existing issued, subscribed and paid-up share capital of BCL (including 0.01% non cumulative redeemable preference shares of Rs.100/- each) stands cancelled fully, without requiring any further act or deed. Subsequent to the reconstitution of the Board of Directors, taking over management control and subscribing to the equity and preference share capital, BCL has become a wholly owned subsidiary of the Company. Effective 13th December, 2018, BCL has been renamed as UltraTech Nathdwara Cement Limited ("UNCL").
- Consent of the Shareholders obtained through postal ballot, results of which were announced on 5th October, 2018 for:
 - Adopting the UltraTech Cement Limited Employee Stock Option Scheme 2018;
 - Extending the benefit of the UltraTech Cement Limited Employee Stock Option Scheme 2018 to the permanent employees in the management cadre, including Managing Director and Whole-time Directors, of holding and subsidiary companies of the Company; and

- (a) the use of the trust route for implementation of the UltraTech Cement Employee Stock Option Scheme 2018 (Scheme 2018); (b) secondary acquisition of the equity shares of the Company by the trust to be set up;
 (c) grant of financial assistance/ provision of money by the Company to the trust to fund the acquisition of its equity shares, in terms of the Scheme 2018.
- Consent of the Shareholders obtained through postal ballot, result of which was announced on 30th March, 2019 for continuation of Mr. G. M. Dave as a Non-Executive Independent Director, for term of his office i.e. upto 5th August, 2019.
- 5. 7.84% 2,000 Secured Redeemable Non-Convertible Debentures of Rs. 10,00,000/- each have been redeemed on 9th April, 2018.
- 6. 7.85% 2,000 Secured Redeemable Non-Convertible Debentures of Rs. 10,00,000/- each have been redeemed on 18th December, 2018.
- 8.36% 3,600 Unsecured Redeemable Non-Convertible Debenture of Rs. 10,00,000/- each have been allotted on 3rd August, 2018.
- 8. The Company had filed appeals against the orders of the CCI dated 31st August, 2016 and 19th January, 2017. Upon the NCLAT disallowing its appeal against the CCI order dated 31st August, 2016, the Hon'ble Supreme Court has, by its order dated 5th October, 2018, granted a stay against the NCLAT order. Consequently, the Company has deposited an amount of Rs. 117.55 crores equivalent to 10% of the penalty amount.

For **BNP & Associates** Company Secretaries [Firm Regn. No. P2014MH037400]

Place: Mumbai Date: 24th April, 2019 B. Narasimhan Partner FCS No.: 1303 C P No.: 10440

Note: This report is to be read with our letter of even date which is annexed as Annexure A and forms an integral part of this report.

Annexure A

To, The Members, UltraTech Cement Limited, "B" Wing, 2nd Floor, Ahura Centre, Mahakali Caves Road, Andheri (East), Mumbai 400093

Our Secretarial Audit Report of even date is to be read along with this letter.

- 1. The compliance of provisions of all laws, rules, regulations, standards applicable to UltraTech Cement Limited (the 'Company') is the responsibility of the management of the Company. Our examination was limited to the verification of records and procedures on test check basis for the purpose of issue of the Secretarial Audit Report.
- 2. Maintenance of secretarial and other records of applicable laws is the responsibility of the management of the Company. Our responsibility is to issue Secretarial Audit Report, based on the audit of the relevant records maintained and furnished to us by the Company, along with explanations where so required.
- 3. We have followed the audit practices and processes as were appropriate to obtain reasonable assurance about the correctness of the contents of the secretarial and other legal records, legal compliance mechanism and corporate conduct. The verification was done on test check basis to ensure that correct facts are reflected in secretarial and other records. We believe that the processes and practices we followed, provides a reasonable basis for our opinion for the purpose of issue of the Secretarial Audit Report.
- 4. We have not verified the correctness and appropriateness of financial records and Books of Accounts of the Company.
- 5. Wherever required, we have obtained the management representation about the compliance of laws, rules and regulations and major events during the audit period.
- 6. The Secretarial Audit Report is neither an assurance as to the future viability of the Company nor of the efficacy or effectiveness with which the management has conducted the affairs of the Company.

For **BNP & Associates** Company Secretaries [Firm Regn. No. P2014MH037400]

B. Narasimhan

Partner FCS No.: 1303 C P No.: 10440

Place: Mumbai Date: 24th April, 2019

ANNEXURE IX

Form No. MGT – 9

Extract of Annual Return as on the financial year ended on 31st March, 2019 Pursuant to Section 92(3) of the Companies Act, 2013 and Rule 12(1) of the Companies (Management and Administration) Rules, 2014

Ι.	REGISTRATION AND OTHER DETAILS	
i)	CIN	L26940MH2000PLC128420
ii)	Registration Date	24 th August, 2000
iii)	Name of the Company	UltraTech Cement Limited
iv)	Category / Sub-Category of the Company	Public Limited - Limited by shares and company having share capital
v]	Address of the Registered office and contact details	'B' Wing, Ahura Centre, 2 nd Floor, Mahakali Caves Road, Andheri (East), Mumbai 400 093 Tel. No: 022 6691 7800/29267800; Fax: 02266928109
vi)	Whether Listed Company Yes / No	Yes
vii)	Name, Address and Contact details of Registrar and Transfer Agent, if any.	Karvy Fintech Private Limited, "Karvy Selenium", Tower B, Plot No. 31&32, Gachibowli, Financial District, Nanakramguda, Hyderabad -500 032 Toll Free No. 1800 5724 001

II.	PRINCIPAL BUSINESS ACTIVITIES OF THE COMPANY								
	All the business activities contributing 10 % or more of the total turnover of the company shall be stated								
Sl. No.	Name and Description of main products/services NIC Code of the % to total turnover of Product/service the Company								
NO.		Flouuci/selvice	the Company						
1.	Ordinary Portland and Portland Pozzolana Cement	2394	86%						

III.	PARTICULARS OF HOLDING, SUBSIDIARY	AND ASSOCIATE COMPANI	ES		
Sl. No.	Name & Address of the Company	CIN/GLN	Holding/ Subsidiary/ Associate	% of shares held	Applicable Section
1.	Grasim Industries Limited Birlagram, Nagda 456 331 Madhya Pradesh	L17124MP1947PLC000410	Holding	60.20	2(46)
2.	Dakshin Cements Limited '503, Aditya Trade Centre, 5 th Floor, Ameerpet, Hyderabad - 500 038, Telangana	U26940TG1993PLC016002	Subsidiary	100	2(87)
3.	Harish Cement Limited Ground Floor, Jagjit Complex, Near Naresh Chowk, Sundernagar, Himachal Pradesh - 175 019	U26941HP1996PLC019173	Subsidiary	100	2(87)
4.	Gotan Lime Stone Khanji Udyog Pvt. Limited D-7, Shastri Nagar, Jodhpur, Rajasthan – 342 003	U14200RJ2012PTC038369	Subsidiary	100	2(87)
5.	Bhagwati Limestone Company Pvt. Limited NH-08, Village Mohanpura, Kotputli, Jaipur, Rajasthan- 303 108	U14101RJ1993PTC007788	Subsidiary	100	2(87)
6.	UltraTech Nathdwara Cement Limited Block D, 4 th Floor, 22 Camac Street, Kolkata, West Bengal 700 016	U26941WB1996PLC076612	Subsidiary	100	2(87)

Sl. No.	Name & Address of the Company	CIN/GLN	Holding/ Subsidiary/ Associate	% of shares held	Applicable Section
7.	Madanpur (North) Coal Company Pvt. Limited Navbharat Udyog Bhawan Ring Road No-1, Telibandha, Raipur, Chhattisgarh - 492 006	U10101CT2007PTC020161	Associate	11.17	2(6)
8.	Bhaskarpara Coal Company Limited Crystal Tower, 1 st Floor, G. E. Road, Opp. Minocha Petrol Pump, Telibandha Raipur, Chhattisgarh - 492 006	U10100CT2008PLC020943	Associate	47.37	2(6)
9.	UltraTech Cement Lanka (Pvt.) Limited 81/11/1, New Nuge Road, Peliyagoda, Sri Lanka	Not Applicable	Subsidiary	80	2(87)
10.	UltraTech Cement Middle East Investments Limited, P. O. Box 4421, Dubai, UAE	Not Applicable	Subsidiary	100	2(87)
11.	PT UltraTech Mining Indonesia Menara Bataia, 16 th Floor, JI. K. H. Mas Mansyur Kav, 126, Jakarta 10220, Indonesia	Not Applicable	Subsidiary	76	2(87)
12.	PT UltraTech Investments Indonesia Menara Bataia, 16 th Floor, JI. K. H. Mas Mansyur Kav, 126, Jakarta 10220, Indonesia	Not Applicable	Subsidiary	95	2(87)

IV. SHAREHOLDING PATTERN (Equity Share Capital Breakup as percentage of Total Equity)(i) Category-wise Share Holding

Sl.	Category of shareholders	No. of Shares held at the beginning of the year				No. of	Shares held a	at the end of th	e year	% Change
No.		Demat	Physical	Total	% of total Shares	Demat	Physical	Total	% of total Shares	during the year
۹.	Promoters									
1.	Indian									
(a)	Individual/HUF	77,009	-	77,009	0.03	77,009	-	77,009	0.03	0.00
(b)	Central Govt	-	-	-	-	-	-	-	-	-
(c)	State Govt (s)	-	-	-	-	-	-	-	-	-
(d)	Bodies Corp.	167,382,590	-	167,382,590	60.95	166,593,905	-	166,593,905	60.66	(0.29)
(e)	Banks/Fl	-	-	-	-	-	-	-	-	-
(f)	Any Other	-	-	-	-	-	-	-	-	-
	Sub-total (A)(1)	167,459,599	-	167,459,599	60.98	166,670,914	-	166,670,914	60.69	(0.29)
2.	Foreign									
(a)	NRIs- Individuals	-	-	-	-	-	-	-	-	-
(b)	Other-Individuals	-	-	-	-	-	-	-	-	-
(c)	Bodies corp	-	-	-	-	-	-	-	-	-
(d)	Banks/Fl	-	-	-	-	-	-	-	-	-
(e)	Any Other	-	-	-	-	-	-	-	-	-
	Sub-total (A)(2)	-	-	-	-	-	-	-	-	-
	Total shareholding of Promoter (A) = (A)(1) + (A)(2)	167,459,599	-	167,459,599	60.98	166,670,914	-	166,670,914	60.69	[0.29]

Sl.	Category of shareholders	No. of Sha	res held at th	ne beginning o	f the year	No. of	No. of Shares held at the end of the year			
No.		Demat	Physical	Total	% of total Shares	Demat	Physical	Total	% of total Shares	during the year
B.	Public Shareholding									
1.	Institutions									
(a)	Mutual Funds	7,179,432	4,722	7,184,154	2.62	8,273,679	1,900	8,275,579	3.01	0.39
(b)	Banks/Fl	272,801	15,553	288,354	0.11	203,206	15,545	218,751	0.08	(0.03)
(c)	Central Govt	82,715	-	82,715	0.03	113,896	-	113,896	0.04	0.01
(d)	State Govt(s)	-	-	-	-	-	-	-	-	-
(e)	Venture Capital Funds	-	-	-	-	-	-	-	-	-
(f)	Insurance Companies	8,398,588	926	8,399,514	3.06	12,903,538	138	12,903,676	4.70	1.64
(g)	Flls	61,156,716	3,773	61,160,489	22.27	54,931,785	3,290	54,935,075	20.00	(2.27)
(h)	Foreign Venture Capital Funds	-	-	-	-	-	-	-	-	-
(i)	Others (specify)	-	-	-	-	-	-	-	-	-
	Sub-total (B)(1)	77,090,252	24,974	77,115,226	28.09	76,426,104	20,873	76,446,977	27.84	(0.25)
2.	Non-Institutions									
(a)	Bodies Corp.	8,076,011	70,727	8,146,738	2.97	9,747,925	67,399	9,815,324	3.57	0.60
	(i) Indian	-	-	-	-	-	-	-	-	-
	(ii) Overseas	-	-	-	-	-	-	-	-	-
(b)	Individuals	-	-	-	-	-	-	-	-	-
	 (i) Individual shareholders holding nominal share capital upto ₹ 1 lakh 	12,383,568	2,461,373	14,844,941	5.41	12,492,161	1,988,550	14,480,711	5.27	(0.14)
	 Individual shareholders holding nominal share capital in excess of ₹ 1 lakh 	172,844	-	172,844	0.06	207,058	-	207,058	0.08	0.02
(c)	Others (specify)									
	NBFCs	8,610	-	8,610	0.00	7,392	-	7,392	0.00	0.00
	Non-Resident (REP)	451,386	-	451,386	0.16	396,587	-	396,587	0.14	(0.02)
	Non-Resident (Non-REP)	152,205	80	152,285	0.06	203,140	160	203,300	0.07	0.01
	Non-Domestic Cos./OCB	-	1,498,852	1,498,852	0.55	-	1,498,852	1,498,852	0.55	0.00
	Foreign National	48,638	1,267	49,905	0.02	48,638	1,267	49,905	0.02	0.00
	Clearing Members	11,186	-	11,186	0.00	60,345	-	60,345	0.02	0.02
	Non-Resident Indians	79,982	118,218	198,200	0.07	103,172	101,833	205,005	0.07	0.00
	Sub-total (B)(2)	21,384,430	4,150,517	25,534,947	9.30	23,266,418	3,658,061	26,924,479	9.80	0.50
	Total Public Shareholding (B) = (B)(1) + (B)(2)	98,474,682	4,175,491	102,650,173	37.38	99,692,522	3,678,934	103,371,456	37.64	0.26
	TOTAL (A) + (B)	265,934,281	4,175,491	270,109,772	98.36	266,363,436	3,678,934	270,042,370	98.32	(0.04)
С.	Shares held by Custodian for GDRs & ADRs									
	Promoter and Promoter Group	2,744,168	-	2,744,168	1.00	2,744,168	-	2,744,168	1.00	0.00
	Public	1,759,960	85	1,760,045	0.64	1,654,160	-	1,654,160	0.60	(0.04)
	Shares held by Employee Trusts	-	-	-	-	202,022	-	202,022	0.07	0.07
	Grand Total (A + B + C)	270,438,409	4,175,576	274,613,985	100.00	270,963,786	3,678,934	274,642,720	100.00	0.00

(ii) Shareholding of Promoters

Sl.	Shareholder's name	Shareholding	g at the beginnir	ng of the year	Sharehold	ling at the end o	of the year	% change
No.		No. of Shares	% of total Shares of the Company	% of Shares Pledged/ encumbered to total Shares	No. of Shares	% of total Shares of the Company	% of Shares Pledged/ encumbered to total Shares	in share- holding during the year
1.	Mr. Kumar Mangalam Birla	3,837	0.00	-	3,837	0.00	-	0.00
2.	Aditya Vikram Kumar Mangalam Birla HUF	10,228	0.00	-	10,228	0.00	-	0.00
3.	Grasim Industries Limited	165,335,150	60.21	-	165,335,150	60.20	-	(0.01)
4.	Mrs. Rajashree Birla	41,701	0.02	-	41,701	0.02	-	0.00
5.	Mrs. Neerja Birla	8,011	0.00	-	8,011	0.00	-	0.00
6.	Mrs. Vasavadatta Bajaj	13,232	0.00	-	13,232	0.00	-	0.00
7.	Trapti Trading & Investments Pvt. Limited	520,051	0.19	-	1	0.00	-	(0.19)
8.	Birla Group Holdings Pvt. Limited	1	0.00	-	1	0.00	-	0.00
9.	Turquoise Investment & Finance Pvt. Ltd.	268,636	0.10	-	1	0.00	-	(0.10)
10.	Hindalco Industries Limited	1,258,515	0.46	-	1,258,515	0.46	-	0.00
11.	Rajratna Holdings Pvt. Limited	76	0.00	-	76	0.00	-	0.00
12.	Vaibhav Holdings Pvt. Limited	76	0.00	-	76	0.00	-	0.00
13.	Vikram Holding Pvt. Limited	85	0.00	-	85	0.00	-	0.00
	Total	167,459,599	60.98	-	166,670,914	60.69	-	(0.29)

(iii) Change in Promoters' Shareholding (please specify, if there is no change)

Sl.	Shareholder's name	Shareholding at the b	eginning of the year	Cumulative Sharehol	ding during the year
No.		No. of Shares	% of total Shares of the Company	No. of Shares	% of total Shares of the Company
1.	Trapti Trading & Investments Private Limited				
	At the beginning of the year	520,051	0.19		
	Date wise Increase/Decrease in Promoters Share holding during the year specifying the reasons for increase/decrease (e.g. allotment/transfer/ bonus/sweat equity etc):				
	Sale of shares on 31st July, 2018	(98,414)	(0.04)	421,637	0.1
	Sale of shares on 1 st August, 2018	(73,200)	(0.03)	348,437	0.1
	Sale of shares on 2 nd August, 2018	(48,660)	(0.02)	299,777	0.1
	Sale of shares on 3 rd August, 2018	(84,719)	(0.03)	215,058	0.0
	Sale of shares on 6 th August, 2018	(32,723)	(0.01)	182,335	0.0
	Sale of shares on 7 th August, 2018	(102,000)	(0.04)	80,335	0.0
	Sale of shares on 8 th August, 2018	(80,334)	(0.03)	1	0.0
	At the end of the year			1	0.0
2.	Turquoise Investments & Finance Private Limited				
	At the beginning of the year	268,636	0.10		
	Date wise Increase/Decrease in Promoters Share holding during the year specifying the reasons for increase/decrease (e.g. allotment/transfer/ bonus/sweat equity etc):				
	Sale of shares on 26 th July, 2018	(137,542)	(0.05)	131,094	0.0
	Sale of shares on 27 th July, 2018	(53,662)	(0.02)	77,432	0.0
	Sale of shares on 30 th July, 2018	(77,431)	(0.03)	1	0.0
	At the end of the year			1	0.0

UltraTech Cement Limited 42 | Annual Report 2018-19

Sr. No.	Name of shareholder	Shareh	olding	Date of Transaction	Increase/ Decrease in	Reason		Shareholding the year
		No. of Shares at the beginning/ end of the year	% of total Shares of the Company		Shareholding during the year		No. of Shares	% of total Shares of the Company
1.	LIFE INSURANCE CORPORATION	6,056,385	2.21	1-Apr-18				
	OF INDIA			11-May-18	143,937	Transfer	6,200,322	2.20
				18-May-18	191,917	Transfer	6,392,239	2.3
				25-May-18	459,535	Transfer	6,851,774	2.4
				1-Jun-18	292,568	Transfer	7,144,342	2.60
				8-Jun-18	228,397	Transfer	7,372,739	2.68
				15-Jun-18	116,748	Transfer	7,489,487	2.73
				22-Jun-18	267,913	Transfer	7,757,400	2.82
				29-Jun-18	138,513	Transfer	7,895,913	2.8
				6-Jul-18	211,978	Transfer	8,107,891	2.95
				13-Jul-18	136,861	Transfer	8,244,752	3.00
				20-Jul-18	205,528	Transfer	8,450,280	3.08
				27-Jul-18	126,630	Transfer	8,576,910	3.12
				3-Aug-18	107,340	Transfer	8,684,250	3.16
				10-Aug-18	156,327	Transfer	8,840,577	3.22
				17-Aug-18	39,860	Transfer	8,880,437	3.23
				24-Aug-18	13,200	Transfer	8,893,637	3.24
				21-Sep-18	37,343	Transfer	8,930,980	3.25
				28-Sep-18	246,156	Transfer	9,177,136	3.34
				5-0ct-18	279,489	Transfer	9,456,625	3.44
				12-0ct-18	277,816	Transfer	9,734,441	3.54
				19-0ct-18	182,509	Transfer	9,916,950	3.61
				18-Jan-19	112,285	Transfer	10,029,235	3.65
				25-Jan-19	76,992	Transfer	10,106,227	3.68
				1-Feb-19	267,134	Transfer	10,373,361	3.78
				8-Feb-19	128,966	Transfer	10,502,327	3.82
				15-Feb-19	96,425	Transfer	10,598,752	3.86
		10,598,752	3.86	31-Mar-19				
2.	OPPENHEIMER DEVELOPING	4,740,142	1.73	1-Apr-18				
	MARKETS FUND			21-Sep-18	(50,140)	Transfer	4,690,002	1.71
				28-Sep-18	(303,668)	Transfer	4,386,334	1.60
				5-0ct-18	[367,233]	Transfer	4,019,101	1.46
				12-0ct-18	(321,253)	Transfer	3,697,848	1.35
				19-0ct-18	(98,191)	Transfer	3,599,657	1.31
		3,599,657	1.31	31-Mar-19				
3.	EUROPACIFIC GROWTH FUND	2,838,000	1.03	1-Apr-18				
				6-Apr-18	326,000	Transfer	3,164,000	1.15
				1-Feb-19	(116,331)	Transfer	3,047,669	1.11
				8-Feb-19	(798,070)	Transfer	2,249,599	0.82
				15-Feb-19	(137,599)	Transfer	2,112,000	0.77
		2,112,000	0.77	31-Mar-19				
4.	FRANKLIN TEMPLETON	2,581,104	0.94	1-Apr-18				
	INVESTMENT FUNDS			6-Apr-18	(249,570)	Transfer	2,331,534	0.85
				13-Apr-18	[86,683]	Transfer	2,244,851	0.82
				20-Apr-18	(36,654)	Transfer	2,208,197	0.80
				27-Apr-18	(31,936)	Transfer	2,176,261	0.79
				4-May-18	[43,311]	Transfer	2,132,950	0.78
				11-May-18	(24,039)	Transfer	2,108,911	0.77

(iv) Shareholding Pattern of top ten Shareholders (other than Directors, Promoters and Holders of GDRs and ADRs):

Sr. No.	Name of shareholder	Shareh	olding	Date of Transaction	Increase/ Decrease in	Reason	Cumulative S during t	-
		No. of Shares at the beginning/ end of the year	% of total Shares of the Company		Shareholding during the year		No. of Shares	% of total Shares of the Company
				18-May-18	(101,868)	Transfer	2,007,043	0.73
				25-May-18	[122,606]	Transfer	1,884,437	0.6
				1-Jun-18	(73,118)	Transfer	1,811,319	0.6
				17-Aug-18	(69,400)	Transfer	1,741,919	0.6
				24-Aug-18	[189,407]	Transfer	1,552,512	0.5
				7-Sep-18	(70,151)	Transfer	1,482,361	0.5
				21-Sep-18	(38,725)	Transfer	1,443,636	0.5
				28-Sep-18	(72,331)	Transfer	1,371,305	0.5
				19-0ct-18	[23,296]	Transfer	1,348,009	0.4
				2-Nov-18	146,649	Transfer	1,494,658	0.5
				9-Nov-18	51,000	Transfer	1,545,658	0.5
				16-Nov-18	158,900	Transfer	1,704,558	0.6
				30-Nov-18	51,045	Transfer	1,755,603	0.6
				14-Dec-18	38,886	Transfer	1,794,489	0.6
				11-Jan-19	466	Transfer	1,794,955	0.6
				18-Jan-19	28,148	Transfer	1,823,103	0.6
				15-Mar-19	(80,124)	Transfer	1,742,979	0.6
				22-Mar-19	[600]	Transfer	1,742,379	0.6
		1,742,379	0.63	31-Mar-19				
5.	ABERDEEN EMERGING MARKETS	2,103,250	0.77	1-Apr-18				
	FUND			7-Sep-18	(25,715)	Transfer	2,077,535	0.7
				21-Sep-18	(84,385)	Transfer	1,993,150	0.73
				30-Nov-18	[204,206]	Transfer	1,788,944	0.65
				7-Dec-18	(95,794)	Transfer	1,693,150	0.63
				21-Dec-18	(48,835)	Transfer	1,644,315	0.6
				28-Dec-18	(16,100)	Transfer	1,628,215	0.5
				31-Dec-18	(13,006)	Transfer	1,615,209	0.5
				4-Jan-19	(23,860)	Transfer	1,591,349	0.5
				22-Mar-19	(302,282)	Transfer	1,289,067	0.4
				29-Mar-19	(17,618)	Transfer	1,271,449	0.4
		1,271,449	0.46	31-Mar-19	(17,010)	Inditation	1,271,447	0.44
6.	PILANI INVESTMENT AND	2,457,966	0.40	1-Apr-18				
0.	INDUSTRIES CORPORATION LTD.	2,407,700	0.70	5-0ct-18	117,318	Transfer	2,575,284	0.94
				7-Dec-18	[4,236]	Transfer	2,571,048	0.9
				21-Dec-18	(237,241)	Transfer	2,333,807	0.8
				31-Dec-18	(18,022)	Transfer	2,315,785	0.8
				4-Jan-19	(27,305)	Transfer	2,288,480	0.8
		2,288,480	0.83	31-Mar-19	(27,000)	Indificit	2,200,400	0.00
7.	ABERDEEN GLOBAL-EMERGING	1,541,711	0.55	1-Apr-18				
/.	MARKETS EQUITY FUND	1,341,711	0.00		(00 700)	Transfer	1 442 011	0.50
				27-Apr-18 19-Oct-18	(99,700)	Transfer	1,442,011 1,375,911	0.5
				14-Dec-18	(111,200)	Transfer	1,264,711	0.50
				21-Dec-18	(67,300)	Transfer	1,204,711	0.4
				8-Mar-19	(87,000)	Transfer	1,197,411	0.44
								0.40
		1 001 511	0.37	15-Mar-19 31-Mar-19	(88,900)	Transfer	1,021,511	U.3
8.	STITCHING DEPOSITARY APG	1,021,511						
Ö.		1,316,278	0.48	1-Apr-18	(1 EEO)	Transfer	1.01/ 70/	0./1
	EMERGING MARKETS EQUITY P			6-Apr-18 22-Jun-18	(1,552) 11,056	Transfer Transfer	1,314,726	0.48
	-							

Sr. No.	Name of shareholder	Shareh	olding	Date of Transaction	Increase/ Decrease in	Reason	Cumulative S during t	-
		No. of Shares at the beginning/ end of the year	% of total Shares of the Company		Shareholding during the year		No. of Shares	% of total Shares of the Company
				13-Jul-18	879	Transfer	1,389,332	0.51
				20-Jul-18	59,450	Transfer	1,448,782	0.53
				14-Sep-18	(11,056)	Transfer	1,437,726	0.52
				5-Oct-18	4,739	Transfer	1,442,465	0.53
				2-Nov-18	7,665	Transfer	1,450,130	0.53
				21-Dec-18	[12,626]	Transfer	1,437,504	0.52
				28-Dec-18	[3,498]	Transfer	1,434,006	0.52
				31-Dec-18	[2,826]	Transfer	1,431,180	0.52
				4-Jan-19	(5,185)	Transfer	1,425,995	0.52
				25-Jan-19	47,333	Transfer	1,473,328	0.54
				1-Feb-19	31,288	Transfer	1,504,616	0.55
				15-Feb-19	46,059	Transfer	1,550,675	0.56
				22-Feb-19	35,941	Transfer	1,586,616	0.58
				22-Mar-19	(26,314)	Transfer	1,560,302	0.57
				29-Mar-19	(41,786)	Transfer	1,518,516	0.55
		1,518,516	0.55	31-Mar-19				
9.	VANGUARD EMERGING MARKETS	1,414,620	0.52	1-Apr-18				
	STOCK INDEX FUND, A SERIES			4-May-18	(2,640)	Transfer	1,411,980	0.51
				11-May-18	(2,508)	Transfer	1,409,472	0.51
				1-Jun-18	(1,980)	Transfer	1,407,492	0.51
				15-Jun-18	(1,980)	Transfer	1,405,512	0.51
				22-Jun-18	(6,150)	Transfer	1,399,362	0.51
				29-Jun-18	(8,571)	Transfer	1,390,791	0.51
				6-Jul-18	[3,672]	Transfer	1,387,119	0.50
				13-Jul-18	(5,848)	Transfer	1,381,271	0.50
				12-0ct-18	31,989	Transfer	1,413,260	0.51
				19-Oct-18	10,173	Transfer	1,423,433	0.52
				26-Oct-18	40,179	Transfer	1,463,612	0.53
				16-Nov-18	68,729	Transfer	1,532,341	0.56
				23-Nov-18	6,396	Transfer	1,538,737	0.56
				7-Dec-18	3,116	Transfer	1,541,853	0.56
				21-Dec-18	8,856	Transfer	1,550,709	0.56
				1-Feb-19	9,396	Transfer	1,560,105	0.57
				8-Feb-19	29,970	Transfer	1,590,075	0.58
				29-Mar-19	3,726	Transfer	1,593,801	0.58
		1,593,801	0.58	31-Mar-19	0,720	Hanoloi	1,070,001	0.00
10.	NOMURA INDIA INVESTMENT	1,363,970	0.50	1-Apr-18				
10.	FUND - MOTHER FUND	1,000,770	0.00	25-May-18	182,023	Transfer	1,545,993	0.56
				13-Jul-18	(100,000)	Transfer	1,445,993	0.53
				26-Oct-18	50,000	Transfer	1,495,993	0.54
				20-0ct-18 2-Nov-18	75,000	Transfer	1,473,773	0.52
				16-Nov-18	(50,000)	Transfer	1,520,993	0.57
				23-Nov-18	(20,000)	Transfer	1,520,993	0.55
		1,500,993	0.55	23-1NOV-18 31-Mar-19	(20,000)	11 d115181	1,000,773	0.00
11.	GOVERNMENT OF SINGAPORE	1,121,339	0.55	1-Apr-18				
11.	OUVENINVENI OF SINUAFURE	1,121,037	0.41	6-Apr-18	964	Transfer	1,122,303	0.41
				20-Apr-18		Transfer		0.41
					(13,629)		1,108,674	
				27-Apr-18	(496)	Transfer	1,108,178	0.40
				4-May-18 18-May-18	(908)	Transfer Transfer	1,107,270	0.40

Sr. No.	Name of shareholder	Shareh	olding	Date of Transaction	Increase/ Decrease in	Reason	Cumulative S during t	•
		No. of Shares at the beginning/ end of the year	% of total Shares of the Company		Shareholding during the year		No. of Shares	% of total Shares of the Company
				25-May-18	(447)	Transfer	1,104,889	0.4
				1-Jun-18	30,622	Transfer	1,135,511	0.4
				8-Jun-18	86,832	Transfer	1,222,343	0.4
				15-Jun-18	39,555	Transfer	1,261,898	0.4
				22-Jun-18	8,812	Transfer	1,270,710	0.4
				20-Jul-18	10,658	Transfer	1,281,368	0.4
				27-Jul-18	(765)	Transfer	1,280,603	0.4
				3-Aug-18	(971)	Transfer	1,279,632	0.4
				10-Aug-18	[8,620]	Transfer	1,271,012	0.4
				24-Aug-18	24,661	Transfer	1,295,673	0.4
				31-Aug-18	56,152	Transfer	1,351,825	0.4
				7-Sep-18	(39,728)	Transfer	1,312,097	0.4
				14-Sep-18	31,118	Transfer	1,343,215	0.4
				21-Sep-18	19,729	Transfer	1,362,944	0.5
				5-0ct-18	[4,765]	Transfer	1,358,179	0.4
				12-0ct-18	(1,586)	Transfer	1,356,593	0.4
				19-Oct-18	5,033	Transfer	1,361,626	0.5
				2-Nov-18	3,240	Transfer	1,364,866	0.5
				23-Nov-18	11,301	Transfer	1,376,167	0.5
				30-Nov-18	3,724	Transfer	1,379,891	0.5
				7-Dec-18	[3,149]	Transfer	1,376,742	0.5
				21-Dec-18	15,675	Transfer	1,392,417	0.5
				28-Dec-18	[822]	Transfer	1,391,595	0.5
				4-Jan-19	9,662	Transfer	1,401,257	0.5
				18-Jan-19	(31,864)	Transfer	1,369,393	0.5
				8-Feb-19	29,613	Transfer	1,399,006	0.5
				1-Mar-19	(26,561)	Transfer	1,372,445	0.5
				8-Mar-19	(35,714)	Transfer	1,336,731	0.4
				22-Mar-19	9,330	Transfer	1,346,061	0.4
		1,346,061	0.49	31-Mar-19				
12.	VANGUARD TOTAL	1,106,563	0.40	1-Apr-18				
	INTERNATIONAL STOCK INDEX			13-Apr-18	14,980	Transfer	1,121,543	0.4
	FUND			25-May-18	14,595	Transfer	1,136,138	0.4
				15-Jun-18	73,565	Transfer	1,209,703	0.4
				22-Jun-18	135,793	Transfer	1,345,496	0.4
				29-Jun-18	119,025	Transfer	1,464,521	0.5
				20-Jul-18	16,473	Transfer	1,480,994	0.5
				24-Aug-18	20,263	Transfer	1,501,257	0.5
				7-Sep-18	19,566	Transfer	1,520,823	0.5
				5-0ct-18	27,366	Transfer	1,548,189	0.5
				2-Nov-18	13,549	Transfer	1,561,738	0.5
				16-Nov-18	17,094	Transfer	1,578,832	0.5
				4-Jan-19	194	Transfer	1,579,026	0.5
				11-Jan-19	22,841	Transfer	1,601,867	0.5
				29-Mar-19	12,129	Transfer	1,613,996	0.5
		1,613,996	0.59	31-Mar-19				

Sl. No.	For each of the Directors and KMP	Shareholo beginning	ling at the of the year	Cumulative Shareholding during the year	
		No. of Shares	% of total Shares of the Company	No. of Shares	% of total Shares of the Company
1.	Kumar Mangalam Birla				
	At the beginning of the year	14,065	0.01		
	Date-wise increase/decrease	-	-	-	-
	At the end of the year			14,065	0.00
2.	Mrs. Rajashree Birla				
	At the beginning of the year	41,701	0.02		
	Date-wise increase/decrease	-	-	-	-
	At the end of the year			41,701	0.01
3.	D.D. Rathi*				
	At the beginning of the year	2,515	0.00		
	Date-wise increase/decrease	-	-	-	-
	At the end of the year			2,515	0.00
4.	0.P. Puranmalka				
	At the beginning of the year	60,571	0.02		
	Date-wise increase/decrease	-	-	-	-
	At the end of the year			60,571	0.02
5.	Atul Daga				
	At the beginning of the year	5,940	0.00		
	allotment upon exercise of stock options on 3rd May, 2018	518	0.00	6,458	0.00
	allotment upon exercise of stock options on 4 th June, 2018	300	0.00	6,758	0.00
	allotment upon exercise of stock options on 1st November, 2018	170	0.00	6,928	0.00
	allotment upon exercise of stock options on 25th March, 2019	140	0.00	7,068	0.00
	At the end of the year			7,068	0.00
6.	S.K. Chatterjee				
	At the beginning of the year	2,007	0.00		
	allotment upon exercise of stock options on 2 nd March, 2019	200	0.00	2,207	0.00
	At the end of the year			2,207	0.00

(v) Shareholding of Directors and Key Managerial Personnel (KMP)

* Mr. D.D. Rathi resigned w.e.f. 27th July, 2018.

V. INDEBTEDNESS

Indebtedness of the Company including interest outstanding / accrued but not due for payment.

				(₹ in crores)
	Secured Loans excluding Deposits	Unsecured Loans	Deposits	Total Indebtedness
Indebtedness at the beginning of the financial year				
(i) Principal Amount	13,001	4,419	-	17,420
(ii) Interest due but not paid	-	-	-	-
(iii) Interest accrued but not due	143	20	-	163
Total (i +ii + iii)	13,144	4,439	-	17,583
Change in Indebtedness during the financial year				
Addition	1,874	2,084	-	3,958
Reduction	1,335	1,900	-	3,235
Net Change	539	184		723
Indebtedness at the end of the financial year				
(i) Principal Amount	13,534	4,584	-	18,118
(ii) Interest due but not paid	-	-	-	-
(iii) Interest accrued but not due	149	39	-	188
Total (i + ii + iii)	13,683	4,623		18,306

VI. REMUNERATION OF DIRECTORS AND KEY MANAGERIAL PERSONNEL

A. Remuneration to Managing Director, Whole-time Director and/or Manager

No.	s Salary Salary as per provisions contained in section 17(1) of the Income Tax Act,	Mr. K.K. Maheshwari Managing Director	Mr. K.C. Jhanwar Deputy Managing Director & CMO*	Mr. Atul Daga Whole-time Director & CFO	
	Salary as per provisions contained in	10.70		i i	
(a)		10 / 0			
	1961	12.43	1.61	2.50	16.54
(b)	Value of Perquisites u/s 17(2) of the Income Tax Act, 1961	0.07	0.23	0.31	0.61
(c)	Profit in lieu of Salary under section 17(3) of the Income Tax Act,1961	-	-	-	-
2. Stock	k Option	-	-	0.24	0.24
3. Swea	at Equity	-	-	-	-
4. Comr	mission	-	-	-	-
– as (% of profit	-	-	-	-
– oth	ners, specify	-	-	-	-
5. Other	rrs, please specify	-	-	-	-
Total	L (A)	12.50	1.84	3.05	17.39

* Mr. K. C. Jhanwar appointed as Additional Director and Whole-time Director (designated as Deputy Managing Director & Chief Manufacturing officer) w.e.f. 19th October, 2018.

B. REMUNERATION TO OTHER DIRECTORS

Sl. No.	Particulars of Remuneration		Name of Directors						
1.	Independent Directors	Arun Adhikari	G. M. Dave	Mrs. Sukanya Kripalu	S. B. Mathur	Mrs. Renuka Ramnath	Mrs. Alka Bharucha		
	Fee for attending board/ Committee Meetings	0.04	0.05	0.03	0.04	0.01	0.03	0.20	
	Commission	0.17	0.25	0.16	0.29	0.03	0.19	1.09	
	Others, please specify	-	-	-	-	-	-	-	
	Total (1)	0.21	0.30	0.19	0.33	0.04	0.22	1.29	
2.	Other Non-Executive Directors	Kumar Mangalam Birla	Mrs. Rajashree Birla	D. D. Rathi*	0. P. Puranmalka				
	Fee for attending board/ Committee Meetings	0.04	0.01	0.03	0.03			0.11	
	Commission	15.53	1.32	0.05	0.01			16.91	
	Others, please specify	-	-	-	-	-	-	-	
	Total (2)	15.57	1.33	0.08	0.04			17.02	
	Total (B) = (1 + 2)							18.31	
	Total Managerial Remuneration							35.70	
	Overall Ceiling as per the Act (be	eing 11% of the ne	t profit as worked	out as per Sectio	n 198 of the Comp	anies Act. 2013)		370.26	

* Mr. D.D. Rathi resigned w.e.f. 27th July, 2018.

C. REMUNERATION TO KEY MANAGERIAL PERSONNEL OTHER THAN MD/MANAGER/WTD

Sl.	Particulars of Remuneration	Key Manageria	Derconnol	(₹ in crores) Total
No.		Atul Daga Whole - time Director & CFO	S.K. Chatterjee Company Secretary	TOLAL
1.	Gross Salary			
	(a) Salary as per provisions contained in section 17(1) of the Income Tax Act, 1961	2.50	1.13	3.63
	(b) Value of Perquisites u/s 17(2) of the Income Tax Act, 1961	0.31	0.01	0.32
	(c) Profit in lieu of Salary under section 17(3) of the Income Tax Act,1961	-	-	
2.	Stock Option	0.24	0.03	0.27
3.	Sweat Equity	-	-	-
4.	Commission	-	-	-
	- as % of Profit	-	-	-
	- others, specify	-	-	-
5.	Others, please specify	-	-	-
	Total	3.05	1.17	4.22

VII. PENALTIES/PUNISHMENT/COMPOUNDING OF OFFENCES

There were no penalties / punishment / compounding of offences for the year ended 31st March, 2019.

For and on behalf of the Board

Kumar Mangalam Birla Chairman (DIN: 00012813)

Mumbai, 24th April, 2019

REPORT ON CORPORATE GOVERNANCE

The Report on Corporate Governance as prescribed by the Securities and Exchange Board of India (Listing Obligations and Disclosure Requirements) Regulations, 2015, as amended, ("the Listing Regulations") is given below:

COMPANY'S PHILOSOPHY ON CORPORATE GOVERNANCE

Your Company is committed to the adoption of best governance practices and their adherence in true spirit at all times. Your Company's philosophy on Corporate Governance enshrines the goal of achieving the highest levels of transparency, accountability and ethical behaviour in all spheres of its operations and in all its communication with its stakeholders.

Your Company continuously strives to achieve excellence in corporate governance through its values – Integrity, Commitment, Passion, Seamlessness and Speed.

In terms of the Listing Regulations, the details of compliance for the year ended 31st March, 2019 are as follows:

I. BOARD OF DIRECTORS

Composition

Your Company's Board comprises of 12 (twelve) Directors, which include the Managing Director, 2 (two) Wholetime Directors and 6 (six) Independent Directors including 3 (three) women Independent Directors. The Board composition is compliant with the provisions of the Companies Act, 2013 ("the Act"), Rules made thereunder and the Listing Regulations. The details of the Directors with regard to outside directorships and committee positions are as follows:

Name of Director	Executive/ Non- Executive/ Independent ¹	No. of outside directorship(s) held ²	No. of outside committee position(s) held ³ Chairman Member		Names of outside listed entities where the person is a director and the category of directorship	
		Public	Chairman	Member		
Kumar Mangalam Birla	Non-Executive	8	-	-	1. Aditya Birla Capital Limited- Non-Executive Director	
(DIN: 00012813)					2. Century Textiles and Industries Limited- Non-Executive Director	
					3. Grasim Industries Limited- Non-Executive Director	
					4. Hindalco Industries Limited- Non-Executive Director	
					5. Vodafone Idea Limited- Non-Executive Director	
Mrs. Rajashree Birla	Non-Executive	6	-	-	1. Century Enka Limited- Non-Executive Director	
(DIN: 00022995)					2. Century Textiles and Industries Limited- Non- Executive Director	
					3. Grasim Industries Limited - Non-Executive Director	
						4. Hindalco Industries Limited- Non-Executive Director
					5. Pilani Investment and Industries Corporation Limited- Non-Executive Director	
Arun Adhikari	Independent	4	-	2	1. Aditya Birla Capital Limited- Independent Director	
(DIN: 00591057)					2. Vodafone Idea Limited- Independent Director	
					3. Voltas Limited- Independent Director	
Mrs. Alka Bharucha	Independent	8	3	7	1. Birlasoft Limited- Independent Director	
(DIN: 00114067)					2. Hindalco Industries Limited- Independent Director	
					3. Honda Siel Power Products Limited- Independent Director	
					4. Orient Electric Limited- Independent Director	
G. M. Dave	Independent	2	-	1	1. Hindalco Industries Limited- Independent Director	
(DIN: 00036455)					2. PCS Technology Limited- Independent Director	

Name of Director	Executive/ Non- Executive/ Independent ¹	No. of outside directorship(s) held ²	committee position(s) held ³		Names of outside listed entities where the person is a director and the category of directorship
		Public	Chairman	Member	
Mrs. Sukanya Kripalu (DIN: 06994202)	Independent	5	1	5	1. Aditya Birla Fashion and Retail Limited- Independent Director
					2. Colgate-Palmolive (India) Limited- Independent Director
					3. Entertainment Network (India) Limited- Independent Director
					4. Huhtamaki PPL Limited- Independent Director
S. B. Mathur (DIN: 00013239)	Independent	8	2	7	1. DCM Shriram Industries Limited- Independent Director
					2. Hindustan Oil Exploration Company Limited* - Independent Director
					3. ITC Limited - Independent Director
					4. Thomas Cook (India) Limited- Independent Director
0. P. Puranmalka (DIN: 00062212)	Non-Executive	-	-	-	-
Mrs. Renuka Ramnath	Independent	7	2	3	1. Arvind Limited- Independent Director
(DIN: 00147182)					2. Indian Energy Exchange Limited- Independent Director
					3. L&T Technology Services Limited- Independent Director
					4. PVR Limited- Independent Director
					5. Tata Communications Limited- Independent Director
K. K. Maheshwari (DIN: 00017572)	Managing Director	-	-	-	-
K. C. Jhanwar ⁴ (DIN: 01743559)	Deputy Managing Director & CMO	4	1	1	-
Atul Daga (DIN: 06416619)	Whole-time Director & CFO	1	-	-	-

* Resigned w.e.f. 17th April 2019.

1. Independent Director means a Director as defined under Clause 16 of the Listing Regulations and Section 149 of the Act.

2. Excluding directorships in private limited companies, foreign companies and companies under Section 8 of the Act.

3. Only two committees viz. Audit Committee and Stakeholders Relationship Committee of all public limited companies are considered.

- 4. Mr. K. C. Jhanwar appointed as Additional Director and Whole-time Director (designated as Deputy Manager Director & Chief Manufacturing Officer) w.e.f. 19th October, 2018.
- 5. No Director is related to any other Director on the Board, except for Mr. Kumar Mangalam Birla and Mrs. Rajashree Birla, who are son and mother respectively.
- 6. None of the Directors (i) hold membership in more than ten public limited companies and (ii) is a member of more than ten committees or chairperson of more than five committees across all the public companies in which he/she is a Director.

• A chart or a matrix setting out the skills/expertise/ competence of the Board of Directors specifying the following:

Your Company's Board of Directors have identified the following skills / expertise / competencies to function and discharge their responsibilities effectively:

- Industry knowledge;
- Innovation;
- Financial expertise;

- Corporate Governance;
- Strategic expertise;
- Marketing;
- Legal and Compliance;
- Sustainability;
- Risk Management;
- Human Resource Development; and
- General Management

The Board members collectively display the following personal qualities:

- *Integrity* : fulfilling a Director's duties and responsibilities;
- *Curiosity and courage* : ask questions and persistence in challenging management and fellow Board members where necessary;
- Interpersonal skills : work well in a group, listen well, tactful, ability to communicate their point of view frankly;
- *Interest* : in the organisation, its business and the people;
- *Instinct* : good business instincts and acumen, ability to get to the crux of the issue quickly;
- Believer in gender diversity;
- Active participation : at deliberations in the meeting.

Your Company's Board comprises of an equal number of Independent and Non-Independent Directors. The Directors are professionals, possessing wide experience and expertise in their areas of function - strategy; finance; governance and legal; marketing, insurance, among others, which together with their collective wisdom fuel your Company's growth. With one -third of the Board comprising of woman directors, the Board reflects gender diversity.

A brief profile of the Directors of your Company is as follows:

Kumar Mangalam Birla, is the Chairman of the \$44.3 billion multinational Aditya Birla Group, which operates in 34 countries across six continents. He is a Chartered Accountant and holds an MBA degree from the London Business School.

Mr. Birla chairs the Boards of all major Group companies in India and globally - Novelis, Columbian Chemicals, Aditya Birla Minerals, Aditya Birla Chemicals, Thai Carbon Black, Alexandria Carbon Black, DomsjöFabriker and Terrace Bay Pulp Mill. In India, apart from chairing your Company's Board, he also chairs the Boards of Hindalco Industries Limited, Grasim Industries Limited, Vodafone Idea Limited and Aditya Birla Capital Limited.

In the 23 years that he has been at the helm of the Group, he has accelerated growth, built meritocracy and enhanced stakeholder value. In the process he has

He has been the architect of 36 acquisitions by the group in 20 years in India and globally, the highest by an Indian multinational in India. Under his stewardship, the Aditya Birla Group enjoys a position of leadership in all the major sectors in which it operates. Over the years, Mr. Birla has built a highly successful meritocratic organisation, anchored by an extraordinary force of 120,000 employees belonging to 42 different nationalities.

Outside the Group, Mr. Birla has held several key positions on various regulatory and professional Boards. He was a Director on the Central Board of Directors of the Reserve Bank of India. He was Chairman of the Advisory Committee constituted by the Ministry of Corporate Affairs and also served on The Prime Minister of India's Advisory Council on Trade and Industry. As the Chairman of Securities and Exchange Board of India (SEBI) Committee on Corporate Governance, he authored the First Report on Corporate Governance titled "Report of the Kumar Mangalam Birla Committee on Corporate Governance". Mr. Birla also served as Chairman of SEBI's committee on Insider Trading, which formulated Corporate Governance principles for Indian corporates.

Mr. Birla is deeply engaged with Educational Institutions. He is the Chancellor of the Birla Institute of Technology & Science (BITS) with campuses in Pilani, Goa, Hyderabad and Dubai and a Director of the G. D. Birla Medical Research & Education Foundation. He is also the Chairman of Indian Institute of Management, Ahmedabad and The Rhodes India Scholarship Committee.

Mr. Birla serves on the London Business School's Asia Pacific Advisory Board and is an Honorary Fellow of the London Business School.

A firm practitioner of the trusteeship concept, Mr. Birla has institutionalised the concept of caring and giving at the Aditya Birla Group. With his mandate, the Group is involved in meaningful welfare driven activities that distinctively impact the quality of life of weaker sections of society.

Mrs. Rajashree Birla is an exemplar in the area of community initiatives and rural development. Mrs. Birla spearheads the Aditya Birla Centre for Community Initiatives and Rural Development, the Group's apex body responsible for development projects. She oversees the Group's social and welfare driven work across 40 companies. The footprint of the Centre's work straddles over 5,000 villages, reaching out to 7.5 million people. Furthermore, Mrs. Birla is the Chairperson of the FICCI – Aditya Birla CSR Centre for Excellence, Habitat for Humanity (India) and is on the Board of the Asia Pacific Committee as well as Habitat's Global Committee. She is the Chairperson of FICCI's first ever Expert Committee on CSR. She is Member on the Advisory Board of "The Research Society for the Care, Treatment and Training of Children in Need of Special Care", Mumbai, and of BAIF Development Research Foundation, Pune. As a patron of arts and culture, she heads the "Sangit Kala Kendra", a Centre for performing arts, as its President.

In recognition of the exemplary work done by Mrs. Birla, leading national and international organisations have showered accolades upon her. Among these the most outstanding ones have been that of the Government of India's "Padma Bhushan" Award in 2011 in the area of "Social Work", The Economic Times "Corporate Citizen of the Year Award" twice over, in 2002 and 2012, besides the "Global Golden Peacock Award for CSR" presented by Dr. Ola Ullsten, the Former Prime Minister of Sweden in Portugal in 2010. The Institute of Directors (IOD) Distinguished Fellowship Award, and FICCI FLO's Lifetime Achievement Award, are among the many other distinctions received by her.

Apart from your Company, Mrs. Birla is a Director on the Boards of Grasim Industries Limited and Hindalco Industries Limited. She is also on the Board of the Aditya Birla Group's international companies spanning Thailand, Indonesia, Philippines and Egypt.

Arun Adhikari is an alumni of the Indian Institute of Technology, Kanpur and the Indian Institute of Management, Calcutta. He joined Hindustan Lever Limited as a Management Trainee in 1977 and worked with the Unilever Group in India, UK, Japan and Singapore. His areas of responsibility included, sales and marketing, culminating in general management and leadership roles. Mr. Adhikari retired from Unilever in January, 2014 following which he was a Senior Advisor with McKinsey and Company for four years. He is now an Independent Director on the Boards of Vodafone Idea Limited, Aditya Birla Capital Limited and Voltas Limited.

Mrs. Alka Bharucha is a Master in Law from the University of Bombay and University of London and Solicitor High Court Mumbai and Supreme Court of England & Wales. She began her career with Mulla & Mulla & Craigie Blunt & Caroe, and joined Amarchand & Mangaldas as partner in 1992. In 2008, she co-founded Bharucha & Partners which, since inception, has been ranked by RSG Consulting, London among the top fifteen firms in India. Mrs. Bharucha has been ranked by Chambers Global, Legal 500 and Who's Who Legal amongst India's leading lawyers. She chairs the transactions practice at Bharucha & Partners. Her core areas of expertise are mergers and acquisitions, joint ventures, private equity, banking and finance.

G. M. Dave holds a Masters Degree in Commerce and a Bachelor's Degree in Law. He is a partner of Dave & Girish & Co., Advocates, a well-known firm of lawyers in Mumbai. He is also on the Board of other companies.

Mrs. Sukanya Kripalu is a graduate from St. Xavier's College and the Indian Institute of Management, Calcutta. She is a consultant in the fields of marketing, strategy, advertising and market research. Her experience includes working with leading corporates like Nestle India Limited, Cadbury India Limited and Kellogg's India. She was also the CEO of Quadra Advisory a WPP Group Company. She is presently on the Boards of various companies viz. Huhtamaki PPL Limited, Aditya Birla Fashion and Retail Limited, Aditya Birla Health Insurance Company Limited, Entertainment Network (India) Limited and Colgate Palmolive (India) Limited.

S. B. Mathur is a Chartered Accountant who has served as the Chairman of the Life Insurance Corporation of India (LIC) from August, 2002 to October, 2004. He is on the board of various companies. He also holds Trusteeships, Advisory/Administrative Roles on Government Bodies, Authorities and Corporations.

Mrs. Renuka Ramnath has over the course of three decades in financial services, successfully built several businesses. In 2009, she founded Multiples, a dedicated India focused private equity fund with an AUM of close to USD 1 billion. The young independent platform of Multiples has had stellar success under her leadership and has supported transformational journeys of young companies and new-age professional entrepreneurs across various sectors and situations to build a successful track record for Multiples.

Mrs. Ramnath started her career with the ICICI Group including stints in investment banking and e-commerce; she led ICICI Venture as the MD & CEO of ICICI Venture, to become one of the largest private equity funds in India, scaling the proprietary platform from USD 50 mn to USD 2.5 bn under her management in 8 years. In the Indian PE market, she has pioneered first-to-market

transactions like leveraged buyouts and management buyouts as well as incubated several companies. Mrs. Ramnath thrives on the challenges that markets and competition throw in the business, consistently finding ways to succeed by deploying the full human potential to deliver extraordinary returns.

0. P. Puranmalka, Chartered Accountant, is currently a Non-Executive Director on the Board of your Company. He was earlier the Managing Director of your Company, having retired on 31st March, 2016. Known for his entrepreneurial capabilities, he has held senior managerial positions in the Cement Business of the Aditya Birla Group, He was part of the Cement Business of the Group since 1994 at various positions till his retirement as Managing Director of your Company.

K. K. Maheshwari is a proven leader with expertise in strategy and finance, a passion for building outstanding teams and a disciplined focus on innovation and excellence in operations. In a distinguished career spanning 4 decades, of which 35 years have been with the Aditya Birla Group, Mr. Maheshwari has held several key leadership roles, including that of steering the Group's Chemicals, International Trading, Pulp & Fibre, Textiles and Cement business. Mr. Maheshwari is credited with scripting the growth of each of the businesses towards a more competitive and sustainable model and has overseen various greenfield and brownfield expansions as well as strategic acquisitions globally. He also serves as a Director of Aditya Birla Management Corporation Private Limited.

Mr. Maheshwari has been in his current assignment as Managing Director of your Company since 2016, where he has overseen phenomenal growth, both organic as well as inorganic, catapulting your Company to the 3rd largest player in the cement industry worldwide, outside of China, with its capacity exceeding 100 MT.

Mr. Maheshwari holds a master's degree in commerce (business administration) and is a Fellow Member of the Institute of Chartered Accountants of India.

K. C. Jhanwar, Whole-time Director (designated as Deputy Managing Director and Chief Manufacturing Officer) of your Company is a Chartered Accountant with over 39 years' experience, of which 38 years' have been with the Aditya Birla Group. He has held various roles in Finance, Operations and General Management across the Cement and Chemical Business of the Group, including greenfield and brownfield projects.

Atul Daga, Whole-time Director and Chief Financial Officer of your Company, is a Chartered Accountant with over 32 years' experience, of which over twenty-five years have been with the Aditya Birla Group. His ability to penetrate deep into business areas and understanding of the dynamics has been his constant strength.

His key responsibilities, include, risk management, audit and compliance, planning, treasury, capital structuring and capital allocation, among others. He has undertaken several initiatives such as creating a robust platform for managing Investor Relations, evaluating M&A opportunities, and setting new benchmarks for raising long term borrowings in the domestic financial markets. Development of financial strategy and monitoring of control systems, internal audit and actively participating in the Company's growth strategy are also part of his portfolio.

Non-Executive Directors' compensation and disclosures

Sitting fees / commission paid to the Non-Executive Directors and Independent Directors are recommended by the Nomination, Remuneration and Compensation Committee of the Board and approved by the Board of Directors and shareholders. The details of sitting fees / commission paid to the Non-Executive Directors and Independent Directors are given separately in this Report.

• Other provisions as to Board and Committees

The number of Board meetings held during the year, dates on which held and number of Directors present are as follows:

Date of Board Meeting	Board Strength	No. of Directors Present
6 th April, 2018	12	9
25 th April, 2018	12	11
20 th May, 2018	12	9
18 th July, 2018	12	11
19 th October, 2018	11	9
19 th November, 2018	12	7
24 th January, 2019	12	9

Your Company's Board plays a pivotal role in ensuring good governance and functioning of your Company. The Board has unfettered and complete access to any information within your Company. Members of the Board freely express their views on the meeting agenda and discuss pertinent issues at the meeting with the permission of the Chairman. The Board periodically reviews all the relevant information, which is required to be placed before it, pursuant to Schedule II of Regulation 17 of the Listing Regulations and in particular reviews and approves corporate strategies, business plans, annual budgets, projects and capital expenditure etc. The Board provides direction and exercises appropriate control to ensure that your Company is managed in a manner that fulfils stakeholder aspirations and societal expectations.

In addition to the quarterly meetings, the Board also meets to address specific needs and business requirement of your Company.

The details of attendance of each Director at the Board meetings and the last Annual General Meeting (AGM) are as follows:

Name of Director	No. of Boar	d Meetings	Attended	
	Held	Attended	Last AGM [®]	
Kumar Mangalam Birla	7	7	Yes	
Mrs. Rajashree Birla	7	2	Yes	
Arun Adhikari	7	6	Yes	
Mrs. Alka Bharucha	7	4	Yes	
G. M. Dave	7	6	Yes	
Mrs. Sukanya Kripalu	7	6	Yes	
S. B. Mathur	7	5	Yes	
0. P. Puranmalka	7	7	Yes	
Mrs. Renuka Ramnath	7	2	No	
D. D. Rathi*	7	4	Yes	
K. K. Maheshwari	7	7	Yes	
K. C. Jhanwar [#]	7	2	Not Applicable	
Atul Daga	7	7	Yes	

^a AGM held on 18th July, 2018 at Ravindra Natya Mandir, P. L. Deshpande Maharashtra Kala Academy, Near Siddhivinayak Temple, Sayani Road, Prabhadevi, Mumbai-400 025.

- Mr. D. D. Rathi ceased to be Director on the Board of your Company w.e.f. 27th July, 2018.
- [#] Mr. K. C. Jhanwar was appointed as Additional Director and Wholetime Director (designated as Deputy Managing Director and Chief Manufacturing Officer) of your Company w.e.f. 19th October, 2018.

Code of Conduct

The Board of Directors have laid down a Code of Conduct ("the Code") for all Board members and senior management personnel of your Company. The Code is posted on your Company's website <u>www.ultratechcement.com</u>. All Board members and senior management personnel have confirmed compliance with the Code. A declaration to that effect signed by the Managing Director is attached and forms part of this Annual Report.

Induction and training

A letter of appointment together with an induction kit is given to Independent Directors at the time of their appointment setting out their roles, functions, duties and responsibilities. In terms of the Listing Regulations, the terms and conditions of appointment of Independent Directors are placed on the website of your Company viz. <u>www.ultratechcement.com</u>.

The Directors are familiarised with your Company's business and its operations. Interactions are held between the Directors and senior management of your Company. Directors are familiarised with the organisational set-up, functioning of various departments, internal control processes and relevant information pertaining to your Company. They are periodically updated on the industry scenario, changes in regulatory framework and the impact thereof on the working of your Company. Familiarisation programme imparted to Directors of your Company is available on your Company's website viz. <u>www.ultratechcement.com</u>.

Performance evaluation of Board

A formal evaluation mechanism has been adopted for evaluating the performance of the Board, Committees thereof, individual Directors and the Chairman of the Board. The evaluation is based on criteria which includes, among others, attendance and preparedness for the meetings, contribution at meetings, effective decision making ability, role of the Committees. The Directors completed questionnaires providing feedback on functioning of the Board, Committees and Chairman of the Board.

Independent Director's meeting

A meeting of the Independent Directors was held, inter alia, to discuss evaluation of the performance of Non-Independent Directors, evaluation of the performance of the Chairman, taking into account the views of the Executive and Non-Executive Directors and the evaluation of the quality, content and timelines of flow of information between the management and the Board that is necessary for the Board to effectively and reasonably perform its duties. The suggestions made by the Independent Directors were discussed at the Board meeting and are being implemented.

Prevention of Insider Trading

In terms of the provisions of the Securities and Exchange Board of India (Prohibition of Insider Trading) Regulations, 2015, as amended, your Company has adopted a 'Code of Conduct to regulate, monitor and report trading by designated persons in listed or proposed to be listed securities' of your Company ("the Code"). The Code aims at preserving and preventing misuse of unpublished price sensitive information. All Designated Persons (including Directors, Key Managerial Personnel and employees) of your Company are covered under the Code, which provides inter alia for periodical disclosures and obtaining pre-clearances for trading in securities of your Company.

II. AUDIT COMMITTEE

• Composition, meetings, attendance during the year and sitting fees paid

The Audit Committee of the Board comprises 5 (five) Directors, of which 4 (four) are Independent Directors. The members of the Audit Committee are financially literate. The composition of the Audit Committee complies with the requirements of Section 177 of the Act and Regulation 18 of the Listing Regulations.

During the year, the Audit Committee meetings were held on 25th April, 2018, 20th May, 2018, 18th July, 2018, 19th October, 2018, 24th January, 2019 and 20th March, 2019.

The composition, attendance and sitting fees paid are as follows:

Name of Member	No. of m	Sitting fees	
	Held	Attended	paid (₹ in lakhs)
S. B. Mathur	6	5	1.25
G.M. Dave	6	6	1.50
Mrs. Renuka Ramnath	6	-	-
Mrs. Alka Bharucha	6	4	1.00
K. K. Maheshwari*	6	2	-
D. D. Rathi [#]	6	3	0.75

- * Mr. K. K. Maheshwari was appointed as a member of the Committee on 19th October, 2018. He was earlier a permanent invitee to the Audit Committee.
- [#] Mr. D. D. Rathi ceased to be a member of the Committee upon his resignation from the Board w.e.f. 27th July, 2018.

Mr. S. B. Mathur is the Chairman of the Committee.

Permanent Invitee: Mr. Atul Daga, Whole-time Director & CFO.

The Statutory and Internal Auditors of your Company attend the Audit Committee meetings.

The Company Secretary acts as the Secretary to the Committee.

The Audit Committee acts as a link between the management, the Statutory and Internal Auditors and the Board.

The Audit Committee monitors and effectively supervises your Company's financial reporting process with a view to provide accurate, timely and proper disclosure and maintain the integrity and quality of financial reporting. The Audit Committee also reviews from time to time, the audit and internal control procedures, the accounting policies of your Company, oversight of your Company's financial reporting process so as to ensure that the financial statements are correct, sufficient and credible.

Role

- 1. Oversight of the Company's financial reporting process and the disclosure of its financial information to ensure that the financial statement is correct, sufficient and credible.
- 2. Recommendation for appointment, remuneration and terms of appointment of auditors of the Company.
- Approval of payment to statutory auditors for any other services rendered by the statutory auditors.
- Reviewing, with the management, the annual financial statements and auditor's report thereon before submission to the Board for approval, with particular reference to:
 - Matters required to be included in the Director's Responsibility Statement to be included in the Board's report in terms of clause (c) of sub-section 3 of section 134 of the Act;
 - ii. Changes, if any, in accounting policies and practices and reasons for the same;
 - Major accounting entries involving estimates based on the exercise of judgment by management;

- Significant adjustments made in the financial statements arising out of audit findings;
- Compliance with listing and other legal requirements relating to financial statements;
- vi. Disclosure of any related party transactions;
- vii. Modified opinion(s) in the draft audit report.
- 5. Reviewing, with the management, the quarterly financial statements before submission to the Board for approval.
- 6. Reviewing, with the management, the statement of uses / application of funds raised through an issue (public issue, rights issue, preferential issue, etc.), the statement of funds utilised for purposes other than those stated in the offer document / prospectus / notice and the report submitted by the monitoring agency monitoring the utilisation of proceeds of a public or rights issue, and making appropriate recommendations to the Board to take up steps in this matter.
- 7. Reviewing and monitoring the auditor's independence and performance, and effectiveness of audit process.
- 8. Approval or any subsequent modification of transactions of the Company with related parties.
- 9. Scrutiny of inter-corporate loans and investments.
- 10. Valuation of undertakings or assets of the Company, wherever it is necessary.
- 11. Evaluation of internal financial controls and risk management systems.
- 12. Reviewing, with the management, performance of statutory and internal auditors, adequacy of the internal control systems.
- 13. Reviewing the adequacy of internal audit function, if any, including the structure of the internal audit department, staffing and seniority of the official heading the department, reporting structure coverage and frequency of internal audit.
- 14. Discussion with internal auditors of any significant findings and follow up there on.
- 15. Reviewing the findings of any internal investigations by the internal auditors into

matters where there is suspected fraud or irregularity or a failure of internal control systems of a material nature and reporting the matter to the Board.

- 16. Discussion with Statutory Auditors before the audit commences, about the nature and scope of audit as well as post-audit discussion to ascertain any area of concern.
- 17. To look into the reasons for substantial defaults in the payment to the depositors, debenture holders, shareholders (in case of non-payment of declared dividends) and creditors.
- To review the functioning of the Whistle Blower mechanism;
- 19. Approval of appointment of CFO after assessing the qualifications, experience and background, etc. of the candidate.
- 20. Carrying out any other function as is mentioned in the terms of reference of the Audit Committee.
- Reviewing the utilisation of loans and / or advances from/investment by the holding Company in the subsidiary exceeding ₹ 100 crores or 10% of the asset size of the subsidiary, whichever is lower including existing loans / advances / investments existing as on the date of coming into force of this provision.

• The Audit Committee reviews the following information

- 1. Management Discussion and Analysis of financial condition and results of operations;
- Statement of significant related party transactions (as defined by the Audit Committee), submitted by management;
- Management letters / letters of internal control weaknesses issued by the Statutory Auditors;
- Internal audit reports relating to internal control weaknesses;
- 5. The appointment, removal and terms of remuneration of the Chief Internal Auditor;
- 6. Statement of deviations:
 - (a) quarterly statement of deviation(s) including report of monitoring agency, if applicable, submitted to stock exchange(s) in terms of Regulations 32(1) of the Listing Regulations.

(b) Annual statement of funds utilised for purposes other than those stated in the offer document/prospectus/notice in terms of Regulation 32(7) of the Listing Regulations.

• Vigil Mechanism/Whistle Blower Policy

Your Company has in place a vigil mechanism pursuant to which a Values Committee has been constituted for addressing complaints received from Directors and employees concerning unethical behaviour, actual or suspected fraud and violation of the Code of Conduct or Ethics Policy of your Company. The policy provides for adequate safeguards against victimisation and all personnel have access to the Audit Committee. The policy is also posted on your Company's website viz. <u>www.ultratechcement.com</u>.

III. NOMINATION, REMUNERATION AND COMPENSATION COMMITTEE

• Composition, meetings, attendance during the year and sitting fees paid

During the year, the Nomination, Remuneration and Compensation Committee ("the NRC Committee") met thrice to deliberate on various matters. The meetings were held on 25th April, 2018; 18th July, 2018 and 19th October, 2018.

The composition, attendance and sitting fees paid are as follows:

Name of Member	No. of meetings Held Attended		Sitting fees
			paid (₹ in lakhs)
Kumar Mangalam Birla	3	3	0.60
Arun Adhikari	3	3	0.60
G.M. Dave	3	3	0.60

Mr. G. M. Dave is the Chairman of the Committee.

The Company Secretary acts as the Secretary to the Committee.

Terms of reference of the NRC Committee

The NRC Committee is authorised to:

- set the level and composition of remuneration which is reasonable and sufficient to attract, retain and motivate Directors and senior managers of the quality required to run your Company successfully;
- set the relationship of remuneration to performance;

- check whether the remuneration provided to Directors and senior management includes a balance between fixed and incentive pay reflecting short and long-term performance objectives appropriate to the working of your Company and its goals;
- formulate appropriate policies, institute processes which enable the identification of individuals who are qualified to become Directors and who may be appointed in senior management and recommend the same to the Board;
- review and implement succession and development plans for Managing Director, Executive Directors and senior management;
- devise a policy on Board diversity;
- formulate the criteria for determining qualifications, positive attributes and independence of Directors.
- recommend to the Board, all remuneration, in whatever form, payable to senior management.

Employee Stock Options Scheme – 2006 ("ESOS-2006")

Under ESOS-2006, the NRC Committee has allotted a total of 286,504 equity shares of ₹ 10/- each of your Company, till 31st March, 2019.

Employee Stock Options Scheme – 2013 ("ESOS-2013")

During the year, the NRC Committee vested 21,539 Stock Options and 6,207 Restricted Stock Units to eligible employees, subject to the provisions of the ESOS – 2013, statutory provisions as may be applicable from time to time and the rules and procedures set out by your Company in this regard. Further, the NRC Committee has during the financial year under review, allotted 28,735 equity shares of ₹ 10/- each of your Company to Option Grantees upon exercise of Stock Options under ESOS -2013.

During the year, no Stock Options and Restricted Stock Units have been granted under ESOS-2013.

Employee Stock Option Scheme – 2018 ("ESOS-2018")

The Board of Directors of your Company have, based on the recommendation of the NRC Committee, approved formulation of a new scheme viz. 'UltraTech Cement Limited Employee Stock Option Scheme 2018' ("ESOS – 2018") in terms of the Securities and Exchange Board of India (Share Based Employee Benefits) Regulations, 2014. ESOS-2018 will be administered by the NRC Committee through a trust, viz. the UltraTech Employee Welfare Trust.

Shareholders of your Company have by resolution dated 4th October, 2018 approved ESOS – 2018. The NRC Committee has on 18th December, 2018 formulated ESOS –2018 and granted 158,304 Stock Options at an exercise price of ₹ 4,009.30/- per Stock Option exercisable into the same number of equity shares of ₹ 10/- each and 43,718 Restricted Stock Units at an exercise price of ₹ 10/- each.

• Remuneration Policy

Your Company has adopted Executive Remuneration Philosophy / Policy and the same is disclosed in this Annual Report.

IV. SUBSIDIARY COMPANY

Your Company does not have any material unlisted Indian subsidiary company. The Audit Committee and Board reviews the financial statements, significant transactions and working of the unlisted subsidiary companies and the minutes are placed before the Board. Your Company has unlisted subsidiary companies in Sri Lanka, Middle East and Indonesia. The financial results of these companies are presented to your Company's Board. The policy for determining material subsidiaries is available on your Company's website viz. <u>www.ultratechcement.com</u>.

V. RISK MANAGEMENT

In terms of the provisions of the Listing Regulations, your Company has constituted a Risk Management and Sustainability Committee comprising of Mr. K. K. Maheshwari, Managing Director; Mr. K. C. Jhanwar, Deputy Managing Director and Chief Manufacturing Officer and Mr. Atul Daga, Whole-time Director & CFO of your Company.

The Risk Management and Sustainability Committee is mandated to review the risk management process of your Company.

The Company Secretary acts as the Secretary to the Committee.

The objectives and scope of the Risk Management and Sustainability Committee broadly include:

- overall responsibility to monitor and approve risk management and sustainability framework;
- ensure proper identification of the risk associated with cyber security.

 assist the Board in determining measures that can be adopted to mitigate risk, ensure balance between risk and reward and create value for your Company's stakeholders.

The Directors' Report and Management Discussion and Analysis sets out the risks identified and the mitigation plans thereof.

VI. RELATED PARTY TRANSACTIONS

Related party transactions entered by your Company during the year were on arm's length basis and in the ordinary course of business. There were no material transactions with any related party as defined under the Act and the Listing Regulations. All related party transactions have prior approval of the Audit Committee and are reviewed by the Audit Committee on a guarterly basis.

The policy on Related Party Transactions as approved by the Audit Committee and the Board is available on your Company's website viz. <u>www.ultratechcement.com</u>.

VII. DISCLOSURES

Disclosures on materially significant related parties

During the year, there were no material transactions with related parties of your Company.

Particulars of related party transactions are listed out in Note 40 to the standalone financial statements of your Company.

• Your Company has followed all relevant accounting standards while preparing the financial statements.

• Remuneration of Directors

Based on the recommendation of the Nomination Committee, all decisions relating to remuneration of Directors are taken by the Board of Directors of your Company in accordance with the shareholder's approval, wherever necessary.

Shareholders have approved payment of commission to the Non-Executive Directors of an amount not exceeding 1% per annum of the net profit of your Company. Based on the performance evaluation of each director and the remuneration policy, the Board has recommended an amount of ₹ 18 crores as commission to be paid to the Non-Executive Directors for 2018-19.

Name of Director	Sitting fees paid (₹ in lakhs)	Commission payable (₹ in lakhs)	Number of shares held
Kumar Mangalam Birla	3.50	1,553.00	14,065
Mrs. Rajashree Birla	1.00	132.00	41,701
Arun Adhikari	3.00	17.00	-
Mrs. Alka Bharucha	2.00	19.00	-
G. M. Dave	3.00	25.00	-
Mrs. Sukanya Kripalu	3.00	16.00	-
S. B. Mathur	2.50	29.00	-
0. P. Puranmalka	3.50	1.00	60,571
Mrs. Renuka Ramnath	1.00	3.00	-
D. D. Rathi*	2.00	5.00	2,515
K. K. Maheshwari	Nil	Nil	-
K. C. Jhanwar	Nil	Nil	-
Atul Daga	Nil	Nil	7,068

Details of remuneration paid / to be paid to the Directors for attending Board meetings, and their shareholding in your Company are as under:

*Mr. D. D. Rathi ceased to be Director on the Board of your Company w.e.f. 27th July, 2018.

Mr. Kumar Mangalam Birla assumed the role of Executive Chairman of Aditya Birla Management Corporation Private Limited w.e.f. 1st January, 2019. Accordingly he would not like to receive any commission from your Company w.e.f. 1st January, 2019. The Directors do not hold any convertible instruments of your Company.

The details of remuneration paid to the Executive Directors are as follows:

Executive Director	Relationship		Remuneration d	uring 2018-19	
	with other Directors	All elements of remuneration package i.e. salary, benefits, pensions etc.	Performance linked incentives, alongwith performance criteria (a) & (b)	Service contracts, notice period, severance fee	Stock option details, if any
K.K. Maheshwari Managing Director	-	₹856.31 lakhs	₹439.85 lakhs		
K. C. Jhanwar Deputy Managing Director & CMO	-	₹189.07 lakhs	_	See note (c)	See notes (d) & (e)
Atul Daga Whole-time Director & CFO	_	₹208.97 lakhs	₹ 60.00 lakhs		

- (a) Mr. K. K. Maheshwari was paid a sum of ₹439.85 lakhs towards performance linked incentive for achievement of targets for the year 2017-18.
- (b) Mr. Atul Daga was paid a sum of ₹ 60 lakhs towards performance linked incentive for achievement of targets for the year 2017-18.
- (c) Appointment of Mr. K. K. Maheshwari as Managing Director; Mr. K. C. Jhanwar as Wholetime Director (designated as Deputy Managing

Director & Chief Manufacturing Officer) and Mr. Atul Daga as Whole-time Director & CFO are subject to termination by three months' notice in writing on either side.

(d) In terms of ESOS-2013, 3,760 stock options have vested in Mr. K. K. Maheshwari; 2,144 stock options have vested in Mr. K.C. Jhanwar and 1,570 stock options have vested in Mr. Atul Daga during the year, respectively. (e) In terms of ESOS-2018 29,520 Stock Options and 8,148 RSUs have been granted to Mr. K.K. Maheshwari; 13,184 Stock options and 3,639 RSUs have been granted to Mr. K. C. Jhanwar and 4,248 Stock options and 1,173 RSUs have been granted to Mr. Atul Daga, during the year.

There were no pecuniary relationships or transactions between your Company and Non-Executive Directors during the year. For further details, please refer to the Director's Report and Management Discussion & Analysis.

All decisions relating to the remuneration of the Managing Director and Whole-time Directors is taken by the Board based on the remuneration policy and in terms of the resolution passed / to be passed by the shareholders of your Company.

Management:

- The Management Discussion & Analysis forms part of the Director's Report and is in accordance with the requirements of the Listing Regulations.
- No material transaction has been entered into by your Company with its related parties that may have a potential conflict of interest with your Company.

• Shareholders

- Details of the Directors seeking re-appointment / appointment at the ensuing AGM, are provided in the Notice convening the AGM.
- Press Releases and financial results are made available on the website of your Company (<u>www.ultratechcement.com</u>) and also that of the Aditya Birla Group (<u>www.adityabirla.com</u>).

• Stakeholders Relationship Committee

Composition, meeting, attendance and sitting fees paid during the year

A Stakeholders Relationship Committee has been constituted at the Board level, under the Chairmanship of a Non-Executive Independent Director.

During the year, the Stakeholders Relationship Committee met on 25th April, 2018, 18th July, 2018, 19th October, 2018 and 24th January, 2019. The composition, attendance and sitting fees paid are as follows:

Name of Member	No. of m	neetings	Sitting fees	
	Held Attended		paid (₹ in lakhs)	
S. B. Mathur	4	4	0.80	
Mrs. Sukanya Kripalu	4	3	0.60	
D. D. Rathi*	4	2	0.40	
K. C. Jhanwar [#]	4	2	-	

* *Mr. D. D. Rathi ceased to be member of the Committee upon his resignation from the Board w.e.f.* 27th July, 2018. [#] *Mr. K. C. Jhanwar was appointed as member of the Committee w.e.f.* 19th October, 2018.

Mr. S. B. Mathur is the Chairman of the Committee.

The Company Secretary acts as Secretary to the Committee and is also the Compliance Officer.

Your Company's shares are compulsorily traded in the dematerialised form. In terms of the provisions of the Listing Regulations, w.e.f 1st April, 2019, requests for effecting transfer of securities in physical form shall not be processed unless the securities are held in dematerialised form with the depositories i.e National Securities Depository Limited and Central Depository Services (India) Limited. Requests for transmission / transposition of shares held in physical form will however be attended to.

Role

- To monitor complaints received by your Company from its Shareholders, Debentureholders, other security holders, Securities and Exchange Board of India (SEBI), Stock Exchanges, Ministry of Corporate Affairs, Registrar of Companies etc. and action taken by your Company for redressing the same;
- To approve allotment of shares, debentures or any other securities as per the authority conferred / to be conferred to the Committee by the Board of Directors from time to time;
- To approve requests for transposition, deletion, consolidation, sub-division, change of name, dematerialisation, rematerialisation etc. of shares, debentures and other securities;
- To authorise Officers of your Company to approve requests for transposition, deletion, consolidation, sub-division, change of name, dematerialisation, rematerialisation etc. of shares, debentures and other securities;

- To approve and ratify the action taken by the authorised officers of your Company in compliance of the requests received from the shareholders / investors for issue of duplicate / replacement / consolidation / sub-division, dematerialisation, rematerialisation and other purposes for the shares, debentures and other securities of your Company;
- To monitor and expedite the status and process of dematerialisation and rematerialisation of shares, debentures and other securities of your Company;
- To give directions for monitoring the stock of blank stationery and for printing of stationery required by the Secretarial Department of your Company from time to time for issuance of share certificates, debenture certificates, allotment letters, dividend warrants, pay orders, cheques and other related stationery;
- To review the measures taken to reduce the quantum of unclaimed dividend / interest and ensuring timely receipt of dividend warrants/ annual reports/statutory notices by the shareholders of your Company
- Resolving grievances of security holders including complaints related to transfers / transmission of shares, non-receipt of annual report, non-receipt of dividends, issue of new / duplicate certificates, general meetings etc.
- Review measures taken for effective exercise of voting rights by shareholders.
- Review of adherence to the service standards adopted by the listed entity in respect of various services being rendered by the Registrar & Share Transfer Agent.
- To perform such other acts, deeds, and things as may be delegated to the Committee by the Board from time to time.

Number of shareholders' complaint received so far / number not solved to the satisfaction of shareholders / number of pending complaints

Details of complaints received, number of shares transferred during the year, time taken for effecting these transfers and the number of share transfers pending are furnished in the "Shareholder Information" section of this Annual Report. Details of non-compliance by the Company, penalties and strictures imposed on the Company by stock exchanges or SEBI or any other statutory authority, on any matter relating to capital markets, during the year

There have been no instances of non-compliance by your Company on any matter related to capital markets during the year under review and hence no strictures /penalties have been imposed on your Company by the stock exchanges or the SEBI or any statutory authority.

Finance Committee

A Finance Committee has been constituted at the Board level, under the Chairmanship of a Non-Executive Director. The Finance Committee comprises of Mr. Arun Adhikari, Mrs. Alka Bharucha and Mr. Atul Daga.

During the year, the Finance Committee met on 25th April, 2018, 18th July, 2018 and 24th January, 2019. The composition, attendance and sitting fees paid are as follows:

Name of Member	No. of m	neetings	Sitting fees	
	Held	Attended	paid (₹ in lakhs)	
Arun Adhikari	3	3	0.60	
Mrs. Alka Bharucha	3	3	0.60	
D. D. Rathi*	3	2	0.40	
Atul Daga [#]	3	1	-	

* *Mr. D. D. Rathi ceased to be member of the committee upon his resignation from the Board w.e.f. 27th July, 2018* [#] *Mr. Atul Daga was appointed as a member of the committee w.e.f 19th October, 2018.*

The Committee is authorised to exercise all powers and discharge all functions relating to working capital management, foreign currency contracts, operation of bank accounts and authorising officers of your Company to deal in matters relating to GST, income tax, customs and other judicial or quasijudicial authorities.

Corporate Social Responsibility Committee

The Corporate Social Responsibility ("CSR") Committee comprises of Mrs. Rajashree Birla, Mr. G. M. Dave, Mr. O. P. Puranmalka and Mr. K. K. Maheshwari. Mrs. Rajashree Birla is the chairperson of the Committee. Dr. Pragnya Ram, Group Executive President, CSR is a permanent invitee to the Committee.

The Company Secretary acts as Secretary to the Committee.

During the year, the CSR Committee met on 20^{th} March, 2019.

The CSR Committee recommends to the Board the activities to be undertaken during the year and amount to be spent on these activities. The CSR Policy and the CSR Report forms part of this Annual Report.

Proceeds from public issues, rights issues, preferential issues

During the year, your Company did not raise any funds by way of public issues, rights issues, preferential issues etc.

• Confirmation of criteria of Independence

The Board of Directors of your Company confirm that the Independent Directors fulfill the conditions specified in the Listing Regulations and are independent of the management.

VIII. CEO/CFO Certification

The Managing Director and the Whole-time Director & CFO of your Company have issued necessary certificate pursuant to the provisions of Regulation17(8) of the Listing Regulations and the same forms part of this Annual Report.

IX. REPORT ON CORPORATE GOVERNANCE

Your Company has complied with the Corporate Governance requirements specified in Regulations 17 to 27 and clauses (b) to (i) of sub-regulation (2) of Regulation 46 of the Listing Regulations.

X. COMPLIANCE

- A certificate from the Statutory Auditors confirming compliance with the conditions of Corporate Governance as stipulated in the Listing Regulations forms part of this Annual Report.
- A certificate from a Company Secretary in practice confirming that none of the Directors on the Board of your Company have been debarred or disqualified from being appointed or continuing as Directors of

companies by the Securities and Exchange Board of India / Ministry of Corporate Affairs or any such statutory authority, forms part of this Annual Report.

- During the year under review, the Board has accepted the recommendations, which are required to be made by the Committees constituted.
- Total fees for all services paid by your Company and its subsidiaries, on a consolidated basis, to the Statutory Auditors and all entities in the network firm / network entity of which the Statutory Auditors are a part – ₹ 3.46 crores.
- Disclosures in relation to the Sexual Harassment of Women at Workplace (Prevention, Prohibition and Redressal) Act, 2013:
 - a. number of complaints filed during the financial year: 05
 - b. number of complaints disposed of during the financial year: 05
 - c. number of complaints pending as on end of the financial year: Nil

Status of Compliances of Non – Mandatory Requirements

- Your Company maintains a separate office for its Non-Executive Chairman. All necessary infrastructure and assistance is made available to enable him to discharge his responsibilities effectively.
- The position of the Chairman of the Board of Directors and the Managing Director are separate.
- 3. The Internal Auditors report to the Audit Committee.
- 4. The statutory financial statements of your Company are unqualified.

XI. GENERAL BODY MEETINGS

Date and time of the AGMs, held during the preceding 3 years and the Special Resolution(s) passed thereat are as follows:

2018

Date and time:	18 th July, 2018; 3:30 p.m.					
Place:	Ravindra Natya Mandir, P. L.					
	Deshpande Maharashtra Ka					
	Academy, Near Siddhivinayak					
	Temple, Sayani Road, Prabhadevi,					
	Mumbai – 400 025.					

Special Resolution passed:

 Issue of Redeemable Non-convertible Debentures, secured or unsecured in one or more series / tranches aggregating to an amount not exceeding ₹ 9,000 crores.

2017

Date and time: 18th July, 2017; 3:30 p.m.

Place: Ravindra Natya Mandir, P. L. Deshpande Maharashtra Kala Academy, Near Siddhivinayak Temple, Sayani Road, Prabhadevi, Mumbai – 400 025.

Special Resolution passed:

 Issue of Redeemable Non-Convertible Debentures, secured or unsecured in one or more series / tranches aggregating to an amount not exceeding ₹ 9,000 crores.

2016

Date and time: 19th July, 2016; 3:30 p.m. Place: Nehru Centre Auditorium, Discovery

of India Building, Dr. Annie Besant Road, Worli, Mumbai-400 018.

Special Resolutions passed:

- Issue of Redeemable Non-Convertible Debentures, secured or unsecured in one or more series / tranches aggregating to an amount not exceeding ₹9,000 crores.
- Increase in borrowing limits of your Company to an amount not exceeding ₹ 6,000 crores over and above the aggregate of the paid-up share capital of your Company and its free reserves.
- Creation of security on the properties of your Company, both present and future, in favour of lenders.
- Increase in limits for investment in the equity share capital of your Company by Registered Foreign Portfolio Investors including Foreign Institutional Investors from 24% to 30%.

Details of voting pattern

 Postal ballot conducted pursuant to the provisions of Section 110 of the Act, read with the Companies (Management and Administration) Rules, 2014, on the Special Resolutions set out in the Notice dated 18th July, 2018 seeking consent of the Members of your Company for the following items: a. Adopting the UltraTech Cement Limited Employee Stock Option Scheme 2018.

The results of the postal ballot was announced on Friday, 5th October, 2018 at 3:00 p.m. as per the scrutinizer's report and declared that the above special resolution was passed with requisite majority. 19,26,68,400 equity share votes (86.962%) were in favour to the resolution and 2,88,86,756 equity share votes (13.038%) were against the resolution.

b. To approve the extension of benefits of the UltraTech Cement Limited Employee Stock Option Scheme 2018 to the permanent employees in the management cadre, including Managing and Whole-time Directors, of the holding and the subsidiary companies of your Company.

The results of the postal ballot was announced on Friday, 5th October, 2018 at 3:00 p.m. as per the scrutinizer's report and declared that the above special resolution was passed with requisite majority. 19,26,60,561 equity share votes (86.958%) were in favour to the resolution and 2,88,94,320 equity share votes (13.042%) were against the resolution.

c. To approve (a) the use of the trust route for the implementation of the UltraTech Cement Limited Employee Stock Option Scheme 2018 (Scheme 2018); (b) secondary acquisition of the equity shares of your Company by the trust to be set up; and (c) grant of financial assistance / provision of money by your Company to the trust to fund the acquisition of its equity shares, in terms of the Scheme 2018.

The results of the postal ballot was announced on Friday, 5th October, 2018 at 3:00 p.m. as per the scrutinizer's report and declared that the above special resolution was passed with requisite majority. 19,27,31,063 equity share votes (86.965%) were in favour to the resolution and 2,88,87,833 equity share votes (13.035%) were against the resolution.

2) Postal ballot conducted pursuant to the provisions of Section 110 of the Act, read with the Companies (Management and Administration) Rules, 2014, on the Special Resolution set out in the Notice dated 22nd February, 2019 seeking consent of the Members of your Company for continuation of Mr. G. M. Dave as a Non-Executive Independent Director, for the existing term of his office, i.e upto 5^{th} August, 2019.

The results of the postal ballot was announced on Saturday, 30th March, 2019 at 3:00 p.m. as per the scrutinizer's report and declared that the above special resolution was passed with requisite majority. 22,38,26,799 equity share votes (97.246%) were in favour to the resolution and 63,38,986 equity share votes (2.754%) were against the resolution.

- Person who conducted the postal ballot exercise
 - The Board of Directors have appointed Mr. B. Narasimhan, Company Secretary of M/s. B. N. & Associates, Company Secretaries as the Scrutinizer to conduct both the postal ballot exercise in a fair and transparent manner.
- Whether any special resolution is proposed to be conducted through postal ballot and procedure for the same

If required, shall be conducted as per law.

- Procedure for Postal Ballot
 - (1) Postal Ballot dated 18^{th} July, 2018:
 - *i.* The Postal Ballot Notice dated 18th July, 2018, together with Explanatory Statement, Postal ballot form and postage prepaid business reply envelopes were dispatched to all the Shareholders.
 - *ii. Voting under the Postal Ballot was kept open from 5th September, 2018 to 4th October, 2018 (either physically or through electronic mode).*
 - iii. The Scrutinizer submitted his report on the result of Postal Ballot on 5th October, 2018 and the result was announced by the authorised person of your Company on the same date.
 - (2) Postal Ballot Dated 22nd February, 2019:
 - *i.* The Postal Ballot Notice dated 22nd February, 2019, together with Explanatory Statement,

Postal ballot form and postage prepaid business reply envelopes were dispatched to all the Shareholders.

- *ii. Voting under the Postal Ballot was kept open from 28th February, 2019 to 29th March, 2019 (either physically or through electronic mode).*
- *iii. The Scrutinizer submitted his report on the result of Postal Ballot on 30th March, 2019 and the result was announced by the authorised person of your Company on the same date.*

XII. MEANS OF COMMUNICATION

- Quarterly results
 - Which newspapers normally published in:

Newspaper	Cities of Publication
Business Standard	All editions
Economic Times	All editions
Free Press Journal	Mumbai
Navshakti	Mumbai

- Any website, where displayed:

www.ultratechcement.com

www.adityabirla.com

- Whether your Company's website displays

All official news releases	Yes
Presentation made to Institutional	Yes
Investors/Analysts	

XIII. WEBSITE DISCLOSURES

The information as required to be disseminated on the website of your Company pursuant to the Listing Regulations, have been updated on the website of your Company viz. <u>www.ultratechcement.com</u>.

CODE OF CONDUCT DECLARATION

As provided under the Securities and Exchange Board of India (Listing Obligations and Disclosure Requirements) Regulations, 2015, the Board of Directors and the Senior Management Personnel have confirmed compliance with the Code of Conduct for the year ended 31st March, 2019.

Mumbai 24th April, 2019 K. K. Maheshwari Managing Director (DIN: 00017572)

CEO/CFO CERTIFICATION

The Board of Directors UltraTech Cement Limited

We certify that:

- 1. We have reviewed the financial statement, read with the cash flow statement of UltraTech Cement Limited ("the Company") for the year ended 31st March, 2019 and to best of our knowledge and belief:
 - (i) these statements do not contain any materially untrue statement or omit any material fact or contain statements that might be misleading;
 - (ii) these statements together present a true and fair view of the Company's affairs and are in compliance with existing accounting standards, applicable laws and regulations.
- 2. There are, to the best of our knowledge and belief, no transactions entered into by the Company during the year which are fraudulent, illegal or violative of the Company's Code of Conduct;
- 3. We are responsible for establishing and maintaining internal controls for financial reporting and we have evaluated the effectiveness of the internal control systems of the Company pertaining to financial reporting and have disclosed to the Company's Auditors and the Audit Committee of the Company's Board of Directors deficiencies in the design or operation of internal controls, if any, of which we are aware and the steps taken or proposed to be taken to rectify the deficiencies.
- 4. We have indicated to the Auditors and the Audit Committee:
 - a) significant changes in the Company's internal control over financial reporting during the year.
 - b) significant changes in accounting policies during the year, if any, and that the same have been disclosed in the notes to the financial statements.
 - c) instances of significant fraud of which we have become aware and involvement therein if any of management or other employees having a significant role in the Company's internal control system over financial reporting.

Mumbai 24th April, 2019 Atul Daga Whole-time Director & CFO (DIN: 06416619) K. K. Maheshwari Managing Director (DIN: 00017572)

UltraTech Cement Limited 66 | Annual Report 2018-19

CERTIFICATE

Pursuant to regulation 34(3) and Schedule V Para C clause (10)(i) of the Securities and Exchange Board of India (Listing Obligations and Disclosure Requirements) Regulations, 2015 ("SEBI Listing Regulations")

То

The Members UltraTech Cement Limited

B-Wing, Ahura Centre, 2nd Floor Mahakali Caves Road, Andheri (East) Mumbai - 400093

This certificate is being issued pursuant to regulation 34(3) and Schedule V Para C clause (10)(i) of the Securities and Exchange Board of India (Listing Obligations and Disclosure Requirements) Regulations, 2015 ("SEBI Listing Regulations") to UltraTech Cement Limited CIN.: L26940MH2000PLC128420 (hereinafter called "the Company" having its Registered office at B-Wing, Ahura Centre, 2nd Floor, Mahakali Caves Road, Andheri (East), Mumbai - 400093.

For the purposes of issuance of this certificate, we have examined the relevant books, papers, forms and returns filed; notices received from the Directors of the Company for the financial year 2018-19; other records maintained by the Company and also the information provided by its Officers and authorised representatives.

In our opinion and to the best of our knowledge and based on such examination as well as information and explanations furnished to us, we hereby certify that none of the Directors of the Company stated below, and who were on the Board of Directors of the Company as on 31st March, 2019, are debarred or disqualified from being appointed or continue to act as Directors of the Companies by the Securities and Exchange Board of India or the Ministry of Corporate Affairs, Government of India or any other statutory authority(ies) :

S. No.	Name of the Director	DIN	Date of Appointment in the Company
1	Mr. Kumar Mangalam Birla	00012813	14/05/2004
2	Mrs. Rajashree Birla	00022995	14/05/2004
3	Mr. Arun Kumar Adhikari	00591057	03/12/2013
4	Mrs. Alka Marezban Bharucha	00114067	09/06/2016
5	Mr. Girish Mohanlal Dave	00036455	07/07/2006
6	Mrs. Sukanya Kripalu Anand	06994202	11/10/2014
7	Mr. Sunil Behari Mathur	00013239	10/09/2008
8	Mr. Omprakash Puranmalka	00062212	16/01/2010
9	Mrs. Renuka Ramnath	00147182	11/10/2014
10	Mr. Krishna Kishore Maheshwari	00017572	01/04/2016
11	Mr. Kailash Chandra Jhanwar	01743559	19/10/2018
12	Mr. Atul Daga	06416619	09/06/2016

Dated : 24th April, 2019 Place : Mumbai

For BNP & Associates

Company Secretaries [Firm Regn. No. P2014MH037400]

B. Narasimhan

Partner FCS No.: 1303 C P No.: 10440

UltraTech Cement Limited Annual Report 2018-19 | 67

SHAREHOLDER INFORMATION

1.	Annual General Meeting	
	- Date and Time	Thursday, 18 th July, 2019 at 3:30 p.m.
	- Venue	Ravindra Natya Mandir, P. L. Deshpande Maharashtra Kala Academy, Near Siddhivinayak Temple, Sayani Road, Prabhadevi, Mumbai – 400 025
2.	Financial Calendar	
	• Financial reporting for the quarter ending 30 th June, 2019	End July, 2019
	• Financial reporting for the half year ending 30 th September, 2019	End October, 2019
	• Financial reporting for the quarter ending 31 st December, 2019	End January, 2020
	• Financial reporting for the year ending 31 st March, 2020	End April, 2020
	• Annual General Meeting for the year ending 31 st March, 2020	End July / August, 2020
3.	Dates of Book Closure	Friday, 12 th July, 2019 to Thursday, 18 th July, 2019 (both days inclusive)
4.	Dividend Payment Date	On or after Friday, 19 th July, 2019
5.	Registered Office	UltraTech Cement Limited 'B' Wing, Ahura Centre, 2 nd Floor, Mahakali Caves Road, Andheri (East), Mumbai – 400 093. Tel.: (022) 6691 7800 Fax: (022) 6692 8109 Email: <u>sharesutcl@adityabirla.com</u> Web: <u>www.ultratechcement.com</u> <u>www.adityabirla.com</u> CIN: L26940MH2000PLC128420

6. (a) Listing Details:

Equity Shares	Non-Convertible Debentures	Global Depository Receipts (GDRs)
 BSE Limited Phiroze Jeejeebhoy Towers Dalal Street, Mumbai – 400 001 	National Stock Exchange of India Limited "Exchange Plaza", Plot No. C-1, Block G, Bandra-Kurla Complex, Bandra (East), Mumbai - 400 051	Luxembourg Stock Exchange 35 A, Boulevard Joseph II L-1840 Luxembourg.
 National Stock Exchange of India Limited "Exchange Plaza", Plot No. C-1, Block G, Bandra-Kurla Complex, Bandra (East), Mumbai - 400 051 		

Note: Listing fees for the year 2019 – 20 has been paid to the BSE Limited (BSE) and the National Stock Exchange of India Limited (NSE). Listing fee for the GDRs has been paid to Luxembourg Stock Exchange (LSE) for the calendar year 2019.

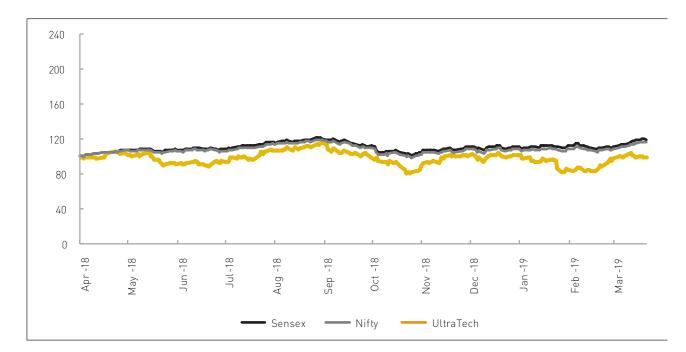
(b) Name and address of Trustees for the Debentureholders	: SBICAP Trustee Company Limited Appejay House, 6 th Floor, West Wing, 3, Dinshaw Wachha Road, Churchgate, Mumbai – 400 020 Tel No: (022) 4302 5555 Fax No: (022) 2204 0465
(c) Overseas Depository for GDRs	: Citibank N. A. Depository Receipt Services 388, 6 th Floor, Greenwich Street, New York; NY-10013 USA Tel: +212 – 816 – 6852 Fax: +212 –816 – 6876
(d) Domestic Custodian of GDRs	: Citibank N.A. Custody Services FIFC 11 th Floor, C 54 & 55, G Block, Bandra Kurla Complex Bandra (East), Mumbai – 400 098 Tel: (022) 61756895 Fax: (022) 26532205
7. Stock Code	: ISIN for equity shares – INE481G01011 : ISIN for 144A GDRs – US90403E1038 : ISIN for Level 1 GDRs – US90403E2028

	Stock Code	Reuters	Bloomberg
BSE	532538	ULTC.BO	UTCEM IB
NSE	ULTRACEMCO	ULTC.NS	UTCEM IS
LSE			UTCEM LX

8. Stock Price Data:

	BSE					NS	δE		LSE		
	High	Low	Close	Volume	High	Low	Close	Volume	High	Low	Close
		(In ₹)		(In Nos.)	(In ₹)		(In Nos.)	(In USD)			
Apr-18	4,174.95	3,792.40	4,109.95	1,59,726	4,175.00	3,862.50	4,108.85	4,822,165	62.50	59.00	62.00
May-18	4,150.00	3,632.25	3,734.70	4,49,522	4,155.00	3,631.75	3,744.90	7,051,667	61.50	53.50	55.00
Jun-18	3,858.00	3,566.45	3,802.00	3,22,712	3,863.95	3,563.00	3,818.60	6,585,112	56.50	53.00	55.50
Jul-18	4,245.00	3,727.95	4,189.95	5,41,742	4,250.00	3,730.35	4,193.80	7,450,840	61.50	54.50	61.00
Aug-18	4,490.00	4,142.85	4,470.15	5,85,222	4,493.65	4,137.05	4,475.50	5,519,262	63.00	60.00	63.00
Sep-18	4,471.00	3,910.00	4,055.75	2,93,826	4,470.00	3,910.50	4,059.95	6,105,928	62.50	54.50	56.00
Oct-18	4,055.00	3,263.70	3,498.75	3,21,772	4,050.00	3,260.45	3,499.40	8,230,328	54.00	44.40	46.80
Nov-18	4,082.00	3,473.10	3,992.85	3,09,471	4,081.00	3,470.00	3,999.65	6,006,791	57.50	48.80	57.50
Dec-18	4,170.95	3,738.45	4,002.70	2,62,144	4,173.75	3,725.05	3,990.95	5,951,871	58.50	49.20	57.50
Jan-19	4,018.85	3,340.00	3,520.70	4,92,430	4,018.95	3,332.45	3,519.35	8,994,653	57.00	47.40	49.40
Feb-19	3,940.00	3,372.05	3,827.85	3,45,670	3,915.00	3,367.05	3,826.50	7,329,872	54.50	47.80	53.50
Mar-19	4,145.65	3,832.10	3,999.05	4,09,549	4,147.95	3,826.55	3,998.35	6,973,461	59.00	53.00	58.00

9. Stock Performance:



10. Stock Performance and Returns:

Absolute Returns

(In Percentage)	1 Year	3 Years	5 Years
UltraTech	1.22	23.84	82.83
BSE Sensex	17.30	52.60	72.75
NSE Nifty	14.93	52.60	73.38

Annualised Returns	(In Percentage)	1 Year	3 Years	5 Years
	UltraTech	1.22	7.39	12.83
	BSE Sensex	17.30	15.13	11.55
	NSE Nifty	14.93	14.52	11.64

11. Registrar and Transfer Agent (RTA)

(For share transfers and other communication relating to share certificates, dividend and change of address)

: Karvy Fintech Private Limited Karvy Selenium, Tower B, Plot number 31 - 32 Gachibowli, Financial District, Nanakramguda, Hyderabad – 500 032 Toll Free No. 1800 5724 001 Email: <u>ultratech.ris@karvy.com/</u> <u>einward.ris@karvy.com</u>

12. Share Transfer system:

Share transfers in physical form are registered and returned within a period of 12 days from the date of receipt, if the necessary documents are clear in all respects. Officers of your Company have been authorised to approve transfers upto 500 shares in physical form under one transfer deed. One Director jointly with one Officer of your Company have been authorised to approve the transfers exceeding 500 shares under one transfer deed.

The RTA attends to investor grievances in consultation with the Secretarial Department of your Company.

Transfer	2018-19			2017-18		
Period (in days)	No. of transfers	No. of shares	%	No. of transfers	No. of shares	%
1 – 15	1,987	58,263	100	704	19,787	100
Total	1,987	58,263	100	704	19,787	100

Number of pending share transfers as at 31st March, 2019 : Nil

13. Investor Services:

Complaints received during the year

Nature of Complaints	2018-19		2017-18	
	Received	Cleared	Received	Cleared
Relating to Transfer, Transmission, Dividend, Demat and Change of address etc.	78	70	46	44

Note: 8 complaints were pending as on 31st March, 2019 which were resolved subsequently.

Legal proceedings on share transfer issues, if any

: No major legal proceedings relating to transfer of shares.

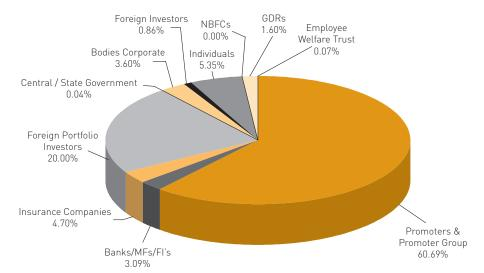
14. Distribution of Shareholding as on 31^{st} March, 2019 :

Range of Shareholding	No. of share holders	% of share holders	No. of shares held	% share holding
1 – 100	225,478	88.35	5,883,120	2.14
101 – 200	16,063	6.29	2,338,586	0.85
201 - 500	9,094	3.56	2,831,751	1.03
501 - 1000	2,464	0.97	1,729,179	0.63
1001 - 5000	1,509	0.59	2,815,965	1.03
5001-10000	176	0.07	1,227,359	0.45
10001 & above	421	0.17	257,816,760	93.87
Total	255,205	100.00	274,642,720	100.00

15. Category of Shareholding as on 31st March, 2019:

Category	No. of share	% of share	No. of shares	% share
	holders	holders	held	holding
Promoter & Promoter Group	13	0.01	166,670,914	60.69
Banks/MFs / FIs	189	0.07	8,494,330	3.09
Insurance Companies	6	0.00	12,903,676	4.70
Foreign Portfolio Investors	623	0.25	54,935,075	20.00
Central / State Government	2	0.00	113,896	0.04
Bodies Corporate	1,668	0.65	9,875,669	3.60
Foreign Investors	6,939	2.72	2,353,649	0.86
Individuals	245,746	96.29	14,687,769	5.35
NBFCs	17	0.01	7,392	0.00
GDRs ^a	1	0.00	4,398,328	1.60
Employee Welfare Trust	1	0.00	2,020,22	0.07
Total	255,205	100.00	274,642,720	100.00

^a 2,744,168 GDRs held by Promoter and Promoter Group.



16.	Dematerialisation of Shares and Liquidity :	98.66% of outstanding equity shares have been dematerialised as on 31 st March, 2019. Trading in shares of your Company is permitted only in the dematerialised form.
17.	Details on use of public funds obtained in the : last three years	No public funds have been obtained.
18.	Outstanding GDR/Warrants and Convertible Bonds	4,398,328 GDRs are outstanding as on 31 st March, 2019. Each GDR represents one underlying equity share. There are no warrants/convertible bonds outstanding as at the year end.

19. Commodity Price Risk or Foreign Exchange Risk and Hedging Activities:

Your Company hedges its foreign currency exposure in respect of its imports, borrowings and export receivables as per its laid down policies. Your Company uses a mix of various derivatives instruments like forward covers, currency swaps, interest rates swaps or a mix of all. Further, your Company also hedges its commodity price risk through fixed price swaps.

Your Company does not have material exposure of any commodity and accordingly, no hedging activities for the same are carried out. Therefore, there is no disclosure to offer in terms of SEBI circular no. SEBI/H0/CFD/CMD1/CIR/P/2018/0000000141 dated 15th November, 2018.

UltraTech Cement Limited 72 | Annual Report 2018-19

20. Plant Locations

Integrated Units:

Aditya Cement Works	Andhra Pradesh Cement Works	Awarpur Cement Works
Adityapuram, Sawa – Shambhupura Road, District: Chittorgarh, Rajasthan – 312 622 Tel: 01472- 221014-15 Fax: 01472- 221020	Bhogasamudram, Tadipatri Mandal, District: Anantapur, Andhra Pradesh – 515 413 Tel: 08558 – 288001 Fax: 08558-288859	P.O. Awarpur, Taluka: Korpana, District: Chandrapur, Maharashtra – 442 917 Tel: 07173-266233 / 036 Fax: 07173-266339
Baga Cement Works	Balaji Cement Works	Bela Cement Works
Village Baga, P.O. Kandhar, Tehsil Arki, District: Solan, Himachal Pradesh – 171 102	Survey No. 99, Vill. + Post Budawada Mandal-Jaggaiahpet, District: Krishna, Andhra Pradesh – 521 175	Jaypee Puram P.O. Jaypee Puram District: Rewa Madhya Pradesh – 486 450 Tel: 07662 - 403301 - 8 Fax: 07662 - 409309
Dalla Cement Works	Dhar Cement Works	Gujarat Cement Works
SH-5, Kota, Post: Dalla, District: Sonebhadra, Uttar Pradesh – 231 207	Village: Tonki; Tehsil: Manawar, District: Dhar, Madhya Pradesh – 454 446	P.O. Kovaya, Taluka: Rajula, District: Amreli, Gujarat – 365 541 Tel: 02794 – 283034 Fax: 02794 – 283036
Hirmi Cement Works	Jafrabad Cement Works	Kotpuli Cement Works
Village & Post: Hirmi Taluka: Simga, District: Baloda Bazar, Bhatapara, Chhattisgarh – 493 195 Tel: 07726-281217-222 Fax: 07726-281572	P. B. No. 10, Village: Babarkot, Taluka: Jafrabad, District: Amreli, Gujarat – 365 540 Tel: 02794-245109 Fax: 02794-245110	V & P. O. Mohanpura, Tehsil: Kotputli, District: Jaipur, Rajasthan - 303 108 Tel: 01421-243702
Rajashree Cement Works	Rawan Cement Works	Reddipalayam Cement Works
Aditya Nagar, Malkhed Road, Tehsil: Sedam, District: Gulbarga Karnataka – 585 292 Tel: 08441-288888 Fax: 08441-288624/ 288365	Village: Rawan, PO: Grasim Vihar, Tehsil: Simga, District: Baloda Bazar–Bhatapara, Chhattisgarh - 493 196 Tel: 07726 – 288668/367 Fax: 07726 - 288215, 288208	Reddipalayam PO District: Ariyalur, Tamil Nadu – 621 704 Tel: 04329 - 249240 Fax: 04329 - 249253
Sewagram Cement Works	Sidhi Cement Works	Vikram Cement Works
Village: Vayor, Taluka Abdasa, District: Kutch, Gujarat – 370 511 Tel: 02831-279200 Fax: 02831-279279	Aditya Vihar, Majhigawan, P.O. Bharatpur, Tehsil – Rampur Naikin, Sidhi – 486 776, Madhya Pradesh	Vikram Nagar, P.O. Khor, Tehsil - Jawad, District: Neemuch, Madhya Pradesh – 458 470 Tel: 07420 - 230554, 230567 Fax: 07420 - 235524

Grinding Units:

Aligarh Cement Works	Arakkonam Cement Works	Bagheri Cement Works
Village: Kasimpur,	Chitteri post,	Village - Pandiyana
Tehsil: Koel	Arakkonam	PO- Khillian
District: Aligarh	District: Vellore	Tehsil Nalagarh, Solan,
Uttar Pradesh – 202 127	Tamil Nadu – 631 003	Himachal Pradesh – 174 101
Tel: 9105000 843-44	Tel: 812 - 4086 9629	
Bathinda Cement Works	Dadri Cement Works	Dankuni Cement Works
Behind G.H.T.P.	Village: Ranuali	JL-80, Village: Panchghara,
Lehra Mohabbat,	Latiffpur,	PO: Panchghara Bazar,
Tehsil – Rampuraphul,	Post Vidyutnagar,	PS: Chanditala
District: Bathinda,	Tehsil: Dadri,	District: Hooghly,
Punjab - 151 111	District: Gautambudh Nagar,	West Bengal – 712 306
Tel: 0164-2863100-105	Uttar Pradesh – 201 008	Tel.: 03212 - 223822
	Tel: 0120-2809056	
Ginigera Cement Works	Hotgi Cement Works	Jhajjar Cement Works
Gangavathi Road,	Near Railway Station,	Village: Jharli,
Ginigera,	Hotgi,	Tehsil: Matanhail,
District: Koppal,	District: Solapur,	District: Jhajjar,
Karnataka – 583 228	Maharashtra - 413 215	Haryana – 124 106
Tel: 08539 - 286572	Tel: 0217-2250303-04	Tel: 8221902800
Jharsuguda Cement Works	Magdalla Cement Works	Nagpur Cement Works
Near Dhutra Railway Station,	Magdalla Port,	Village: Ashti,
P.O. Arda,	Dumas Road,	Navegaon and Tarsa,
District: Jharsuguda,	Surat,	Tehsil: Mauda,
Odisha - 768 202	Gujarat – 395 007	District: Nagpur,
Tel: 06645-283161	Tel: 0261-2725175	Maharashtra – 441 106
		Tel: 7720037095
Panipat Cement Works	Patliputra Cement Works	Ratnagiri Cement Works
Village: Karad,	Village: Shajahnapur,	MIDC Indl. Estate,
Israna Pardhana Road,	Near Sigariyawan Station,	Zadgaon Block,
Israna, Panipat,	Daniyawana Hilsa Road,	Ratnagiri,
Haryana – 132 107,	Patna, Bihar – 801 305.	Maharashtra – 415 639
Tel: 9992112031/32		Tel: 02352-223997
Roorkee Cement Works	Sikandrabad Cement Works	Tanda Cement Works
Village- Nalheri Dehviran	19-20, Industrial Area	Post: Hussainpur Sudhana Tanda,
Tehsil - Roorkee	Post: Sikandrabad,	District: Ambedkarnagar,
Taluka Roorkee,	District: Bulandshahr,	Uttar Pradesh – 224 190
District: Haridwar,	Uttar Pradesh – 203 205	
Uttarakhand – 247 668		
Wanakbori Cement Works	West Bengal Cement Works	
Village: Sangol,	Near EPIP Plot,	
Post. Sonipur,	P.O - Rajbandh Muchipara,	
Taluka: Thasra,	Durgapur,	
District: Kheda,	West Bengal – 713 212	
District. relieud,		
Gujarat – 388 245	Tel: 0343-2002489	

Bulk Terminals:

Birla Super Bulk Terminal	Cochin Bulk Terminal	Mangalore Bulk Terminal
Near Railway Station	Survey No. 2578/4	Post Box No. 17
Veerapura	Indira Gandhi Road,	Beach Road,
Doddaballapur, Dist. Bengaluru,	Willingdon Island, Kochi,	Panambur, Mangaluru,
Karnataka – 561 163	Kerala - 682 003	Karnataka – 575 010
Tel: 080-28020444	Tel: 04844-055229	Tel: 0824-2408112
Navi Mumbai Bulk Terminal	Pune Bulk Terminal	Shankarpalli Bulk Terminal
Sector-1, Dronagiri Indl.,	Tah-Haveli,	Village: Fathepur,
Area Uran, Navi Mumbai	Village: Peth Naygaon	Shankarpalli Mandal,
Maharashtra - 400 707	District: Pune,	District: Rangareddy,
Tel: 022-27241930	Maharashtra – 412 110	Telangana – 501 203
	Tel: 7722065952 - 53	Tel: 9743893113
White Cement		
Birla White	Birla White Unit: Katni	Birla White Unit: GRC

Birla White	Birla White Unit: Katni	Birla White Unit: GRC
Birla White Rajashree Nagar,	Village: Pati – Jharela,	Plot No.14,
P.O. Kharia Khangar	Post: Bijori,	GIDC Estate Village: Manjusar
Tehsil: Bhopalgarh,	Tehsil: Badwara,	Taluka: Savli
District: Jodhpur,	District: Katni,	District: Vadodara
Rajasthan – 342 606	Madhya Pradesh - 483 773	Gujarat - 391 775
Tel: 02920-264040/ 47	Tel: 07622-298001	Tel: 02667-264380/81
Fax: 02920-264225 / 264222		

21. Investor Correspondence:

Registered Office	Registrar & Transfer Agent
UltraTech Cement Limited	Karvy Fintech Private Limited
ʻB' Wing, Ahura Centre, 2 nd Floor,	Karvy Selenium, Tower B,
Mahakali Caves Road, Andheri (East),	Plot number 31 & 32,
Mumbai – 400 093	Gachibowli, Financial District, Nanakramguda
Tel: (022) 6691 7800	Hyderabad – 500 032
Fax: (022) 6692 8109	Toll Free No. 1800 5724 001
Email: <u>sharesutcl@adityabirla.com;</u>	Email: <u>ultratech.ris@karvy.com;</u>
swati.patil@adityabirla.com	einward.ris@karvy.com
Contact Person: Ms. Swati Patil	Contact Person: Mr. Satish Poojary

Email for investor correspondence under SEBI requirements: <u>sharesutcl@adityabirla.com</u>

22. Credit Ratings:

Instrument	Rating Agency	Rating		
Non-Convertible Debentures	CRISIL	CRISIL AAA/Stable		
	India Ratings and Research (Ind-Ra)	IND AAA/Stable		
External Commercial Borrowing	CRISIL	CRISIL AAA/Stable		
Commercial Paper	CRISIL	CRISIL A1+		
	India Ratings and Research (Ind-Ra)	IND A1+		
Rupee Term Loan	CRISIL	CRISIL AAA/Stable		
Working Capital Limits	India Ratings and Research (Ind-Ra)	IND AAA/Stable IND A1+		
Short Term Loan	India Ratings and Research (Ind-Ra)	IND A1+		

23. Other Useful Information for Shareholders:

Unpaid/Unclaimed Dividends:

Dividend warrants in respect of the dividend declared in July, 2018 have been despatched to the shareholders at the addresses registered with the Company. Those shareholders who have not yet received the dividend warrants may please write to the Company or its RTA for further information in this behalf. Shareholders who have not encashed the warrants are requested to do so by getting them revalidated from the Registered Office of the Company or its RTA.

Transfer of Unclaimed Equity Shares to Investor Education and Protection Fund (IEPF) Account:

In terms of the provisions of Section 124(5) of the Act, dividend which remains unpaid / unclaimed for a period of seven years from the date of declaration will be transferred to the IEPF.

Further, in terms of the provisions of the Investor Education and Protection Fund Authority (Accounting, Audit, Transfer and Refund) Rules, 2016 ("IEPF Rules"), equity shares in respect of which dividend has not been paid or claimed for seven consecutive years or more from the date of declaration will also be transferred to an account viz. IEPF Suspense Account, which is operated by the IEPF Authority pursuant to the IEPF Rules.

The Company had issued individual notices to all shareholders who have not claimed dividend for the last seven consecutive years. Further, notices were also published in newspapers on 14th July 2018 respectively. The Company has transferred ₹8,121,395 to the IEPF being the unclaimed/unpaid dividend for 2010-11 during the year.

In compliance with the aforesaid Rules, the Company has already transferred equity shares pertaining to the financial year 2010-11 to the IEPF Suspense Account, after providing necessary intimations to the relevant shareholders.

As required in terms of the Secretarial Standard on Dividend (SS-3), details of unpaid dividend

account and due dates of transfer to the IEPF is given below:

Sr No	Financial YearDue date of transfer to IEPFAr				
1	2011-2012	5 th October, 2019	1.12		
2	2012-2013	3 rd September, 2020	1.31		
3	2013-2014	11 th September, 2021	1.42		
4	2014-2015	3 rd October, 2022	1.41		
5	2015-2016	25 th August, 2023	1.70		
6	2016-2017	2 nd September, 2024	1.80		
7	2017-2018	24 th August, 2025	1.50		
	Total		10.26		

Shareholders, who have so far not encashed their dividend relating to the financial year 2011-12 are requested to do so by 30th August, 2019, by writing to the Secretarial Department at the Registered Office of the Company or to the RTA, failing which the dividend and the equity shares relating thereto will be transferred to the IEPF and the IEPF Suspense Account respectively.

Details of unpaid / unclaimed dividend and equity shares for the financial year 2010 – 11 are uploaded on the website of the Company as well as that of the Ministry of Corporate Affairs, Government of India ("MCA"). No claim shall lie against the Company in respect of unclaimed dividend amount and equity shares transferred to the IEPF and IEPF Suspense Account, respectively, pursuant to the IEPF Rules. Shareholders can however claim both the unclaimed dividend amount and the equity shares from the IEPF Authority by making applications in the manner provided in the IEPF Rules.

Unclaimed shares in physical form:

Regulation 39(4) of the Securities and Exchange Board of India (Listing Obligations and Disclosure Requirements) Regulation, 2015 (the "Listing Regulations") provide the manner of dealing with the shares issued in physical form pursuant to a public issue or any other issue, which remains unclaimed with the Company. In compliance with the provisions of the above Regulation, the Company has sent three reminders to the shareholders whose share certificates are lying unclaimed. Disclosure in terms of Regulation 39(4) of the Listing Regulations:

•	Aggregate number of shareholders and the outstanding shares lying in the Unclaimed Suspense Account as at 1 st April, 2018.	3,134 shareholders holding 105,181 equity shares.
•	Number of shareholders who approached the issuer for transfer of shares from Unclaimed Suspense Account during the year.	55 shareholders holding 2,358 equity shares.
•	Number of shareholders to whom shares were transferred from the Unclaimed Suspense Account during the year.	55 shareholders holding 2,358 equity shares.
•	No. of shareholders whose shares were transferred to IEPF account pursuant to MCA circular dated 5 th September, 2016	500 shareholders holding 10,035 equity shares
•	Aggregate number of shareholders and the outstanding shares lying in the Unclaimed Suspense Account as at 31 st March, 2019.	2,579 shareholders holding 92,788 equity shares.

NECS Facility

The Company uses "Electronic Clearing Service" (ECS) facility for remitting dividend to its shareholders wherever available. In terms of a notification issued by the Reserve Bank of India, with effect from 1st October, 2009, remittance of dividend through ECS is replaced by "National Electronic Clearing Service" (NECS). Banks have been instructed to move to the NECS platform. The advantages of NECS over ECS include faster credit of remittance to the beneficiary's account, coverage of more bank branches and ease of operations. NECS essentially operates on the new and unique bank account number, allotted by banks post implementation of Core Banking Solutions (CBS) for centralised processing of inward instructions and efficiency in handling bulk transactions. To enable remittance of dividend through NECS, shareholders are requested to provide their new account number allotted to them by their respective banks

after implementation of CBS. The account number must be provided to the Company or its RTA in respect of shares held in physical form and to the Depository Participants in respect of shares held in electronic form. The SEBI vide its Circular dated 21st March, 2013 provided that companies making cash payments to its shareholders shall use approved electronic mode of payment such as NECS, NEFT etc. To enable usage of electronic payment instruments, companies are required to maintain requisite bank details of their shareholders:-

- For securities held in electronic form, companies shall seek relevant bank details from the Depositories.
- For securities held in physical form, companies shall maintain updated bank details of its shareholders.

Share Transfer / Dematerialisation

- Share transfer requests are acted upon within 12 days from the date of their receipt at the Share Department. In case no response is received from the Company within 15 days of lodgement of transfer request, the lodger should immediately write to the Company or its RTA with full details so that necessary action could be taken to safeguard interest of the concerned against any possible loss / interception during postal transit.
- 2. Dematerialisation requests duly completed in all respects are normally processed within 7 days from the date of their receipt at the Company or its RTA.
- 3. Equity Shares of the Shareholders Company are under compulsory demat trading by all investors. Considering the advantages of scripless trading, shareholders are requested to consider dematerialisation of their shareholding so as to avoid inconvenience in future.
- 4. The equity shares of the Company have been admitted with the National Securities Depository Limited ("NSDL") and Central Depository Services (India) Limited ("CDSL") bearing ISIN No. **INE481G01011**.

Correspondence with the Company

Shareholders / Beneficial Owners are requested to quote their Folio Number / DP & Client ID Numbers as the case may be, in all correspondence with the Company. All correspondence regarding shares and debentures of the Company should be addressed to the Company or its RTA.

Non-Resident Shareholders

Non-resident shareholders are requested to immediately notify:

- Indian address for sending all communications, if not provided so far;
- Change in their residential status on return to India for permanent settlement;
- Particulars of their NRE Bank Account with a bank in India, if not furnished earlier.

Others

- In terms of the Regulations of NSDL and CDSL, the bank account details of Beneficial Owners of shares in demat form will be printed on the dividend warrants as furnished by the Depository Participants (DP). The Company will not entertain any request for change of bank details printed on their dividend warrants. In case of any changes in your bank details please inform your DPs immediately.
- 2. Shareholders holding shares in physical form are requested to notify to the Company or its RTA, change in their address / pin code number and bank account details promptly by written request under the signatures of sole / first joint holder. Beneficial Owners of shares in demat form are requested to send their instructions regarding change of name, change of address, bank details, nomination, power of attorney, etc. directly to their DPs as the same are maintained by the DPs.
- To prevent fraudulent encashment of dividend warrants, shareholders are requested to provide their bank account details (if not provided earlier) to the Company or its RTA (if shares held in physical
- 9. Addresses of the redressal agencies for shareholders to lodge their grievances:

Ministry of Corporate Affairs (MCA) 'A' Wing, Shastri Bhawan, Rajendra Prasad Road, New Delhi – 110 001

Tel.: (011) 23381226 Web: <u>www.mca.gov.in</u>

Stock Exchanges: BSE Limited (BSE)

Phiroze Jeejeebhoy Towers, Dalal Street, Mumbai – 400 001 Tel.: (022) 22721233/34 Fax: (022) 22721919 Web: <u>www.bseindia.com</u>

Depositories:

National Securities Depository Limited (NSDL)

Trade World, A Wing, 4th & 5th Floors, Kamala Mills Compound, Lower Parel, Mumbai – 400 013 Tel.: (022) 24994200 Fax: (022) 24976351 Web: <u>www.nsdl.co.in</u> form) or to DPs (if shares held in electronic form), as the case may be, for printing of the same on their dividend warrants.

- 4. In case of loss / misplacement of shares, shareholders should immediately lodge a FIR / Complaint with the Police and inform the Company or its RTA along with original or certified copy of FIR / Acknowledged copy of Police complaint.
- 5. For expeditious transfer of shares, shareholders should fill in complete and correct particulars in the transfer deed. Wherever applicable, registration number of Power of Attorney should also be quoted in the transfer deed at the appropriate place.
- 6. Shareholders are requested to keep record of their specimen signature before lodgement of shares with the Company to obviate possibility of difference in signature at a later date.
- 7. Section 72 of the Companies Act, 2013 extends nomination facility to individuals holding shares in physical form in companies. Shareholders, particularly those holding shares in single name, should avail of the above facility by furnishing the particulars of their nominations in the prescribed Nomination Form which can be obtained from the Company or its RTA or download the same from the Company's website.
- 8. Shareholders are requested to give us their valuable suggestions for improvement of our shareholder services.

Securities and Exchange Board of India (SEBI) Plot No.C4-A, 'G' Block, Bandra Kurla Complex, Bandra (East), Mumbai – 400 051 Tel.: (022) 26449000/40459000 Fax: (022) 26449019-22 / Web: www.sebi.gov.in

National Stock Exchange of India Limited (NSE)

"Exchange Plaza", Plot No. C-1, Block G, Bandra-Kurla Complex, Bandra (East), Mumbai - 400 051 Tel.: (022) 26598100-8114 Fax: (022) 26598120 Web: <u>www.nseindia.com</u>

Central Depository Services (India) Limited (CDSL)

Marathone Futurex, A-Wing, 25th Floor, N. M. Joshi Marg, Lower Parel, Mumbai – 400 013 Tel.: (022) 2305 8640 Web: <u>www.cdslindia.com</u>

SOCIAL REPORT

"'No one', said Mahatma Gandhiji, 'is free, until everyone, regardless of caste, and creed, is rid of not only discrimination, but also deprivation'. On this 150th Birth Anniversary of the Father of the Nation, we reaffirm our pledge to inclusive growth.

As inclusive growth is our overall vision, we feel it is worthwhile to link our community engagement with the UN Sustainability Development Goals (SDGs).

We have set expectations in line with these goals. The SDGs, are a bold universal agreement, to end poverty, every which way. Its laudable vision, is also to craft an equal, fair and secure world for people, the planet and prosperity, by 2030. These, were adopted by 193 member states, at the UN General Assembly Summit. The SDGs, came into effect, on January 1st, 2016.

The SDGs outlines 17 clear goals, all of which are universally relevant. They have also given 169 targets, specific to the different goals. Our Government, has accepted the goals, and based the structure and focus of our nation's social investment, on the SDG goals as well.

India has made huge strides. Poverty, in India is down to 21%, according to the Government estimates. In a highly laudatory article on India recently in the New York Times, it mentioned that "A booming economy is lifting 40 million, out of poverty and is expected to have the majority of its population in the middle-class, already equal to the entire US population by 2025".

As a point in reference, let's take the year 1947, when we became an independent country. In 1947, life expectancy was 32 years. Today, it is nearly 69 years. Infant mortality, is down from 161, for every thousand births, to 40 now. Access to quality maternal health services, has more than tripled as have institutional deliveries, which now stand at over 80% according to the WHO Report. The overall death rate, which was at 25.5 per thousand, has fallen to 7 per thousand. So, we see a phenomenal improvement.

Even as the struggle for equality, for dignity and for raising the quality of life of, each and every person in 1.2 billion cohort is still on, every effort is being made to mitigate this issue. The Government, has done enormous work and continues to focus on poverty alleviation but we have to do more. Fortunately, social investment, is gaining traction. There is the eco system of investors, entrepreneurs and enablers, all of whom are significantly engaged, in social impact initiatives. India, is in the midst, of a historic transformation. There is the promise, of the end to poverty by 2022. A decent roof, over every individual's head, and a life of dignity, through sustainable livelihood.

Pursuing the SDGs, I strongly believe is, one of the ways to fast forward inclusive growth, and our social progress. In this context, I am very pleased to share with you, that in our CSR engagement, we are totally in sync with the first 8 goals. The remaining 9 goals pertain to sustainability, responsible industrialization and geopolitical issues. On sustainable development, climate change, ecosystems, among others, our Group is in line with them".

> Rajashree Birla Chairperson Aditya Birla Centre for Community Initiatives and Rural Development

On Track With SDGs

Our community engagement in our five focus areas viz. education, healthcare, sustainable livelihood, infrastructure development and social reform, have been linked with the key nine **SDGs**. A number of SDGs flow into each other and hence have been clubbed. For instance, SDG-1, which is to end poverty is an overarching goal that connects to all the other goals. Collectively our programmes aim at this very objective.

We are spread across 16 States, spanning 502 villages, reaching out to 14 lakh people. Over decades of unrelentingly battling with poverty, in collaboration with the District Authorities and leveraging Government Schemes, collectively we have been able to lift the burden of poverty from the shoulders of nearly 80% of the people. With Government initiatives, in full throttle, it should seem possible, to cut the poverty levels even further in the ensuing years.



The **second SDG**, is to end hunger, achieve food security, and improved nutrition and promote sustainable agriculture. Hunger issues are inextricably linked with poverty alleviation where water and agriculture play a major part. In the villages where we work, the malnutrition rate is minimal, in the range of approximately 4% to 5%. We have set for ourselves the target to lower it to 1% to 2% in the next 2-3 years, through our projects and taking Government Schemes forward as catalysts.

Water positivity, within the fence and beyond, is one of the most important tasks before us. It includes water conservation, and water harvesting structures. Water is the lifeline for agriculture. The farm based interventions, farmer training programmes, farmer producer groups, improved agriculture techniques, and animal husbandry management, take us close to the goal of sustainable agriculture.

Our farmer meetings aimed at knowledge sharing on farm related activities, boosting agriculture and horticulture and training programmes that profess the best-in-class agricultural practices and mechanism, have touched the lives of over 25,000 farmers.

Furthermore, farmers are taken to the Krishi Vigyan Kendras largely in Tamil Nadu and Chhattisgarh to attune them to the latest cropping patterns, which they can apply to their field. Small farmers are helped through exposure to demonstration plots in waste lands where the farming inputs are minimal.

We maintain 121 biogas plants at Jafrabad and Kovaya (Gujarat) and Khor (Madhya Pradesh) and sponsor plantations alongside roads, wastelands and farm boundaries in support of the green movement.

This year 50,000 animals were immunised in veterinary camps and a large number were artificially inseminated for better breed. This has raised the milk output and consequently there has been a surge in the income of the farmers. BAIF and the JK Trust have been our project partners in the cattle breeding project. Over 15,000 cattle owners have been the beneficiaries. Additionally, our fodder support programme in collaboration with the Panchayat in the drought prone areas of Sewagram (Gujarat), caters to the entire populace in 14 villages.

The **third SDG**, pertains to ensuring healthy lives and promoting well-being for all, at all ages. Here what we do is indeed impressive. Nearly 4 lakh people across our Units, have been the beneficiaries of our projects.

In over 261 rural medical and awareness camps and 56 specialty camps, 160,000 people were examined. Health check-ups were conducted for ailments such as malaria, diarrhea, diabetes, hepatitis, arthritis, skin diseases, gynecological disorders and cardiac related issues. Our rural mobile medical van services complemented these efforts.

One of the major concern issues is that even where we are working, more than 70% of women including adolescent girls are anemic. In the near future, our aim is to bring it down to less than 20%, with the support of the District Authorities.

Splendid patient care is accorded at your Company's 8 hospitals located at Khor; Shambhupura and Kharia Khangar (Rajasthan); Kovaya, Jafrabad and Sewagram; Rawan (Chhattisgarh) and Malkhed (Karnataka). More than 70,093 patients were treated. We would also like to mention that our medical teams at Hirmi (Chhattisgarh), Kovaya and Jafrabad have gone in for alternate therapies, such as homeopathy, ayurveda and yoga. Over 3,130 patients recoursed to these therapies.

At mega eye camps, we treated 11,092 people, performed 3,271 intraocular operations and distributed 4,122 spectacles.

Dental and health check-up camps are carried out regularly in schools at our Units. These included Kharia Khangar, Awarpur (Maharashtra), Tadipatri (Andhra Pradesh), Malkhed, Khor (Madhya Pradesh), Kovaya, Reddipalayam (Tamil Nadu), Dankuni (West Bengal),





Shahjahanpur (Uttar Pradesh) and Hirmi. Our teams examined 5,192 students on their dental hygiene and treatment. At the same time, they underwent eye checkups as well.

In collaboration with the District Health Department, our mother and child healthcare project served 12,107 women (antenatal, post-natal care, mass immunisation, nutrition and escort services for institutional delivery). Over 122,204 children were immunised against polio, BCG, DPT and Hepatitis-B across your Company's Units.

Our focused programme on adolescent health care covered, 2,685 girls at the Government's Girls High Schools and Kasturba Gandhi Balika Vidyalayas.

Our intensive motivational drive towards responsible family raising led to 1,247 villagers opting for planned families across 13 locations.

At blood donation camps, we garnered 1,776 donors in Ginigera (Karnataka), Jafrabad, Kovaya, Khor, Hirmi, Kharia Khangar and Reddipalayam. Several of your Company colleagues were among the donors.

SDG-4 Education

Inclusive and equitable quality education, and in the larger context, promoting lifelong learning opportunities, for all, is the pivot of the **fourth SDG**. HG Wells, the renowned, (early 20th Century) historian in his voluminous work "The Outline of History", wrote "Human history becomes more and more, a race between education and catastrophe".

Our proactive initiatives to foster education in the villages have yielded encouraging results. We would like to particularly mention our enrolment campaign

titled "Shala Praveshotsav". This was popularised in Bela and Sidhi (Madhya Pradesh), Dalla (Uttar Pradesh), Arakkonam, Jafrabad, Khor, Shambhupura and Kharia Khangar. The campaign was successful. It not only got students in schools but also stemmed the dropout rate. Under its aegis we also distributed education material including notebooks, school bags and uniforms to over 40,200 children. We leveraged the Sarva Shiksha Abhiyan. We align very well with the Kasturba Balika Vidyalayas at Malkhed, Reddipalayam, Kharia Khangar, Jafrabad, Kovaya and Tadipatri encouraging girls to pursue education. Through the talent search programmes, we recognised 1,274 bright students, giving them scholarships.

Over 3,866 students from the hinterland attended the 6-month computer literacy programmes conducted by us.

We would like to make a particular mention of specialized coaching classes across 13 of our plants, covering 35,612 high school students. They shone at the Board exams. Likewise, tutoring Grade-V students for the Navodaya competitive exams has been a very fulfilling project. Digitization at schools in tandem with the Government was yet another exciting project that energized school children.

In collaboration with Government of Rajasthan in Kharia Khangar technology enabled education: 'Utkarsh' viz. the smart class computer project, enthuses 22,745 children.

Facilities such as transport and other support processes – better infrastructure, sanitation and safe drinking water benefits yet another 50,345 children.

SDG-5

Women empowerment and gender equality, is the focus of the **fifth SDG**. We already have 840 self-help groups





comprising of 8,000 women. We are working to broaden the base, and provide the last mile linkage. Over the last couple of years, we have been very successful in getting five of our Units, have the uniforms tailored by our rural poor trained in tailoring and self-help groups. Andhra Pradesh Cement Works, Rajashree Cement Works, Rawan Cement Works, Hirmi Cement Works and Reddipalayam Cement Works, have taken this forward.

Over time we will have all of the other cement Units follow suit. This entails that uniforms at the plant at all levels will be tailored by SHGs or women driven tailoring units.

It might interest you to read that we have conceptualized a unique program, specifically for women in Maharashtra's Chandrapur district. We encourage women to move out of the confines of their homes and engage in indigenous sports of Indian origin. Many women have welcomed this initiative, which besides their talent also celebrates the states' cultural heritage. As women play games in the open in a competitive spirit, they feel a different kind of empowerment and their self-esteem increases phenomenally. At the special festival titled "Ulhas Ustav", the women teams play against each other, cheered by their families and the District Officials along with our teams. Their joy and camaraderie is perceptible, as they shatter the myth that women don't wear pants in the villages. Inspired by the women of Chandrapur through our Awarpur Cement Works, the programme is now replicated at Units in Madhya Pradesh and Karnataka. Of recent origin it has already garnered participation from 2.032 women.

The **sixth, seventh and eighth SDGs**, can be bunched together, as they are interlinked. These SDGs call for, water and sanitation, reliable, sustainable and modern energy and decent work and economic growth.

Towards providing accessibility to safe drinking water, we have installed 23 Reverse Osmosis plants at Tadipatri, Awarpur, Kotputli and Kharia Khangar, which serve 26,000 villagers.

Pipelines, bore wells provide access to water, benefiting 82,000 villagers at Khor, Shambhupura, Bela, Hirmi, Rawan, Sewagram, Malkhed, and Baga (Himachal Pradesh).

Additionally, 442 individual toilets and sanitation facilities were set-up at schools at various locations. In the villages that we operate in, 38 villages have been declared ODF.

Imparting vocational training, skills training, coupled with our farm based programmes and SHGs, meet with these goals. The three ITIs, at Rajashree Cement Works, Sidhi Cement Works, Dalla Cement Works and, the Birla White applicators programme, are splendid examples. Collectively they touch the lives of nearly 100,000 people.

Watershed management project beyond the fence

Our multidisciplinary teams at Kovaya, Jafrabad and Sewagram have helped survey, design and create water harvesting structures. These cater to a 6,500 population in the coastal districts of Amreli and Bhuj (Gujarat). These structures are designed to support water recharge in wells, drinking water for cattle and other animals, reduce salt ingress through ground water recharge.

At Rajashree Cement Works, Karnataka, we have collaborated with NABARD (National Bank for Agriculture and Rural Development). We have signed an MoU (Memorandum of Understanding) for the execution of a watershed project in Udgi Gram Panchayat, Sedam Taluka. The Udgi Watershed Project will cover an area of 1,149 hectare, encompassing five villages under the





Udgi Gram Panchayat. The Mysore Resettlement and Development Agency (MYRADA), is implementing the project, working closely with us.

Andhra Pradesh Cement Works (APCW) to work for watershed project

Likewise, Andhra Pradesh Cement Works, at Anantapuramu district, has signed an MoU in association with International Crops Research Institute for the Semi-Arid Tropics (ICRISAT). ICRISAT has been assigned to execute the watershed project in Petnikota and Ayyavaripalli villages of Kolimigundla and Tadipatri Taluks. It covers an area of 1,750 hectares. The expected outcome is increased water availability, improved agricultural productivity and ensured efficient and sustainable water usage. It will have a very salutary impact on rural livelihoods.

SDG-9 Build resilient infrastructure

Towards better infrastructure, we are engaged in the connecting / repairing of roads, community halls

and assets, rest places, installation of solar lights, construction of water tanks and installation of piped water supply. These activities have aided 823,461 people.

Finally, on model villages

Of the 502 villages that we work in, we have zeroed in on 100 villages for a transformative process that raises them to become model villages. So far in a 7-year timeframe, we have been able to morph 38 villages into model villages. We are proud to report that many of these villages have been recognised as model villages by the assessments carried out by Government bodies. In fact, the Bibee village in Chandrapur district has been selected as one of the five most smart villages in Maharashtra from among 3,000 villages evaluated on 30 major criteria.

Our CSR spends

For FY19, our CSR spend was ₹ 749.6 million (over 2% of the average net profit of your Company for the last 3 financial years) vis-à-vis ₹ 607.1 million in the preceding year. In addition, we mobilised over ₹ 540 million through Government Schemes.

In sum

With all of us working so wholeheartedly, and the Government also fully committed, to inclusive growth, transparency and good governance, we can hope for a holistic transformation of our country. Very soon, in the next 5 years, India will be an even more resplendent nation. By then the word poverty will be struck off the lexicon and no mention of it will be made in relation to India.

Our Board of Directors, our Management and our colleagues across your Company are committed to inclusive growth.

SUSTAINABILITY AND BUSINESS RESPONSIBILITY REPORT



Building Sustainable Businesses at the Aditya Birla Group:

At the Aditya Birla Group, we endeavour to become the leading Indian conglomerate for sustainable business practices across our global operations. We define a "Sustainable Business" as one that can continue to survive and thrive within the growing needs and tightening legal and resource constraints of a "Sustainable World". We believe that this means that as we go forward towards the constrained operating environments of 2030 and 2050 that for a continued "Sustainable World" it can increasingly only contain "Sustainable Businesses".

To achieve our Group vision, we are innovating away from the traditional sustainability models to one consistent with our vision to build sustainable businesses capable of operating in the next three decades. It is in our own interests to mitigate our own impact in every way we can as this is a direct assistance to creating a sustainable planet. It also prepares us for further mitigation and the need to adapt to a world that is a full two degrees or even three or four hotter than today. We began our quest with the question, "If everyone and every business followed the law as written today, is the planet sustainable?" We quickly concluded that around the year 2050, when the Earth's population reaches an estimated 9 billion, climate change, water scarcity, pollution, biodiversity loss and an overload of waste, if left unchecked, would set the planet on a possibly irreversible unsustainable course. It is therefore intuitive that leaders must find ways to transform industries such that international bodies can codify and governments can legislate over time to reduce the damage and it is imperative that the Aditya Birla Group remains ahead of the curve.

The first step of our programme to build sustainable businesses is focused on increasing the capability of our business management systems. Under this programme called "Responsible Stewardship" we try to move from merely complying with current legal standards to conforming to the international standards set by the global bodies of the International Finance Corporation (IFC), the Organisation for Economic Cooperation and

Development (OECD), the International Standards Organisation (ISO), Occupational Health and Safety Advisory Services (OHSAS), the Global Reporting Initiative (GRI), the Forestry Stewardship Council and others. To support our businesses in this endeavour, we have created the Aditya Birla Group's Sustainable Business Framework of Policies, Technical Standards, and Guidance Notes to give our leaders, managers, employees and contract employees the chance to train, learn, understand, and apply improvement techniques to help our businesses reach higher standards of performance. Our Group Sustainable Business Framework is currently certified to 14 international standards (http://sustainability. <u>adityabirla.com/</u>) So far, we have had much success with respect to reductions in accidents, energy use, water use, and have implemented our first Biodiversity plans. Our programme to achieve the World Business Council for Sustainable Development's Water and Sanitation and Hygiene pledge (WASH) to ensure that we provide safe drinking water, sanitation and hygiene in all our operations has resulted in our building over 600 new bathrooms, many for women and differently abled people. Each of these achievements helps reduce and mitigate our impact on the planet and are imperative to building the sustainable business platform for our future.

If we are to create fully sustainable business models and systems for the future then "Responsible Stewardship" by itself is not enough. We need other components to help us with a greater transformation. We need to understand the global mega-trends and their effect on us; geographically, physically, technologically and how the legal system (including regulations and tax) will need to change in order to motivate business to create a sustainable world. Our performance will need to be improved further to meet the changes needed to mitigate and adapt to these External Factors. By talking to our Strategic Stakeholders knowledgeable in these issues, we can scan the horizon to better understand their likely risk to our business. With this information, we enhance our business models, strategies and risk profiles in order to "Future Proof" them and our value chains in the medium to long term. Since only "Sustainable" business can exist in a Sustainable World then a Sustainable Value Chain can also only contain these businesses and so it becomes imperative to map our value chains to look for vulnerabilities. Our goal is to create not only Sustainable Businesses but also Sustainable Value Chains of which we can be a key member. We are helping our leaders to understand which external changes might heavily influence our value chains and business models in the future and what might be expected of our products and brands. For example, the world will need businesses that are able to mitigate and adapt to climate change, with robust and sustainable supply chains that are also impervious to all external forces that will inevitably begin to affect us in the future. To build sustainable businesses will take time, particularly when we consider some of our very complex value chains but by pushing to be a leader today, we are giving our businesses the best possible chance of achieving longterm success not only for ourselves but also for our value chains and hence for our planet.

BUSINESS RESPONSIBILITY REPORT

Section A : General Information about the Company

		. ,							
1.	Corporate Identity Number (CIN) of the Company	L26940MH2000PLC128420							
2.	Name of the Company	UltraTech Cement Limited							
3.	Registered address		B Wing, Ahura Centre, 2 nd Floor, Mahakali Caves Road, Andheri (East), Mumbai 400 093						
4.	Website	www.ultratechcer	ment.com						
5.	E-mail id	brr.utcl@adityabir	la.com						
6.	Financial Year reported	1 st April, 2018 to 3	81 st March, 2019						
7.	Sector(s) that the Company is engaged	Group	Class	Sub Class	Description				
	in (industrial activity code-wise)	239	2394	23941 23942	Manufacture of cement				
8.	List three key products/services that the Company manufactures/provides (as in balance sheet)	(i) Ordinary Portland and Portland Pozzolana Cement(ii) Ready-Mix Concrete(iii) White Cement and Wall Care Putty							
9.	Total number of locations where business activity is undertaken by the Company	 i. Number of International Locations (Provide details of major 5): United Arab Emirates Sri Lanka Bahrain Bangladesh ii. Number of National Locations: 20 Integrated Cement Units; 21 Grinding Units; 1 White Cement Unit; 2 Wall Care Putty; 6 Bulk Terminals; over 100 Ready Mix Concrete Units, Registered Office and Zonal Marketing Offices 							
10.	Markets served by the Company	Local	State	National	International				

Section B: Financial Details of the Company

1.	Paid-up Capital (INR)	₹ 275 crores
2.	Total Turnover (INR)	₹ 35,104.76 crores
3.	Total Profits after taxes (INR)	₹ 2,455.72 crores
4.	Total Spending on Corporate Social Responsibility (CSR) as percentage of profit after tax (%)	The Company has spent ₹74.96 crores during financial year 2018-19 which amounts to over 2% of the average profit after taxes in the previous three financial years.
5.	List of activities in which expenditure in 4 above has been incurred	 a. Education b. Health Care c. Women empowerment d. Sustainable Livelihood e. Infrastructure Development f. Social Welfare

Section C: Other Details

1. Does the Company have any Subsidiary Company/ Companies?

Yes, the Company has 9 (nine) subsidiaries - 5 (five) domestic and 4 (four) foreign.

2. Do the Subsidiary Company/Companies participate in the BR Initiatives of the parent Company? If yes, then indicate the number of such subsidiary Company(s):

The Business Responsibility initiatives of the parent Company apply to its subsidiaries.

3. Do any other entity/entities (e.g. suppliers, distributors etc.) that the Company does business with, participate in the BR initiatives of the Company? If yes, then indicate the percentage of such entity/entities? [Less than 30%, 30-60%, More than 60%]:

Other entities viz. suppliers, distributors etc with whom the Company does business, do not participate in the Business Responsibility initiatives of the Company.

Section D: BR Information

1. Details of Director/Directors responsible for BR

a) Details of the Director/Director responsible for implementation of the BR policy/policies

DIN Number	00017572
Name	Mr. K. K. Maheshwari
Designation	Managing Director

b) Details of the BR head

Sr.	Particulars	Details
No.		
1.	DIN Number (if applicable)	01743559
2.	Name	Mr. K. C. Jhanwar
3.	Designation	Whole-time Director (designated as Deputy Managing Director and Chief Manufacturing Officer)
4.	Telephone number	022 66917800
5.	e-mail id	<u>brr.utcl@adityabirla.com</u>

2. Principle-wise (as per NVGs) BR Policy/policies (Reply in Y/N)

The 9 principles are:

P1	Businesses should conduct and govern themselves with Ethics, Transparency and Accountability
P2	Businesses should provide goods and services that are safe and contribute to sustainability throughout their life cycle.
P3	Businesses should promote the wellbeing of all employees.
P4	Businesses should respect the interests of and be responsive towards all stakeholders, especially those who are disadvantaged, vulnerable and marginalised.
P5	Businesses should respect and promote human rights.
P6	Businesses should respect, protect and make efforts to restore the environment.
P7	Businesses, when engaged in influencing public and regulatory policy, should do so in a responsible manner.
P8	Businesses should support inclusive growth and equitable development.
P9	Businesses should engage with and provide value to their customers and consumers in a responsible manner.

(a) Details of compliance:

Sr.	Questions	P1	P2	P3	P4	P5	P6	P7	P8	P9
No.										
1.	Do you have a policy / policies for	Y	Y	Y	Y	Y	Y	Y	Y	Y
2.	Has the policy being formulated in consultation with the relevant stakeholders?	Y	Y	Y	Y	Y	Y	Y	Y	Y
3.	Does the policy conform to any national / international standards? If yes, specify?					—				
4.	Has the policy being approved by the Board? If yes, has it been signed by MD/ Owner / CEO/ appropriate Board Director?	Y	Y	Y	Y	Y	Y	Y	Y	Y
ō.	Does the Company have a specified committee of the Board / Director / Official to oversee the implementation of the policy?	Y	Y	Y	Y	Y	Y	Y	Y	Y
ó.	Indicate the link for the policy to be viewed online?	view re	stricted	to emp	loyees					
7.	Has the policy been formally communicated to all relevant internal and external stakeholders?	of the (The policies have been communicated to key internal stakeholders of the Company. The communication is an on-going process to cove all stakeholders.							
3.	Does the Company have in-house structure to implement the policy / policies.	Y	Y	Y	Y	Y	Y	Y	Y	Y
).	Does the Company have a grievance redressal mechanism related to the policy/policies to address stakeholders' grievances related to the policy/policies ?	Y	Y	Y	Y	Y	Y	Y	Y	Y
0.	Has the Company carried out independent audit / evaluation of the working of this policy by an internal or external agency ?	Standa	ird and o	covers p	olicies r	tainabil mention rtifying a	ed here			5

(b) If answer to Sr. No.1 against any principle, is 'No', please explain why: (Tick up to 2 options)

S.No.	Questions	P 1	P2	P3	P4	P5	P6	P7	P8	P9
1.	The Company has not understood the Principles									
2.	The Company is not at a stage where it finds itself in a position to formulate and implement the policies on specified principles									
3.	The Company does not have financial or manpower resources available for the task	Not Applicable								
4.	It is planned to be done within next 6 months	-								
5.	It is planned to be done within the next 1 year	-								
6.	Any other reason (please specify)									

UltraTech Cement Limited 88 | Annual Report 2018-19

- 3. Governance related to BR
 - Indicate the frequency with which the Board of Directors, Committee of the Board or CEO to assess the BR performance of the Company. Within 3 months, 3-6 months, Annually, More than 1 year

The Business Responsibility performance of the Company is assessed periodically by the management.

(b) Does the Company publish a BR or a Sustainability Report? What is the hyperlink for viewing this report? How frequently it is published?

The Company publishes its Sustainability Report annually. The Report is compliant with the GRI Standard. The Report is assured by an independent certifying agency and will be available on the website of the Company – <u>www.ultratechcement.com</u>.

Section E: Principle-wise performance

Principle 1 – Businesses should conduct and govern themselves with Ethics, Transparency and Accountability

1. Does the policy relating to ethics, bribery and corruption cover only the Company? Yes/ No. Does it extend to the Group/Joint Ventures/ Suppliers/ Contractors/NGOs /Others?

The Company's governance structure guides the organisation keeping in mind the core values of Integrity, Commitment, Passion, Seamlessness and Speed. The Corporate Principles and Code of Conduct cover the Company and its subsidiaries and is applicable to all the employees of the Company and its subsidiaries.

2. How many stakeholder complaints have been received in the past financial year and what percentage was satisfactorily resolved by the management? If so, provide details thereof, in about 50 words or so.

No complaints were received during the year.

Principle 2 – Businesses should provide goods and services that are safe and contribute to sustainability throughout their life cycle.

1. List up to 3 of your products or services whose design has incorporated social or environmental concerns, risks and/or opportunities.

The Company is strategically focusing on development of products and services that help customers build sustainable structures which are more durable, more resource-efficient, more cost-effective and more conducive to human lifestyle. We manufacture a range of products that cater to construction needs from foundation to finish. These include Ordinary Portland Cement (OPC), Portland Composite Cement (PCC), Portland Pozzolana Cement (PPC), White Cement and White Cement based Products, Ready Mix Concrete including Specialty Concrete, building products like AAC blocks and jointing mortars and a host of others in Retail Formats. We are continuously striving for developing products which are greener in nature and less resource intensive.

For manufacturing blended cements (PPC, PCC and PSC), we use waste materials such as fly ash and slag that helps in the substitution of natural resource such as limestone. These cements are also less carbon and energy intensive.

Our Building Products Division (BPD) also manufactures number of products which are smarter in nature and help in saving natural resources. Some of these are listed below:

- Super Stucco (a self-curing- no water curing plaster).
- Power Grout (a self-curing Industrial grout for anchoring / grouting applications).
- Seal & Dry water proofing systems which helps in water conservations (arresting leakages) in water storage tanks, canals, thus preserving water. The water proofing system is also developed with "Food grade" certification so that the water stored is fit for potable usage.
- Repair mortars and concrete in the name of Basekrete and Microkrete are self- curing (no water curing required) variants, which are used in repair of buildings.
- C'retePro, a liquid system for mortar and concrete modifier, which reduces the water intake into the cement mixes used for preparing mortars, plasters and concrete (10-15 % water reduction possible).

In addition to the above, other sustainable products such as Xtralite (AAC blocks) and Readiplast are also catering to our customers.

Some of our BPD products are also listed in the Indian Green Building Council Directory of green

products under the category of energy efficiency and low emitting materials. White Cement, Wall Care Putty, Textura & Level Plast have been recognised by Indian Green Building Council (IGBC) for use in Green Building.

We are focusing on different options to reduce our carbon footprint and other emissions such as replacing traditional fuels with alternative fuels, improving energy efficiency of our products, using clinker additives, implementing waste heat recovery systems wherever possible. This will eventually reflect in lower carbon footprint of our products (OPC, PPC, PCC etc).

The Company has also taken initiatives for educating its stakeholders on the sustainable aspects of its products. The Technical Services Department educates the users of cement like masons and the Individual House Builder (IHB) on using cement optimally and reducing wastage. The Company also informs government agencies about the advantages of using cement for mass housing and roads and the benefits of using blended cement. Several seminars have been conducted on concrete roads and white toping to impress on the environmental benefits of switching from bituminous roads.

- 2. For each such product, provide the following details in respect of resource use (energy, water, raw material etc.) per unit of product (optional):
 - i. Reduction during sourcing/production/ distribution achieved since the previous year throughout the value chain?

The Company consumes alternate materials like flyash, chemical gypsum, slag etc which help in conserving natural raw materials used for the cement production. Alternative fuels are also used for thermal energy generation which help in the substitution of fossil fuels and allow better management of industrial waste. Recycling water, rainwater harvesting and recharging of ground water are standard operating procedures at all our manufacturing sites.

ii. Reduction during usage by consumers (energy, water) has been achieved since the previous year?

Cement as a product is used for variety of purposes and by diverse consumers. Hence it is not feasible to measure the usage (energy, water) by consumers. Does the Company have procedures in place for sustainable sourcing (including transportation)? If yes, what percentage of your inputs was sourced sustainably? Also, provide details thereof, in about 50 words or so.

Procurement practices and selection criteria by the Company are focused on protection of environment, societal interest and cost effective procurement seeking resources efficiency, improving the quality of products and services and ultimately optimising the cost.

The criteria for procurement of equipment are based upon resource efficiency, mainly comprising of but not limited to energy efficiency, fuel efficiency, emission control etc. The impact of the product / services being procured is considered over its whole life cycle i.e. from cradle to grave, including giving due weightage to the disposal aspect also, e.g. E-waste/ hazardous waste is disposed of in an environmental friendly manner and no compromise, what so ever, is made on the same. As regard social aspect, the emphasis is made on ethical issues at the time of vendor evaluation stage itself. The vendor registration form of the Company requires its potential vendors to specify their commitment on the following social aspects:

- 1. Child Labour
- 2. Forced and Compulsory Labour
- 3. Health and Society
- 4. Working Hours
- 5. Statutory compliances

The Company believes that sustainability in logistics may be achieved by using less polluting and less fuel consuming transport options or selecting vendors who are close to the manufacturing locations. We import fuel in bulk size vessels with full cost advantage of freight. This consumes lesser fuel as compared to smaller size shipment in terms of per ton of material shipped. The Company also maps the Polypropylene (PP) bags suppliers across the country to minimise distance between supplier plants and units across the country. We have also encouraged and empowered our PP bag suppliers to achieve 9001:2008 certification.

E-procurement has made our sourcing process more transparent and efficient. It includes a webbased supplier portal with features like Request For Quote (RFQ), submission of offers by the suppliers, generation of comparative charts and the release of orders. The module is integrated with our SAP system. A reverse auction process of real time competitive bidding for buying and transportation of material, adds to the efficacy of the process. E-procurement has resulted in more effective communication with our vendors and enabled significant reduction in paper work as well as travel hours.

4. Has the Company taken any steps to procure goods and services from local and small producers, including communities surrounding their place of work?

If yes, what steps have been taken to improve their capacity and capability of local and small vendors?

The Company has consistently increased the breadth of vendors across goods and services through vendor base enhancement. The objective is to focus on indigenous suppliers, mutual collaboration and partnership for long term growth.

The Company has always given preference to local vendors when it comes to sourcing materials. In case of PP packing bags vendors, we have optimised the vendors located near to our cement plants, based on their capability and capacity. Sourcing of PP bag from vendors located close to the plants has resulted in lower fuel consumption.

The Company also believes in long term partnership with the vendors by having rate contracts with them and providing periodical feedback on their performances in terms of quality, delivery, services, environmental health and safety etc, which helps the vendors to improve their performance by taking corrective actions on the parameters where they are found lacking. Transparency and fair approach are maintained while dealing with the vendors during the entire procurement cycle. The Company uses information technology efficiently for reducing the procurement cycle time and has launched a vendor portal which not only reduces the cycle time but also empowers vendors to make use of its useful features like knowing the approval status of their material, payment status, posting advance shipping notification etc. It also helps in reduction of paper usage as most of the activities / documentation are done in electronic format. The Company has a zero tolerance policy for safety compromise and business is done only with those vendors who are approved on stringent safety parameters.

5. Does the Company have a mechanism to recycle products and waste? If yes what is the percentage

of recycling of products and waste (separately as <5%, 5-10%, >10%). Also, provide details thereof, in about 50 words or so.

The cement manufacturing process as such does not involve production of any by products or waste. However, the flyash generated from the Company's captive power plants are utilised in blended cement. The Company also uses alternative materials such as flyash, chemical gypsum, slag etc that are waste materials generated from other industries to substitute the raw material required for cement production.

Principle 3 – Businesses should promote the wellbeing of all employees

- 1. Please indicate the total number of employees. 19,557
- Please indicate the total number of employees hired on temporary/contractual/casual basis.
 36,873
- 3. Please indicate the number of permanent women employees.

353

4. Please indicate the number of permanent employees with disabilities.

40

5. Do you have an employee association that is recognised by management.

Yes, we have recognised trade unions constituted in terms of the Trade Union Act at the Company's manufacturing Units.

6. What percentage of your permanent employees is members of this recognised employee association?

Around 21.13% of our permanent employees are members of the above mentioned trade unions.

7. Please indicate the number of complaints relating to child labour, forced labour, involuntary labour, sexual harassment in the last financial year and pending, as on the end of the financial year.

Sr. No.	Category	No. of complaints filed during the financial year	No. of complaints pending as at end of the financial year
1.	Child labour / forced labour / involuntary labour	NIL	NA
2.	Sexual harassment	05	NIL
3.	Discriminatory employment	NIL	NA

8. What percentage of your under mentioned employees were given safety & skill up-gradation training in the last year?

	Safety	Skill upgradation
Permanent Employees (Management)	56.66%	53.26%
Permanent Women Employees	40.79%	38.24%
Casual / Temporary / Contractual Employees	80.75%	8.69%
Employees with Disabilities	70.27%	45.94%

Principle 4 – Businesses should respect the interests of and be responsive towards all stakeholders, especially those who are disadvantaged, vulnerable and marginalised.

1. Has the Company mapped its internal and external stakeholders? Yes/No

Yes, the Company has mapped its internal as well as external stakeholders.

 Out of the above, has the Company identified the disadvantaged, vulnerable and marginalised stakeholders?

The Company has identified the disadvantaged, vulnerable and marginalised stakeholder's viz. communities around its manufacturing Units and its workers / contractual workers.

 Are there any special initiatives taken by the Company to engage with the disadvantaged, vulnerable and marginalised stakeholders. If so, provide details thereof, in about 50 words or so.

The Company's endeavor to bring in inclusive growth are channelised through the Aditya Birla Centre for Community Initiatives and Rural Development.

Several initiatives such as health care, education, infrastructure, watershed management, safe drinking water and sanitation, sustainable livelihood, self-help groups and income generation etc. are extended to the Company's contract workers and people living near to the Company's manufacturing Units.

The Company has adopted safety as a culture. It has engaged employees at all levels - whether employees, contractors, suppliers or the community and has taken a structured approach, through leadership involvement, in order to bring about a culture change that views safety as non-negotiable. Principle 5 – Businesses should respect and promote human rights.

1. Does the policy of the Company on human rights cover only the Company or extend to the Group/Joint Ventures/Suppliers/Contractors/NGOs/Others?

The Company has a Human Rights Policy which is also applicable to its subsidiaries.

2. How many stakeholder complaints have been received in the past financial year and what percent was satisfactorily resolved by the management?

No complaints were received during the last financial year.

Principle 6 – Businesses should respect, protect and make efforts to restore the environment.

1. Does the policy related to Principle 6 cover only the Company or extends to the Group/Joint Ventures/ Suppliers/Contractors/NGOs/others.

The Company's policy on Safety, Health and Environment extends to its subsidiaries as well.

2. Does the Company have strategies/ initiatives to address global environmental issues such as climate change, global warming, etc? Y/N. If yes, please give hyperlink for webpage etc.

The Company has taken long-term target to reduce CO₂ emission intensity by 25% from 2005-06 levels by 2021. To achieve this it has developed a roadmap focusing on key areas such as further reducing specific energy consumption (We are amongst the best in the industry in terms of specific thermal energy consumption), increasing the flyash utilisation rate, increase thermal substitution rate, increase our share of power from renewable energy sources and from WHRS system. Currently our installed WHRS capacity stands at around 85 MW which is expected to increase to 131 MW by FY21. The Company has committed to EP100 to double the energy productivity by 2035 from 2009-10 levels. We have also been certified to be 2.18 times water positive by an external agency.

Please refer our sustainability reports for more details at: <u>https://www.ultratechcement.com/</u> sustainability

3. Does the Company identify and assess potential environmental risks? Y/N

The Company follows a structured risk management approach which encompasses identifying potential

risks, assessing their impact, mitigating them by taking timely action and continuous monitoring. The Company uses various tools such as Aqueduct/ India Water Tool, Integrated Biodiversity Assessment Tool (IBAT) to assess the potential water and biodiversity risks arising out of its operations and takes necessary steps to mitigate the same. The Company will also be using the recently launched GeoSust Tool developed by the Aditya Birla Group Sustainability Cell to identify climate change related risks for its operations.

4. Does the Company have any project related to Clean Development Mechanism? If so, provide details thereof, in about 50 words or so. Also, if Yes, whether any environmental compliance report is filed?

Yes, the Company has two registered projects under Clean Development Mechanism (CDM).

- use of alternative fuels at Reddipalayam Cement Works, Tamil Nadu.
- Waste Heat Recovery [WHR] based power generation at Andhra Pradesh Cement Works

 Tadipatri, Andhra Pradesh. Five others WHR projects are registered.
- 5. Has the Company undertaken any other initiatives on – clean technology, energy efficiency, renewable energy, etc. Y/N. If yes, please give hyperlink for web page etc.

The Company continually strives to play a key role in finding effective and responsible ways to preserve the environment. The Company is a founding member of Global Cement & Concrete Association (GCCA) and will play a key role in defining the sustainable construction landscape. It has a thermal substitution rate of ~3.3% which is achieved by using alternate waste materials. The Company has an installed capacity of about 85 MW of waste heat recovery system which is expected to increase to 131 MW by FY21. It has tied up 62 MW of effective renewable energy from solar and wind mills. The Company has the lowest specific thermal energy consumption of around 708 kcal/ kg of clinker when compared to global and national numbers. This has been possible through a myriad of energy conserving measures implemented at various units. The Company is continuously striving to increase its renewable energy share.

6. Are the emissions/waste generated by the Company within the permissible limits given by CPCB/SPCB for the financial year being reported?

Yes, the emissions / waste generated by the Company are within the permissible limits given by Central Pollution Control Board / State Pollution Control Boards.

7. Number of show cause/ legal notices received from CPCB/SPCB which are pending (i.e. not resolved to satisfaction) as on end of Financial Year.

No such cases are pending at the end of the financial year.

Principle 7 – Businesses, when engaged in influencing public and regulatory policy, should do so in a responsible manner

- 1. Is your Company a member of any trade and chamber or association? If Yes, Name only those major ones that your business deals with:
 - a. Global Cement & Concrete Association (GCCA).
 - b. Confederation of Indian Industry (CII).
 - c. Federation of Indian Chambers of Commerce and Industry (FICCI).
- 2. Have you advocated/lobbied through above associations for the advancement or improvement of public good? Yes/No; if yes specify the broad areas (drop box: Governance and Administration, Economic Reforms, Inclusive Development Policies, Energy security, Water, Food Security, Sustainable Business Principles, Others)

The Company continuously advocates the use of ecofriendly mining practices, use of alternative fuels, energy conservation and construction of concrete roads.

Principle 8 – Businesses should support inclusive growth and equitable development

1. Does the Company have specified programmes / initiatives / projects in pursuit of the policy related to Principle 8? If yes details thereof.

The Company has specified programs in pursuit of its policy on inclusive growth and equitable development. These cover education, basic healthcare, women empowerment, sustainable livelihood, infrastructure and social reform. 2. Are the programmes / projects undertaken through in-house team / own foundation /external NGO / government structures/any other organisation?

The Company's social projects are carried on under the aegis of the Aditya Birla Centre for Community Initiatives and Rural Development. Collaborative partnerships are formed with the government, district authorities, village panchayats, NGOs and like-minded stakeholders. The Company also engages with CII, FICCI in its social activities. It also collaborates with District Authorities, Village Panchayats, NGOs and likeminded stakeholders for its CSR initiatives.

3. Have you done any impact assessment of your initiative?

To measure the impact of the work done, a social satisfaction survey / audit is carried out by an external agency.

4. What is your Company's direct contribution to community development projects- Amount in INR and the details of the projects undertaken.

The Company has spent an amount of ₹ 74.96 crores on its CSR activities during 2018-19 on education, women empowerment, sustainable livelihood, infrastructure development etc.

5. Have you taken steps to ensure that this community development initiative is successfully adopted by the community? Please explain in 50 words, or so.

Prior to the commencement of projects, a baseline study of the villages is carried out. The study encompasses various parameters such as health indicators, literacy levels, sustainable livelihood processes, population data, state of infrastructure, among others. From the data generated a 1-year plan and a 5-year rolling plan is developed. Projects are assessed under the agreed strategy and are monitored on a quarterly basis. Wherever necessary, midcourse corrections are carried out.

Principle 9 – Businesses should engage with and provide value to their customers and consumers in a responsible manner

1. What percentage of customer complaints/consumer cases are pending as on the end of financial year.

24 cases of customer complaints / consumer cases were pending as on the end of FY 19.

2. Does the Company display product information on the product label, over and above what is mandated as per local laws? Yes/No/N.A. /Remarks (additional information)

The Company displays only product information as mandated by Bureau of Indian Standards.

3. Is there any case filed by any stakeholder against the company regarding unfair trade practices, irresponsible advertising and/or anti-competitive behaviour during the last five years and pending as on end of financial year. If so, provide details thereof, in about 50 words or so.

The Company had filed appeals against the orders of the Competition Commission of India ("CCI") dated 31st August, 2016 and 19th January, 2017. Upon the NCLAT disallowing its appeal against the CCI order dated 31st August, 2016, the Hon'ble Supreme Court has, by its order dated 5th October, 2018, granted a stay against the NCLAT order. Consequently, the Company has deposited an amount equivalent to 10% of the penalty amount.

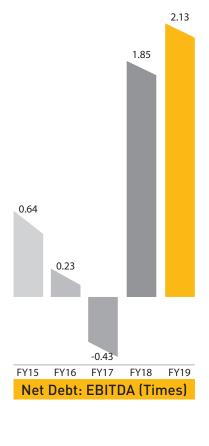
The Company, backed by a legal opinion, believes that it has a good case in both the matters and accordingly no provision has been made in the accounts.

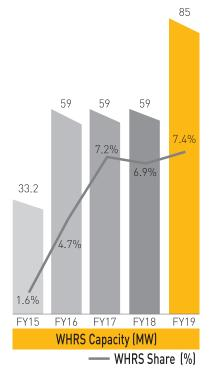
4. Did your Company carry out any consumer survey / consumer satisfaction trends?

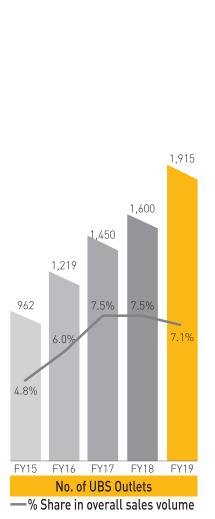
Yes, the Company carries out a Brand Health Study regularly (thrice a year) across urban and rural markets. The study is conducted by globally renowned research agency – Nielsen India Pvt. Ltd., for tracking performance of brands on various matrics, across multiple segments (consumers, influencers and channel partners).

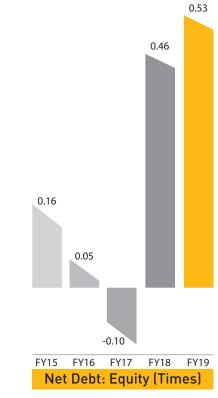
The Company also conducts a Customer Loyalty / Net Promoter Score (NPS) study once in 2 years with the Key Account (B2B) customers. The most recent NPS study was done in FY 17-18. Cedar Management Consulting Pvt. Ltd was the agency engaged for the NPS study.

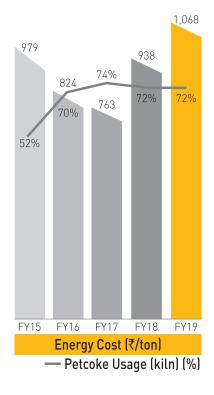
PERFORMANCE INDICATORS (STANDALONE)











STANDALONE FINANCIAL STATEMENTS

UltraTech Cement Limited 96 | Annual Report 2018-19

Independent Auditors' Report

To the Members of **UltraTech Cement Limited**

Report on the Audit of the standalone Ind AS Financial Statements

Opinion

We have audited the standalone Ind AS financial statements of UltraTech Cement Limited ('the Company'), which comprise the balance sheet as at 31 March 2019, and the statement of profit and loss (including other comprehensive income), the statement of changes in equity and the cash flow statement for the year then ended, and notes to the standalone Ind AS financial statements, including a summary of the significant accounting policies and other explanatory information (herein after referred to as 'standalone Ind AS financial statements').

In our opinion and to the best of our information and according to the explanations given to us, the aforesaid standalone Ind AS financial statements give the information required by the Companies Act, 2013 ('the Act') in the manner so required and give a true and fair view in conformity with the accounting principles generally accepted in India, of the state of affairs of the Company as at 31 March 2019, its profit (including other comprehensive income), changes in equity and its cash flows for the year ended on that date.

Basis for Opinion

We conducted our audit in accordance with the Standards on Auditing (SAs) specified under Section 143(10) of the Act. Our responsibilities under those SAs are further described in the Auditor's Responsibilities for the Audit of the standalone Ind AS financial Statements section of our report. We are independent of the Company in accordance with the Code of Ethics issued by the Institute of Chartered Accountants of India together with the ethical requirements that are relevant to our audit of the standalone Ind AS financial statements under the provisions of the Act and the Rules thereunder, and we have fulfilled our other ethical responsibilities in accordance with these requirements and the Code of Ethics. We believe that the audit evidence we have obtained is sufficient and appropriate to provide a basis for our opinion.

Emphasis of matter

We draw attention to Note 32 (b) of the standalone Ind AS financial statements, which describes the following matters:-

- (a) In terms of order dated 31 August 2016, the Competition Commission of India ('CCI') has imposed penalty of Rs.1,175.49 crore for alleged contravention of the provisions of the Competition Act, 2002 by the Company. The Company had filed an appeal against CCI Order before the Competition Appellate Tribunal ('COMPAT'). Consequent to reconstitution of Tribunals by the Government, this matter was transferred to the National Company Law Appellate Tribunal ('NCLAT'). NCLAT completed its hearing on the matter and disallowed the appeal filed by the Company against the CCI order. Aggrieved by the order of NCLAT, the Company has filed an appeal before the Honorable Supreme Court, which has granted a stay against the NCLAT order on the condition that the Company deposits 10% of the penalty amounting to Rs.117.55 crore which has been deposited. Based on a legal opinion, the Company believes that it has a good case in this matter. Considering the uncertainty relating to the outcome of this matter, no provision has been considered in the books of account. Our opinion is not modified in respect of this matter.
- (b) In terms of order dated 19 January 2017, the CCI had imposed penalty of Rs.68.30 crore pursuant to a reference filed by the Government of Haryana for alleged contravention of the provisions of the Competition Act, 2002 in August, 2012 by the Company. The Company had filed an appeal before COMPAT and received the stay order dated 10 April 2017. Consequent to reconstitution of Tribunals by the Government, this matter was transferred to the NCLAT for which hearing is pending. Based on legal opinion, the Company believes that it has a good case in this matter. Considering the uncertainty relating to the outcome of this matter, no provision has been considered in the books of account. Our opinion is not modified in respect of this matter.

Key Audit Matters

Key audit matters are those matters that, in our professional judgment, were of most significance in our audit of the standalone Ind AS financial statements of the current year. These matters were addressed in the context of our audit of the standalone Ind AS financial statements as a whole, and in forming our opinion thereon, and we do not provide a separate opinion on these matters.

Description of Key Audit Matters:

Key Audit Matters	How the matter was addressed in our audit
Revenue recognition – Discounts, incentives, rebates etc.	Our procedures included:
 Revenue is measured net of discounts, incentives, rebates etc. earned by customers on the Company's sales. Due to the Company's presence across different marketing regions within the country and the competitive business environment, the estimation of the various types of discounts, incentives and rebate schemes to be recognised based on sales made during the year is material and considered to be complex and judgmental. Therefore, there is a risk of revenue being misstated as a result of faulty estimations over discounts, incentives and rebates. Given the judgement required to estimate the amount of provisions, this is a key audit matter. 	 Assessing the appropriateness of the Company's accounting policies relating to discounts, incentives, rebates, etc by comparing with applicable accounting standards. Assessing the design and testing the implementation and operating effectiveness of Company's internal controls over the approvals, calculation, provision and disbursement of discounts, incentives and rebates. Obtaining management's calculations for discounts, incentives and rebates accruals under applicable schemes on a sample basis and comparing the accruals made with the approved schemes. Obtaining and inspecting, on a sample basis, supporting documentation for discounts, incentives and rebates recorded and disbursed during the year as well as credit notes issued after the year end date to determine whether these were recorded appropriately. Comparing the historical trend of payments and reversal of discounts, incentives and rebates to provisions made to determine the appropriateness of current year-provisions. Examining manual journals posted to discounts, rebates and incentives to identify unusual or irregular items.
Regulations - Litigations and claims	Our procedures included:
 The Company operates in various States within India, exposing it to a variety of different Central and State/Local laws, regulations and interpretations thereof. In this regulatory environment, there is an 	 Review the outstanding litigations against the Company for consistency with the previous years. Enquire and obtain explanations for movement during the year.
 inherent risk of litigations and claims. Consequently, provisions and contingent liability disclosures may arise from direct and indirect tax proceedings, legal proceedings, including regulatory and other government/department proceedings, as well as investigations by authorities and commercial claims. 	 Reading the latest correspondence between the Company and the various tax/legal authorities and review of correspondence with / legal opinions obtained by the management, from external legal advisors, where applicable, for significant matters. Discussing the status of significant litigation with the Company's in-house Legal Counsel and other

- At 31 March 2019, the Company's contingent liabilities were Rs. 4,646.73 crore (refer note 32 to the standalone Ind AS financial statements).
- Management applies significant judgement in estimating the likelihood of the future outcome in each case when considering whether, and how much, to provide or in determining the required disclosure for the potential exposure of each matter. This is due to the highly complex nature and magnitude of the legal matters involved along with the fact that resolution of tax and legal proceedings may span over multiple years, and may involve protracted negotiation or litigation.
- These estimates could change substantially over time as new facts emerge and each legal case progresses.
- Given the inherent complexity and magnitude of potential exposures across the Company and the judgement necessary to estimate the amount of provisions required or to determine required disclosures, this is a key audit matter.

senior management personnel and assessing their responses.

- On sample basis, examine the Company's legal expenses and read the minutes of the board meetings, in order to ensure all cases have been identified.
- With respect to tax matters, involving our tax specialists, and discussing with the Company's tax officers, their views and strategies on significant cases, as well as the related technical grounds relating to their conclusions based on applicable tax laws.
- Assessing the decisions and rationale for provisions held or for decisions not to record provisions or make disclosures.
- For those matters where management concluded that no provisions should be recorded, considering the adequacy and completeness of the Company's disclosures.

Other Information

The Company's management and Board of Directors are responsible for the other information. The other information comprises the information included in the Company's annual report, but does not include the financial statements and our auditors' report thereon.

Our opinion on the standalone Ind AS financial statements does not cover the other information and we do not express any form of assurance conclusion thereon.

In connection with our audit of the standalone Ind AS financial statements, our responsibility is to read the other information and, in doing so, consider whether the other information is materially inconsistent with the standalone Ind AS financial statements or our knowledge obtained in the audit or otherwise appears to be materially misstated. If, based on the work we have performed, we conclude that there is a material misstatement of this other information, we are required to report that fact. We have nothing to report in this regard.

Management's Responsibility for the Standalone Ind AS Financial Statements

The Company's management and Board of Directors are responsible for the matters stated in Section 134(5) of the Act with respect to the preparation of these standalone Ind AS financial statements that give a true and fair view of the state of affairs, profit and other comprehensive income, changes in equity and cash flows of the Company in accordance with the accounting principles generally accepted in India, including the Indian Accounting Standards (Ind AS) specified under Section 133 of the Act. This responsibility also includes maintenance of adequate accounting records in accordance with the provisions of the Act for safeguarding of the assets of the Company and for preventing and detecting frauds and other irregularities; selection and application of appropriate accounting policies; making judgments and estimates that are reasonable and prudent; and design, implementation and maintenance of adequate internal financial controls that were operating effectively for ensuring the accuracy and completeness of the accounting records, relevant to the preparation and presentation of the standalone Ind AS financial statements that give a true and fair view and are free from material misstatement, whether due to fraud or error.

In preparing the standalone Ind AS financial statements, management and Board of Directors are responsible for assessing the Company's ability to continue as a going concern, disclosing, as applicable, matters related to going concern and using the going concern basis of accounting unless management either intends to liquidate the Company or to cease operations, or has no realistic alternative but to do so.

The Board of Directors is also responsible for overseeing the Company's financial reporting process.

Auditor's Responsibilities for the Audit of the standalone Ind AS financial statements

Our objectives are to obtain reasonable assurance about whether the standalone Ind AS financial statements as a whole are free from material misstatement, whether due to fraud or error, and to issue an auditor's report that includes our opinion. Reasonable assurance is a high level of assurance, but is not a guarantee that an audit conducted in accordance with SAs will always detect a material misstatement when it exists. Misstatements can arise from fraud or error and are considered material if, individually or in the aggregate, they could reasonably be expected to influence the economic decisions of users taken on the basis of these standalone Ind AS financial statements.

As part of an audit in accordance with SAs, we exercise professional judgment and maintain professional skepticism throughout the audit. We also:

- Identify and assess the risks of material misstatement of the standalone Ind AS financial statements, whether due to fraud or error, design and perform audit procedures responsive to those risks, and obtain audit evidence that is sufficient and appropriate to provide a basis for our opinion. The risk of not detecting a material misstatement resulting from fraud is higher than for one resulting from error, as fraud may involve collusion, forgery, intentional omissions, misrepresentations, or the override of internal control.
- Obtain an understanding of internal control relevant to the audit in order to design audit procedures that are appropriate in the circumstances. Under Section 143(3)(i) of the Act, we are also responsible for expressing our opinion on whether the company has adequate internal financial controls with reference to financial statements in place and the operating effectiveness of such controls.
- Evaluate the appropriateness of accounting policies used and the reasonableness of accounting estimates and related disclosures made by management.
- Conclude on the appropriateness of management's use of the going concern basis of accounting and, based on the audit evidence obtained, whether a material uncertainty exists related to events or conditions that may cast significant doubt on the Company's ability to continue as a going concern. If we conclude that a material uncertainty exists, we are required to draw attention in our auditor's report to the related disclosures in the standalone Ind AS financial statements or, if such disclosures are inadequate, to modify our opinion. Our conclusions are based on the audit evidence obtained up to the date of our auditor's report. However, future events or conditions may cause the Company to cease to continue as a going concern.
- Evaluate the overall presentation, structure and content of the standalone Ind AS financial statements, including the disclosures, and whether the standalone Ind AS financial statements represent the underlying transactions and events in a manner that achieves fair presentation.

We communicate with those charged with governance regarding, among other matters, the planned scope and timing of the audit and significant audit findings, including any significant deficiencies in internal control that we identify during our audit.

We also provide those charged with governance with a statement that we have complied with relevant ethical requirements regarding independence, and to communicate with them all relationships and other matters that may reasonably be thought to bear on our independence, and where applicable, related safeguards.

From the matters communicated with those charged with governance, we determine those matters that were of most significance in the audit of the standalone Ind AS financial statements of the current period and are therefore the key audit matters. We describe these matters in our auditors' report unless law or regulation precludes public disclosure about the matter or when, in extremely rare circumstances, we determine that a matter should not be communicated in our report because the adverse consequences of doing so would reasonably be expected to outweigh the public interest benefits of such communication.

Report on Other Legal and Regulatory Requirements

- 1. As required by the Companies (Auditors' Report) Order, 2016 ('the Order') issued by the Central Government in terms of Section 143 (11) of the Act, we give in the 'Annexure A' a statement on the matters specified in paragraphs 3 and 4 of the Order, to the extent applicable.
 - (A) As required by Section 143(3) of the Act, we report that:
 - a) We have sought and obtained all the information and explanations which to the best of our knowledge and belief were necessary for the purposes of our audit;
 - b) In our opinion, proper books of account as required by law have been kept by the Company so far as it appears from our examination of those books;
 - c) The balance Sheet, the statement of profit and loss (including other comprehensive income), the statement of changes in equity and the cash flow statement dealt with by this report are in agreement with the books of account;
 - d) In our opinion, the aforesaid standalone Ind AS financial statements comply with the Ind AS specified under Section 133 of the Act;
 - e) On the basis of the written representations received from the directors as on 31 March 2019 taken on record by the Board of Directors, none of the directors is disqualified as on 31 March 2019 from being appointed as a director in terms of Section 164(2) of the Act; and
 - f) With respect to the adequacy of the internal financial controls with reference to financial statements of the Company and the operating effectiveness of such controls, refer to our separate Report in 'Annexure B'.
 - (B) With respect to the other matters to be included in the Auditors' Report in accordance with Rule 11 of the Companies (Audit and Auditors) Rules, 2014, in our opinion and to the best of our information and according to the explanations given to us:
 - The Company has disclosed the impact of pending litigations as at 31 March 2019 on its financial position in its standalone Ind AS financial statements - Refer Note 32 to the standalone Ind AS financial statements;
 - The Company has made provision, as required under the applicable law or accounting standards, for material foreseeable losses, if any, on long-term contracts including derivative contracts- Refer Note 47 to the standalone Ind AS financial statements;
 - iii. There has been no delay in transferring amounts, required to be transferred, to the Investor Education and Protection Fund by the Company; and
 - iv. The disclosures in the standalone Ind AS financial statements regarding holdings as well as dealings in specified bank notes during the period from 8 November 2016 to 30 December 2016 have not been made in these financial statements since they do not pertain to the financial year ended 31 March 2019.

(C) With respect to the matter to be included in the Auditors' Report under Section 197(16) of the Act, in our opinion and according to the information and explanations given to us, the remuneration paid by the Company to its directors during the current year is in accordance with the provisions of Section 197 of the Act. The remuneration paid to any director is not in excess of the limit laid down under Section 197 of the Act. The Ministry of Corporate Affairs has not prescribed other details under Section 197(16) which are required to be commented upon by us.

For **B S R & Co. LLP** Chartered Accountants Firm's Registration No: 101248W/W-100022 For **Khimji Kunverji & Co.** Chartered Accountants Firm's Registration No: 105146W

Vijay Mathur Partner Membership No: 046476

Mumbai 24 April 2019 Ketan Vikamsey Partner Membership No: 044000

> Mumbai 24 April 2019

Annexure A to the Independent Auditors' Report – 31 March 2019

(Referred to in our report of even date)

- i. (a) The Company has maintained proper records showing full particulars, including quantitative details and situation of fixed assets.
 - (b) The Company has a regular programme of physical verification of its fixed assets by which all fixed assets are verified in a phased manner over a period of three years. In our opinion, this periodicity of physical verification is reasonable having regard to the size of the Company and the nature of its assets. Pursuant to the programme, certain fixed assets were physically verified by the Management during the year. In our opinion, and according to the information and explanations given to us, no material discrepancies were noticed on such verification.
 - (c) In our opinion and according to the information and explanations given to us and on the basis of our examination of the records of the Company, the title deeds of immovable properties are held in the name of the Company except for the following which are not held in the name of the Company:

Particulars	Leasehold Land	Freehold Land	Buildings
Gross block as at 31 March 2019 (Rs. in Crore)	696.88	2125.24	43.34
Net block as at 31 March 2019 (Rs. in Crore)	627.65	2125.24	33.35
Total number of cases	424	2890	48

- ii. The inventory, except for goods-in-transit and stocks lying with third parties, has been physically verified by the management at reasonable intervals during the year. In our opinion, the frequency of such verification is reasonable. For stocks lying with third parties at the year-end, written confirmations have been obtained and in respect of goods-in-transit, subsequent goods receipts have been verified or confirmations have been obtained from the parties. The discrepancies noticed on verification between the physical stocks and the book records were not material.
- iii. In our opinion and according to the information and explanations given to us, the Company has not granted any loans, secured or unsecured, to companies, firms, Limited Liability Partnerships or other parties covered in the register maintained under Section 189 of the Act. Accordingly, paragraph 3(iii) of the Order is not applicable to the Company.
- iv. In our opinion and according to the information and explanations given to us, the Company has complied with the provisions of Sections 185 and 186 of the Act, with respect to the loans given, investments made, guarantees given and security provided.
- v. In our opinion and according to the information and explanations given to us, the Company has not accepted any deposits from the public during the year in terms of the provisions of Sections 73 to 76 or any other relevant provisions of the Act and the rules framed there under. Accordingly, paragraph 3(v) of the Order is not applicable to the Company.
- vi. We have broadly reviewed the books of account maintained by the Company as specified under Section 148(1) of the Act, for maintenance of cost records in respect of products manufactured by the Company, and are of the opinion that prima facie, the prescribed accounts and records have been made and maintained. However, we have not made a detailed examination of the cost records with a view to determine whether they are accurate or complete.
- vii. (a) According to the information and explanations given to us and on the basis of our examination of the records of the Company, amounts deducted/accrued in the books of account in respect of undisputed statutory dues including Provident Fund, Employees' State Insurance, Income-tax, Goods and Service Tax, Duty of Customs, Cess and other material statutory dues have been regularly deposited during the year by the Company with the appropriate authorities.

Annexure A to the Independent Auditors' Report – 31 March 2019 (Continued)

According to the information and explanations given to us, no undisputed amounts payable in respect of Provident Fund, Employees' State Insurance, Income-tax, Goods and Service Tax, Duty of Customs, Cess and other material statutory dues were in arrears as at 31 March 2019 for a period of more than six months from the date they became payable.

(b) According to the information and explanations given to us and on the basis of our examination of the records of the Company, details of dues of Income-tax, Sales-tax, Service tax, Duty of Customs, Duty of Excise and Value added tax which have not been deposited as at 31 March 2019 on account of disputes are given below:

Name of the Statute	Nature of the Dues	Forum where dispute is pending	Period to which amount relates (Assessment Year)	Amount* Rs. in Crore)
Sales Tax/ Value	Sales Tax, VAT,	Supreme Court	2000 to 2006	214.61
Added Tax (VAT)	Interest and Penalty	High Court	1988 to 2017	20.00
		Tribunal(s)	1985 to 2017	136.68
		Appellate Authorities	1990 to 2016	197.95
		Assessing Officers	1997 to 2014	4.42
Customs Act, 1962	Customs Duty,	High Court	2002 to 2006	48.86
	Interest and Penalty	Tribunal(s)	2000 to 2014	206.89
		Appellate Authorities	2003 to 2015	0.11
Central Excise Act,	Excise Duty, Interest and Penalty	Supreme Court	1999 to 2011	98.97
1944		High Court	1998 to 2013	71.27
		Tribunal(s)	1994 to 2017	989.93
		Appellate Authorities	2003 to 2017	39.56
Finance Act, 1994	Service Tax, Interest	Supreme Court	2004 to 2012	20.80
	and Penalty	High Court	2004 to 2010	19.00
		Tribunal(s)	2005 to 2019	486.23
		Appellate Authorities	2006 to 2017	34.56
Income Tax Act, 1961	Income Tax, Interest and Penalty	High Court	2001 to 2006	1.32

* net of amounts paid under protest.

- viii. According to the information and explanations given to us, and based on the records of the Company, the Company has not defaulted in the repayment of loans or borrowings to financial institutions, banks, government and dues to debenture holders.
- ix. According to the information and explanations given to us, the term loans have been applied by the Company during the year for the purposes for which they were obtained. The Company did not raise money by way of initial public offer or further public offer (including debt instruments) during the year.
- x. According to the information and explanations given to us, no material fraud by the Company or on the Company by its officers or employees has been noticed or reported during the course of our audit.
- xi. According to the information and explanations give to us and based on our examination of the records of the Company, the Company has paid/provided for managerial remuneration in accordance with the requisite approvals mandated by the provisions of Section 197 read with Schedule V to the Act.
- xii. In our opinion and according to the information and explanations given to us, the Company is not a Nidhi company. Accordingly, paragraph 3(xii) of the Order is not applicable to the Company.

Annexure A to the Independent Auditors' Report – 31 March 2019 (Continued)

- xiii. According to the information and explanations given to us and based on our examination of the records of the Company, transactions with the related parties are in compliance with Sections 177 and 188 of the Act where applicable and details of such transactions have been disclosed in the standalone Ind AS financial statements as required by the applicable accounting standards.
- xiv. According to the information and explanations given to us and based on our examination of the records of the Company, the Company has not made any preferential allotment or private placement of shares or fully or partly convertible debentures during the year. Accordingly, paragraph 3(xiv) of the Order is not applicable to the Company.
- xv. According to the information and explanations given to us and based on our examination of the records of the Company, the Company has not entered into non-cash transactions with directors or persons connected with them. Accordingly, paragraph 3(xv) of the Order is not applicable to the Company.
- xvi. According to the information and explanations given to us, the Company is not required to be registered under Section 45 - IA of the Reserve Bank of India Act, 1934. Accordingly, paragraph 3(xvi) of the Order is not applicable to the Company.

For **B S R & Co. LLP** Chartered Accountants Firm's Registration No: 101248W/W-100022 For **Khimji Kunverji & Co.** Chartered Accountants Firm's Registration No: 105146W

Vijay Mathur Partner Membership No: 046476

Mumbai 24 April 2019 Ketan Vikamsey Partner Membership No: 044000

> Mumbai 24 April 2019

Annexure B to the Independent Auditors' Report - 31 March 2019

(Referred to in paragraph A(f) under 'Report on Other Legal and Regulatory Requirements' section of our report of even date)

Opinion

In conjunction with our audit of the standalone Ind AS financial statements of the Company as of and for the year ended 31 March 2019, we have audited the internal financial controls with reference to standalone Ind AS financial statements of UltraTech Cement Limited ('the Company') as of that date.

In our opinion, the Company has, in all material respects, adequate internal financial controls system with reference to standalone Ind AS financial statements and such internal financial controls were operating effectively as at 31 March, 2019, based on the internal financial controls with reference to standalone Ind AS financial statements criteria established by the Company considering the essential components of internal control stated in the Guidance Note on Audit of Internal Financial Controls Over Financial Reporting issued by the Institute of Chartered Accountants of India (the 'Guidance Note').

Management's Responsibility for Internal Financial Controls

The Company's management and the Board of Directors are responsible for establishing and maintaining internal financial controls based on the internal financial controls with reference to standalone Ind AS financial statements criteria established by the Company considering the essential components of internal control stated in the Guidance Note. These responsibilities include the design, implementation and maintenance of adequate internal financial controls that were operating effectively for ensuring the orderly and efficient conduct of its business, including adherence to company's policies, the safeguarding of its assets, the prevention and detection of frauds and errors, the accuracy and completeness of the accounting records, and the timely preparation of reliable financial information, as required under the Companies Act, 2013 (hereinafter referred to as 'the Act').

Auditors' Responsibility

Our responsibility is to express an opinion on the Company's internal financial controls with reference to standalone Ind AS financial statements based on our audit. We conducted our audit in accordance with the Guidance Note and the Standards on Auditing, prescribed under section 143(10) of the Act, to the extent applicable to an audit of internal financial controls with reference to standalone Ind AS financial statements. Those Standards and the Guidance Note require that we comply with ethical requirements and plan and perform the audit to obtain reasonable assurance about whether adequate internal financial controls with reference to standalone Ind AS financial statements were established and maintained and whether such controls operated effectively in all material respects.

Our audit involves performing procedures to obtain audit evidence about the adequacy of the internal financial controls system with reference to standalone Ind AS financial statements and their operating effectiveness. Our audit of internal financial controls with reference to standalone Ind AS financial statements included obtaining an understanding of such internal financial controls, assessing the risk that a material weakness exists, and testing and evaluating the design and operating effectiveness of internal control based on the assessed risk. The procedures selected depend on the auditor's judgement, including the assessment of the risks of material misstatement of the standalone Ind AS financial statements, whether due to fraud or error.

We believe that the audit evidence we have obtained is sufficient and appropriate to provide a basis for our audit opinion on the Company's internal financial controls with reference to standalone Ind AS financial statements.

Meaning of Internal Financial controls with Reference to standalone Ind AS financial statements

A company's internal financial controls with reference to standalone Ind AS financial statements is a process designed to provide reasonable assurance regarding the reliability of financial reporting and the preparation of standalone Ind AS financial statements for external purposes in accordance with generally accepted accounting principles. A

Annexure B to the Independent Auditors' Report - 31 March 2019 (Continued)

company's internal financial controls with reference to standalone Ind AS financial statements include those policies and procedures that (1) pertain to the maintenance of records that, in reasonable detail, accurately and fairly reflect the transactions and dispositions of the assets of the company; (2) provide reasonable assurance that transactions are recorded as necessary to permit preparation of standalone Ind AS financial statements in accordance with generally accepted accounting principles, and that receipts and expenditures of the company are being made only in accordance with authorisations of management and directors of the company; and (3) provide reasonable assurance regarding prevention or timely detection of unauthorised acquisition, use, or disposition of the company's assets that could have a material effect on the standalone Ind AS financial statements.

Inherent Limitations of Internal Financial controls with Reference to standalone Ind AS financial statements

Because of the inherent limitations of internal financial controls with reference to standalone Ind AS financial statements, including the possibility of collusion or improper management override of controls, material misstatements due to error or fraud may occur and not be detected. Also, projections of any evaluation of the internal financial controls with reference to standalone Ind AS financial statements to future periods are subject to the risk that the internal financial controls with reference to standalone Ind AS financial statements to future periods are subject to the risk that the internal financial controls with reference to standalone Ind AS financial statements may become inadequate because of changes in conditions, or that the degree of compliance with the policies or procedures may deteriorate.

For **B S R & Co. LLP** Chartered Accountants Firm's Registration No: 101248W/W-100022 For **Khimji Kunverji & Co.** Chartered Accountants Firm's Registration No: 105146W

Vijay Mathur Partner Membership No: 046476

Mumbai 24 April 2019 Ketan Vikamsey Partner Membership No: 044000

> Mumbai 24 April 2019

Standalone Balance Sheet as at March 31, 2019

		₹ in Crores As at	
As at March 31, 2019			
		34,218.98	
		1,472.97	
		2.991.86	
		0.91	
8,375.04		38,684.72	
		2,214.19	
		115.15	
5,697.37		17.84	
127.18		140.33	
2,758.14		2,615.16	
	6,957.73	43,787.39	
3,273.62		3,101.50	
-,		0,101.00	
		3,948.71	
		1,714.20	
		63.91	
		135.41	
		111.02	
6,998.39		497.40	
1,151.53		971.11	
55.18		42.35	
	1,478.72	10,585.61	
58	8,436.45	54,373.00	
274.64		274.61	
7,672.43		25,648.41	
27	7,947.07	25,923.02	
	0.65	-	
		13,878.36	
4,939.28		28.27	
135.58		136.78	
3.544.35		3,174.05	
6.27		6.57	
	0 / 25 / 0	17,224.03	
11	8,625.48	17,224.03	
		0.405.00	
		2,687.83	
		9.73	
		2,214.43	
7,740.14		2,666.80	
3,228.50		2,720.09	
439.17		485.32	
455.44		441.75	
	1,863.25	11,225.95	
	8,436.45	54,373.00	
	,	2 .,07 0.00	

In terms of our report attached.

For BSR&Co.LLP

Chartered Accountants Firm Registration No: 101248W/W-100022

VIJAY MATHUR

Partner Membership No: 46476

Mumbai: April 24, 2019

UltraTech Cement Limited 108 | Annual Report 2018-19 For **Khimji Kunverji & Co.** Chartered Accountants Firm Registration No: 105146W

KETAN VIKAMSEY Partner Membership No: 44000 For and on behalf of the Board of Directors

K.K. MAHESHWARI Managing Director DIN: 00017572 S.B. MATHUR Director DIN: 00013239

ATUL DAGA Whole-time Director and CFO DIN: 06416619

S.K. CHATTERJEE Company Secretary

Standalone Statement of Profit and Loss for the year ended March 31, 2019

			₹ in Crores
Particulars	Note No.	Year ended March 31, 2019	Year ended March 31, 2018
Revenue from Operations (Refer Note 55 and 58)	22	35,703.50	30,251.75
Other Income	23	471.45	599.55
TOTAL INCOME (I)		36,174.95	30,851.30
EXPENSES			
Cost of Materials Consumed	24	4,737.22	3,978.36
Purchases of Stock-in-Trade	25	1,582.35	814.37
Changes in Inventories of Finished Goods, Stock-in-Trade and Work-in-Progress	26	(103.86)	(113.08)
Employee Benefits Expense	27	1,926.01	1,706.24
Finance Costs	28	1,419.15	1,191.15
Depreciation and Amortisation Expense	29	2,010.27	1,763.56
Power and Fuel		7,830.96	5,959.50
Freight and Forwarding Expense	30	8,782.28	7,281.63
Excise Duty (Refer Note 58)		-	893.83
Other Expenses	31	4,452.42	3,885.94
		32,636.80	27,361.50
Less: Captive Consumption of Cement		(24.15)	(38.32)
TOTAL EXPENSES (II)		32,612.65	27,323.18
Profit before Exceptional Items and Tax Expense (I) – (II)		3,562.30	3,528.12
Exceptional Items			
Stamp Duty on Acquisition of Assets (Refer Note 37)		-	(226.28)
Profit before Tax Expense		3,562.30	3,301.84
Tax Expense:			
Current Tax		736.12	712.00
Excess Tax Provision reversed related to prior years		(3.69)	(33.97)
Deferred Tax		374.15	392.53
Total Tax Expense		1,106.58	1,070.56
Profit for the Year (III)		2,455.72	2,231.28
Other Comprehensive Income			
A (i) Items that will not be reclassified to Profit or Loss – Re-measurement Gain/(Loss) on defined benefit plan		(14.93)	37.65
(ii) Income Tax Relating to Items that will not be reclassified to Profit or Loss		5.22	(8.45)
B (i) Items that will be reclassified to Profit or Loss – Cash Flow Hedge		(11.01)	(3.46)
(ii) Income Tax Relating to Items that will be reclassified to Profit or Loss		3.85	3.57
Other Comprehensive Income for the year (IV)		(16.87)	29.31
Total Comprehensive Income for the year (III + IV)		2,438.85	2,260.59
Earnings Per Equity Share (Face Value ₹ 10 each)	42		
Basic (in ₹)		89.48	81.27
Diluted (in ₹)		89.46	81.25
Significant Accounting Policies	1		
The accompanying notes form an integral part of the Standalone Financial Statements.			

In terms of our report attached.

For **B S R & Co. LLP** Chartered Accountants Firm Registration No: 101248W/W-100022

VIJAY MATHUR Partner Membership No: 46476

Mumbai: April 24, 2019

For **Khimji Kunverji & Co**. Chartered Accountants Firm Registration No: 105146W

KETAN VIKAMSEY Partner Membership No: 44000 For and on behalf of the Board of Directors

K.K. MAHESHWARI Managing Director DIN: 00017572 S.B. MATHUR Director DIN: 00013239

ATUL DAGA Whole-time Director and CFO DIN: 06416619

S.K. CHATTERJEE Company Secretary

Standalone Statement of Changes in Equity for the year ended March 31, 2019

₹ in Crores

A. Equity Share Capital

For the year ended March 31, 2019

Balance as at April 01, 2018	Changes in Equity Share Capital during the Year	Balance as at March 31, 2019					
274.61	.61 0.03 274.64						
For the year ended March 31, 2018							
Balance as at April 01, 2017	Changes in Equity Share Capital during the Year	Balance as at March 31, 2018					
274.51	0.10	274.61					

B. Other Equity

For the year ended March 31, 2019

	Reserves & Surplus							Cash Flow	Total Other
Particulars	Capital Reserve	Securities Premium	Debenture Redemption Reserve	General Reserve	Share Option Outstanding Reserve #	Treasury Shares ^{@@}	Retained Earnings	Hedge Reserve	Equity
Balance as at April 01, 2018	170.72	69.67	324.17	20,030.41	17.29	-	5,042.79	(6.64)	25,648.41
Profit for the year	-	-	-	-	-	-	2,455.72	-	2,455.72
Other Comprehensive Income/ (Loss) for the year									
Re-measurement Gain/(Loss) on defined benefit plan	-	-	-	-	-	-	(9.71) *	-	(9.71)
Effective portion of Gains/ (Loss) on hedging instruments	-	-	-	-	-	-	-	(7.16) @	(7.16)
Total Comprehensive Income/ (Loss) for the year	-	-	-	-	-	-	2,446.01	(7.16)	2,438.85
Purchase of Treasury Shares	-	-	-	-	-	(81.21)	-	-	(81.21)
Contribution by and Distribution to Owners									
Dividends (includes Dividend Distribution Tax)	-	-	-	-	-	-	(347.63) ##	-	(347.63)
Transfer to Retained Earnings	-	-	(100.00)	-	-	-	100.00	-	-
Transfer from Retained Earnings	-	-	142.08	1,800.00	-	-	(1,942.08)	-	-
Employees Stock Options Exercised	-	8.30	-	-	(3.77)	-	-	-	4.53
Employees Stock Options Granted	-	-	-	-	9.48	-	-	-	9.48
Total Contribution by and Distribution to Owners	-	8.30	42.08	1,800.00	5.71	-	(2,189.71)	-	(333.62)
Balance as at March 31, 2019	170.72	77.97	366.25	21,830.41	23.00	(81.21)	5,299.09	(13.80)	27,672.43

[#] Net of Deferred Employees Compensation Expenses ₹ 38.02 Crores.

^{aa} The Company has formed an Employee Welfare Trust for purchasing Company's share to be allotted to eligible employees under Employees Stock Options Scheme, 2018 (ESOS 2018). As per Ind AS 32 - Financial Instruments: Presentation, Reacquired equity shares of the Company are called Treasury Shares and deducted from equity.

* Net of Tax amounting to ₹ 5.22 Crores.

^a Net of Deferred Tax amounting to ₹ 3.85 Crores.

Dividend of ₹ 10.50/- per share and including Dividend Distribution Tax of ₹ 59.27 Crores.

Standalone Statement of Changes in Equity for the year ended March 31, 2019 (Continued)

₹ in Crores

For the year ended March 31, 2018

		Cash Flow	Total						
Particulars	Capital Reserve	Securities Premium	Debenture Redemption Reserve	General Reserve	Share Option Outstanding Reserve [#]	Treasury Shares	Retained Earnings	Hedge Reserve	Equity
Balance as at April 01, 2017	142.46	42.55	241.25	18,430.41	20.94	-	4,795.64	(6.75)	23,666.50
Profit for the year	-	-	-	-	-	-	2,231.28	-	2,231.28
Other Comprehensive Income/ (Loss) for the year									
Re-measurement Gain/(Loss) on defined benefit plan	-	-	-	-	-	-	29.20 *	-	29.20
Effective portion of Gains/ (Loss) on hedging instruments	-	-	-	-	-	-	-	0.11 @	0.11
Total Comprehensive Income/ (Loss) for the year	-	-	-	-	-	-	2,260.48	0.11	2,260.59
On Account of Business Combination (Refer note 37)	28.26 **	-	-	-	-	-	-	-	28.26
Contribution by and Distribution to Owners									
Dividends (includes Dividend Distribution Tax)	-	-	-	-	-	-	(330.41)##	-	(330.41)
Transfer to Retained Earnings	-	-	(62.50)	-	-	-	62.50	-	-
Transfer from Retained Earnings	-	-	145.42	1,600.00	-	-	(1,745.42)	-	-
Employees Stock Options Exercised	-	27.12	-	-	(11.50)	-	-		15.62
Employees Stock Options Granted	-	-	-	-	7.85	-	-	-	7.85
Total Contribution by and Distribution to Owners	-	27.12	82.92	1,600.00	(3.65)	-	(2,013.33)	-	(306.94)
Balance as at March 31, 2018	170.72	69.67	324.17	20,030.41	17.29	-	5,042.79	(6.64)	25,648.41

[#] Net of Deferred Employees Compensation Expenses ₹ 7.05 Crores.

* Net of Tax amounting to ₹ 8.45 Crores.

[®] Net of Deferred Tax amounting to ₹ (3.57) Crores.

** Net of Deferred Tax amounting to ₹ 11.53 Crores.

"# Dividend of ₹ 10/- per share and including Dividend Distribution Tax of ₹ 55.89 Crores.

Significant Accounting Policies Note 1

The accompanying notes form an integral part of the Standalone Financial Statements.

In terms of our report attached.

For **B S R & Co. LLP** Chartered Accountants Firm Registration No: 101248W/W-100022

VIJAY MATHUR Partner Membership No: 46476

Mumbai: April 24, 2019

For **Khimji Kunverji & Co.** Chartered Accountants Firm Registration No: 105146W

KETAN VIKAMSEY Partner Membership No: 44000 For and on behalf of the Board of Directors

K.K. MAHESHWARI Managing Director DIN: 00017572 S.B. MATHUR Director DIN: 00013239

ATUL DAGA Whole-time Director and CFO DIN: 06416619

S.K. CHATTERJEE Company Secretary

Standalone Cash Flow Statement for the year ended March 31, 2019

			₹ in Crores
Par	rticulars	Year Ended March 31, 2019	Year Ended March 31, 2018
Α.	Cash Flow from Operating Activities:		March 31, 2010
	Profit Before tax	3,562.30	3,301.84
	Adjustments for:		
	Depreciation and Amortisation	2,010.27	1,763.56
	Gain on Fair Valuation of Investments	(120.36)	(263.57)
	Gain on Fair Valuation of VAT Deferment Loan	(45.49)	(3.86)
	Gain on Fair Value movement in Derivative Instruments	(1.66)	(3.07)
	Compensation Expenses under Employees Stock Options Scheme	9.48	7.85
	Allowances for Credit Losses on Advances/Debts (net)	11.43	22.94
	Bad Debts Written-off	0.66	0.06
	Excess Provision written back (net)	(50.91)	(136.88)
	Provision for Mines Restoration - (Release)/Charge	(6.69)	30.53
	Interest and Dividend Income	(175.89)	(77.36)
	Finance Costs	1,419.15	1,191.15
	(Profit)/Loss on Sale/Retirement of Property, Plant and Equipment (net)	(3.33)	5.44
	Profit on Sale of Current and Non-Current Investments (net)	(108.92)	(114.81)
	Operating Profit before Working Capital Changes	6,500.04	5,723.82
	Movements in working capital:		
	Increase in Trade payables and other Liabilities	1,116.72	308.53
	Increase/(Decrease) in Provisions	(10.60)	169.25
	(Increase) in Trade receivables	(394.08)	(427.70)
	(Increase) in Inventories	(172.12)	(629.63)
	(Increase) in Financial and Other Assets	(1,003.13)	(687.52)
	Cash generated from Operations	6,036.83	4,456.75
	Taxes paid (net of refunds)	(700.37)	(839.07)
	Net Cash generated from Operating Activities (A)	5,336.46	3,617.68
В.	Cash Flow from Investing Activities:		
	Purchase of Property, Plant and Equipment	(1,630.80)	(1,938.00)
	Sale of Property, Plant and Equipment	156.32	108.38
	Expenditure for Cost of transfer of Assets	(52.32)	(6.16)
	Sale of Liquid Investment (net)	108.92	13.80
	Purchase of Investments	(1,700.00)	(3,960.23)
	Sale of Investments	4,356.35	5,574.22
	Investment in Non-Current Bank Fixed deposits	(1.11)	(1.23)
	Redemption/(Investment) in Other Bank deposits	(69.07)	2,031.45
	Investment in Subsidiaries/Joint Venture and Associates	(3,407.70)	(3.64)
	Investment in Preference Shares	(20.00)	-
	Redemption of Preference Shares	20.00	-
	Inter Corporate Deposit to Subsidiary (net)	(1,799.75)	-
	Dividend Received	-	13.68
	Interest Received	144.04	64.47
	Net Cash generated from/(used in) Investing Activities (B)	(3,895.12)	1,896.74

Standalone Cash Flow Statement for the year ended March 31, 2019 (Continued)

			₹ in Crores
Dat	ticulars	Year Ended	Year Ended
Fdl		March 31, 2019	March 31, 2018
C.	Cash Flow from Financing Activities:		
	Proceeds from Issue of Share Capital on Exercise of ESOS	5.21	15.72
	Purchase of Treasury Shares	(81.21)	-
	Repayment of Non-Current Borrowings	(6,345.76)	(6,160.09)
	Proceeds from Non-Current Borrowings	7,100.41	15,772.26
	Repayment of Current Borrowings (net)	(45.09)	(2,953.01)
	Repayment of Borrowings transferred from JAL and JCCL, pursuant to	-	(10,686.55)
	Scheme of Arrangement		
	Interest Paid	(1,373.17)	(1,159.04)
	Dividend Paid Including Dividend Distribution Tax	(346.16)	(330.68)
	Net Cash used in Financing Activities (C)	(1,085.77)	(5,501.39)
	Net Increase in Cash and Cash Equivalents (A + B + C)	355.57	13.03
	Cash and Cash Equivalents at the beginning of the year	63.91	50.88
	Cash and Cash Equivalents at the end of the year (Refer Note 10)	419.48	63.91

Notes:

- 1. Cash flow statement has been prepared under the indirect method as set out in Ind AS 7 specified under Section 133 of the Act.
- 2. Purchase of Property, Plant and Equipment includes movements of capital work-in-progress (including capital advances) during the year.
- 3. The Scheme of arrangement between JAL, JCCL and the Company does not involve any cash outflow and the consideration has been discharged through issue of debentures and preference shares. (Refer Note 37)
- 4. Changes in liabilities arising from financing activities:

Particulars	As at March 31, 2018	Cashflows	Non Cash changes (Foreign Exchange rates)	As at March 31, 2019
Non-Current Borrowing (including current maturities of Non-Current Borrowing)	14,731.67	754.65	(10.92)	15,475.40
Current Borrowing	2,687.83	(45.09)	-	2,642.74
	17,419.50	709.56	(10.92)	18,118.14

Significant Accounting Policies

Note 1

The accompanying notes form an integral part of the Standalone Financial Statements.

In terms of our report attached.

For BSR&Co.LLP Chartered Accountants Firm Registration No: 101248W/W-100022 Firm Registration No: 105146W

VIJAY MATHUR Partner Membership No: 46476

Mumbai: April 24, 2019

For Khimii Kunverii & Co. Chartered Accountants

KETAN VIKAMSEY Partner Membership No: 44000 For and on behalf of the Board of Directors

K.K. MAHESHWARI Managing Director DIN: 00017572

S.B. MATHUR Director DIN: 00013239

ATUL DAGA Whole-time Director and CFO DIN: 06416619

S.K. CHATTERJEE **Company Secretary**

Notes to Standalone Financial Statements

Note 1(A) Company Overview and Significant Accounting Policies:

Company Overview

UltraTech Cement Limited ("the Company") is a Public Limited Company incorporated in India having its registered office at Mumbai, Maharashtra, India. The Company is engaged in the manufacture and sale of Cement and Cement related products.

Significant Accounting Policies

(a) Statement of Compliance:

These standalone financial statements (hereinafter referred to as "financial statements") are prepared in accordance with the Indian Accounting Standards ("Ind AS") as per the Companies (Indian Accounting Standards) Rules, 2015 notified under Section 133 of Companies Act, 2013 ("the Act"), amendments thereto and other relevant provisions of the Act and guidelines issued by the Securities and Exchange Board of India ("SEBI"), as applicable.

The financial statements were authorised for issue by the Board of Directors of the Company at their meeting held on April 24, 2019.

(b) Basis of Preparation and Presentation:

Basis of Preparation

The financial statements have been prepared on a historical cost basis, except for the following assets and liabilities:

- (i) Derivative Financial Instruments measured at fair value
- (ii) Certain financial assets and liabilities measured at fair value (refer accounting policy regarding financial instruments)
- (iii) Assets held for disposal measured at the lower of its carrying amount and fair value less costs to sell
- (iv) Employee's Defined Benefit Plan as per actuarial valuation.
- (v) Assets and liabilities acquired under Business Combination measured at fair value; and
- (vi) Employee share based payments measured at fair value.

Fair value is the price that would be received to sell an asset or paid to transfer a liability in an orderly transaction between market participants at the measurement date under current market conditions, regardless of whether that price is directly observable or estimated using another valuation technique. In determining the fair value of an asset or a liability, the Company takes into account the characteristics of the asset or liability if market participants would take those characteristics into account when pricing the asset or liability at the measurement date.

Functional and Presentation Currency

- (i) The financial statements are presented in Indian Rupees, which is the functional currency of the Company and the currency of the primary economic environment in which the Company operates.
- (ii) Figures less than ₹ 50,000 have been shown at actual, wherever statutorily required to be disclosed, all other figures have been rounded off to the nearest ₹ in lakhs, unless otherwise stated.

Classification of Assets and Liabilities into Current/Non-Current

The Company has ascertained its operating cycle as twelve months for the purpose of Current / Non-Current classification of its Assets and Liabilities.

For the purpose of Balance Sheet, an asset is classified as current if:

- (i) It is expected to be realised, or is intended to be sold or consumed, in the normal operating cycle; or
- (ii) It is held primarily for the purpose of trading; or
- (iii) It is expected to realise the asset within twelve months after the reporting period; or
- (iv) The asset is a cash or cash equivalent unless it is restricted from being exchanged or used to settle a liability for at least twelve months after the reporting period.

All other assets are classified as non-current.

Similarly, a liability is classified as current if:

- (i) It is expected to be settled in the normal operating cycle; or
- (ii) It is held primarily for the purpose of trading; or
- (iii) It is due to be settled within twelve months after the reporting period; or
- (iv) The Company does not have an unconditional right to defer the settlement of the liability for at least twelve months after the reporting period. Terms of a liability that could result in its settlement by the issue of equity instruments at the option of the counterparty does not affect this classification.

All other liabilities are classified as non-current.

(c) Property, Plant and Equipment (PPE):

The initial cost of PPE comprises its purchase price, including import duties and non-refundable purchase taxes, and any directly attributable costs of bringing an asset to working condition and location for its intended use, including relevant borrowing costs and any expected costs of decommissioning.

Subsequent costs are included in the assets's carrying amount or recognized as a separate asset, as appropriate, only when it is probable that future economic benefits associated with the item will flow to the Company and the cost of the item can be measured reliably. All other repairs and maintenance cost are charged to the Statement of Profit and Loss during the period in which they were incurred.

If significant parts of an item of PPE have different useful lives, then they are accounted for as separate items (major components) of PPE.

Material items such as spare parts, stand-by equipment and service equipment are classified as PPE when they meet the definition of PPE as specified in Ind AS 16 – Property, Plant and Equipment.

Any gain or loss on disposal of an item of property, plant and equipment is recognised in the Statement of Profit and Loss.

(d) Expenditure during construction period:

Expenditure/Income during construction period (including financing cost related to borrowed funds for construction or acquisition of qualifying PPE) is included under Capital Work-in-Progress, and the same is allocated to the respective PPE on the completion of their construction. Advances given towards acquisition or construction of PPE outstanding at each reporting date are disclosed as Capital Advances under "Other non-current Assets".

(e) Depreciation:

Depreciation is the systematic allocation of the depreciable amount of PPE over its useful life and is provided on a straight-line basis over the useful lives as prescribed in Schedule II to the Act or as per technical assessment. Freehold Land with indefinite life is not depreciated.

Depreciable amount for PPE is the cost of PPE less its estimated residual value. The useful life of PPE is the period over which PPE is expected to be available for use by the Company, or the number of production or similar units expected to be obtained from the asset by the Company.

In case of certain classes of PPE, the Company uses different useful lives than those prescribed in Schedule II to the Act. The useful lives have been assessed based on technical advice, taking into account the nature of the PPE and the estimated usage of the asset on the basis of management's best estimation of obtaining economic benefits from those classes of assets.

Such classes of assets and their estimated useful lives are as under:

No	Nature	Estimated Useful life
1	Buildings	3-60 Years
2	Plant & machinery	8-30 Years
3	Leasehold Land	Over the lease agreement
4	Office Equipment	4-7 Years
5	Furniture and Fixtures	7-12 Years
6	Mobile Phones	3 Years
7	Company Vehicles (other than those provided to the employees)	5-12 Years
8	Motor Cars given to the employees as per the Company's Scheme	4-5 Years
9	Servers and Networks	3 Years
10	Stores and Spares in the nature of PPE	10-30 Years
11	Assets individually costing less than or equal to Rs.10,000	Fully Depreciated in the year of
		purchase

Depreciation on additions is provided on a pro-rata basis from the month of installation or acquisition and in case of Projects from the date of commencement of commercial production. Depreciation on deductions/disposals is provided on a pro-rata basis up to the month preceding the month of deduction/disposal.

(f) Intangible Assets and Amortisation:

• Internally generated Intangible Assets:

Expenditure pertaining to research is expensed out as and when incurred. Expenditure incurred on development is capitalised if such expenditure leads to creation of an asset, otherwise such expenditure is charged to the Statement of Profit and Loss.

• Intangible Assets acquired separately:

Intangible assets with finite useful lives that are acquired separately are carried at cost less accumulated amortisation and accumulated impairment, if any. The Company determines the amortisation period as the period over which the future economic benefits will flow to the Company after taking into account all relevant facts and circumstances. The estimated useful life and amortisation method are reviewed periodically, with the effect of any changes in estimate being accounted for on a prospective basis.

• Class of intangible assets and their estimated useful lives / basis of amortisation are as under:

No	Nature	Estimated Useful life / Basis of amortisation
1	Jetty Rights	Over the period of the relevant agreement such that the cumulative amortisation is not less than the cumulative rebate availed by the Company.
2	Mining Rights	Over the period of the respective mining agreement
3	Mining Reserve	On the basis of mineral material extraction (proportion of mineral material extracted per annum to total estimated mining reserve)
4	Software	3 Years

(g) Non-current assets (or disposal groups) classified as held for sale:

To classify any asset or disposal groups (comprising assets and liabilities) as "Asset / Disposal groups held for sale" they must be available for immediate sale and its sale must be highly probable. Such assets or group of assets / liabilities are presented separately in the Balance Sheet, in the line "Assets / Disposal groups held for sale" and "Liabilities included in disposal group held for sale" respectively. Once classified as held for sale, intangible assets and PPE are no longer amortised or depreciated.

Such assets or disposal groups held for sale are stated at the lower of carrying amount and fair value less costs to sell.

(h) Impairment of Non-Financial Assets:

At the end of each reporting period, the Company reviews the carrying amounts of non-financial assets to determine whether there is any indication that those assets have suffered an impairment loss. If any such indication exists, the recoverable amount of the asset is estimated in order to determine the extent of the impairment loss (if any). When it is not possible to estimate the recoverable amount of an individual asset, the Company estimates the recoverable amount of the cash-generating unit to which the asset belongs. When a reasonable and consistent basis of allocation can be identified, corporate assets are also allocated to individual cash-generating units, or otherwise they are allocated to the smallest group of cash-generating units for which a reasonable and consistent allocation basis can be identified.

Intangible assets with indefinite useful lives and intangible assets not yet available for use are tested for impairment at least annually, and whenever there is an indication that the asset may be impaired.

Recoverable amount is the higher of fair value less costs of disposal and value in use. In assessing value in use, the estimated future cash flows are discounted to their present value using a pre-tax discount rate that reflects current market assessments of the time value of money and the risks specific to the asset for which the estimates of future cash flows have not been adjusted.

If the recoverable amount of an asset (or cash-generating unit) is estimated to be less than its carrying amount, the carrying amount of the asset (or cash-generating unit) is reduced to its recoverable amount. An impairment loss is recognised immediately in Statement of Profit and Loss.

When an impairment loss subsequently reverses, the carrying amount of the asset (or a cash-generating unit) is increased to the revised estimate of its recoverable amount, but so that the increased carrying amount does not exceed the carrying amount that would have been determined had no impairment loss been recognised for the asset (or cash-generating unit) in prior years. A reversal of an impairment loss is recognised immediately in the Statement of Profit and Loss.

(i) Inventories:

Inventories are valued as follows:

• Raw materials, fuel, stores & spare parts and packing materials:

Valued at lower of cost and net realisable value (NRV). However, these items are considered to be realisable at cost, if the finished products, in which they will be used, are expected to be sold at or above cost. Cost is determined on weighted average basis which includes expenditure incurred for acquiring inventories like purchase price, import duties, taxes (net of tax credit) and other costs incurred in bringing the inventories to their present location and condition.

• Work-in- progress (WIP), finished goods, stock-in-trade and trial run inventories:

Valued at lower of cost and NRV. Cost of Finished goods and WIP includes cost of raw materials, cost of conversion and other costs incurred in bringing the inventories to their present location and condition. Cost of inventories is computed on weighted average basis.

• Waste / Scrap:

Waste / Scrap inventory is valued at NRV.

Net realisable value is the estimated selling price in the ordinary course of business, less the estimated costs of completion and the estimated costs necessary to make the sale.

(j) Employee Share based payments:

Equity- settled share-based payments to employees are measured at the fair value of the employee stock options at the grant date.

The fair value determined at the grant date of the equity-settled share-based payments is amortised over the vesting period, based on the Company's estimate of equity instruments that will eventually vest, with a corresponding increase in equity.

At the end of each reporting period, the Company revises its estimate of the number of equity instruments expected to vest. The impact of the revision of the original estimates, if any, is recognised in the Statement of Profit and Loss such that the cumulative expense reflects the revised estimate, with a corresponding adjustment to the equity-settled employee benefits reserve.

For Stock Appreciation Rights ("SARs") which are cash-settled share-based payments, the fair value of liability is recognised for the services acquired over the period that the employees unconditionally become entitled to the payment. At the end of each reporting period until the liability is settled, and at the date of settlement, the liability is re-measured based on the fair value of the SAR's and any changes in fair value of the liability are recognised in the Statement of Profit and Loss.

(k) Borrowing Costs:

General and specific borrowing costs that are attributable to the acquisition, construction or production of a qualifying asset are capitalised as part of the cost of such asset till such time the asset is ready for its intended use and borrowing costs are being incurred. A qualifying asset is an asset that necessarily takes a substantial period of time to get ready for its intended use. All other borrowing costs are recognised as an expense in the period in which they are incurred.

Borrowing cost includes interest expense, amortization of discounts, hedge related cost incurred in connection with foreign currency borrowings, ancillary costs incurred in connection with borrowing of funds and exchange difference arising from foreign currency borrowings to the extent they are regarded as an adjustment to the Interest cost.

(l) Government Grants:

Government grants, related to assets, are recognised in the Statement of Profit and Loss on a systematic basis over the periods in which the Company recognises the related costs for which the grants are intended to compensate.

Government grants related to income under State Investment Promotion Scheme linked with VAT / GST payment, are recognised in the Statement of Profit and Loss in the period in which they become receivable.

Government grants are not recognised until there is reasonable assurance that the Company will comply with the conditions attached to them and that the grants will be received.

The benefit of a government loan at a below-market rate of interest is treated as a government grant, measured as the difference between proceeds received and the fair value of the loan based on prevailing market interest rates and is being recognised in the Statement of Profit and Loss.

(m) Provisions, Contingent Liabilities and Contingent Assets:

Provisions are recognised when the Company has a present obligation (legal or constructive) as a result of a past event and it is probable that an outflow of resources, that can be reliably estimated, will be required to settle such an obligation.

If the effect of the time value of money is material, provisions are determined by discounting the expected future cash flows to net present value using an appropriate pre-tax discount rate that reflects current market assessments of the time value of money and, where appropriate, the risks specific to the liability. Unwinding of the discount is recognised in the Statement of Profit and Loss as a finance cost. Provisions are reviewed at each reporting date and are adjusted to reflect the current best estimate.

A present obligation that arises from past events where it is either not probable that an outflow of resources will be required to settle or a reliable estimate of the amount cannot be made, is disclosed as a contingent liability. Contingent liabilities are also disclosed when there is a possible obligation arising from past events, the existence of which will be confirmed only by the occurrence or non-occurrence of one or more uncertain future events not wholly within the control of the Company.

Claims against the Company where the possibility of any outflow of resources in settlement is remote, are not disclosed as contingent liabilities.

Contingent assets are not recognised or disclosed in financial statements since this may result in the recognition of income that may never be realised. However, when the realisation of income is virtually certain, then the related asset is not a contingent asset and is recognised.

(n) Mines Restoration Provision:

An obligation for restoration, rehabilitation and environmental costs arises when environmental disturbance is caused by the development or ongoing extraction from mines. Costs arising from restoration at closure of the mines and other site preparation work are provided for based on their discounted net present value, with a corresponding amount being capitalised at the start of each project. The amount provided for is recognised, as soon as the obligation to incur such costs arises. These costs are charged to the Statement of Profit and Loss over the life of the operation through the depreciation of the asset and the unwinding of the discount on the provision. The costs are reviewed periodically and are adjusted to reflect known developments which may have an impact on the cost or life of operations. The cost of the related asset is adjusted for changes in the provision due to factors such as updated cost estimates, new disturbance and revisions to discount rates. The adjusted cost of the asset is depreciated prospectively over the lives of the assets to which they relate. The unwinding of the discount is shown as a finance cost in the Statement of Profit and Loss.

(o) Revenue Recognition:

- (i) Revenue from Contracts with Customers
 - Revenue is recognized on the basis of approved contracts regarding the transfer of goods or services to a customer for an amount that reflects the consideration to which the entity expects to be entitled in exchange for those goods or services.
 - Revenue is measured at the fair value of consideration received or receivable taking into account the amount of discounts, incentives, volume rebates, outgoing taxes on sales. Any amounts receivable from the customer are recognised as revenue after the control over the goods sold are transferred to the customer which is generally on dispatch/delivery of goods.
 - Variable consideration This includes incentives, volume rebates, discounts etc. It is estimated at contract inception considering the terms of various schemes with customers and constrained until it is highly probable that a significant revenue reversal in the amount of cumulative revenue recognised

will not occur when the associated uncertainty with the variable consideration is subsequently resolved. It is reassessed at end of each reporting period.

- Significant financing component Generally, the Company receives short-term advances from its customers. Using the practical expedient in Ind AS 115, the Company does not adjust the promised amount of consideration for the effects of a significant financing component if it expects, at contract inception, that the period between the transfer of the promised good or service to the customer and when the customer pays for that good or service will be one year or less.
- (ii) Dividend income is accounted for when the right to receive the income is established.
- (iii) Interest income is recognised using the Effective Interest Method.

(p) Lease:

Leases are classified as finance leases whenever the terms of the lease transfer substantially all the risks and rewards of ownership to the lessee. All other leases are classified as Operating Leases.

Operating Lease: Lease rentals are charged or recognised in the Statement of Profit and Loss on a straight-line basis over the lease term, except where the payment are structured to increase in line with expected general inflation to compensate for the expected inflationary cost increase.

Finance Lease: Assets held under finance leases are recognised as assets of the Company at their fair value at the inception of the lease or, if lower, at the present value of the minimum lease payments. The corresponding liability to the lessor is included in the Balance Sheet as a finance lease obligation. Lease payments are apportioned between finance charges and reduction of the lease obligation so as to achieve a constant rate of interest on the remaining balance of the liability. Finance charges are charged to the Statement of Profit and Loss, unless they are directly attributable to qualifying assets, in which case they are capitalised in accordance with the Company's policy on borrowing costs.

(q) Employee benefits:

Gratuity

The gratuity, a defined benefit plan, payable to the employees is based on the Employees' service and last drawn salary at the time of the leaving of the services of the Company and is in accordance with the Rules of the Company for payment of Gratuity. Liability with regards to gratuity plan is determined using the projected unit credit method, with actuarial valuations being carried out by a qualified independent actuary at the end of each annual reporting period. Re-measurement, comprising actuarial gains and losses, the effect of the changes to the asset ceiling (if applicable) and the return on plan assets (excluding net interest), is reflected immediately in the Balance Sheet with a charge or credit recognised in Other Comprehensive Income (OCI) in the period in which they occur. Re-measurement recognised in OCI is reflected immediately in retained earnings and will not be reclassified to Statement of Profit and Loss. Past service cost is recognised in the Statement of Profit and Loss in the period of a plan amendment. Interest is calculated by applying the discount rate at the beginning of the period to the net defined benefit liability or asset and is recognised in the Statement of Profit and Loss. Defined benefit costs are categorised as follows:

- service cost (including current service cost, past service cost, as well as gains and losses on curtailments and settlements);
- net interest expense or income; and
- re-measurement

The present value of the defined benefit plan liability is calculated using a discount rate which is determined by reference to market yields at the end of the reporting period on government bonds.

The defined benefit obligation recognised in the Balance Sheet represents the actual deficit or surplus in the Company's defined benefit plans. Any surplus resulting from this calculation is limited to the present value of any economic benefits available in the form of refunds from the plans or reductions in future contributions to the plans.

Superannuation

Certain employees of the Company are eligible for participation in defined contribution plans such as superannuation and national pension fund. Contributions towards these funds are recognized as an expense periodically based on the contribution by the Company, since Company has no further obligation beyond its periodic contribution.

Provident Fund

The eligible employees of the Company are entitled to receive benefits in respect of provident fund, which is a defined benefit plan, for which both the employees and the Company make monthly contributions at a specified percentage of the covered employees' salary. The contributions as specified under the law are made to the approved provident fund which is set up by the Company. The Company is liable for annual contributions and any shortfall in the fund assets based on the government specified minimum rates of return and recognises such contributions and shortfall, if any, as an expense in the year incurred.

Other employee benefits

A liability is recognised for benefits accruing to employees in respect of wages and salaries, annual leave and sick leave in the period the related service is rendered.

Liabilities recognised in respect of short-term employee benefits are measured at the undiscounted amount of the benefits expected to be paid in exchange for the related service.

Liabilities recognised in respect of other long-term employee benefits are measured using the projected unit credit method by a qualified independent actuary at the end of each annual reporting period, at the present value of the estimated future cash outflows expected to be made by the Company in respect of services provided by employees up to the reporting date. Re-measurement gains / losses are recognised in the Statement of Profit and Loss in the period in which they arise.

(r) Income Taxes:

Income Tax expenses comprise current tax and deferred tax charge or credit.

Current Tax is measured on the basis of estimated taxable income for the current accounting period in accordance with the applicable tax rates and the provisions of the Income-tax Act, 1961 and other applicable tax laws.

Deferred tax is recognised, on all temporary differences at the reporting date between the tax base of assets and liabilities and their carrying amounts for financial reporting purposes. Deferred tax assets and liabilities are measured at the tax rates that are expected to be applied to the temporary differences when they reverse, based on the laws that have been enacted or substantively enacted at the reporting date. Tax relating to items recognised directly in equity or OCI is recognised in equity or OCI and not in the Statement of Profit and Loss. MAT Credits are in the form of unused tax credits that are carried forward by the Company for a specified period of time, hence it is grouped with Deferred Tax Asset. MAT is recognised as an asset only when and to the extent there is convincing evidence that the Company will pay normal income tax during the specified period.

Current tax assets and current tax liabilities are offset when there is a legally enforceable right to set off the recognised amounts and there is an intention to settle the asset and the liability on a net basis. Deferred tax assets and deferred tax liabilities are offset when there is a legally enforceable right to set off current tax assets against current tax liabilities; and the deferred tax assets and the deferred tax liabilities relate to income taxes levied by the same taxation authority.

A deferred tax asset is recognised to the extent that it is probable that future taxable profits will be available against which the temporary difference can be utilised. Deferred tax assets are reviewed at each reporting date and are recognised / reduced to the extent that it is probable / no longer probable respectively that the related tax benefit will be realised.

(s) Earnings Per Share:

Basic Earnings Per Share ("EPS") is computed by dividing the net profit / (loss) after tax for the year attributable to the equity shareholders by the weighted average number of equity shares outstanding during the year. The weighted average number of equity shares outstanding during the year is adjusted for treasury shares.

For the purpose of calculating diluted earnings per share, net profit / (loss) after tax for the year attributable to the equity shareholders is divided by the weighted average number of equity shares which could have been issued on the conversion of all dilutive potential equity shares and is adjusted for the treasury shares held by the Company to satisfy the exercise of the share options by the employees.

(t) Foreign Currency transactions:

Transactions in currencies other than the Company's functional currency (i.e. foreign currencies) are recognised at the rates of exchange prevailing at the dates of the transactions. At the end of each reporting period, monetary items denominated in foreign currencies are translated at the rates prevailing at that date. Non-monetary items carried at fair value that are denominated in foreign currencies are translated at the rates prevailing at the date when the fair value was determined. Non-monetary items that are measured in terms of historical cost in a foreign currency are translated using the exchange rate as at the date of initial transactions.

Exchange differences on monetary items are recognised in the Statement of Profit and Loss in the period in which they arise except for:

- exchange differences on foreign currency borrowings relating to assets under construction for future productive use, which are included in the cost of those assets when they are regarded as an adjustment to interest costs on those foreign currency borrowings;
- exchange differences relating to qualifying effective cash flow hedges and qualifying net investment hedges in foreign operations which are recognised in OCI.

(u) Investment in Subsidiaries, Associates and Joint Ventures:

The Company's investment in its subsidiaries, associates and Joint Ventures are carried at cost net of accumulated impairment, if any.

On disposal of the Investment, the difference between the net disposal proceeds and the carrying amount is charged or credited to the Statement of Profit and Loss.

(v) Financial Instruments:

Financial assets and financial liabilities are recognised when a Company becomes a party to the contractual provisions of the instruments.

Initial Recognition:

Financial assets and financial liabilities are initially measured at fair value. Transaction costs that are directly attributable to the acquisition or issue of financial assets and financial liabilities (other than financial assets and financial liabilities at fair value through profit or loss and ancillary costs related to borrowings) are added to or deducted from the fair value of the financial assets or financial liabilities, as appropriate, on initial recognition. Transaction costs directly attributable to the acquisition of financial assets or financial liabilities at fair value through profit or loss are charged to the Statement of Profit and Loss over the tenure of the financial assets or financial liabilities.

Classification and Subsequent Measurement: Financial Assets

The Company classifies financial assets as subsequently measured at amortised cost, Fair Value through Other Comprehensive Income ("FVOCI") or Fair Value through Profit or Loss ("FVTPL") on the basis of following:

- the entity's business model for managing the financial assets and
- the contractual cash flow characteristics of the financial asset.

Amortised Cost:

A financial asset shall be classified and measured at amortised cost if both of the following conditions are met:

- the financial asset is held within a business model whose objective is to hold financial assets in order to collect contractual cash flows and
- the contractual terms of the financial asset give rise on specified dates to cash flows that are solely payments of principal and interest on the principal amount outstanding.

In case of financial assets classified and measured at amortised cost, any interest income, foreign exchange gains or losses and impairment are recognised in the Statement of Profit and Loss.

Fair Value through OCI:

A financial asset shall be classified and measured at fair value through OCI if both of the following conditions are met:

- the financial asset is held within a business model whose objective is achieved by both collecting contractual cash flows and selling financial assets and
- the contractual terms of the financial asset give rise on specified dates to cash flows that are solely payments of principal and interest on the principal amount outstanding.

Fair Value through Profit or Loss:

A financial asset shall be classified and measured at fair value through profit or loss unless it is measured at amortised cost or at fair value through OCI.

All recognised financial assets are subsequently measured in their entirety at either amortised cost or fair value, depending on the classification of the financial assets.

For financial assets at FVTPL, net gains or losses, including any interest or dividend income, are recognised in the Statement of Profit and Loss.

Classification and Subsequent Measurement: Financial liabilities

Financial liabilities are classified as either financial liabilities at FVTPL or 'other financial liabilities'.

Financial Liabilities at FVTPL:

Financial liabilities are classified as at FVTPL when the financial liability is held for trading or is a derivative (except for effective hedge) or are designated upon initial recognition as FVTPL.

Gains or Losses, including any interest expense on liabilities held for trading are recognised in the Statement of Profit and Loss.

Other Financial Liabilities:

Other financial liabilities (including borrowings and trade and other payables) are subsequently measured at amortised cost using the effective interest method.

The effective interest rate is the rate that exactly discounts estimated future cash payments (including all fees and points paid or received that form an integral part of the effective interest rate, transaction costs and other premiums or discounts) through the expected life of the financial liability, or (where appropriate) a shorter period, to the amortised cost on initial recognition.

Interest expense (based on the effective interest method), foreign exchange gains and losses, and any gain or loss on derecognition is recognised in the Statement of Profit and Loss.

Impairment of financial assets:

Expected credit losses are recognized for all financial assets subsequent to initial recognition other than financial assets in FVTPL category. For financial assets other than trade receivables, as per Ind AS 109, the Company recognises 12 month expected credit losses for all originated or acquired financial assets if at the reporting date the credit risk of the financial asset has not increased significantly since its initial recognition. The expected credit losses if the credit risk on financial asset increases significantly since its initial recognition.

The Company's trade receivables do not contain significant financing component and as per simplified approach, loss allowances on trade receivables are measured using provision matrix at an amount equal to life time expected losses i.e. expected cash shortfall.

The impairment losses and reversals are recognised in Statement of Profit and Loss.

Derecognition of financial assets and financial liabilities:

The Company derecognises a financial asset when the contractual rights to the cash flows from the asset expire, or when it transfers the financial asset and substantially all the risks and rewards of ownership of the asset to another party. If the Company neither transfers nor retains substantially all the risks and rewards of ownership and continues to control the transferred asset, the Company recognises its retained interest in the asset and an associated liability for amounts it may have to pay. If the Company retains substantially all the risks and rewards of ownership of a transferred financial asset, the Company continues to recognise the financial asset and also recognises an associated liability for amounts it has to pay.

On derecognition of a financial asset, the difference between the asset's carrying amount and the sum of the consideration received and receivable and the cumulative gain or loss that had been recognised in OCI and accumulated in equity is recognised in the Statement of Profit and Loss.

The Company de-recognises financial liabilities when and only when, the Company's obligations are discharged, cancelled or have expired. The difference between the carrying amount of the financial liability de-recognised and the consideration paid and payable is recognised in the Statement of Profit and Loss.

Financial Guarantee Contract Liabilities:

Financial Guarantee Contract Liabilities are disclosed in financial statements in accordance with Ind AS 37 – Provisions, Contingent Liabilities and Contingent Assets.

(w) Cash and cash equivalents:

Cash and cash equivalents in the Balance Sheet comprise cash at bank and in hand and short-term deposits with banks that are readily convertible into cash which are subject to insignificant risk of changes in value and are held for the purpose of meeting short-term cash commitments.

(x) Financial liabilities and equity instruments:

• Classification as debt or equity

Debt and equity instruments issued by the Company are classified as either financial liabilities or as equity

in accordance with the substance of the contractual arrangements and the definitions of a financial liability and an equity instrument.

• Equity instruments

An equity instrument is any contract that evidences a residual interest in the assets of an entity after deducting all of its liabilities. Equity instruments issued by a Company are recognised at the proceeds received.

(y) Derivative financial instruments:

The Company enters into derivative financial instruments viz. foreign exchange forward contracts, interest rate swaps and cross currency swaps to manage its exposure to interest rate, foreign exchange rate risks and commodity prices. The Company does not hold derivative financial instruments for speculative purposes.

Derivatives are initially recognised at fair value at the date the derivative contracts are entered into and are subsequently remeasured to their fair value at the end of each reporting period. The resulting gain or loss is recognised in profit or loss immediately excluding derivatives designated as cashflow hedge.

(z) Hedge accounting:

The Company designates certain hedging instruments in respect of foreign currency risk, interest rate risk and commodity price risk as cash flow hedges. At the inception of the hedge relationship, the entity documents the relationship between the hedging instrument and the hedged item, along with its risk management objectives and its strategy for undertaking various hedge transactions. Furthermore, at the inception of the hedge and on an ongoing basis, the Company documents whether the hedging instrument is highly effective in offsetting changes in fair values or cash flows of the hedged item attributable to the hedged risk.

The effective portion of changes in the fair value of the designated portion of derivatives that qualify as cash flow hedges is recognised in OCI and accumulated under equity. The gain or loss relating to the ineffective portion is recognised immediately in profit or loss.

Amounts previously recognised in OCI and accumulated in equity relating to effective portion as described above are reclassified to Statement of Profit and Loss in the periods when the hedged item affects the Statement of Profit or Loss, in the same line as the recognised hedged item. However, when the hedged forecast transaction results in the recognition of a non-financial asset or a non-financial liability, such gains and losses are transferred from equity and included in the initial measurement of the cost of the non-financial asset or non-financial liability.

Hedge accounting is discontinued prospectively when the hedging instrument expires or is sold, terminated, or exercised, or when it no longer qualifies for hedge accounting. Any gain or loss recognised in OCI and accumulated in equity at that time remains in equity and is recognised when the forecast transaction is ultimately recognised in the Statement of Profit and Loss. When a forecast transaction is no longer expected to occur, the gain or loss accumulated in equity is recognised immediately in the Statement of Profit and Loss.

(aa) Segment Reporting - Identification of Segments:

An operating segment is a component of the Company that engages in business activities from which it may earn revenues and incur expenses, whose operating results are regularly reviewed by the company's Chief Operating Decision Maker ("CODM") to make decisions for which discrete financial information is available. Based on the management approach as defined in Ind AS 108, the CODM evaluates the Company's performance and allocates resources based on an analysis of various performance indicators by business segments and geographic segments.

(bb) Business Combination:

The Company applies the acquisition method in accounting for business combinations. The consideration transferred by the Company to obtain control of a business is calculated as the sum of the fair values of assets

transferred, liabilities incurred and the equity interests issued by the Company as at the acquisition date i.e. date on which it obtains control of the acquiree which includes the fair value of any asset or liability arising from a contingent consideration arrangement. Acquisition-related costs are recognised in the statement of profit and loss as incurred, except to the extent related to the issue of debt or equity securities.

Identifiable assets acquired and liabilities assumed in a business combination are measured initially at their fair values on acquisition-date.

Intangible Assets acquired in a Business Combination and recognised separately from Goodwill are initially recognised at their fair value at the acquisition date (which is regarded as their cost).

Subsequent to initial recognition, intangible assets acquired in a Business Combination are reported at cost less accumulated amortisation and accumulated impairment losses, on the same basis as intangible assets that are acquired separately.

Goodwill is measured as the excess of the aggregate of the consideration transferred and the amount recognised for non-controlling interests, and any previous interest held, over the net identifiable assets acquired and liabilities assumed. Such goodwill is tested annually for impairment. If the fair value of the net assets acquired is in excess of the aggregate consideration transferred, the excess is termed as bargain purchase.

In case of a bargain purchase, before recognizing a gain in respect thereof, the Company determines whether there exists clear evidence of the underlying reasons for classifying the business combination as a bargain purchase thereafter, the Company reassesses whether it has correctly identified all the assets acquired and liabilities assumed and recognises any additional assets or liabilities that are so identified, any gain thereafter is recognised in OCI and accumulated in equity as Capital Reserve. If there does not exist clear evidence of the underlying reasons for classifying the Business combination as a bargain purchase, the Company recognises the gain, after reassessing and reviewing, directly in equity as Capital Reserve.

Contingent consideration is classified either as equity or financial liability. Amount classified as financial liability are subsequently re-measured to fair value with changes in fair value recognised in statement of profit and loss.

Note 1(B) Critical accounting judgements and key sources of estimation uncertainty:

The preparation of the Company's financial statements requires management to make judgements, estimates and assumptions that affect the reported amounts of revenues, expenses, assets and liabilities, and the accompanying disclosures, and the disclosure of contingent liabilities. Uncertainty about these assumptions and estimates could result in outcomes that require a material adjustment to the carrying amount of assets or liabilities affected in future periods.

(a) Critical judgments in applying accounting policies:

In the process of applying the Company's accounting policies, management has made the following judgments, which have the most significant effect on the amounts recognised in the standalone financial statements.

Classification of Madanpur (North) Coal Company Limited as Investment in an Associate:

A Joint Venture Company (JV) "Madanpur (North) Coal Company Limited" was formed by allocatees of Madanpur North Coal Block. As per Ind AS 111, when all the parties, or a group of parties, considered collectively, are able to direct the activities that significantly affect the returns of the arrangement (i.e. the relevant activities), the parties control the arrangement collectively. Also, joint control exists only when decisions about the relevant activities require the unanimous consent of all the parties. In terms of the JV agreement between the parties, each JV partner has right to nominate one director on the board of JV and major decisions shall be taken by a majority of 75% of the directors present. Since there is no unanimous consent required from the parties, in the judgement of the management the Company does not have joint control over the JV. However, considering the Company's representation in the board and the extent of its ability to exercise the influence over the decision over the relevant activities, the JV has been considered as an associate and accounted under the equity method.

(b) Key assumptions:

The key assumptions concerning the future and other key sources of estimation uncertainty at the reporting date, that have a significant risk of causing a material adjustment to the carrying amounts of assets and liabilities within the next financial year, are described below. The Company based its assumptions and estimates on parameters available when the financial statements were prepared. Existing circumstances and assumptions about future developments, however, may change due to market changes or circumstances arising that are beyond the control of the Company. Such changes are reflected in the assumptions when they occur.

(i) Useful Lives of Property, Plant & Equipment and Intangible Assets:

The Company uses its technical expertise along with historical and industry trends for determining the economic life of an asset/component of an asset. The useful lives are reviewed by management periodically and revised, if appropriate. In case of a revision, the unamortised depreciable amount is charged over the remaining useful life of the assets. In case of certain mining rights the amortisation is based on the extracted quantity to the total mineral reserve.

(ii) Fair value measurement of financial instruments:

When the fair values of financial assets and financial liabilities recorded in the balance sheet cannot be measured based on quoted prices in active markets, their fair value is measured using valuation techniques including the Discounted Cash Flow model. The inputs to these models are taken from observable markets where possible, but where this is not feasible, a degree of judgement is required in establishing fair values. Judgements include considerations of inputs such as liquidity risk, credit risk and volatility.

(iii) Defined benefit plans:

The cost of the defined benefit gratuity plan, provident fund and other post-employment medical benefits and the present value of the gratuity and provident fund obligation are determined using actuarial valuations. An actuarial valuation involves making various assumptions that may differ from actual developments in the future. These include the determination of the discount rate, future salary increases and mortality rates. Due to the complexities involved in the valuation and its long-term nature, a defined benefit obligation is highly sensitive to changes in these assumptions. All assumptions are reviewed at each reporting date.

(iv) Mines Restoration Obligation:

In determining the fair value of the Mines Restoration Obligation, assumptions and estimates are made in relation to discount rates, the expected cost of mines restoration and the expected timing of those costs.

(v) Share-based payments:

The Company measures the cost of equity-settled transactions with employees using Black-Scholes model and cash settled transactions with employees using Binomial Tree model to determine the fair value of the liability incurred on the grant date. Estimating fair value for share-based payment transactions requires determination of the most appropriate valuation model, which is dependent on the terms and conditions of the grant.

This estimate also requires determination of the most appropriate inputs to the valuation model including the expected life of the share option, volatility and dividend yield and making assumptions about them.

The assumptions and models used for estimating fair value for share-based payment transactions are disclosed in Note 45.

(vi) Business Combination:

(a) Fair Valuation of Intangibles:

The Company has used royalty saved method for value analysis of limestone mining rights. The method estimates the value of future savings in royalty payments over the life of the mine accruing to the Company, by virtue of the transaction instead of obtaining the mining rights via the Government e-auction process.

The resulting post-tax cash flows for each of the years are recognised at their present value using a Weighted Average Cost of Capital ('WACC') relating to the risk of achieving the mine's projected savings.

(b) Fair Valuation of Tangibles:

Freehold land:

Freehold land was valued using the sales comparison method using prevailing rates of similar plots of land, circle rates provided by department of revenue and general market intelligence based on the size of land parcel.

Leasehold land:

Leasehold land was valued basis the leasehold interest for the remaining duration of the lease.

Other Assets:

The cost approach has been adopted for fair valuing all the assets except vehicles which have been measured at the old book values less depreciation.

The cost approach includes calculation of depreciated replacement cost using price trends applied to historical cost and capitalisation of all the indirect cost, these trends are on the basis of price indices obtained from recognized sources such as the RBI/ OEA or market intelligence. In the case of buildings in cement plants, appropriate weightages have been applied to cement, iron & steel and labour indices to arrive at the escalation factor and depreciating the same for past usage based on estimated total and remaining useful life of the asset.

₹ in Crores

NOTE 2: PROPERTY, PLANT AND EQUIPMENT AND INTANGIBLE ASSETS

		Gros	ss Block		0	Net Block			
Particulars	As at April 01, 2018	Additions	Deductions/ Adjustments/ Held for Disposal	As at March 31, 2019	As at April 01, 2018	For the year	Deductions/ Adjustments/ Held for Disposal	As at March 31, 2019	As at March 31, 2019
A. Tangible Assets *									
Land:									
Freehold Land	5,310.96	121.53	(10.67)	5,443.16	-	-	-	-	5,443.16
Leasehold Land	930.03	74.98	127.63	877.38	47.38	46.89	7.12	87.15	790.23
Buildings	4,206.55	203.88	58.41	4,352.02	412.12	172.01	3.23	580.90	3,771.12
Railway Sidings	653.08	39.75	0.03	692.80	98.27	44.17	-	142.44	550.36
Plant and Equipment:									
Own	26,698.11	1,669.68	2.55	28,365.24	3,277.35	1,548.45	16.33	4,809.47	23,555.77
Given on Lease	142.38	-	0.64	141.74	37.39	10.06	-	47.45	94.29
Office Equipment	148.99	36.81	14.11	171.69	84.40	28.45	12.40	100.45	71.24
Furniture and Fixtures	70.49	10.81	1.10	80.20	38.01	12.45	0.73	49.73	30.47
Vehicles	82.74	26.31	9.74	99.31	29.43	16.35	5.50	40.28	59.03
Total Tangible Assets	38,243.33	2,183.75	203.54	40,223.54	4,024.35	1,878.83	45.31	5,857.87	34,365.67
B. Capital Work-in-Progress									1,075.85
C. Intangible Assets									
Software	52.75	10.13	-	62.88	42.13	7.87	-	50.00	12.88
Mining Rights	160.53	14.97	0.11	175.39	12.18	10.14	0.04	22.28	153.11
Mining Reserve	2,715.87	-	-	2,715.87	39.07	66.61	-	105.68	2,610.19
Jetty Rights	182.86	-	-	182.86	26.77	7.86	5.31	29.32	153.54
Total Intangible Assets	3,112.01	25.10	0.11	3,137.00	120.15	92.48	5.35	207.28	2,929.72
D. Intangible Assets under Development									3.80
Total Assets (A + B + C + D)	41,355.34	2,208.85	203.65	43,360.54	4,144.50	1,971.31	50.66	6,065.15	38,375.04

* Net Block of Tangible Assets, amounting to ₹ 17,961.06 Crores (March 31, 2018 ₹ 14,787.09 Crores) are pledged as security against the Secured Borrowings.

			Gross Bloc	k	Depreciation and Amortisation				Net Block	
Particulars	As at April 01, 2017	Additions on acquisition	Additions	Deductions/ Adjustments/ Held for Disposal	As at March 31, 2018	As at April 01, 2017	For the year	Deductions/ Adjustments/ Held for Disposal	As at March 31, 2018	As at March 31, 2018
A. Tangible Assets										
Land										
Freehold Land	3,429.91	1,795.74	139.64	54.33	5,310.96	-	-	-	-	5,310.96
Leasehold Land	234.68	656.08	42.72	3.45	930.03	21.02	27.42	1.06	47.38	882.65
Buildings	2,654.42	1,388.03	182.87	18.77	4,206.55	260.49	155.78	4.15	412.12	3,794.43
Railway Sidings	444.14	80.64	128.30	-	653.08	58.64	39.63	-	98.27	554.81
Plant and Equipment:										
Own	18,142.98	7,747.57	847.07	39.51	26,698.11	1,912.52	1,375.02	10.19	3,277.35	23,420.76
Given on Lease	143.43	-	-	1.05	142.38	28.83	8.56	-	37.39	104.99
Office Equipment	113.84	6.25	30.07	1.17	148.99	58.42	26.69	0.71	84.40	64.59
Furniture and Fixtures	62.24	2.19	6.64	0.58	70.49	26.01	12.37	0.37	38.01	32.48
Vehicles	54.31	13.19	20.17	4.93	82.74	15.79	15.96	2.32	29.43	53.31
Total Tangible Assets	25,279.95	11,689.69	1,397.48	123.79	38,243.33	2,381.72	1,661.43	18.80	4,024.35	34,218.98
B. Capital Work-in- Progress										1,472.97
C. Other Intangible Assets										
Software	48.42	0.01	4.33	0.01	52.75	32.42	9.72	0.01	42.13	10.62
Mining Rights	162.89	-	8.22	10.58	160.53	9.31	4.62	1.75	12.18	148.35
Mining Reserve	-	2,715.87	-	-	2,715.87	-	39.07	-	39.07	2,676.80
Jetty Rights	182.86	-	-	-	182.86	18.91	7.86	-	26.77	156.09
Total Other Intangible Assets	394.17	2,715.88	12.55	10.59	3,112.01	60.64	61.27	1.76	120.15	2,991.86
D. Intangible Assets under Development										0.91
Total Assets (A+B+C+D)	25,674.12	14,405.57	1,410.03	134.38	41,355.34	2,442.36	1,722.70	20.56	4,144.50	38,684.72

₹ in Crores

NOTE 2: PROPERTY, PLANT AND EQUIPMENT AND INTANGIBLE ASSETS (Continued)

Pa	articulars	Year ended March 31, 2019	Year ended March 31, 2018
А.	Depreciation and Amortisation for the year	1,971.31	1,722.70
	Add: Obsolescence (Including impairment of ₹ 18.63 Crores (March 31, 2018 ₹ 27.39 Crores) towards Assets classified as held for disposal) (Refer Note 53)	39.21	42.92
	Less: Depreciation transferred to Pre-operative Expenses	(0.25)	(2.06)
	Depreciation as per Statement of Profit and Loss	2,010.27	1,763.56

 B. 1. Tangible Assets include assets for which ownership is not in the name of the Company - Gross Block of ₹ 359.08 Crores (March 31, 2018 ₹ 398.84 Crores).

2. Buildings include ₹ 12.13 Crores (March 31, 2018 ₹ 12.13 Crores) being cost of Debentures and Shares in a company entitling the right of exclusive occupancy and use of certain premises.

- Opening Gross Block includes Research and Development Assets (Building, Plant and Equipment, Furniture and Fixtures, Office Equipment and Intangible Assets) of ₹ 34.64 Crores (March 31, 2018 ₹ 33.63 Crores) and Net Block of ₹ 23.15 Crores (March 31, 2018 ₹ 25.84 Crores). Addition for the Research and Development Assets during the year is ₹ 9.92 Crores (March 31, 2018 ₹ 0.85 Crores).
- 4. Title of immovable properties having Gross Block of ₹2,869.26 Crores (March 31, 2018 ₹3,037.86 Crores) and Net Block of ₹2,786.23 Crores (March 31, 2018 ₹2,993.98 Crores) is yet to be transferred in the name of the Company.

5. The amount of expenditures recognised in the carrying amount of an item of PPE in the course of its construction:

Particulars	Year ended March 31, 2019	Year ended March 31, 2018
Pre-operative expenses pending allocation:		
Raw Materials Consumed	0.39	0.92
Power and Fuel Consumed	8.56	7.32
Salary, Wages, Bonus, Ex-gratia and Provisions	6.63	24.11
Insurance	0.06	1.38
Depreciation	0.25	2.06
Finance Costs	6.45	2.44
Miscellaneous expenses	17.63	9.89
Total Pre-operative expenses	39.97	48.12
Less: Sale of Products/Other Income	(1.38)	_
Less: Trial Run production transferred to Inventory	(8.46)	(6.60)
Add: Brought forward from Previous Year	85.65	74.50
Less: Capitalised/Charged during the Year	(83.26)	(30.37)
Balance included in Capital Work-in-Progress	32.52	85.65

₹ in Crores

NOTE 3: INVESTMENTS

Particulars	As at March	31, 2019	As at March 31, 2018		
rarticulars	Nos.	Amount	Nos.	Amount	
nquoted:					
vestments measured at Cost:					
Equity Instruments:					
Subsidiaries:					
Face value of ₹ 10 each fully paid:					
Dakshin Cements Limited	50,000	0.05	50,000	0.05	
Harish Cement Limited	247,217	153.93	247,217	153.93	
Bhagwati Lime Stone Company Private Limited	11,900	13.03	11,900	13.03	
Gotan Lime Stone Khanij Udyog Private Limited (Refer Note 34)	2,315,780	184.48	2,315,780	184.48	
UltraTech Nathdwara Cement Limited (Refer Note 35) *	3,400,000,000	3,429.20	-		
Face value of ₹ 10 each partly paid:					
Gotan Lime Stone Khanij Udyog Private Limited (Refer Note 34)	23,000	0.98	23,000	0.98	
Harish Cement Limited	384	0.15	-		
Face Value of Sri Lankan Rupee 10 each fully paid:					
UltraTech Cement Lanka (Private) Limited	40,000,000	23.03	40,000,000	23.03	
Face Value of UAE Dirham 10 each fully paid:					
UltraTech Cement Middle East Investments Limited	25,128,890	345.37	25,128,890	345.3	
Face Value of Indonesian Rupiah 8,923 each fully paid:					
PT UltraTech Mining Indonesia	987,069	4.75	987,069	4.7	
Face Value of Indonesian Rupiah 9,163 each fully paid:					
PT UltraTech Investment Indonesia	1,900,000	11.46	1,900,000	11.40	
Less: Provision for Impairment in value of Investment in both Indonesian Subsidiaries		(13.69)		(13.69	
		4,152.74		723.39	
Joint Ventures:					
Face value of ₹ 10 each fully paid:					
Bhaskarpara Coal Company Limited	8,141,050	8.14	8,141,050	8.14	
Less: Provision for Impairment in value of Investment		(1.65)		(1.65	
		6.49		6.4	
Associates:					
Face value of ₹ 10 each fully paid:					
Madanpur (North) Coal Company (P) Limited	1,152,560	1.15	1,152,560	1.15	
Less: Provision for Impairment in value of Investment		(0.22)		(0.22	
		0.93		0.93	
Aditya Birla Renewables SPV 1 Limited	10,852,442	10.85	3,523,520	3.52	

NOTE 3: INVESTMENTS (Continued)

₹ in Crores

Darticulars	As at March	31, 2019	As at March 31, 2018	
Particulars	Nos.	Amount	Nos.	Amount
Investments measured at Fair value through Profit or Loss:				
Equity Instruments:				
Face value of ₹ 10 each fully paid:				
Raj Mahal Coal Mining Limited	1,000,000	1.00	1,000,000	1.0
Green Infra Wind Power	120,000	0.12	144,000	0.14
NU Power Wind Farm	39,548	0.04	39,548	0.04
Watsun Infrabuild Private Limited	203,115	0.24	-	
		1.40		1.18
Preference Shares:				
4.5% Cumulative Non-Convertible Redeemable Preference Shares of ₹ 100 each fully paid				
Aditya Birla Health Services Limited	-	-	2,000,000	15.3
7% Non Cumulative Non-Convertible Redeemable Preference Shares of ₹ 100 each fully paid				
Aditya Birla Health Services Limited	2,000,000	16.00	-	
Units of Debt schemes of Various Mutual Funds		890.35		889.2
		5,078.76		1,640.0
Quoted:				
nvestments measured at Fair value through Profit or Loss:				
Tax free Bonds		356.40		362.7
Taxable Corporate Bonds		114.50		211.3
		5,549.66		2,214.1
Aggregate Book Value of:				
Quoted Investments		470.90		574.1
Unquoted Investments		5,078.76		1,640.0
		5,549.66		2,214.1
Aggregate Market Value of Quoted Investments		470.90		574.13
Aggregate amount of impairment in value of investment		15.56		15.5

* Includes waiver of preference dividend of ₹ 29.20 Crores considered as deemed investment.

₹ in Crores

NOTE 4: LOANS

	Non-Current		Current	
Particulars	As at March 31, 2019	As at March 31, 2018	As at March 31, 2019	As at March 31, 2018
Considered good, Secured:				
Loans against House Property (Secured by way of title deeds)	0.01	0.01	-	0.01
Considered good, Unsecured:				
Security Deposits	97.16	106.52	112.44	100.20
Loans to Related Parties (Refer Note 40)	-	-	1,799.75	2.86
Loans to Employees	12.60	8.62	7.30	7.95
	109.77	115.15	1,919.49	111.02

Note 4.1: Disclosure of Loans and Advances given to subsidiaries as per Regulation 34 (3) and 53 (f) of the SEBI (Listing Obligations and Disclosure Requirements) Regulations, 2015 and Section 186 of the Companies Act, 2013:

Name of the Subsidiary Companies	Amount Outstanding as at		Maximum Balance Outstanding during the year ended		Investn Subsidiary of the Co (No. of S	in Shares ompany
	March 31, 2019	March 31, 2018	March 31, 2019	March 31, 2018	March 31, 2019	March 31, 2018
Ultratech Nathdwara Cement Limited (avg. interest rate 3M MCLR+15 bps) (For discharging the liabilities in UNCL upon its acquisition)	1,799.75	-	1,834.75	-	-	-

NOTE 5: OTHER FINANCIAL ASSETS

	Non-Current		Current	
Particulars	As at March 31, 2019	As at March 31, 2018	As at March 31, 2019	As at March 31, 2018
Derivative Assets	19.99	1.00	-	37.07
Interest Accrued on Deposits and Investment	-	-	16.19	18.24
Fixed Deposits with Bank with Maturity Greater than twelve Months*	17.95	16.84	-	-
Government Grants Receivable	-	-	713.33	430.30
Others (Includes Insurance Claims, Railway Claims and Other Receivables)	_	_	112.98	11.79
	37.94	17.84	842.50	497.40

* Lodged as Security with Government Departments.

NOTE 6: OTHER NON-CURRENT ASSETS As at Particulars March 31, 2019 March 31, 2018 Capital Advances 1,848.44 2,126.38 (29.18) Less: Provision for Impairment (30.58) 1,817.86 2,097.20 Balance with Government Authorities 516.46 939.36 Prepaid Expenses 0.92 1.50 2,758.14 2,615.16

NOTE 7: INVENTORIES (Valued at lower of cost and net realisable value, unless otherwise stated)

Particulars	As at March 31, 2019	As at March 31, 2018
Raw Materials {includes in transit ₹ 42.65 Crores, (March 31, 2018: ₹ 17.13 Crores)}	337.19	276.74
Work-in-Progress	629.04	594.15
Finished Goods {includes in transit ₹ 25.61 Crores, (March 31, 2018: ₹ 8.14 Crores)}	338.71	280.52
Stock-in-trade	30.35	11.11
Stores & Spares {includes in transit ₹ 2.26 Crores, (March 31, 2018: ₹ 5.04 Crores)}	937.06	858.51
Fuel {includes in transit ₹ 430.99 Crores, (March 31, 2018: ₹ 381.98 Crores)}	936.75	1,001.00
Packing Materials {includes in transit ₹ 0.24 Crores, (March 31, 2018: ₹ 0.06 Crores)}	57.04	71.09
Scrap (valued at net realisable value)	7.48	8.38
	3,273.62	3,101.50

The Company follows suitable provisioning norms for writing down the value of Inventories towards slow moving, non-moving and surplus inventory. Provision for the year ₹ 18.17 Crores (March 31, 2018 ₹ Nil Crores).

NOTE 8: CURRENT INVESTMENTS – OTHERS

Particulars	As at March 31, 2019	
Investments measured at Fair value through Profit or Loss:		
Quoted:		
Taxable Corporate Bonds	57.54	-
Unquoted:		
Units of Debt Schemes of Various Mutual Funds	1,457.31	3,948.71
	1,514.85	3,948.71
Aggregate Book Value of:		
Quoted Investments	57.54	-
Unquoted Investments	1,457.31	3,948.71
	1,514.85	3,948.71
Aggregate Market Value of Quoted Investments	57.54	_

₹ in Crores

		₹ in Crores
NOTE 9: TRADE RECEIVABLES		
Particulars	As at March 31, 2019	As at March 31, 2018
Considered good, Secured	423.40	323.53
Considered good, Unsecured	1,674.19	1,390.67
Significant increase in Credit Risk	51.53	41.50
	2,149.12	1,755.70
Less: Allowances for credit losses	(51.53)	(41.50)
	2,097.59	1,714.20

NOTE 10: CASH AND CASH EQUIVALENTS

Particulars	As at March 31, 2019	As at March 31, 2018
Balance with banks (Current Account)	361.61	28.70
Cheques on hand	56.74	34.19
Cash on hand	1.13	1.02
	419.48	63.91

NOTE 11: BANK BALANCES OTHER THAN CASH AND CASH EQUIVALENTS

Particulars	As at March 31, 2019	As at March 31, 2018
Fixed Deposits with Banks *(Maturity more than three months and upto twelve months)	194.21	126.61
Earmarked Balance with Bank for Unpaid Dividends	10.27	8.80
	204.48	135.41

* Lodged as security with Government Departments ₹ 1.66 Crores (March 31, 2018 ₹ 0.51 Crores). Earmarked for specific purpose ₹ 192.55 Crores (March 31, 2018 ₹ 126.10 Crores).

NOTE 12: OTHER CURRENT ASSETS

Particulars	As at March 31, 2019	As at March 31, 2018
Advances to related parties (Refer Note 40)	65.91	5.80
Advances to Employees	4.54	3.92
Balance with Government Authorities	485.31	422.26
Advances to Suppliers	495.02	435.14
Prepaid Expenses	29.82	23.69
Others (Receivable from Gratuity Trust and Other Receivables)	70.93	80.30
	1,151.53	971.11

NOTE 13 (a): EQUITY SHARE CAPITAL

₹ in Crores

Particulars		As at March 31, 2019		As at March 31, 2018	
		No. of Shares	Amount	No. of Shares	Amount
Aut	horised				
	Equity Shares of ₹ 10 each	280,000,000	280.00	280,000,000	280.00
lss	ued, Subscribed and Fully Paid-up				
	Equity Shares of ₹ 10 each fully paid-up	274,642,720	274.64	274,613,985	274.61
(a)	Reconciliation of the Shares Outstanding at the beginning and at the end of the year				
	Outstanding at the beginning of the year	274,613,985	274.61	274,507,906	274.51
	Add: Shares issued under Employees Stock Options Scheme (ESOS)	28,735	0.03	106,079	0.10
	Outstanding at the end of the year	274,642,720	274.64	274,613,985	274.61
(b)	Shares held by Holding Company				
	Grasim Industries Limited	165,335,150	165.34	165,335,150	165.34
(c)	List of shareholders holding more than 5% of Paid-up Equity Share Capital	No. of Shares	% Holding	No. of Shares	% Holding
	Grasim Industries Limited	165,335,150	60.20%	165,335,150	60.21%
		No. of Shares	Amount	No. of Shares	Amount
(d)	Equity Shares of ₹ 10 each reserved for issue under ESOS	316,974	0.32	144,499	0.14
(e)	Aggregate number of Shares issued for consideration other than cash during the period of five years immediately preceding the reporting date				
	Equity Shares of ₹ 10 each issued in the financial year 2014-2015 as fully paid up to the shareholders of Jaypee Cement Corporation Ltd (JCCL), pursuant to the Scheme of Arrangement	141,643	0.14	141,643	0.14

(f) The Company has only one class of Equity Shares having a par value of ₹ 10 per share. Each shareholder is eligible for one vote per share held except for Global Depository Receipts. The dividend proposed by the Board of Directors is subject to the approval of the shareholders in the ensuing Annual General Meeting, except in case of interim dividend. In the event of liquidation, the equity shareholders are eligible to receive the remaining assets of the Company after distribution of all preferential amounts, in proportion to their shareholding.

(g) Pursuant to the Scheme of Amalgamation of SCL with the Company in the year 2014, the Company issued 149,533,484 Equity Shares of ₹ 10 each issued as fully paid up, for a consideration other than cash, to the shareholders of erstwhile Samruddhi Cement Limited (SCL). {Excluding issue of 8,503 Equity Shares kept in abeyance against shares of Grasim Industries Limited}.

NOTE 13 (b): OTHER EQUITY As at **Particulars** March 31, 2019 Capital Reserve 170.72 170.72 77.97 69.67 Securities Premium Debenture Redemption Reserve 366.25 324.17 General Reserve 21.830.41 20.030.41 23.00 17.29 Share option outstanding reserve **Treasury Shares** (81.21) **Retained Earnings** 5,299.09 5,042.79 Cash Flow Hedge Reserve (13.80)[6.64]27,672.43 **Total Other Equity** 25.648.41

The Description of the nature and purpose of each reserve within equity is as follows:

- (a) Capital Reserve: Company's capital reserve is mainly on account of acquisition of cement business of Larsen & Toubro Ltd., Gujarat Units of JCCL and cement capacities of 21.2 MTPA of Jaiprakash Associates Ltd (JAL) and JCCL, being excess of the net assets acquired over the consideration paid.
- (b) **Securities Premium:** Securities premium is credited when shares are issued at premium. It is utilised in accordance with the provisions of the Act, to issue bonus shares, to provide for premium on redemption of shares or debentures, equity related expenses like underwriting costs, etc.
- (c) Debenture Redemption Reserve (DRR): The Company has issued redeemable non-convertible debentures. Accordingly, the Companies (Share capital and Debentures) Rules, 2014 (as amended), requires the company to create DRR out of profits of the company available for payment of dividend. DRR is required to be created for an amount which is equal to 25% of the value of debentures issued.
- (d) General Reserve: The Company has transferred a portion of the net profit of the Company before declaring dividend to general reserve pursuant to the earlier provision of Companies Act, 1956. Mandatory transfer to general reserve is not required under the Act.
- (e) Shares Options Outstanding Reserve: The Company has three share option schemes under which options to subscribe for the Company's shares have been granted to certain executives and senior employees. The sharebased payment reserve is used to recognise the value of equity-settled share-based payments provided to employees, including key management personnel, as part of their remuneration. Refer to Note 45 for further details of these plans.
- (f) Treasury Shares: The Company has formed an Employee Welfare Trust for purchasing Company's share to be allotted to eligible employees under Employees Stock Options Scheme, 2018 (ESOS 2018). As per Ind AS 32 -Financial Instruments: Presentation, Reacquired equity shares of the Company are called Treasury Shares and deducted from equity.
- (g) **Cashflow Hedge Reserve:** The Company has designated its hedging instruments obtained after April 01, 2015 as cash flow hedges and any effective portion of cashflow hedge is maintained in the said reserve. In case the hedging becomes ineffective, the amount is recognised in the Statement of Profit and Loss.

₹ in Crores

₹ in Crores

NOTE 14: NON-CURRENT BORROWINGS

	Non-Current		Current Ma Long-Terr	
Particulars	As at March 31, 2019	As at March 31, 2018	As at March 31, 2019	As at March 31, 2018
Secured:				
Non-Convertible Debentures – Note (a1)	1,050.00	1,525.00	475.00	400.00
Term Loans from Banks:				
In Foreign Currency – Note (b1)	345.78	325.88	-	260.70
In Local Currency – Note (c)	11,483.38	10,489.00	5.62	-
	11,829.16	10,814.88	5.62	260.70
Sales Tax Deferment Loan – Note (d1)	142.40	-	31.87	-
	13,021.56	12,339.88	512.49	660.70
Unsecured:				
Non-Convertible Debentures – Note (a2)	1,010.00	650.00	-	-
Term Loans from Banks:				
In Foreign Currency - Note (b2)	666.85	628.47	-	162.94
Sales Tax Deferment Loan – Note (d2)	240.87	260.01	23.63	29.67
	1,917.72	1,538.48	23.63	192.61
	14,939.28	13,878.36	536.12	853.31

* Amount disclosed under the head 'Other Financial Liabilities' (Refer Note 15).

(a1) Non-Convertible Debentures (NCDs):

Particulars	As at March 31, 2019	As at March 31, 2018
Secured:		
7.53% NCDs (Redeemable at par on August 21, 2026)	500.00	500.00
7.15% NCDs (Redeemable at par on October 18, 2021)	300.00	300.00
7.57% NCDs (Redeemable at par on August 06, 2021)	250.00	250.00
7.57% NCDs (Redeemable at par on August 13, 2019)	300.00	300.00
7.57% NCDs (Redeemable at par on August 08, 2019)	175.00	175.00
7.85% NCDs (Redeemable at par on December 18, 2018)	-	200.00
7.84% NCDs (Redeemable at par on April 09, 2018)	-	200.00
	1,525.00	1,925.00
Less: Current Portion of NCDs shown under Other Financial Liabilities	(475.00)	(400.00)
	1,050.00	1,525.00

The NCDs are secured by way of first charge, having pari passu rights, on the Company's fixed assets (save and except stocks and book debts), both present and future, situated at certain locations, in favour of Debenture Trustees.

NOTE 14: NON-CURRENT BORROWINGS (Continued)

(a2) Non-Convertible Debentures (NCDs):

Particulars	As at March 31, 2019	As at March 31, 2018
Unsecured:		
6.93% NCDs (Redeemable at par on November 25, 2021)	250.00	250.00
6.99% NCDs (Redeemable at par on November 24, 2021)	400.00	400.00
8.36% NCDs (Redeemable at par on June 07, 2021)	360.00	_
	1,010.00	650.00

(b1) Term Loans from Banks in Foreign Currency:

Particulars	Repayment Schedule	As at March 31, 2019	As at March 31, 2018
Secured:			
State Bank of India, New York [@]			
(US Dollar: 1.00 Crores; March 31, 2018: 1.00 Crores)	March 2023	69.16	65.18
State Bank of India, New York [@]			
(US Dollar: 2.00 Crores; March 31, 2018: 2.00 Crores)	February 2023	138.31	130.35
State Bank of India, New York ^a			
(US Dollar: 2.00 Crores; March 31, 2018: 2.00 Crores)	February 2023	138.31	130.35
HSBC Bank (Mauritius) Ltd., Mauritius			
(US Dollar: Nil; March 31, 2018: 4.00 Crores)	Repaid in February 2019	-	260.70
		345.78	586.58
Less: Current Portion of Foreign Currency Loans		-	(260.70)
shown under Other Financial Liabilities			
		345.78	325.88

The above mentioned loans are secured by way of first charge, having pari passu rights, on the Company's fixed assets, both present and future, situated at certain locations, in favour of Company's lenders/trustees.

^a Initially availed from J P Morgan Chase Bank N.A., Singapore; transferred to State Bank of India, New York in August 2018 by the lender.

(b2) Term Loans from Banks in Foreign Currency:

Particulars	Repayment Schedule	As at March 31, 2019	As at March 31, 2018
Unsecured:			
Export Development, Canada (US Dollar: 4.64 Crores; March 31, 2018: 4.64 Crores)	June 2021	321.08	302.60
Export Development, Canada (US Dollar: 5.00 Crores; March 31, 2018: 5.00 Crores)	May 2021	345.77	325.87
Bank of America N.A., Taiwan (US Dollar: Nil; March 31, 2018: 2.50 Crores)	Repaid in October 2018	-	162.94
		666.85	791.41
Less: Current Portion of Foreign Currency Loans shown under Other Financial Liabilities		-	(162.94)
		666.85	628.47

₹ in Crores

₹ in Crores

NOTE 14: NON-CURRENT BORROWINGS (Continued)

(c) Term Loans from Banks in Local Currency:

Particulars	Repayment Schedule	As at March 31, 2019	As at March 31, 2018
Secured:			
Axis Bank Ltd	26 quarterly instalments beginning December 2022	757.08	2,664.71
ICICI Bank Ltd	28 quarterly instalments beginning December 2022	614.00	2,000.00
HDFC Bank Ltd	60 quarterly instalments beginning September 2022	3,317.92	3,317.92
Axis Bank Ltd	Repaid in February 2019	-	592.37
ICICI Bank Ltd	Repaid in February 2019	-	1,614.00
State Bank of India	4 Half yearly instalments beginning May 2022	300.00	300.00
State Bank of India [@]	60 quarterly instalments beginning September 2022	5,000.00	-
HDFC Bank Ltd [@]	76 quarterly instalments beginning February 2020	1,500.00	-
		11,489.00	10,489.00
Less: Current Portion of		(5.62)	-
Term Loans shown under			
Other Financial Liabilities			
		11,483.38	10,489.00

The above mentioned loans are secured by way of first charge, having pari passu rights, on the Company's fixed assets, both present and future, situated at certain locations, in favour of Company's lenders/trustees.

[®] The Company is in the process of creating Security against the loan.

(d1) Sales Tax Deferment Loan:

Particulars	Repayment Schedule	As at March 31, 2019	As at March 31, 2018
Secured:			
Uttar Pradesh Financial Corporation	Varied Annual Payments from	174.27	-
	August 2019 to December 2024		
Less: Current Portion of Sales Tax Deferment		(31.87)	-
loan shown under Other Financial Liabilities			
		142.40	-

Sales Tax Deferment Loan is secured by bank guarantee backed by hypothecation of Inventories and Book debts of the Company.

(d2) Sales Tax Deferment Loan:

Particulars	Repayment Schedule	As at March 31, 2019	As at March 31, 2018
Unsecured:			
Department of Industries and Commerce, Haryana	Varied Annual Payments from	63.69	64.26
	January 2017 to March 2022		
Commercial Tax Department, Hyderabad	Varied Annual payments from	196.68	221.29
	October 2012 to October 2026		
Commercial Tax Department, Chhattisgarh	Payable in FY 2020	4.13	4.13
		264.50	289.68
Less: Current Portion of Sales tax deferment		(23.63)	(29.67)
loan shown under Other Financial Liabilities			
		240.87	260.01

₹ in Crores

NOTE 15: OTHER FINANCIAL LIABILITIES

	Non-Current		Current	
Particulars	As at March 31, 2019	As at March 31, 2018	As at March 31, 2019	As at March 31, 2018
Current maturities of long-term debts (Refer Note 14)	-	-	536.12	853.31
Interest Accrued but not due on Borrowings	-	-	188.01	161.94
Derivative Liability	-	28.27	-	-
Liability for Capital Goods	-	-	177.22	238.83
Security Deposits	-	-	1,334.83	1,224.98
Salaries, Wages, Bonus and Other Employee Payables	-	-	197.20	178.93
Investor Education and Protection Fund, will be credited with the following amounts (as and when due) Unpaid Dividends	-	-	10.28	8.81
	-	28.27	2,443.66	2,666.80

NOTE 16: PROVISIONS

	Non-Current		Current	
Particulars	As at	As at	As at	As at
	March 31,	March 31,	March 31,	March 31,
	2019	2018	2019	2018
Provision for Employee Benefits:				
For Employee Benefits (Refer Note 38)	5.36	7.20	221.59	214.51
Others:				
For Mines Restoration Expenditure	130.22	129.58	-	-
For Cost of transfer of Assets	-	-	217.58	270.81
	135.58	136.78	439.17	485.32

Note 16.1: Movement of provisions during the year as required by Ind AS - 37 "Provisions, Contingent Liabilities and Contingent Asset" specified under Section 133 of the Companies Act, 2013:

(a) Mines Restoration Expenditure:

Particulars	As at March 31, 2019	As at March 31, 2018
Opening Balance	129.58	91.75
Add: Provision during the year	(6.69)	30.53
Add: Unwinding of discount on Mine Restoration Provision	7.33	7.30
Closing Balance	130.22	129.58

(b) Provision for Cost of Transfer of Assets:

Particulars	As at March 31, 2019	As at March 31, 2018
Opening Balance	270.81	133.97
Add: Provision during the year	-	226.28
Less: Utilisation during the year	(53.23)	(89.44)
Closing Balance	217.58	270.81

NOTE 17: DEFERRED TAX LIABILITIES (NET)

₹ in Crores

Particulars	As at March 31, 2019	As at March 31, 2018	Recognised in Statement of Profit and Loss	Recognised in OCI	Recognised directly in Other Equity
Deferred Tax Assets:					
MAT Credit Entitlement	(1,365.60)	(1,168.40)	(197.20)	-	-
Provision allowed under tax on payment basis	(162.56)	(166.35)	3.79	-	-
Others	(111.55)	(103.01)	(4.69)	(3.85)	-
	(1,639.71)	(1,437.76)	(198.10)	(3.85)	-
Deferred Tax Liabilities:					
Tangible and Intangible Assets	5,135.76	4,487.87	647.89	-	-
Fair valuation of Investments	30.77	117.05	(86.28)	-	-
Others	17.53	6.89	10.64	-	-
	5,184.06	4,611.81	572.25	-	-
Net Deferred Tax Liability	3,544.35	3,174.05	374.15	(3.85)	-

Particulars	As at March 31, 2018	As at March 31, 2017	Recognised in Statement of Profit and Loss	Recognised in OCI	Recognised directly in Other Equity
Deferred Tax Assets:					
MAT Credit Entitlement	(1,168.40)	(838.12)	(330.28)	-	_
Provision allowed under tax on payment basis	(166.35)	(158.55)	(7.80)	-	-
Others	(103.01)	(103.51)	4.07	(3.57)	-
Unabsorbed depreciation/losses	-	(56.45)	56.45	-	-
	(1,437.76)	(1,156.63)	(277.56)	(3.57)	-
Deferred Tax Liabilities:					
Tangible and Intangible Assets	4,487.87	3,785.11	691.23	-	11.53
Fair valuation of Investments	117.05	144.07	(27.02)	-	-
Others	6.89	1.01	5.88	-	-
	4,611.81	3,930.19	670.09	-	11.53
Net Deferred Tax Liability	3,174.05	2,773.56	392.53	(3.57)	11.53

In respect of Deferred taxes, all items are attributable to origination and reversal of temporary differences.

Deferred tax benefits are generally recognised for all deductible temporary differences to the extent it is probable that taxable profits will be available against which, those deductible temporary differences can be realised.

NOTE 18: OTHER NON-CURRENT LIABILITIES		
Particulars	As at March 31, 2019	As at March 31, 2018
Deferred Income on Government Grants	4.33	4.50
Others	1.94	2.07
	6.27	6.57

NOTE 19: CURRENT BORROWINGS

Particulars	As at March 31, 2019	As at March 31, 2018
Unsecured:		
Redeemable preference shares issued on Business Combination (Refer Note 37)	1,000.10	1,000.10
Loans repayable on demand:		
From Banks - Cash Credits/Working Capital Borrowings	0.18	694.86
Others:		
From Banks (includes commercial paper)	846.23	496.82
From Others (commercial paper)	796.23	496.05
	2,642.74	2,687.83

NOTE 20: TRADE PAYABLES

Particulars	As at March 31, 2019	As at March 31, 2018
Trade Payables (other than Micro and Small Enterprises)	2,628.02	2,214.03
Due to Related Parties (Refer Note 40)	5.44	0.40
	2,633.46	2,214.43

NOTE 21: OTHER CURRENT LIABILITIES

Particulars	As at March 31, 2019	As at March 31, 2018
Advance from Customers and Others	247.21	300.35
Deferred Income on Government Grants	0.17	0.17
Others (including Provision for Expenses, Statutory liabilities)	2,981.12	2,419.57
	3,228.50	2,720.09

₹ in Crores

Particulars		Year ended March 31, 2019	
Sale of Products and Services			March 31, 2018
Sale of Manufactured Products	32,914.44		28,803.46
Sale of Traded Products	2,188.95		1,004.48
Sale of Services	1.37		16.28
		35,104.76	29,824.22
Other Operating Revenues			
Scrap Sales	68.52		57.61
Lease Rent	0.02		0.06
Insurance Claim	15.55		18.44
Provisions no longer required written back	24.27		9.23
Unclaimed Liabilities written back	26.42		23.23
Government Grants (Refer Note 52)	443.92		304.58
Miscellaneous Income/Receipts	20.04		14.38
		598.74	427.53
		35,703.50	30,251.75

NOTE 22: REVENUE FROM OPERATIONS (Refer Note 55 and 58)

NOTE 23: OTHER INCOME

Particulars	Year ended March 31, 2019		Year ended March 31, 2018
Interest Income on			
Government and Other Securities	24.90		34.65
Bank and Other Accounts	128.54		29.03
		153.44	63.68
Dividend Income on			
Current Investments - Mutual Fund	22.45		-
Non-Current Investment - From a Subsidiary Company	-		13.68
		22.45	13.68
Exchange Gain (net)		43.00	30.14
Profit on Sale of Property, plant and equipment (net)		3.33	-
Fair Value movement in Derivative Instruments		1.66	3.07
Gain on Fair valuation of Investments through Profit or Loss		120.36	263.57
Profit on Sale of Current and Non-Current Investments (net)		108.92	114.81
Provision no Longer required written back (Refer Note 59)		0.22	104.42
Others		18.07	6.18
		471.45	599.55

₹ in Crores

NOTE 24: COST OF MATERIALS CONSUMED		
Particulars	Year ended March 31, 2019	Year ended March 31, 2018
Opening Stock	276.74	229.10
Add: Stock transferred from JAL and JCCL, pursuant to Scheme of Arrangement	-	8.72
Purchases	4,797.67	4,017.28
	5,074.41	4,255.10
Less: Closing Stock	337.19	276.74
	4,737.22	3,978.36

NOTE 25: PURCHASES OF STOCK-IN-TRADE

Particulars	Year ended March 31, 2019	Year ended March 31, 2018
Grey Cement	1,161.49	434.16
Others (UltraTech Building Solution)	420.86	380.21
	1,582.35	814.37

NOTE 26: CHANGES IN INVENTORIES OF FINISHED GOODS, STOCK-IN-TRADE AND WORK-IN-PROGRESS

Particulars	Year ended March 31, 2019	Year ended March 31, 2018
Closing Inventories		
Work-in-progress	629.04	594.15
Finished Goods	338.71	280.52
Stock in Trade	30.35	11.11
	998.10	885.78
Opening Inventories		
Work-in-progress	594.15	407.74
Finished Goods	280.52	345.27
Stock in Trade	11.11	-
	885.78	753.01
(Increase)/Decrease in Inventories	(112.32)	(132.77)
Add: Stock transferred from JAL and JCCL, pursuant to Scheme of Arrangement	-	66.79
(Less): Reversal in Excise Duty on Inventories	-	(53.70)
Add: Stock Transfer from Pre-Operative Account	8.46	6.60
	(103.86)	(113.08)

NOTE 27: EMPLOYEE BENEFITS EXPENSE Year ended Particulars March 31, 2019 March 31, 2018 Salaries, Wages and Bonus 1,725.04 1,525.06 Contribution to Provident and Other Funds: Contribution to Gratuity and Other Defined Benefit Plans 88.96 82.27 11.72 Contribution to Superannuation and Other Defined Contribution Funds 19.71 7.85 Expenses on Employees Stock Options Scheme 9.48 72.65 Staff Welfare Expenses 89.51 1,926.01 1,706.24

NOTE 28: FINANCE COSTS

Particulars	Year ended March 31, 2019		Year ended March 31, 2018
Interest Expense:			
On Borrowings (at amortised cost)	1,310.52		1,107.22
Others (including interest on deposits from dealers and contractors)	106.37		73.41
Interest paid to Income Tax Department	0.23		4.85
Unwinding of discount on Mine Restoration Provision	7.33		7.30
		1,424.45	1,192.78
Other Borrowing Cost (Finance Charges)		1.15	0.81
Less: Finance Costs Capitalised		(6.45)	(2.44)
		1,419.15	1,191.15

Borrowing costs are capitalised using rates based on specific borrowings ranging from 7.34% to 7.88% per annum. (For the year ended March 31, 2018: 7.50% to 9.15% per annum)

NOTE 29: DEPRECIATION AND AMORTISATION EXPENSE

Particulars	Year ended March 31, 2019	Year ended March 31, 2018
Depreciation	1,878.58	1,659.37
Amortisation	92.48	61.27
Obsolescence	39.21	42.92
	2,010.27	1,763.56

NOTE 30: FREIGHT AND FORWARDING EXPENSE

Particulars	Year ended March 31, 2019	Year ended March 31, 2018
On Finished Products	7,244.66	6,032.28
On Clinker Transfer	1,537.62	1,249.35
	8,782.28	7,281.63

₹ in Crores

NOTE 31: OTHER EXPENSES		
Particulars	Year ended March 31, 2019	Year ended March 31, 2018
Consumption of Stores, Spare Parts and Components	714.16	683.11
Consumption of Packing Materials	1,105.55	921.44
Repairs to Plant and Machinery, Buildings and Others	685.52	602.74
Insurance	60.67	63.41
Rent (including Lease Rent) (Refer Note 54)	143.32	141.32
Rates and Taxes	139.78	141.60
Directors' Fees	0.35	0.32
Directors' Commission	18.00	21.25
Contribution to General Electoral Trust	23.00	3.00
Advertisement	315.15	243.49
Sales Promotion and Other Selling Expenses	453.91	354.70
Miscellaneous Expenses	793.01	709.56
	4,452.42	3,885.94

NOTE 32: CONTINGENT LIABILITIES (to the extent not provided for) (Ind AS 37)

(a) Claims against the Company not acknowledged as debt:

Pai	rticulars	iculars Brief Description of Matter		As at March 31, 2018
(a)	Excise Duty and Service Tax Matters	Related to valuation matter (Rule 8 vs. Rule 4), Denial of Cenvat credit on ISD/GTA and others	1,518.70	1,178.56
(b)	Sales-tax/VAT/Entry Tax Matters	Related to stock transfer treated as interstate sales, Demand on freight component and levy of purchase tax on exempted supply, Demand of Entry Tax and others	436.76	432.45
(c)	Royalty on Limestone/ Marl/Shale	Based on fixed conversion factor on limestone, royalty rate difference on Marl and additional royalty on mines transfer	352.92	184.00
(d)	Land Related Matters	Demand of Higher Compensation	239.80	_
(e)	Electricity Duty/Energy Development Cess	Related to electricity duty, Minimum power consumption, Energy development cess and denial of electricity duty exemption	202.92	179.40
(f)	Customs	Related to classification dispute	190.18	179.37
(g)	State Industrial Incentive Matters	Related to matters on quantum	181.86	174.45
(h)	Others (primarily related to Income Tax, Fly ash matters, road tax etc.)	Related to stamp duty, claim raised by vendor/ supplier, Road Tax matter, Income Tax matters and others	348.09	316.48

Cash outflows for the above are determinable only on receipt of judgments pending at various forums/authorities.

NOTE 32: CONTINGENT LIABILITIES (to the extent not provided for) [Ind AS 37] (Continued)

(b) The Company had filed appeals against the orders of the Competition Commission of India ("CCI") dated August 31, 2016 and January 19, 2017. Upon the National Company Law Appellate Tribunal ("NCLAT") disallowing the Company's appeal against the CCI order dated August 31, 2016, the Hon'ble Supreme Court has, by its order dated October 05, 2018, granted a stay against the NCLAT order. Consequently, the Company has deposited an amount of ₹ 117.55 Crores equivalent to 10% of the penalty amount. The Company, backed by legal opinions, believes that it has a good case in both the matters and accordingly no provision has been made in the accounts.

(c) Guarantees:

The Company has issued corporate guarantees as under:

- (i) In favour of the Banks/Lenders on behalf of some of its Subsidiaries and Joint Venture (JV), as mentioned below, for the purposes of replacing old loans, acquisition financing, working capital and other general corporate purposes:
 - UltraTech Nathdwara Cement Limited: ₹ 3,050.00 Crores (March 31, 2018 ₹ Nil Crores).
 - Bhaskarpara Coal Company Limited (JV): ₹ 4.00 Crores (March 31, 2018 ₹ 4.00 Crores).
 - UltraTech Cement Middle East Investment Limited and its subsidiaries: Equivalent to USD 395.66 Million (₹ 2,736.16 Crores) {March 31, 2018 USD 395.66 Million (₹ 2,578.71 Crores)}.

(These Corporate Guarantees are issued in different currencies viz. USD, UAE Dirham, Bangladesh Taka, etc.).

- (ii) In favour of the Government Authority of an amount not exceeding ₹ Nil Crores (March 31, 2018 ₹ 3.00 Crores) towards exemption from payment of excise duty.
- (d) The Hon'ble Supreme Court of India ("SC") by their order dated February 28, 2019, in the case of Surya Roshani Limited & others v/s EPFO, set out the principles based on which allowances paid to the employees should be identified for inclusion in basic wages for the purposes of computation of Provident Fund contribution. Subsequently, a review petition against this decision has been filed and is pending before the SC for disposal.

Pending decision on the subject review petition and directions from the EPFO, the impact, if any, is not ascertainable and consequently no effect has been given in the accounts.

NOTE 33: CAPITAL AND OTHER COMMITMENTS

Estimated amount of contracts remaining to be executed on capital account not provided for (net of advances) ₹ 831.62 Crores. (March 31, 2018 ₹ 867.73 Crores).

NOTE 34:

The Supreme Court of India has allowed an appeal filed by the State of Rajasthan in a matter relating to transfer of mining lease in the name of the Company's wholly-owned subsidiary, Gotan Lime Stone Khanij Udyog Private Limited ("GKUPL") and has directed the State of Rajasthan to frame and notify its policy relating to transfer of mining lease and thereafter pass appropriate order in respect of the mining lease of GKUPL. State Government has notified the new policy related to transfer of new mining lease, based on which the Company has requested the State Government to consider reinstatement of the mines in its favour.

NOTE 35: ACQUISITION OF BINANI CEMENT LIMITED

NCLAT by its order dated November 14, 2018, approved the Company's Resolution Plan for acquiring Binani Cement Limited ("BCL") under the provisions of the Insolvency and Bankruptcy Code 2016, as amended ("Code"). With effect from November 20, 2018, being the Transfer Date, in terms of the Resolution Plan the existing issued, subscribed and paid up share capital of BCL (including 0.01% non-cumulative redeemable preference shares of ₹ 100/- each) stands cancelled fully, without requiring any further act or deed. Subsequent to the reconstitution of the Board of Directors, taking over management control and subscribing to the equity and preference share capital, BCL has become a wholly owned subsidiary of the Company and has since been renamed UltraTech Nathdwara Cement Limited ("UNCL"), with effect from December 13, 2018.

NOTE 35: ACQUISITION OF BINANI CEMENT LIMITED (Continued)

UNCL has a capacity of 6.25 MTPA in the State of Rajasthan comprising an integrated cement unit with capacity of 4.85 MTPA and a split grinding unit with capacity of 1.4 MTPA. In addition, UNCL has investments in subsidiaries in China and UAE.

This acquisition will create value for shareholders as the acquisition adds 1/3rd additional ready to use capacity in the highly growing North market where the Company was already at high capacity utilisation levels so as to cater to the growing market. This acquisition also provide abundant additional limestone reserves sufficient to cater to even additional capacities at lower prices compared to auctioned prices and creates synergies in logistics and procurement which offers many advantages to the Company.

NOTE 36: ACQUISITION OF CEMENT BUSINESS OF CENTURY TEXTILES AND INDUSTRIES LIMITED

During the year, the Company's Board of Directors approved a Scheme of Arrangement amongst Century Textiles and Industries Limited ("Century"), the Company and their respective shareholders and creditors ("the Scheme"). In terms of the Scheme, Century will demerge its cement business into the Company. Century's cement business consists of 3 integrated cement units in Madhya Pradesh, Chhattisgarh and Maharashtra with a total capacity of 12.6 MTPA and a grinding unit in West Bengal of 2.0 MTPA.

Upon effectiveness of the Scheme, equity shares of the Company shall be issued to shareholders of Century, as on the Record Date, as defined in the Scheme, in the ratio of 1 (one) equity share of the Company of face value ₹ 10/- each for every 8 (eight) equity shares of Century. The Scheme has received approval of the stock exchanges, the Competition Commission of India and the shareholders of the Company and is now awaiting the approval of the National Company Law Tribunal and other regulatory authorities, as may be required.

NOTE 37: ACQUISITION OF IDENTIFIED CEMENT UNITS OF JAL AND JCCL (Ind AS 103)

A. Pursuant to the Scheme of Arrangement between the Company, JAL, JCCL and their respective shareholders and creditors ("the Scheme"), the Company had acquired identified cement units of JAL and JCCL on June 29, 2017 at an enterprise valuation of ₹ 16,189.00 Crores having total cement capacity of 21.2 MTPA including 4 MTPA under construction. The acquisition provides the Company a geographic market expansion with entry into high growth markets where it needed greater reinforcement and creating synergies in manufacturing, distribution and logistics which offers many advantages. This will also create value for shareholders with the ready to use assets reducing time to markets, availability of land, mining leases, fly ash and railway infrastructure leading to overall operating costs advantage.

B. Fair Value of the Consideration transferred:

Against the total enterprise value of ₹ 16,189.00 Crores, the Company had taken over borrowings of ₹ 10,189.00 Crores and negative working capital of ₹ 1,375.00 Crores from JAL and JCCL. After taking these liabilities into account, effective purchase consideration of ₹ 4,625.00 Crores had been discharged as under:

	₹ in Crores
Particulars	Amount
Issue of 6.37% Non-Convertible Debentures	3,124.90
Issue of Redeemable Preference Shares	1,500.10*
Total Consideration transferred for Business Combination	4,625.00

* Redemption is linked with fulfilment of certain conditions. Out of that, ₹ 500 Crores have already been redeemed in the previous year.

C. Acquired Receivables:

As on the date of acquisition, gross contractual amount of the acquired Trade Receivables and Other Financial Assets was ₹ 17.07 Crores against which no provision had been considered since fair value of the acquired Receivables were equal to carrying value as on the date of acquisition.

₹ in Crores

NOTE 37: ACQUISITION OF IDENTIFIED CEMENT UNITS OF JAL AND JCCL (Ind AS 103) (Continued)

D. The Fair Value of identifiable assets acquired and liabilities assumed as on the acquisition date:

Particulars	Amount
Property, Plant and Equipment	11,689.69
Capital Work-In-Progress	218.78
Intangible assets	2,715.88
Other Non-Current Assets	1,604.43
Inventories	246.88
Trade and Other receivables	16.21
Other Financial Assets	0.86
Other Current Assets	30.49
Total Assets	16,523.22
Non-Current Borrowings	10,189.00
Current Borrowings	497.55
Provisions	28.67
Trade Payables	806.05
Other Financial Liabilities	33.19
Other Current Liabilities	303.97
Total Liabilities	11,858.43
Total Fair Value of the Net Assets	4,664.79

E. Amount recognised directly in other equity (Capital Reserve):

Particulars	Amount
Fair value of the net assets acquired	4,664.79
Less: Fair value of consideration transferred	4,625.00
Capital Reserve	39.79

F. Acquisition related costs

During the previous year acquisition related costs of ₹ 5.57 Crores had been recognised under Miscellaneous Expenses and Rates and Taxes in the Statement of Profit and Loss. The stamp duty paid/payable on transfer of the assets amounting to ₹ 226.28 Crores had been charged to the Statement of Profit and Loss and had been shown as an exceptional item during the previous year.

G. The Company runs an integrated operation with material movement across geographies and a common sales organization responsible for existing business as well as acquired business. Therefore, separate sales information for the acquired business is not exactly available and accordingly disclosures for revenue and profit/ loss of the acquired business since acquisition date have not been made.

Further, it is impracticable to provide revenue and profit/loss of the combined entity for the previous year as though the acquisition date had been April 01, 2017 since these amounts relating to the acquired business for the period prior to the acquisition date are not readily available with the Company.

NOTE 38: EMPLOYEE BENEFITS (Ind AS 19)

A. Defined Benefit Plans:

(a) Gratuity:

The gratuity payable to employees is based on the employee's service and last drawn salary at the time of leaving the services of the Company and is in accordance with the Rules of the Company for payment of gratuity.

Inherent Risk

The plan is defined benefit in nature which is sponsored by the Company and hence it underwrites all the risks pertaining to the plan. In particular, this exposes the Company to actuarial risk such as adverse salary growth, change in demographic experience, inadequate return on underlying plan assets. This may result in an increase in cost of providing these benefits to employees in future. Since the benefits are lump sum in nature, the plan is not subject to any longevity risks.

(b) Pension:

The Company considers pension for some of its employees at senior management based on the period of service and contribution for the Company.

(c) Post-Retirement Medical Benefits:

The Company provides post-retirement medical benefits to certain ex-employees who were transferred under the Scheme of arrangement for acquiring Larsen & Toubro cement business and eligible for such benefits from earlier Company.

	₹ in Crores						
		As at	March 3	1, 2019	As at	: March 3′	, 2018
Dawl	iculars	Gratuity	Pension		Gratuity	Pension	Post-
Part	icutars	(Funded)		Retirement Medical	(Funded)		Retirement Medical
				Benefits			Benefits
(i)	Change in defined benefit obligation						
	Balance at the beginning of the year	451.75	7.57	0.58	407.33	7.88	0.61
	Adjustment of:						
	Current Service Cost	36.15	-	-	33.29	-	-
	Past Service Cost		-	-	2.12	-	-
	Interest Cost	33.63	0.55	0.04	29.13	0.48	0.04
	Actuarial (gains) losses recognised in Other Comprehensive Income:						
	– Change in Financial Assumptions	11.32	0.07	0.01	(16.65)	(0.27)	(0.02)
	– Change in Demographic Assumptions	(0.05)	(0.24)	(0.01)	(5.27)	-	-
	– Experience Changes	6.36	0.05	0.01	(8.53)	0.39	0.01
	Benefits Paid	(27.86)	(0.91)	(0.06)	(22.30)	(0.91)	(0.06)
	Obligation transferred from JAL/JCCL	-	-	-	32.63	-	_
	Balance at the end of the year	511.30	7.09	0.57	451.75	7.57	0.58

₹ in Crores

NOTE 38: EMPLOYEE BENEFITS (Ind AS 19) (Continued)

		As at	March 31	, 2019	As at	: March 3´	, 2018
Part	culars	Gratuity (Funded)	Pension	Post- Retirement Medical Benefits	Gratuity (Funded)	Pension	Post- Retirement Medical Benefits
(ii)	Change in Fair Value of Assets						
	Balance at the beginning of the year	497.64	-	-	431.70	-	-
	Expected Return on Plan Assets	37.27	-	-	30.96	-	-
	Re measurements due to:						
	Actual Return on Plan Assets less interest on Plan Assets	2.59	-	-	7.31	-	-
	Contribution by the employer	27.86	-	-	22.30	-	-
	Benefits Paid	(27.86)	-	-	(22.30)	-	-
	Assets transferred from JAL/JCCL	-	-	-	27.67	-	-
	Balance at the end of the year	537.50	-	-	497.64	-	-
(iii)	Net Asset/(Liability) recognised in the Balance Sheet						
	Present value of Defined Benefit Obligation	(511.30)	(7.09)	(0.57)	(451.75)	(7.57)	(0.58)
	Fair Value of Plan Assets	537.50	-	-	497.64	-	-
	Net Asset/(Liability) in the Balance Sheet	26.20	(7.09)	(0.57)	45.89	(7.57)	(0.58)
(iv)	Expenses recognised in the Statement of Profit and Loss						
	Current Service Cost	36.15	-	-	33.29	-	-
	Past Service Cost	-	-	-	2.12	-	-
	Interest Cost	33.63	0.55	0.04	29.13	0.48	0.04
	Expected Return on Plan Assets	(37.27)	-	-	(30.96)	-	-
	Total Expense	32.51	0.55	0.04	33.58	0.48	0.04
	Less: Transferred to Pre-operative Expenses	-	-	-	(0.15)	-	-
	Amount charged to the Statement of Profit and Loss	32.51	0.55	0.04	33.43	0.48	0.04
(v)	Re-measurements recognised in Other Comprehensive Income (OCI):						
	Changes in Financial Assumptions	11.32	0.07	0.01	(16.65)	(0.27)	(0.02)
	Changes in Demographic Assumptions	(0.05)	(0.24)	(0.01)	(5.27)	-	-
	Experience Adjustments	6.36	0.05	0.01	(8.53)	0.39	0.01
	Actual return on Plan assets less interest on plan assets	(2.59)	-	-	(7.31)	-	-
	Loss/(Gain) recognised in Other Comprehensive Income (OCI):	15.04	(0.12)	0.01	(37.76)	0.12	(0.01)

₹ in Crores

NOTE 38: EMPLOYEE BENEFITS (Ind AS 19) (Continued)

		As at	March 3	1, 2019	As at	: March 3′	1, 2018
		Gratuity	Pension	Post-	Gratuity	Pension	Post-
Parti	culars	(Funded)		Retirement	(Funded)		Retirement
				Medical			Medical
				Benefits			Benefits
(vi)	Maturity profile of defined benefit						
	obligation:						
	Within the next 12 months	59.50	0.97	0.06	52.05	0.07	0.06
	Between 1 and 5 years	169.91	3.33	0.24	150.40	0.28	0.24
	Between 5 and 10 years	178.11	2.63	0.23	165.75	0.27	0.23
	10 Years and above	843.40	4.44	0.52	763.40	0.84	0.61
(vii)	Sensitivity analysis for significant						
	assumptions:*						
	Increase/(Decrease) in present value						
	of defined benefits obligation at the						
	end of the year						
	1% increase in discount rate	(42.80)	(0.34)	(0.03)	(37.50)	(0.49)	(0.04)
	1% decrease in discount rate	49.95	0.37	0.04	43.64	0.55	0.04
	1% increase in salary escalation rate	49.14	-	-	43.01	-	-
	1% decrease in salary escalation rate	(42.95)	-	-	(37.68)	-	-
	1% increase in employee turnover rate	(14.73)	-	-	(12.24)	-	-
	1% decrease in employee turnover	16.16		-	14.41	-	-
	rate						
(viii)	The major categories of plan assets						
	as a percentage of total plan @						
	Insurer Managed Funds	100%	N.A.	N.A.	100%	N.A.	N.A.
(ix)	Actuarial Assumptions:						
	Discount Rate (p.a.)	7.65%	7.65%	7.65%	7.90%	7.90%	7.90%
	Turnover Rate	1.5% to	-	-	1.5% to	-	-
		8.00%			8.00%		
	Mortality tables	Indian			Indian		1
		Assured	64.54		Assured		
		Lives		mortality	Lives		mortality
		Mortality	table adjusted		Mortality		ed down by
		(2012-	su	itably	(2006-08)	4 2	years
		14)		(,			
	Salary Escalation Rate (p.a.)	8.00%	_	_	8.00%	-	-
	Retirement age:						
	Management -	60 Yrs.	_	_	60 Yrs.	-	-
	Non-Management-	58 Yrs.			58 Yrs.		
(x)	Weighted Average duration of Defined		6.5 Yrs.	6.1 Yrs.	8.9 Yrs.	7.0 Yrs.	6.5 Yrs.
	benefit obligation						

* These Sensitivities have been calculated to show the movement in defined benefit obligation in isolation and assuming there are no other changes in market conditions at the accounting date. There have been no changes from the previous periods in the methods and assumptions used in preparing the sensitivity analyses.

^a The plan does not invest directly in any property occupied by the Company nor in any financial securities issued by the Company.

NOTE 38: EMPLOYEE BENEFITS (Ind AS 19) (Continued)

(xi) Discount Rate:

The discount rate is based on the prevailing market rates of Indian government securities for the estimated term of obligations.

(xii) Salary Escalation Rate:

The estimates of future salary increases are considered taking into account inflation, seniority, promotion and other relevant factors.

(xiii) Asset Liability matching strategy:

The money contributed by the Company to the Gratuity fund to finance the liabilities of the plan has to be invested.

The trustees of the plan have outsourced the investment management of the fund to an insurance Company. The insurance Company in turn manages these funds as per the mandate provided to them by the trustees and the asset allocation which is within the permissible limits prescribed in the insurance regulations. Due to the restrictions in the type of investments that can be held by the fund, it is not possible to explicitly follow an asset liability matching strategy.

There is no compulsion on the part of the Company to fully prefund the liability of the Plan. The Company's philosophy is to fund these benefits based on its own liquidity and the level of underfunding of the plan.

(xiv) The Company's expected contribution during next year is ₹ Nil Crores (March 31, 2018 ₹ Nil Crores).

(d) Provident Fund:

The Company is liable for any shortfall in the fund assets based on the Government specified rate of return. Such shortfall, if any, is recognised in the Statement of Profit and Loss as an expense in the year of incurring the same.

Amount recognized as an expense under the head "Contribution to Provident and other Funds" of Statement of Profit and Loss ₹ 92.76 Crores (March 31, 2018 ₹ 85.97 Crores).

The actuary has provided for a valuation and based on the below provided assumptions there is no interest shortfall as at March 31, 2019 and March 31, 2018.

			₹ in Crores
	Particulars	As at March 31, 2019	As at March 31, 2018
(a)	Plan Assets at Fair Value	1,196.03	957.22
(b)	Present value of defined benefit obligation at year end	1,193.89	956.96
(c)	Liability recognised in Balance Sheet	NIL	NIL
(d)	Assumptions used in determining the present value obligation of interest rate guarantee under the Deterministic Approach		
	Government of India bond yield for the outstanding term of liabilities	7.65%	7.90%
	Remaining term of the maturity of Investment Portfolio	13.72 Yrs.	13.85 Yrs.
	Discount Rate for the remaining term of the maturity of Investment Portfolio	8.56%	8.63%
	Expected Guaranteed Interest Rate	8.65%	8.55%

B. Amount recognized as an expense in respect of Compensated Absences is ₹ 24.52 Crores (March 31, 2018
 ₹ 14.97 Crores).

C. Amount recognized as expense for other long term employee benefits is ₹ 0.96 Crores (March 31, 2018 ₹ 0.87 Crores).

NOTE 39: SEGMENT REPORTING (Ind AS 108)

The Company has presented segment information in the consolidated financial statements which are presented in the same financial report. Accordingly, as per Ind AS 108 'Operating Segments', no disclosures related to segments are presented in these standalone financial statements.

NOTE 40: RELATED PARTY DISCLOSURES (Ind AS 24)

A. List of Related Parties where control exists:

Nar	Name of the Related Party		Principal Place of	% Shareholding and Voting Power		
INdi	ne oi	the Related Failty	Business	As at March 31, 2019	As at March 31, 2018	
(i)	Hold	ling Company:				
		sim Industries Limited	India	NA		
(ii)	Sub	sidiary Companies:				
	(a)	Dakshin Cements Limited	India	100%	100%	
	(b)	UltraTech Cement Lanka Private Limited	Sri Lanka	80%	80%	
	(c)	Harish Cement Limited	India	100%	100%	
	(d)	PT UltraTech Mining Indonesia	Indonesia	80% [!]	80% [!]	
	(e)	PT UltraTech Investments Indonesia	Indonesia	100%&	100%&	
	(f)	UltraTech Cement SA (PTY) @@	South Africa	-	-	
	(g)	UltraTech Cement Middle East Investments Limited (UCMEIL)	United Arab Emirates	100%	100%	
	(h)	Star Cement Co. LLC, Dubai*	United Arab Emirates	100%\$	100%\$	
	(i)	Star Cement Co. LLC, Ras-Al-Khaimah*	United Arab Emirates	100%\$	100%\$	
	(j)	Al Nakhla Crusher LLC, Fujairah*	United Arab Emirates	100%\$	100%\$	
	(k)	Arabian Cement Industry LLC, Abu Dhabi*	United Arab Emirates	100%\$	100%\$	
	(L)	UltraTech Cement Bahrain Company WLL, Bahrain (formerly known as Arabian Gulf Cement Co WLL)*	Bahrain	100%^	100%^	
	(m)	Emirates Power Company Limited, Bangladesh*	Bangladesh	100%	100%	
	(n)	Emirates Cement Bangladesh Limited, Bangladesh*	Bangladesh	100%	100%	
	(o)	Awam Minerals LLC, Oman*	Oman	37%##	37%##	
	(p)	Bhagwati Limestone Company Private Limited (BLCPL)	India	100%	100%	
	(q)	UltraTech Cement Mozambique Limitada, Mozambique ^{@@}	Mozambique	-	-	
	(r)	Gotan Limestone Khanij Udyog Private Limited	India	100%	100%	
	(s)	PT UltraTech Cement Indonesia [#]	Indonesia	99%	99%	
	(t)	PT UltraTech Mining Sumatera #	Indonesia	100%	100%	
	(u)	UltraTech Nathdwara Cement Limited (UNCL) (formerly known as Binani Cement Limited) ^{\$\$}	India	100%	-	
	(v)	Smooth Energy Private Limited (formerly known as Binani Energy Private Limited) ^{\$\$}	India	100% ^{!!}	-	
	(_W)	Bahar Ready Mix Concrete Limited (formerly known as Binani Ready Mix Concrete Limited) ^{\$\$}	India	100% ^{!!}	-	
	(x)	Merit Plaza Limited ^{\$\$}	India	100%"	_	
	(y)	Swiss Mercandise Infrastructure Limited ^{\$\$}	India	100%"	_	
	(z)	Krishna Holdings PTE Limited (KHPL) ^{\$\$}	Singapore	100%&&	-	

NOTE 40: RELATED PARTY DISCLOSURES (Ind AS 24) (Continued)

Name of the Delated Darty	Principal Place of	% Shareho Voting	•
Name of the Related Party	Business	As at March	As at March
		31, 2019	31, 2018
(aa) Bhumi Resources PTE Limited (BHUMI) ^{\$\$}	Singapore	100% ^{!!}	-
(ab) Murari Holdings Limited (MUHL) ^{\$\$}	British Virgin Islands	100% ^{!!}	-
(ac) Mukundan Holdings Limited (MHL) ^{\$\$}	British Virgin Islands	100%"	-
(ad) Binani Cement Factory LLC (BCFLLC) ^{\$\$}	United Arab Emirates	100%**	-
(ae) Binani Cement Fujairah LLC ^{\$\$}	United Arab Emirates	100%***	-
(af) Binani Cement (Tanzania) Limited ^{\$\$}	Tanzania	100%***	-
(ag) BC Tradelink Limited., Tanzania ^{\$\$}	Tanzania	100%***	-
(ah) Shandong Binani Rongan Cement Company	Republic of China	92.5%^^	-
Limited (SBRCC), China ^{\$\$}			
(ai) PT Anggana Energy resources (Anggana),	Indonesia	100%^^^	-
Indonesia ^{\$\$}			
(aj) Binani Cement (Uganda) Limited ^{\$\$}	Uganda	100%***	-

- ! 4% Shareholding of UCMEIL.
- [&] 5% Shareholding of UCMEIL.
- ## Ceased control with effect from April 24, 2017
- * Subsidiaries of UCMEIL.
- ^{\$} 51% held by nominee as required by local law for beneficial interest of the Company.
- ^ 1 share held by employee as nominee for the beneficial interest of the Company.
- [#] Subsidiary of PT UltraTech Investments Indonesia.
- ^{aa} Ceased to exist with effect from July 06, 2017
- ^{\$\$} with effect from November 20, 2018
- !! Wholly owned subsidiary of UNCL
- $^{\&\&}$ 55.54% held by UNCL and 44.46% held by MHL
- ** Wholly owned subsidiary of MUHL
- *** Wholly owned subsidiary of BCFLLC
- ^^ Subsidiary of KHPL
- ^^^ Wholly owned subsidiary of BHUMI

B. List of Related Parties with significant influence:

	Name of the Polated Party	Principal Place of	% Shareholding and Voting Power		
	Name of the Related Party	Business	As at March 31, 2019	As at March 31, 2018	
(i)	Joint Venture: Bhaskarpara Coal Company Limited (BCCL)	India	47.37%	47.37%	
(ii)	Associate:				
	 Madanpur (North) Coal Company Private Limited (MNCCPL) 	India	11.17%	11.17%	
	(b) Aditya Birla Renewable SPV 1 Limited (w.e.f. June 19, 2017)	India	26.00%	26.00%	

NOTE 40: RELATED PARTY DISCLOSURES (Ind AS 24) (Continued)

C. Other Related Parties with whom there were transactions during the year:

Name of the Related Party	Relationship
Samruddhi Swastik Trading and Investments Limited	Fellow Subsidiary
Aditya Birla Sun Life Insurance Company Limited (formerly known as Birla Sun Life Insurance Company Limited)	Fellow Subsidiary
Aditya Birla Health Insurance Limited	Fellow Subsidiary
ABNL Investment Limited	Fellow Subsidiary
Ultratech Provident Fund	Post-Employment Benefit Plan
Bharucha & Partners	Entity Controlled by Key Management Personnel
Dave Girish & Company	Entity Controlled by Key Management Personnel
Mr. Kumar Mangalam Birla – Non-Executive Chairman	Key Management Personnel (KMP)
Mrs. Rajashree Birla – Non-Executive Director	Key Management Personnel (KMP)
Mr. D.D. Rathi – Non-Executive Director (Till July 27, 2018)	Key Management Personnel (KMP)
Mr. 0.P Puranmalka - Non-Executive Director	Key Management Personnel (KMP)
Mr. Arun Adhikari – Independent Director	Key Management Personnel (KMP)
Mr. G.M. Dave - Independent Director	Key Management Personnel (KMP)
Mrs. Alka Bharucha - Independent Director	Key Management Personnel (KMP)
Mrs. Sukanya Kripalu - Independent Director	Key Management Personnel (KMP)
Mr. S.B. Mathur - Independent Director	Key Management Personnel (KMP)
Mrs. Renuka Ramnath - Independent Director	Key Management Personnel (KMP)
Mr. K.K. Maheshwari - Managing Director	Key Management Personnel (KMP)
Mr. K.C. Jhanwar – Deputy Managing Director (w.e.f. October 19, 2018)	Key Management Personnel (KMP)
Mr. Atul Daga - Whole-time Director and CFO	Key Management Personnel (KMP)
Mrs. Kritika Daga	Relative of KMP (Wife of Mr. Atul Daga)

(a) The following transactions were carried out with the related parties in the ordinary course of business:

5		₹ in Crores
Nature of Transaction/Relationship	Year Ended March 31, 2019	Year Ended March 31, 2018
Sale of Goods:		
Holding Company	16.09	11.73
Fellow Subsidiary	-	0.02
Subsidiaries	500.55	311.47
Total	516.64	323.22
Purchase of Goods:		
Holding Company	2.69	1.93
Fellow Subsidiary	-	0.01
Subsidiaries	462.33	0.05
Associate	12.66	0.20
Total	477.68	2.19

₹ in Crores

NOTE 40: RELATED PARTY DISCLOSURES (Ind AS 24) (Continued)

Nature of Transaction/Relationship	Year Ended	Year Ended	
	March 31, 2019	March 31, 2018	
Sale of Fixed Assets:			
Subsidiary	0.27	-	
Purchase of Fixed Assets:			
Fellow Subsidiary	0.24	-	
Services received from:			
Holding Company	1.77	1.16	
Fellow Subsidiary	12.33	7.33	
КМР	35.89	38.40	
Entity Controlled by KMP	0.04	0.03	
Relative of KMP	0.27	0.26	
Total	50.30	47.18	
Services rendered to:			
Holding Company	1.22	0.11	
Subsidiaries	66.18	38.72	
Total	67.30	38.83	
Dividend and Interest Income:			
Subsidiaries	84.54	13.68	
Dividend Paid:			
Holding Company	173.60	165.34	
Contribution to:			
Post-Employment Benefit Plan	129.79	102.43	
Investments:			
Subsidiaries	29.35	0.15	
Preference Shares in Subsidiary (Refer Note 3)	1900.00	-	
Loans Given:			
Subsidiary	1,834.75	-	
Loans repaid by Subsidiary:			
Subsidiary	35.00	-	
Advances against Supply:			
Subsidiary	55.00	-	
Corporate Guarantees on behalf of subsidiaries:			
Given/issued during the year	3,050.00	101.52	

₹ in Crores

NOTE 40: RELATED PARTY DISCLOSURES (Ind AS 24) (Continued)

Outstanding balances:		
Nature of Transaction/Relationship	As at	As a
	March 31, 2019	March 31, 201
Loans and Advances:		
Holding Company	0.30	0.7
Subsidiaries	1,867.00	0.0
Fellow Subsidiary	7.68	5.3
Joint Venture and Associates	2.49	2.4
Total	1,877.47	8.6
Trade Receivables:		
Holding Company	0.99	1.9
Subsidiaries	65.51	42.9
Total	66.50	44.8
Trade Payables:		
Holding Company	0.27	0.2
Subsidiaries	4.60	
Associate	0.57	0.1
Total	5.44	0.4
Deposit:		
KMP (Pending shareholder's approval)	3.59	
Relative of KMP	5.00	5.0
Corporate Guarantees:		
Joint Ventures	4.00	4.0
Subsidiaries	5,786.16	2,578.7
Total	5,790.16	2,582.7

(c) Compensation of KMP of the Company:

Nature of transaction	Year Ended March 31, 2019	Year Ended March 31, 2018
Short-term employee benefits	17.54	16.83
Post-employment benefits	1.24	0.67
Share based payment	1.79	1.13
Total compensation paid to KMP	20.57	18.63

Based on the recommendation of the Nomination, Remuneration and Compensation Committee, all decisions relating to the remuneration of the Directors are taken by the Board of Directors of the Company, in accordance with shareholders' approval, wherever necessary.

Compensation paid for the year ended March 31, 2019 includes remuneration paid to Mr. K.C. Jhanwar, Deputy Managing Director, which is subject to shareholder's approval in ensuing Annual general meeting.

The company is a member of Aditya Birla Management Corporation Private Limited (ABMCPL), a company limited by guarantee formed for the purpose of its members to mutually avail and share common facilities, expertise and other support on an arms' length basis. The transactions between the Company and ABMCPL are approved by the Audit Committee and during the year the amount spent on such transactions is ₹ 172.69 Crores.

NOTE 40: RELATED PARTY DISCLOSURES (Ind AS 24) (Continued)

Terms and Conditions of transactions with Related Parties:

The sales to and purchases from related parties including fixed Assets are made in the normal course of business and on terms equivalent to those that prevail in arm's length transactions. Outstanding balances at the year-end are unsecured and interest free and settlement occurs in cash.

During the year, the Company has provided inter corporate loan to its subsidiary at a rate of 3M MCLR+15 bps which is repayable on demand.

For the year ended March 31, 2019, the Company has not recorded any impairment of receivables relating to amounts owed by related parties. This assessment is undertaken each financial year through examining the financial position of the related party and the market in which the related party operates.

NOTE 41: INCOME TAXES (Ind AS 12)

(i) Reconciliation of Effective Tax Rate:

		In %
Particulars	Year ended March 31, 2019	Year ended March 31, 2018
Applicable tax rate	34.94	34.61
Effect of Tax Exempt Income	(0.46)	(0.35)
Effect of Non-Deductible expenses	1.28	0.97
Effect of Allowances for tax purpose	(3.19)	(2.10)
Effect of Tax paid at a lower rate	(1.37)	(0.98)
Effect of changes in Tax rate	-	1.26
Effect of Previous year adjustments	(0.11)	(1.03)
Others	(0.03)	0.04
Effective Tax Rate	31.06	32.42

NOTE 42: EARNINGS PER SHARE (EPS) (Ind AS 33)

			₹ in Crores
Pa	rticulars	Year Ended March 31, 2019	Year Ended March 31, 2018
Α.	Basic EPS:		
	(i) Net Profit attributable to Equity Shareholders	2,455.72	2,231.28
	(ii) Weighted average number of Equity Shares outstanding (Nos.)	274,632,160	274,543,934
	(iii) Less: Treasury Shares acquired by the Company under Trust	(202,022)	-
	(iv) Weighted average number of Equity Shares outstanding for calculation of Basic EPS	274,430,138	274,543,934
Bas	ic EPS (₹) (i)/(iv)	89.48	81.27
В.	Diluted EPS:		
	(i) Weighted average number of Equity Shares Outstanding (Nos.)	274,430,138	274,543,934
	(ii) Add: Potential Equity Shares on exercise of options (Nos.)	79,361	69,787
	 (iii) Weighted average number of Equity Shares Outstanding for calculation of Dilutive EPS (i + ii) 	274,509,499	274,613,721
Dilu	ıted EPS (₹) {(A) (i)/(B) (iii)}	89.46	81.25

NOTE 43: AUDITORS' REMUNERATION (EXCLUDING SERVICE TAX/GST) AND EXPENSES

₹ in Crores

Particulars	Year Ended March 31, 2019	Year Ended March 31, 2018
(a) Statutory Auditors:		
Audit fees (including Quarterly Limited Reviews)	2.94	2.62
Tax audit fees	0.16	0.14
Fees for other services	0.16	0.05
Expenses reimbursed	0.12	0.12
(b) Cost Auditors:		
Audit fees	0.25	0.19
Expenses reimbursed	0.04	0.01

NOTE 44:

The following expenses are included in the different heads of expenses in the Statement of Profit and Loss:

	Year Ended March 31, 2019			Year Ended March 31, 2018		
Particulars	Raw	Power	Total	Raw	Power	Total
	Materials	and Fuel		Materials	and Fuel	
	Consumed	Consumed		Consumed	Consumed	
Stores and Spares Consumed	88.00	49.69	137.69	95.01	55.33	150.34
Royalty and Cess	1,021.53	-	1,021.53	748.52	_	748.52

NOTE 45: SHARE BASED PAYMENTS (Ind AS 102)

The Company has granted 207,030 options (including Restricted Stock units) to its eligible employees in various ESOS Schemes, details are as under:

A. Employee Stock Option Scheme (ESOS 2006):

Particulars	Tranche I	Tranche II	Tranche III	Tranche IV*	Tranche V*	Tranche VI
Nos. of Options	99,010	69,060	60,403	88,907	8,199	7,890
Vesting Plan	Graded Vesting - 25% every year	Graded Vesting - 25% every year	Graded Vesting - 25% every year	As per the Terms of Scheme	As per the	Graded Vesting - 25% every year
Exercise Period	5 Years from the date of Vesting	5 Years from the date of Vesting	5 Years from the date of Vesting		Terms of Scheme	5 Years from the date of Vesting
Grant Date	23.08.2007	25.01.2008	08.09.2010	20.09.2010	20.09.2010	01.06.2012
Exercise Price (₹ per share)	606	794	655	709	1,061	974
Fair Value on the date of Grant of Option (₹ per share)	502	404	547	447	281	762
Method of Settlement	Equity	Equity	Equity	Equity	Equity	Equity

* Issued to Employees of erstwhile Samruddhi Cement Limited (SCL) option holders pursuant to Scheme of Amalgamation of SCL with the Company.

NOTE 45: SHARE BASED PAYMENTS (Ind AS 102) (Continued)

B. Employee Stock Option Scheme (ESOS 2013) including Stock options and Restricted Stock Units (RSU):

	Tranche I		Trar	nche II	Tran	che III
Particulars	RSU	Stock Options	RSU	Stock Options	RSU	Stock Options
Nos. of Options	84,056	237,953	12,313	34,859	2,218	6,280
Vesting Plan	100% on 19.10.2016	Graded Vesting - 25% every year after 1 year from date of grant, subject to achieving performance targets	100% on 18.10.2017	Graded Vesting - 25% every year after 1 year from date of grant, subject to achieving performance targets	100% on 28.01.2018	Graded Vesting - 25% every year after 1 year from date of grant, subject to achieving performance targets
Exercise Period	5 Years from the date of Vesting	5 Years from the date of Vesting	5 Years from the date of Vesting	5 Years from the date of Vesting	5 Years from the date of Vesting	5 Years from the date of Vesting
Grant Date	19.10.2013	19.10.2013	18.10.2014	18.10.2014	28.01.2015	28.01.2015
Exercise Price (₹ per share)	10	1,965	10	2,318	10	3,122
Fair Value on the date of Grant of Option (₹ per share)	1,862	750	2,241	870	3,048	1,207
Method of Settlement	Equity	Equity	Equity	Equity	Equity	Equity

	Tranche IV		Tranche V		Tranche VI	
Particulars	RSU	Stock Options	RSU	Stock Options	RSU	Stock Options
Nos. of Options	9,059	25,645	5,313	15,042	10,374	29,369
Vesting Plan	100% on 19.10.2018	Graded Vesting - 25% every year after 1 year from date of grant, subject to achieving performance targets	100% on 13.04.2019	Graded Vesting - 25% every year after 1 year from date of grant, subject to achieving performance targets	100% on 27.01.2020	Graded Vesting - 25% every year after 1 year from date of grant, subject to achieving performance targets

	Tranche IV		Tranche V		Tranche VI	
Particulars	RSU	Stock Options	RSU	Stock Options	RSU	Stock Options
Exercise Period	5 Years from the date of Vesting	5 Years from the date of Vesting	5 Years from the date of Vesting	5 Years from the date of Vesting	5 Years from the date of Vesting	5 Years from the date of Vesting
Grant Date	19.10.2015	19.10.2015	13.04.2016	13.04.2016	27.01.2017	27.01.2017
Exercise Price (₹ per share)	10	2,955	10	3,167	10	3,681
Fair Value on the date of Grant of Option (₹ per share)	2,897	1,728	3,108	1,810	3,608	2,080
Method of Settlement	Equity	Equity	Equity	Equity	Equity	Equity

NOTE 45: SHARE BASED PAYMENTS (Ind AS 102) (Continued)

C. Employee Stock Option Scheme (ESOS 2018) including Stock options, Restricted Stock Units (RSU) and Stock Appreciation Rights Scheme – 2018 (SAR 2018) including Stock options and RSU

Particulars	Tranche I (B	ESOS, 2018)	Tranche I (SAR, 2018)		
Particulars	RSU	Stock Options	RSU	Stock Options	
Nos. of Options	43,718	1,58,304	1,084	3,924	
Vesting Plan	100% on 18.12.2021	Graded Vesting - 25% every year after 1 year from date of grant, subject to achieving performance targets	100% on 18.12.2021	Graded Vesting - 25% every year after 1 year from date of grant, subject to achieving performance targets	
Exercise Period	5 Years from the date of Vesting	5 Years from the date of Vesting	3 Years from the date of Vesting	3 Years from the date of Vesting	
Grant Date	18.12.2018	18.12.2018	18.12.2018	18.12.2018	
Exercise Price (₹ per share)	10	4,009.30	10	4,009.30	
Fair Value on the date of Grant of Option (₹ per share)	3,942	1,476	3,946	1,539	
Method of Settlement	Equity	Equity	Cash	Cash	

D. Movement of Options Granted including RSU along with weighted average exercise price (WAEP):

Particulars	As at Marc	h 31, 2019	As at March 31, 2018	
Faiticulars	Nos.	WAEP (₹)	Nos.	WAEP (₹)
Outstanding at the beginning of the year	144,499	2,171.13	251,577	1,880.59
Granted during the year	202,022	3,143.84	-	-
Exercised during the year	(28,735)	1,585.05	(106,079)	1,482.43
Forfeited during the year	(812)	568.53	(999)	2,134.23
Outstanding at the end of the year	316,974	2,848.32	144,499	2,171.13
Options exercisable at the end of the year	73,273	2,394.44	74,262	2,090.76

NOTE 45: SHARE BASED PAYMENTS (Ind AS 102) (Continued)

The weighted average share price at the date of exercise for options was ₹ 3,844.48 per share (March 31, 2018 ₹ 4,123.18 per share) and weighted average remaining contractual life for the share options outstanding as at March 31, 2019 was 4.6 years (March 31,2018: 3.9 years).

The Company has granted 5,008 SAR to its employees during the year with a weighted average exercise price of ₹ 3,143.64 per share and weighted average fair value of ₹ 2,060 per share. The weighted average remaining contractual life for SAR is 5.3 years.

The exercise price for outstanding options and SAR is $\mathbf{\overline{t}}$ 10 per share for RSU's and ranges from $\mathbf{\overline{t}}$ 655 per share to $\mathbf{\overline{t}}$ 4,009 per share for options.

E. Fair Valuation:

202,022 share options were granted during the year. Weighted Average Fair value of the options granted during the year is ₹ 2,009.83 per share (March 31, 2018 ₹ Nil per share).

The fair value of option has been done by an independent firm of Chartered Accountants on the date of grant using the Black-Scholes Model.

The Key assumptions in the Black-Scholes Model for calculating fair value as on the date of grant:

(a) For ESOS 2006:

	1.	Risk Free Rate	-	8% (Tranche I-V), 8.14% (Tranche VI)		
	2.	Option Life	-	Vesting period (1 Year) + Average of exercise period		
	3.	Expected Volatility*	-	Tranche-I: 0.49, Tranche-II: 0.52,Tranche-III: 0.30, Tranche-IV: 0.30, Tranche-V: 0.30, Tranche-VI: 0.25		
	4.	Expected Growth in Dividend	-	20%		
(b)	For	- ESOS 2013:				
	1.	Risk Free Rate	-	8.5% (Tranche I), 7.8% (Tranche II-III), 8.56% (Tranche IV) 7.6% (Tranche V), 6.74% (Tranche VI)		
	2.	Option Life	-	(a) For Options - Vesting period (1 Year) + Average of exercise period(b) For RSU – Vesting period (3 Years) + Average of exercise period		
	3.	Expected Volatility*	-	Tranche-I: 0.29, Tranche-II: 0.27, Tranche-III: 0.28, Tranche-IV: 0.60 Tranche-V: 0.60, Tranche-VI: 0.61		
	4.	Expected Growth in Dividend	-	Tranche -I: 20%, Tranche II-III: 15%, Tranche-IV: 5%, Tranche-V: 5%, Tranche-VI: 5%		
(c)	For	- ESOS 2018:				
	1.	Risk Free Rate	-	7.47% (Tranche I)		
	2.	Option Life	-	(a) For Options - Vesting period (1 Year) + Average of exercise period(b) For RSU – Vesting period (3 Years) + Average of exercise period		
	3.	Expected Volatility*	-	Tranche-I: 0.24		
	4.	Dividend Yield	-	Tranche -I: 0.46%		
	* Expected volatility on the Company's stock price on National Stock Exchange based on the data					

* Expected volatility on the Company's stock price on National Stock Exchange based on the data commensurate with the expected life of the options/RSU's up to the date of grant.

The fair value of SAR has been done by an independent firm of Chartered Accountants on the date of grant using the Binomial Tree model.

UltraTech Cement Limited 164 | Annual Report 2018-19

NOTE 45: SHARE BASED PAYMENTS (Ind AS 102) (Continued)

The Key assumptions in the Binomial Tree Model for calculating fair value as on the date of grant:

- (a) For ESOS SAR 2018: 1. Risk Free Rate
- 7.47% (Tranche I)
- 2. Option Life
- (a) For Options Vesting period (1 Year) + Average of exercise period
- Expected Volatility*
- (b) For RSU Vesting period (3 Years) + Average of exercise periodTranche-I: 0.25
- 4. Dividend Yield Tranche -I: 0.46%
- * Expected volatility on the Company's stock price on National Stock Exchange based on the data commensurate with the expected life of the options/RSU's up to the date of grant.

F. Details of Liabilities arising from Company's cash settled share based payment transactions:

		₹ in Crores
Particulars	As at	As at
Particulars	March 31, 2019	March 31, 2018
Other non-current liabilities	0.01	-
Other current liabilities	-	-
Total carrying amount of liabilities	0.01	-

NOTE 46 (A): CLASSIFICATION OF FINANCIAL ASSETS AND LIABILITIES (Ind AS 107)

	As at Marc	:h 31, 2019	As at March 31, 2018	
Particulars	Carrying	Fair Value	Carrying	Fair Value
	Value		Value	
Financial Assets at amortised cost				
Trade Receivables	2,097.59	2,097.59	1,714.20	1,714.20
Loans	2,029.26	2,029.26	226.17	226.17
Cash and Bank Balances	623.96	623.96	199.32	199.32
Other Financial Assets	860.45	860.45	477.17	477.17
Financial Assets at fair value through Profit or Loss				
Investments	2,893.50	2,893.50	5,428.57	5,428.57
Fair Value Hedging Instruments				
Derivative Assets	19.99	19.99	38.07	38.07
Total	8,524.75	8,524.75	8,083.50	8,083.50
Financial liabilities at amortised cost				
Non-Convertible Debentures	2,535.00	2,462.79	2,575.00	2,509.35
Term Loan from Banks	11,489.00	11,489.00	10,489.00	10,489.00
Cash Credits/Working Capital Borrowing	0.18	0.18	694.86	694.86
Commercial Papers	1,642.46	1,642.46	992.87	992.87
Sales Tax Deferment Loan	438.77	438.77	289.68	289.68
Redeemable Preference Shares	1,000.10	1,000.10	1,000.10	1000.10
Trade Payables	2,653.74	2,653.74	2,224.16	2,224.16
Other Financial Liabilities	1,907.54	1,907.54	1,813.49	1,813.49
Foreign Currency Borrowings	1,012.63	1,012.63	1,377.99	1,377.99
Fair Value Hedging Instrument				
Derivative Liability	-	_	28.27	28.27
Total	22,679.42	22,607.21	21,485.42	21,419.77

Investment in Subsidiaries, Joint ventures and Associates amounting to ₹ 4,171.01 Crores (March 31, 2018 ₹ 734.33 Crores) are measured at Cost in accordance with Ind AS 109.

NOTE 46 (B): FAIR VALUE MEASUREMENTS (Ind AS 113)

The fair values of the financial assets and liabilities are included at the amount at which the instrument could be exchanged in an orderly transaction in the principal (or most advantageous) market at measurement date under the current market condition regardless of whether that price is directly observable or estimated using other valuation techniques.

The Company has established the following fair value hierarchy that categorises the values into 3 levels. The inputs to valuation techniques used to measure fair value of financial instruments are:

- Level 1: This hierarchy uses quoted (unadjusted) prices in active markets for identical assets or liabilities. The fair value of all bonds which are traded in the stock exchanges is valued using the closing price or dealer quotations as at the reporting date.
- Level 2: The fair value of financial instruments that are not traded in an active market (For example traded bonds, over the counter derivatives) is determined using valuation techniques which maximize the use of observable market data and rely as little as possible on company specific estimates. The mutual fund units are valued using the closing Net Asset Value. If all significant inputs required to fair value an instrument are observable, the instrument is included in Level 2.
- Level 3: If one or more of the significant inputs is not based on observable market data, the instrument is included in Level 3.

		₹ in Crores	
	Fair	Fair Value	
Particulars	As at	As at	
	March 31, 2019	March 31, 2018	
Financial Assets at fair value through profit or loss			
Investments – Level 2	2,876.10	5,412.09	
Investments – Level 3	17.40	16.48	
Fair Value Hedging Instruments			
Derivative assets – Level 2	19.99	38.07	
Total	2,913.49	5,466.64	
Fair Value Hedging Instruments			
Derivative liability – Level 2	-	28.27	
Total	-	28.27	

The management assessed that cash and bank balances, trade receivables, loans, trade payables, cash credits, commercial papers and other financial assets and liabilities approximate their carrying amounts largely due to the short-term maturities of these instruments.

The following methods and assumptions were used to estimate the fair values:

- (a) The fair values of the quoted investments/units of mutual fund schemes are based on market price/net asset value at the reporting date.
- (b) The fair value of interest rate swaps is calculated as the present value of the estimated future cash flows based on observable yield curves and an appropriate discount factor.
- (c) The fair value of forward foreign exchange contracts is calculated as the present value determined using forward exchange rates and interest rate curve of the respective currencies.
- (d) The fair value of currency swap is calculated as the present value determined using forward exchange rates, currency basis spreads between the respective currencies, interest rate curves and an appropriate discount factor.
- (e) The fair value of foreign currency option contracts is determined using the Black Scholes valuation model.
- (f) The fair value of the remaining financial instruments is determined using discounted cash flow analysis. The discount rates used is based on management estimates.

UltraTech Cement Limited 166 | Annual Report 2018-19

NOTE 46 (B): FAIR VALUE MEASUREMENTS (Ind AS 113) (Continued)

The significant unobservable inputs used in the fair value measurement of the fair value hierarchy together with a quantitative sensitivity analysis as at March 31, 2019 and March 31, 2018 are as shown below:

Particulars	Valuation Technique	Significant unobservable inputs	Discounting Rate	Sensitivity of the input to fair value.
Investments in Unquoted instruments accounted for as fair value through Profit and Loss	DCF method	Average Cost of Borrowings to arrive at discount rate.	· ·	0.5% (March 31 2018: 0.5%) increase/(decrease) would result in increase/(decrease) in fair value by ₹ (1.14) Crores (March 31 2018: ₹ (0.35) Crores)

Description of significant unobservable inputs to valuation:

Reconciliation of Level 3 Fair Value Measurements:

	₹ in Crores
Balance as at March 31, 2017	15.31
Add: Change in Value of Investment in Preference Shares measured at FVTPL	1.20
Add: Purchase of Investment during the year	0.02
Less: Sale of Investment during the year	(0.05)
Balance as at March 31, 2018	16.48
Add: Change in Value of Investment in Preference Shares measured at FVTPL	0.70
Add: Purchase of Investment during the year	20.24
Less: Sale of Investment during the year	(20.02)
Balance as at March 31, 2019	17.40

NOTE 47: FINANCIAL RISK MANAGEMENT OBJECTIVES (Ind AS 107)

The Company's principal financial liabilities, other than derivatives, comprises of borrowings, trade and other payables. The main purpose of these financial liabilities is to finance the company's operations. The company's principal financial assets, other than derivatives include trade and other receivables, investments and cash and cash equivalents that derive directly from its operations.

The Company's activities exposes it to market risk, liquidity risk and credit risk. Company's overall risk management focuses on the unpredictability of financial markets and seeks to minimise potential adverse effects on the financial performance of the company. The company uses derivative financial instruments, such as foreign exchange forward contracts, foreign currency option contracts, principal only swaps, cross currency swaps that are entered to hedge foreign currency risk exposure, interest rate swaps, coupon only swaps to hedge variable interest rate exposure and commodity fixed price swaps to hedge commodity price risks. Derivatives are used exclusively for hedging purposes and not as trading or speculative instruments.

Risk	Exposure Arising From	Measurement	Management
(I) Market Risk			
A. Foreign Currency Risk	Committed commercial transaction	Cash Flow Forecasting	(a) Forward foreign exchange contracts
	Financial asset and Liabilities not denominated in INR	Sensitivity Analysis	(b) Foreign currency options(c) Principal only/Currency swaps
B. Interest Rate Risk	Long Term Borrowings at variable rates	Sensitivity Analysis, Interest rate	(a) Interest Rate swaps, Coupon only swaps
	Investments in Debt Schemes of Mutual Funds and Other Debt Securities	movements	(b) Portfolio Diversification

The sources of risks which the com	nany is avpased to r	and their menagement	ia aivan halavu
The sources of fisks which the com	idany is exposed to a	and their manadement	is given below:

Risk	Exposure Arising From	Measurement	Management
C. Commodity Price Risk	Movement in prices of commodities mainly Imported Thermal Coal and Pet Coke	Sensitivity Analysis, Commodity price tracking	(a) Commodity Fixed Prices(b) Swaps/Options
(II) Credit Risk	Trade receivables, Investments, Derivative Financial instruments, Loans and Bank balances	Ageing analysis, Credit Rating	 (a) Diversification of mutual fund investments, (b) Credit limit & credit worthiness monitoring, (c) Criteria based approval process
(III) Liquidity Risks	Borrowings and Other Liabilities and Liquid Investments	Rolling cash flow forecasts Broker Quotes	(a) Adequate unused creditlines and borrowing facilities(b) Portfolio Diversification

NOTE 47: FINANCIAL RISK MANAGEMENT OBJECTIVES (Ind AS 107) (Continued)

The Company has standard operating procedures and investment policy for deployment of surplus liquidity, which allows investment in debt securities and mutual fund schemes of debt categories only and restricts the exposure in equity markets.

Compliances of these policies and principles are reviewed by internal auditors on periodical basis.

The Corporate treasury team updates the Audit Committee on a quarterly basis about the implementation of the above policies. It also updates to the Internal Risk Management Committee of the Company on periodical basis about the various risks to the business and status of various activities planned to mitigate the risks.

(I) Market Risk:

Market risk is the risk of loss of future earnings, fair values or future cash flows that may result from a change in the price of a financial instrument. The value of a financial instrument may change as a result of changes in the interest rates, foreign currency exchange rates, commodity prices, equity prices and other market changes that affect market risk sensitive instruments. Market risk is attributable to all market risk sensitive financial instruments including investments and deposits, foreign currency receivables, payables and borrowings.

A. Foreign Currency Risk:

Foreign currency risk is the risk of impact related to fair value or future cash flows of an exposure in foreign currency, which fluctuate due to changes in foreign exchange rates. The Company's exposure to the risk of changes in foreign exchange rates relates primarily to the foreign currency borrowings, import of fuels, raw materials and spare parts, capital expenditure, exports of cement and the Company's net investments in foreign subsidiaries.

When a derivative is entered into for the purpose of being a hedge, the Company negotiates the terms of those derivatives to match the terms of the hedged exposure.

The Company evaluates exchange rate exposure arising from foreign currency transactions. The Company follows established risk management policies and standard operating procedures. It uses derivative instruments like foreign currency swaps and forwards to hedge exposure to foreign currency risk.

In Crores

Outstanding foreign currency exposure (Gross) as at	March 31, 2019	March 31, 2018
Trade receivables		
USD	1.10	0.83
Euro	0.08	0.10
Others	-	0.01
Trade Payables		
USD	3.14	1.30
Euro	0.26	0.75
Others	0.03	0.02
Borrowings		
USD	14.64	21.14
Investments		
USD	6.92	6.92

Foreign currency sensitivity on unhedged exposure:

100 bps increase in foreign exchange rates will have the following impact on profit before tax.

		₹ in Crores
Particulars	As at	As at
	March 31, 2019	March 31, 2018
USD	(4.79)	(4.51)
Others	-	(0.01)

Note: If the rate is decreased by 100 bps profit will increase by an equal amount.

B. Interest rate risk:

Interest rate risk is the risk that the fair value or future cash flows of a financial instrument will fluctuate because of changes in market interest rates. The Company's exposure to the risk of changes in market interest rates relates primarily to the Company's short term borrowing (excluding commercial paper) with floating interest rates. For all long-term borrowings with floating rates, the risk of variation in the interest rates is mitigated through interest rate swaps. The Company constantly monitors the credit markets and rebalances its financing strategies to achieve an optimal maturity profile and financing cost.

Interest rate exposure:

Particulars	Total Borrowings	Floating Rate Borrowings	Fixed Rate Borrowings	Non- Interest Bearing Borrowings
INR	17,105.51	11,489.18	5,177.56	438.77
USD	1,012.63	-	1,012.63	-
Total as at March 31, 2019	18,118.14	11,489.18	6,190.19	438.77
INR	16,041.51	10,563.86	5,187.97	289.68
USD	1,377.99	-	1,377.99	_
Total as at March 31, 2018	17,419.50	10,563.86	6,565.96	289.68

Note: Interest rate risk hedged for FCY borrowings has been shown under Fixed Rate borrowings

₹ in Crores

NOTE 47: FINANCIAL RISK MANAGEMENT OBJECTIVES (Ind AS 107) (Continued)

Interest rate sensitivities for unhedged exposure (impact on profit before tax due to increase in 100 bps):

Particulars	As at	As at
	March 31, 2019	March 31, 2018
INR	(114.89)	(105.64)

Note: If the rate is decreased by 100 bps profit will increase by an equal amount.

Interest rate sensitivity has been calculated assuming the borrowings outstanding at the reporting date have been outstanding for the entire reporting period. Further, the calculations for the unhedged floating rate borrowing have been done on the notional value of the foreign currency (excluding the revaluation).

Foreign Currency and Interest Rate Risk Management:

Forward Exchange and Interest Rates Swaps Contracts:

A. Derivatives for hedging currency and interest rates, outstanding are as under:

Particulars	Hedged Item	Currency	As at March 31, 2019	As at March 31, 2018	Cross Currency
	Imports	USD	10.73	6.47	Rupees
(a) Forward Contracts	Imports	Euro	0.11	0.15	Rupees
(a) Forward Contracts	Imports	Euro	1.24	1.11	USD
	Exports	USD	0.71	-	Rupees
(b) Other Derivatives:					
i) Currency & Interest Rate Swap (CIRS)	ECB*	USD	7.32	9.82	Rupees
ii) Principal only Swap	ECB*	USD	7.32	11.32	Rupees
iii) Interest Rate Swap	ECB*	USD	7.32	11.32	USD

* External Commercial Borrowings

- **B.** Cash Flow Hedges: The Company has raised foreign currency external commercial borrowings and to mitigate the risk of foreign currency and floating interest rates the Company has taken forward contracts, currency swaps, interest rates swaps and principal only swaps. The Company is following hedge accounting for all the foreign currency borrowings raised on or after April 01, 2015 based on qualitative approach. The Company assesses hedge effectiveness based on following criteria:
 - (i) an economic relationship between the hedged item and the hedging instrument;
 - (ii) the effect of credit risk; and
 - (iii) assessment of the hedge ratio

The Company designates the derivatives to hedge its currency risk and generally applies a hedge ratio of 1:1. The Company's policy is to match the critical terms of the forward exchange contracts to match with the hedged item.

Foreign currency cash flows:

Particulars	As at	Average Exchange Rate (USD/INR)	Nominal Foreign Currency USD Crores	Fair Value Assets (Liabilities) ₹ in Crores
Buy Currency for External Commercial Borrowings (USD)	March 31, 2019	65.19	7.32	17.25
Buy Currency for External Commercial Borrowings (USD)	March 31, 2018	65.19	7.32	(10.90)

NOTE 47: FINANCIAL RISK MANAGEMENT OBJECTIVES (Ind AS 107) (Continued)

Interest rates outstanding on Receive Floating and Pay Fix contracts:

Particulars	As at	Average contracted fixed interest rates*	Nominal Amount USD Crores	Fair Value Assets (Liabilities) ₹ in Crores
2 to 5 years	March 31, 2019	7.47%	7.32	(0.02)
2 to 5 years	March 31, 2018	7.47%	7.32	7.19

Cross Currency and Interest rate Swaps:

Particulars	As at	Average contracted fixed interest rates*	Average Exchange Rate (USD/INR)	Nominal Amount USD Crores	Fair Value Assets (Liabilities) ₹ in Crores
2 to 5 years	March 31, 2019	7.79%	67.49	7.32	2.76
2 to 5 years	March 31, 2018	7.79%	67.49	7.32	(23.57)

* Includes weighted average rate for Cross Currency Interest Rate Swaps, Principal Only Swap and Coupon Swaps

The above Hedging Instruments are included in the Balance Sheet under the head "Other Financial Assets"/"Other Financial Liabilities". Refer Statement of changes in equity for movement on OCI.

Recognition of gains/(losses) under forward exchange and interest rates swaps contracts designated under cash flows hedges:

				₹ in Crores
	As at March 31,2019		As at March 31,2018	
Particulars	Effective Hedge (OCI)	Ineffective Hedge	Effective Hedge (OCI)	Ineffective Hedge
		(Profit and Loss)		(Profit and Loss)
Gain/(Loss)	(11.01)	_	(3.46)	-

C. Commodity price risk management:

Commodity price risk for the Company is mainly related to fluctuations in coal and pet coke prices linked to various external factors, which can affect the production cost of the Company. Since the Energy costs is one of the primary costs drivers, any fluctuation in fuel prices can lead to drop in operating margin. To manage this risk, the Company enters into forward covers for imported coal, enter into long-term supply agreement for pet coke, identifying new sources of supply etc. While forward covers are prevailing in the markets for coal but in case of pet coke no such derivative is available; it has to be procured at spot prices. Additionally, processes and policies related to such risks are reviewed and controlled by senior management and fuel requirement are monitored by the central procurement team.

(II) Credit Risk Management:

Credit risk arises when a customer or counterparty does not meet its obligations under a financial instrument or customer contract, leading to a financial loss. The Company is exposed to credit risk from its operating activities (primarily trade receivables) and from its financing/investing activities, including deposits with banks, mutual fund investments, and investments in debt securities, foreign exchange transactions and financial guarantees. The Company has no significant concentration of credit risk with any counterparty.

Trade receivables

Trade receivables are consisting of a large number of customers. The Company has credit evaluation policy for each customer and based on the evaluation credit limit of each customer is defined. Wherever the Company

x · 0

NOTE 47: FINANCIAL RISK MANAGEMENT OBJECTIVES (Ind AS 107) (Continued)

assesses the credit risk as high the exposure is backed by either bank guarantee/letter of credit or security deposits.

Total Trade receivable as on March 31, 2019 is ₹ 2,097.59 Crores (March 31, 2018 ₹ 1,714.20 Crores)

The Company does not have higher concentration of credit risks to a single customer. A single largest customer has total exposure in sales 2.4% (March 31, 2018: 1.9%) and in receivables 9.9% (March 31, 2018: 8.7%).

As per simplified approach, the Company makes provision of expected credit losses on trade receivables using a provision matrix to mitigate the risk of default payments and makes appropriate provision at each reporting date wherever outstanding is for longer period and involves higher risk.

As per policy receivables are classified into different buckets based on the overdue period ranging from 6 months – one year to more than two years. There are different provisioning norms for each bucket which are ranging from 25% to 100%.

T · 0

Movement of provision for doubtful debts:

		₹ in Crores
Particulars	March 31, 2019	March 31, 2018
Opening provision	41.50	35.68
Add: Provided during the year	10.11	5.85
Less: Utilised during the year	(0.07)	(0.03)
Closing Provision	51.53	41.50

Investments, Derivative Instruments, Cash and Cash Equivalent and Bank Deposit

Credit Risk on cash and cash equivalent, deposits with the banks/financial institutions is generally low as the said deposits have been made with the banks/financial institutions who have been assigned high credit rating by international and domestic rating agencies.

Credit Risk on Derivative Instruments are generally low as Company enters into the Derivative Contracts with the reputed Banks and Financial Institutions.

Investments of surplus funds are made only with approved Financial Institutions/Counterparty. Investments primarily include investment in units of mutual funds, quoted Bonds, Non-Convertible Debentures issued by Government/Semi Government Agencies/PSU Bonds/High Investment grade corporates etc. These Mutual Funds and Counterparties have low credit risk.

Total Non-current and current investments as on March 31, 2019 is ₹7,064.51 Crores (March 31, 2018 ₹6,162.90 Crores)

Financial Guarantees

The Company has given corporate guarantees amounting to ₹ 5,790.16 Crores in favour of its subsidiaries and joint ventures (Refer note 32 (c)).

(III) Liquidity risk management:

Liquidity risk is defined as the risk that the Company will not be able to settle or meet its obligations on time or at reasonable price. Prudent liquidity risk management implies maintaining sufficient cash and marketable securities and the availability of funding through an adequate amount of credit facilities to meet obligations when due. The Company's treasury team is responsible for liquidity, funding as well as settlement management. In addition, processes and policies related to such risks are overseen by senior management. Management monitors the Company's liquidity position through rolling forecasts on the basis of expected cash flows.

NOTE 47: FINANCIAL RISK MANAGEMENT OBJECTIVES (Ind AS 107) (Continued)

The table below provides details regarding the remaining contractual maturities of financial liabilities and investments held for managing the risk at the reporting date based on contractual undiscounted payments.

				₹ in Crores
As at March 31, 2019	Less than 1 Year	1 to 5 Years	More than 5 Years	Total
Borrowings (including current maturities of long-term debts)	3,178.86	4,223.47	10,715.81	18,118.14
Trade Payables	2,653.73	-	-	2,653.73
Interest accrued but not due on borrowings	188.01	-	-	188.01
Other Financial Liabilities (excluding Derivative Liability)	1,719.53	-	-	1,719.53
Investments	1,514.85	1,010.81	350.44	2,876.10

As at March 31, 2018	Less than 1 Year	1 to 5 Years	More than 5 Years	Total
Borrowings (including current maturities of long-term debts)	3,545.16	3,182.76	10,691.58	17,419.50
Trade Payables	2,224.16	-	-	2,224.16
Interest accrued but not due on borrowings	161.94	-	-	161.94
Other Financial Liabilities (excluding Derivative Liability)	1,651.55	-	-	1,651.55
Derivative Liability	-	28.27	-	28.27
Investments	3,948.71	1,106.72	356.66	5,412.09

NOTE 48: DISTRIBUTION MADE AND PROPOSED (Ind AS 1)

Particulars	Year Ended March 31, 2019	Year Ended March 31, 2018
Proposed dividends on Equity shares:		
Final dividend for the year ended on March 31, 2019: ₹ 11.50 per share (March 31, 2018: ₹ 10.50 per share)	315.84	288.34
DDT on proposed dividend	64.92	59.27
Proposed dividends on Preference shares:		
Final dividend for the year ended on March 31, 2019	0.01	0.01
DDT on proposed dividend (FY 2017-2018: ₹ 17,098)	-	_
Total Dividend proposed	380.77	347.62

Proposed dividends on equity shares are subject to approval at the annual general meeting and are not recognised as a liability (including Dividend Distribution Tax thereon) as at March 31.

NOTE 49: CAPITAL MANAGEMENT (Ind AS 1)

The Capital management objective of the Company is to (a) maximise shareholder value and provide benefits to other stakeholders and (b) maintain an optimal capital structure to reduce the cost of capital.

For the purposes of the Group's capital management, capital includes issued equity share capital, share premium and all other equity.

NOTE 49: CAPITAL MANAGEMENT (Ind AS 1) (Continued)

The Company monitors capital using debt-equity ratio, which is total debt less liquid investments and bank deposits divided by total equity.

Particulars	As at March 31, 2019	As at March 31, 2018
Total Debt (Bank and other borrowings)	18,118.14	17,419.50
Equity	27,947.72	25,923.02
Liquid Investments and bank deposits	3,145.80	5,555.54
Debt to Equity (Net)	0.54	0.46

In addition, the Company has financial covenants relating to the borrowing facilities that it has taken from the lenders like interest coverage service ratio, Debt to EBITDA, etc. which is maintained by the Company.

NOTE 50: RESEARCH AND DEVELOPMENT

Revenue expenditure on Research and Development included in different heads of expenses in the Statement of Profit and Loss is ₹ 17.31 Crores. (March 31, 2018 ₹ 14.04 Crores).

NOTE 51: CORPORATE SOCIAL RESPONSIBILITY

Expenditure incurred in cash on Corporate Social Responsibility activities, included in different heads of expenses in the Statement of Profit and Loss is ₹ 74.96 Crores (March 31, 2018 ₹ 60.71 Crores) and on account of capital expenditure ₹ 2.16 Crores (March 31, 2018 ₹ 0.96 Crores).

The amount required to be spent under Section 135 of the Companies Act, 2013 for the year ended March 31, 2019 is ₹ 61.17 Crores (March 31, 2018 ₹ 58.91 Crores) i.e. 2% of average net profits for last three financial years, calculated as per section 198 of the Companies Act, 2013.

NOTE 52: GOVERNMENT GRANT (Ind AS 20)

- (a) Other Operating Revenues include Incentives against capital investments, under State Investment Promotion Scheme of ₹ 398.43 Crores (March 31, 2018 ₹ 300.72 Crores).
- (b) Sales Tax deferment loan granted under State Investment Promotion Scheme has been considered as a government grant and the difference between the fair value and nominal value as on date is recognized as an income. Accordingly, an amount of ₹ 45.49 Crores (March 31, 2018: ₹ 3.86 Crores) has been recognized as an income. Every year change in fair value is accounted for as an interest expense.
- (c) Interest and Repairs to plant and machinery are net of subsidy received, under State Investment Promotion Scheme of ₹ Nil Crores (March 31, 2018 ₹ 5.81 Crores) and ₹ 1.46 Crores (March 31, 2018 ₹ 0.98 Crores) respectively.

NOTE 53: ASSETS HELD FOR DISPOSAL (Ind AS 105)

The Company has identified certain assets like Aggregate Mines, Pre Grinders, Vibrating Mill, Naptha based power plant etc which are available for sale in its present condition. The Company is committed to plan the sale of asset and an active programme to locate a buyer and complete the plan have been initiated. The Company expects to dispose off these assets within twelve months from its classification.

₹ in Crores

NOTE 54: OPERATING LEASE (Ind AS 17)

(a) Future minimum rental payables under non-cancellable operating lease

Sr. No	Particulars	Year Ended March 31, 2019	Year Ended March 31, 2018
(i)	Not later than one year	5.32	2.45
(ii)	Later than one year and not later than five years	6.42	4.14
(iii)	More than five years	-	_

(b) Operating lease payment recognised in the Statement of Profit and Loss amounting to ₹ 143.32 Crores (March 31, 2018 ₹ 141.32 Crores)

(c) General Description of leasing agreements:

- Leased Assets: Land, Godowns, Offices, Flats, Machinery and Others.
- Future Lease rentals are determined on the basis of agreed terms.
- At the expiry of lease terms, the Company has an option to return the assets or extend the term by giving notice in writing.
- Lease agreements are generally cancellable and are renewable by mutual consent on mutually agreed terms.

NOTE 55: REVENUE (Ind AS 115)

A. The Company is primarily in the Business of manufacture and sale of cement and cement related products. The product shelf life being short, all sales are made at a point in time and revenue recognised upon satisfaction of the performance obligations which is typically upon dispatch/delivery. The Company has a credit evaluation policy based on which the credit limits for the trade receivables are established, the Company does not give significant credit period resulting in no significant financing component. The Company, however, has a policy for replacement of the damaged goods.

In compliance with Ind AS 115, certain sales promotion schemes are now treated as variable components of consideration and have been recognised as revenue deductions instead of other expenses. Consequently, all comparative period numbers have been restated, adhering to the full retrospective approach under Ind AS 115.

The Revenue and Other expenses for the year ended March 31, 2018 have both been reduced by ₹ 432.18 Crores due to the aforesaid regrouping and there is no impact on the Profit, financial position and Cashflow of the Company.

B. Revenue recognised from Contract liability (Advances from Customers):

Particulars	Year Ended March 31, 2019	Year Ended March 31, 2018
Closing Contract liability	247.21	300.35

The Contract liability outstanding at the beginning of the year has been recognised as revenue during the year ended March 31, 2019.

C. Reconciliation of revenue as per contract price and as recognised in statement of profit and loss:

Particulars	Year Ended March 31, 2019	Year Ended March 31, 2018
Revenue as per Contract price	38,192.72	32,387.94
Less: Discounts and incentives	(3,087.96)	(2,563.72)
Revenue as per statement of profit and loss	35,104.76	29,824.22

UltraTech Cement Limited Annual Report 2018-19 | 175

₹ in Crores

₹ in Crores

NOTE 56:

Information as per the requirement of Section 22 of The Micro, Small and Medium Enterprises Development Act, 2006

	Particulars	As at March 31, 2019	As at March 31, 2018
(a)	 The principal amount remaining unpaid to any supplier at the end of accounting year included in trade payables 	20.28	9.73
	(ii) The interest due on above	-	0.01
	The total of (i) & (ii)	20.28	9.74
(b)	The amount of interest paid by the buyer in terms of section 16 of the Act	-	_
(c)	The amount of the payment made to the supplier beyond the appointed day during the accounting year	-	-
(d)	The amounts of interest accrued and remaining unpaid at the end of financial year		0.01
(e)	The amount of interest due and payable for the period of delay in making payment (which have been paid but beyond the due date during the year) but without adding the interest specified under this Act.	-	-
(f)	The amount of further interest remaining due and payable even in the succeeding years, until such date when the interest dues above are actually paid to the small enterprise, for the purpose of disallowance of a deductible expenditure under section 23 of the Micro, Small and Medium Enterprises Development Act, 2006.	-	_

The above information has been determined to the extent such parties have been identified on the basis of information available with the Company and the same has been relied upon by the auditors.

NOTE 57:

Ind AS 116 – on March 30, 2019, the Ministry of Corporate Affairs issued the Companies (Indian Accounting Standards) Amendment Rules, 2019, notifying Ind AS 116 "Leases", which replaces Ind AS 17 "Leases". The new standard introduces a single on-balance sheet lease accounting model for lessee. This will result in the company recognising right of use assets & lease liability in the books.

The Company is in the process of analyzing the impact of Ind AS 116 on its financials.

The amendment will come into force from April 01, 2019.

Others

Ministry of Corporate Affairs ("MCA") has notified following amendments to Ind AS on March 30, 2019 which is effective for the annual period beginning or or after April 01, 2019.

1. Ind AS 12 - Appendix C, Uncertainty over Income Tax Adjustments

The amendment requires an entity to determine probability of the relevant tax authority accepting the uncertain tax treatment that the Company have used in tax computation or plan to use in their income tax filings.

2. Amendment to Ind AS 12 – Income taxes

The amendment clarifies that an entity shall recognise the income tax consequences of dividends in profit or loss, other comprehensive income or equity according to where the entity originally recognised those past transactions or events

UltraTech Cement Limited 176 | Annual Report 2018-19

3. Ind AS 19 - Plan amendment, curtailment or settlement

The amendments require an entity to use updated assumptions to determine current service cost and net interest for the remainder of the period after a plan amendment, curtailment or settlement and to recognise in profit or loss as part of past service cost, or a gain or loss on settlement, any reduction in a surplus, even if that surplus was not previously recognised because of the impact of the asset ceiling.

Based on preliminary assessment, the Company does not expect any significant impact on its financial statements on account of above amendments.

NOTE 58:

Effective July 01, 2017, sales are recorded net of GST whereas earlier sales were recorded gross of excise duty which formed part of expenses.

NOTE 59:

Other income for year ended March 31, 2018 includes reversal of earlier years provision of ₹ 103.79 Crores related to contribution towards District Mineral Fund (DMF) under the Mines and Mineral (Development and Regulation) Amendment Act, 2015, on the basis of Supreme Court Judgment dated October 13, 2017.

NOTE 60:

Previous year figures have been regrouped/reclassified wherever necessary to correspond with current year classification/disclosure.

Signatures to Note '1' to '60'

In terms of our report attached.

For **B S R & Co. LLP** Chartered Accountants Firm Registration No: 101248W/W-100022

VIJAY MATHUR Partner Membership No: 46476

Mumbai: April 24, 2019

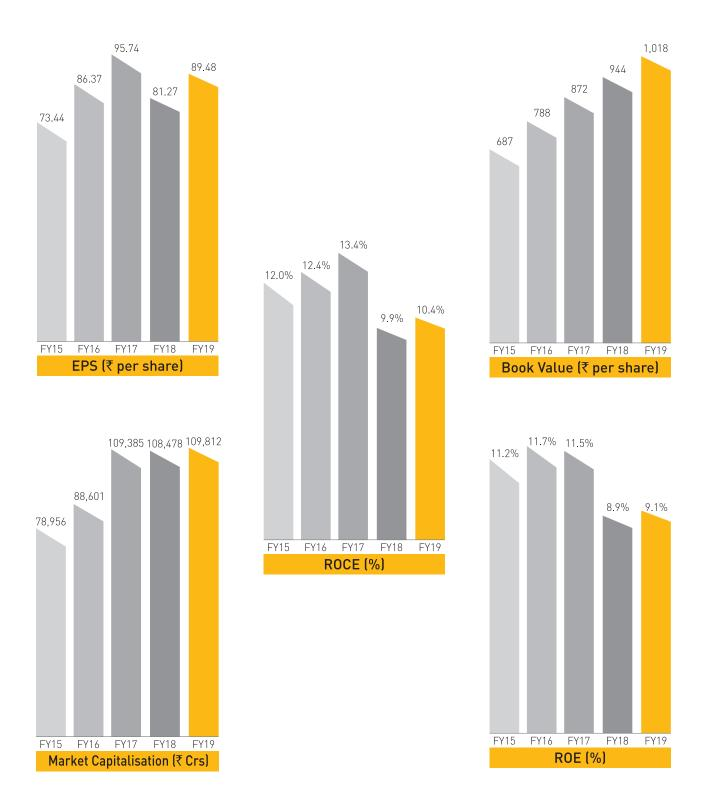
For **Khimji Kunverji & Co.** Chartered Accountants Firm Registration No: 105146W

KETAN VIKAMSEY Partner Membership No: 44000 For and on behalf of the Board of Directors

K.K. MAHESHWARI Managing Director DIN: 00017572 S.B. MATHUR Director DIN: 00013239

ATUL DAGA Whole-time Director and CFO DIN: 06416619

S.K. CHATTERJEE Company Secretary



PERFORMANCE INDICATORS (STANDALONE)

CONSOLIDATED FINANCIAL STATEMENTS

UltraTech Cement Limited Annual Report 2018-19 | 179

Independent Auditors' Report

To the Members of **UltraTech Cement Limited**

Report on the Audit of consolidated Ind AS financial statements

Opinion

We have audited the consolidated Ind AS financial statements of Ultratech Cement Limited (hereinafter referred to as the 'Company') and its subsidiaries ('the Company and its subsidiaries together referred to as 'the Group'), its associates and its joint venture which comprise the consolidated balance sheet as at 31 March 2019, and the consolidated statement of profit and loss (including other comprehensive income), the consolidated statement of changes in equity and consolidated cash flow statement for the year then ended, and notes to the consolidated financial statements, including a summary of significant accounting policies and other explanatory information (hereinafter referred to as 'the consolidated Ind AS financial statements').

In our opinion and to the best of our information and according to the explanations given to us, and based on the consideration of reports of other auditors on standalone or consolidated financial statements, as applicable, of such subsidiaries, associates and joint venture as were audited by the other auditors, the aforesaid consolidated Ind AS financial statements give the information required by the Companies Act, 2013 ('Act') in the manner so required and give a true and fair view in conformity with the accounting principles generally accepted in India, of the consolidated state of affairs of the Group, its associates and its joint venture as at 31 March 2019, and of its consolidated profit and other comprehensive income, consolidated changes in equity and consolidated cash flows for the year then ended.

Basis for Opinion

We conducted our audit in accordance with the Standards on Auditing (SAs) specified under Section 143(10) of the Act. Our responsibilities under those SAs are further described in the Auditor's Responsibilities for the Audit of the consolidated financial statements section of our report. We are independent of the Group and its associates and its joint venture in accordance with the ethical requirements that are relevant to our audit of the consolidated financial statements in India in terms of the Code of Ethics issued by the Institute of Chartered Accountants of India and the relevant provisions of the Act, and we have fulfilled our other ethical responsibilities in accordance with these requirements. We believe that the audit evidence we have obtained is sufficient and appropriate to provide a basis for our opinion.

Emphasis of matter

We draw attention to Note 37 of the consolidated Ind AS financial statements, which describes the following matters:

- a) In terms of Order dated 31 August 2016, the Competition Commission of India ('CCI') had imposed penalty of Rs.1,175.49 crore for alleged contravention of the provisions of the Competition Act, 2002 by the Company. The Company had filed an appeal against the CCI Order before the Competition Appellate Tribunal ('COMPAT'). Consequent to reconstitution of Tribunals by the Government, this matter was transferred to the National Company Law Appellate Tribunal ('NCLAT'). NCLAT completed its hearing on the matter and disallowed the appeal filed by the Company against the CCI Order. Aggrieved by the order of the NCLAT, the Company has filed an appeal before the Honorable Supreme Court of India, which has granted a stay against the NCLAT Order on the condition that the Company deposits 10% of the penalty amounting to Rs.117.55 crore which has been deposited. Based on legal opinion, the Company believes that it has a good case in this matter. Considering the uncertainty relating to the outcome of this matter, no provision has been considered in the books of account. Our opinion is not modified in respect of this matter.
- b) In terms of Order dated 19 January 2017, the CCI had imposed penalty of Rs.68.30 crore pursuant to a reference filed by the Government of Haryana for alleged contravention of the provisions of the Competition Act, 2002 in

Independent Auditors' Report (Continued)

August, 2012 by the Company. The Company had filed an appeal before COMPAT and received the stay order dated 10 April 2017. Consequent to reconstitution of Tribunals by the Government, this matter was transferred to the NCLAT for which hearing is pending. Based on legal opinion, the Company believes that it has a good case in this matter. Considering the uncertainty relating to the outcome of this matter, no provision has been considered in the books of account. Our opinion is not modified in respect of this matter.

c) The Statutory Auditors of UltraTech Nathdwara Cement Limited ('UNCL'), a wholly owned subsidiary of the Company, without modifying their opinion on the audited consolidated financial statements as at and for the year ended 31 March 2019 have reported that UNCL had filed an appeal before the Competition Appellate Tribunal (COMPAT) against the Order of the Competition Commission of India (CCI) dated 31 August 2016. Consequent to reconstitution of Tribunals by the Government, this matter was transferred to the National Company Law Appellate Tribunal (NCLAT). NCLAT completed its hearing on the matter and disallowed the appeal filed by UNCL against the CCI order. Aggrieved by the order of NCLAT, UNCL has filed an appeal before the Honorable Supreme Court of India, which has granted a stay vide its order dated 18 January 2019 against the NCLAT order. Consequently, UNCL has deposited an amount of Rs.16.73 crore equivalent to 10% of the penalty amount. Based on the legal opinion taken by the Company, UNCL believes that it has a good case in this matter. Considering the uncertainty relating to the outcome of this matter, no provision has been considered in the books of account of UNCL. Our opinion is not modified in respect of this matter.

Key Audit Matters

Key audit matters (KAM) are those matters that, in our professional judgment, were of most significance in our audit of the consolidated Ind AS financial statements of the current year. These matters were addressed in the context of our audit of the consolidated Ind AS financial statements as a whole, and in forming our opinion thereon, and we do not provide a separate opinion on these matters.

Description of Key Audit Matter:

Independent Auditors' Report (Continued)

• Given the complexity and judgement involved in fair value measurements and magnitude of the acquisition made by the Company, this is a key audit matter.	
Revenue recognition – Discounts, incentives, rebates etc.	Our procedures included:
 Revenue is measured net of discounts, incentives, rebates etc. earned by customers on the Company's sales. Due to the Company's presence across different marketing regions within the country and the competitive business environment, the estimation of the various types of discounts, incentives and rebate schemes to be recognised based on sales made during the year is material and considered to be complex and judgmental. Therefore, there is a risk of revenue being misstated as a result of faulty estimations over discounts, incentives and rebates. Given the judgement required to estimate the amount of provisions, this is a key audit matter. 	 Assessing the appropriateness of the Company's accounting policies relating to discounts, incentives, rebates, etc by comparing with applicable accounting standards. Assessing the design and testing the implementation and operating effectiveness of Company's internal controls over the approvals, calculation, provision and disbursement of discounts, incentives and rebates. Obtaining management's calculations for discounts, incentives and rebates accruals under applicable schemes on a sample basis and comparing the accruals made with the approved schemes. Obtaining and inspecting, on a sample basis, supporting documentation for discounts, incentives and rebates recorded and disbursed during the year as well as credit notes issued after the year end date to determine whether these were recorded appropriately. Comparing the historical trend of payments and reversal of discounts, incentives and rebates to provisions made to determine the appropriateness of current year-provisions. Examining manual journals posted to discounts, rebates and incentives to identify unusual or irregular items.
Regulations - Litigations and claims	Our procedures included:
 The Company operates in various States within India, exposing it to a variety of different Central and State/ Local laws, regulations and interpretations thereof. In this regulatory environment, there is an inherent risk of litigations and claims. 	 Review the outstanding litigations against the Company for consistency with the previous years. Enquire and obtain explanations for movement during the year.
 Consequently, provisions and contingent liability disclosures may arise from direct and indirect tax proceedings, legal proceedings, including regulatory and other government/department proceedings, as well as investigations by authorities and commercial 	 Reading the latest correspondence between the Company and the various tax / legal authorities and review of correspondence with / legal opinions obtained by the management, from external legal advisors, where applicable, for significant matters.
 claims. At 31 March 2019, the Company's contingent liabilities as per the Standalone financial statements were Rs. 4,646.73 crore. 	 Discussing the status of significant litigation with the Company's in-house Legal Counsel and other senior management personnel and assessing their responses.

 Management applies significant judgement in estimating the likelihood of the future outcome in each case when considering whether, and how much, to provide or in determining the required disclosure for the potential exposure of each matter. This is due to the highly complex nature and magnitude of the legal matters involved along with the fact that resolution of tax and legal proceedings may span over multiple years, and may involve protracted negotiation or litigation. These estimates could change substantially over time as new facts emerge and each legal case progresses. Given the inherent complexity and magnitude of potential exposures across the Company and the judgement necessary to estimate the amount of provisions required or to determine required disclosures, this is a key audit matter. Subsidiaries Classified as Held for Sale (KAM of Ultratech Nathdwara Cement Limited) 	 On sample basis, examine the Company's legal expenses and read the minutes of the board meetings, in order to ensure all cases have been identified. With respect to tax matters, involving our tax specialists, and discussing with the Company's tax officers, their views and strategies on significant cases, as well as the related technical grounds relating to their conclusions based on applicable tax laws. Assessing the decisions and rationale for provisions held or for decisions not to record provisions or make disclosures. For those matters where management concluded that no provisions should be recorded, considering the adequacy and completeness of the Company's disclosures. Auditors of UNCL have carried out the following procedures in respect of these matters:
UNCL is in the process of entering into a sale agreement	Obtained management note from UNCL management for
which results into loss of control of subsidiaries	evaluation of discontinued operations. For this purpose:
located in China and UAE. The assets and liabilities of these subsidiaries are classified as 'held for sale'. The	 Read minutes of meetings of Board of Directors of UNCL.
same is considered as key audit matter as it involves evaluation of conditions that is required to be satisfied for classification of assets held for sale, fair valuation	 Verified the Non-Disclosure Agreement entered in to by UNCL with the banker to identify prospective buyer.
of assets less cost of disposal and liabilities on such classification and consequential impairment, if any, and	 Read communications between bankers and prospective buyers.
disclosure and presentation in the financial statements.	Verified that impairment loss that is recognised on
(Refer note 59 to the consolidated Ind AS financial statements)	initial recognition and on subsequent measurement when carrying amount exceeds its fair value less costs of disposal. For this purpose:
	 Obtained and relied on the audited financial statements of these subsidiaries audited by another auditor.
	 Obtained the valuation report of disposal group. For this purpose, we have involved our internal valuation experts to review the reasonableness of the valuer's assumptions.
	Verified the disclosure and presentation of financial statement in accordance with Ind AS- 105 'Non-current
	Assets held for sale and discontinued operations'

Other Information

The Company's management and Board of Directors are responsible for the other information. The other information comprises the information included in the Company's annual report, but does not include the financial statements and our auditors' report thereon.

Our opinion on the consolidated Ind AS financial statements does not cover the other information and we do not express any form of assurance conclusion thereon.

In connection with our audit of the consolidated Ind AS financial statements, our responsibility is to read the other information and, in doing so, consider whether the other information is materially inconsistent with the consolidated Ind AS financial statements or our knowledge obtained in the audit or otherwise appears to be materially misstated.

If, based on the work we have performed and based on the audit reports of other auditors, we conclude that there is a material misstatement of this other information, we are required to report that fact. We have nothing to report in this regard.

Responsibilities of Management and Those Charged with Governance for the consolidated Ind AS financial statements

The Company's management and Board of Directors are responsible for the preparation and presentation of these consolidated Ind AS financial statements in term of the requirements of the Act that give a true and fair view of the consolidated state of affairs, consolidated profit and other comprehensive income, consolidated statement of changes in equity and consolidated cash flows of the Group including its associates and joint venture in accordance with the accounting principles generally accepted in India, including the Indian Accounting Standards (Ind AS) specified under section 133 of the Act. The respective Board of Directors of the companies included in the Group and of its associates and joint venture are responsible for maintenance of adequate accounting records in accordance with the provisions of the Act for safeguarding the assets of each company and for preventing and detecting frauds and other irregularities; the selection and application of appropriate accounting policies; making judgments and estimates that are reasonable and prudent; and the design, implementation and maintenance of adequate internal financial controls, that were operating effectively for ensuring accuracy and completeness of the accounting records, relevant to the preparation and presentation of the consolidated financial statements that give a true and fair view and are free from material misstatement, whether due to fraud or error, which have been used for the purpose of preparation of the consolidated Ind AS financial statements by the Directors of the Company, as aforesaid.

In preparing the consolidated Ind AS financial statements, the respective management and Board of Directors of the companies included in the Group, its associates and joint venture are responsible for assessing the ability of the Group and of its associates and joint venture to continue as a going concern, disclosing, as applicable, matters related to going concern and using the going concern basis of accounting unless management either intends to liquidate the Company/Group or to cease operations, or has no realistic alternative but to do so.

The respective Board of Directors of the companies included in the Group, its associates and joint venture is responsible for overseeing the financial reporting process of each company.

Auditor's Responsibilities for the Audit of the consolidated Ind AS financial statements

Our objectives are to obtain reasonable assurance about whether the consolidated Ind AS financial statements as a whole are free from material misstatement, whether due to fraud or error, and to issue an auditor's report that includes our opinion. Reasonable assurance is a high level of assurance, but is not a guarantee that an audit conducted in accordance with SAs will always detect a material misstatement when it exists. Misstatements can arise from fraud or error and are considered material if, individually or in the aggregate, they could reasonably be expected to influence the economic decisions of users taken on the basis of these consolidated Ind AS financial statements.

As part of an audit in accordance with SAs, we exercise professional judgment and maintain professional skepticism throughout the audit. We also:

- Identify and assess the risks of material misstatement of the consolidated Ind AS financial statements, whether due to fraud or error, design and perform audit procedures responsive to those risks, and obtain audit evidence that is sufficient and appropriate to provide a basis for our opinion. The risk of not detecting a material misstatement resulting from fraud is higher than for one resulting from error, as fraud may involve collusion, forgery, intentional omissions, misrepresentations, or the override of internal control.
- Obtain an understanding of internal control relevant to the audit in order to design audit procedures that are appropriate in the circumstances. Under Section 143(3)(i) of the Act, we are also responsible for expressing our

opinion on whether the company has adequate internal financial controls with reference to financial statements in place and the operating effectiveness of such controls.

- Evaluate the appropriateness of accounting policies used and the reasonableness of accounting estimates and related disclosures made by management.
- Conclude on the appropriateness of management's use of the going concern basis of accounting in preparation of consolidated Ind AS financial statements and, based on the audit evidence obtained, whether a material uncertainty exists related to events or conditions that may cast significant doubt on the ability of the Group and its associates and joint venture to continue as a going concern. If we conclude that a material uncertainty exists, we are required to draw attention in our auditor's report to the related disclosures in the consolidated Ind AS financial statements or, if such disclosures are inadequate, to modify our opinion. Our conclusions are based on the audit evidence obtained up to the date of our auditor's report. However, future events or conditions may cause the Group as well as associates and joint venture to cease to continue as a going concern.
- Evaluate the overall presentation, structure and content of the consolidated Ind AS financial statements, including the disclosures, and whether the consolidated Ind AS financial statements represent the underlying transactions and events in a manner that achieves fair presentation.
- Obtain sufficient appropriate audit evidence regarding the financial information of such entities or business activities within the Group and its associates and joint venture to express an opinion on the consolidated Ind AS financial statements. We are responsible for the direction, supervision and performance of the audit of financial information of such entities included in the consolidated Ind AS financial statements of which we are the independent auditors. For the other entities included in the consolidated Ind AS financial statements, which have been audited by other auditors, such other auditors remain responsible for the direction, supervision and performance of the audits carried out by them. We remain solely responsible for our audit opinion. Our responsibilities in this regard are further described in para (a) and (b) of the section titled 'Other Matters' in this audit report.

We believe that the audit evidence obtained by us along with the consideration of audit reports of the other auditors as noted in 'Other Matters' paragraph below, is sufficient and appropriate to provide a basis for our audit opinion on the consolidated Ind AS financial statements.

We communicate with those charged with governance of the Company and such other entities included in the consolidated Ind AS financial statements of which we are the independent auditors regarding, among other matters, the planned scope and timing of the audit and significant audit findings, including any significant deficiencies in internal control that we identify during our audit.

We also provide those charged with governance with a statement that we have complied with relevant ethical requirements regarding independence, and to communicate with them all relationships and other matters that may reasonably be thought to bear on our independence, and where applicable, related safeguards.

From the matters communicated with those charged with governance, we determine those matters that were of most significance in the audit of the consolidated Ind AS financial statements of the current period and are therefore the key audit matters. We describe these matters in our auditors' report unless law or regulation precludes public disclosure about the matter or when, in extremely rare circumstances, we determine that a matter should not be communicated in our report because the adverse consequences of doing so would reasonably be expected to outweigh the public interest benefits of such communication.

Other Matters

(a) We did not audit the financial statements of twenty subsidiaries, whose financial statements reflect total assets of Rs.7,408.54 crore as at 31 March 2019, total revenues of Rs. 2,398.09 crore and net cash flows amounting to Rs.(4.32) crore for the year ended on that date, as considered in the consolidated Ind AS financial statements. The consolidated Ind AS financial statements also include the Group's share of net profit (and other comprehensive income) of Rs.0.53 crore for the year ended 31 March 2019, in respect of one joint venture and one associate,

whose financial statements have not been audited by us. These financial statements have been audited by other auditors whose reports have been furnished to us by the Management of the Company and our opinion on the consolidated Ind AS financial statements, in so far as it relates to the amounts and disclosures included in respect of these subsidiaries and joint venture and our report in terms of sub-section (3) of Section 143 of the Act, in so far as it relates to the aforesaid subsidiaries and joint venture is based solely on the audit reports of the other auditors.

(b) We did not audit the financial statements of twelve subsidiaries, whose financial statements reflect total assets of Rs.18.57 crore as at 31 March 2019, total revenues of Rs.Nil crore and net cash outflows amounting to Rs. (0.10) crore for the year ended on that date, as considered in the consolidated Ind AS financial statements. The consolidated Ind AS financial statements also include the Group's share of net profit of Rs. 0.01 crore for the year ended 31 March 2019, in respect of one associate whose financial statements have not been audited by us. These financial statements of the aforesaid subsidiaries and associates are unaudited and have been furnished to us by the Management of the Company and our opinion on the consolidated Ind AS financial statements, in so far as it relates to the amounts and disclosures included in respect of these subsidiaries and associates, and our report in terms of sub-section (3) of Section 143 of the Act in so far as it relates to the aforesaid subsidiaries to the Act in so far as it relates to the information and explanations given to us by the Management of the Company, these financial statements are not material to the Group.

Our opinion on the consolidated Ind AS financial statements, and our report on Other Legal and Regulatory Requirements below, is not modified in respect of the above matters with respect to our reliance on the work done and the reports of the other auditors and the financial statements certified by the Management.

Report on Other Legal and Regulatory Requirements

- A. As required by Section 143(3) of the Act, based on our audit and on the consideration of reports of the other auditors on standalone or consolidated financial statements, as applicable, of such subsidiaries, associates and joint venture as were audited by other auditors, as noted in the 'Other Matters' paragraph, we report, to the extent applicable, that:
 - a) We have sought and obtained all the information and explanations which to the best of our knowledge and belief were necessary for the purposes of our audit of the aforesaid consolidated Ind AS financial statements.
 - b) In our opinion, proper books of account as required by law relating to preparation of the aforesaid consolidated Ind AS financial statements have been kept so far as it appears from our examination of those books and the reports of the other auditors.
 - c) The consolidated balance sheet, the consolidated statement of profit and loss (including other comprehensive income), the consolidated statement of changes in equity and the consolidated cash flow statement dealt with by this Report are in agreement with the relevant books of account maintained for the purpose of preparation of the consolidated Ind AS financial statements.
 - d) In our opinion, the aforesaid consolidated Ind AS financial statements comply with the Ind AS specified under Section 133 of the Act.
 - e) On the basis of the written representations received from the directors of the Company as on 31 March 2019 taken on record by the Board of Directors of the Company and the reports of the statutory auditors of its subsidiary companies, associate companies and joint venture incorporated in India, none of the directors of the Group companies, its associate companies, and joint venture incorporated in India is disqualified as on 31 March 2019 from being appointed as a director in terms of Section 164(2) of the Act.
 - f) With respect to the adequacy of the internal financial controls with reference to financial statements of the Company, its subsidiary companies, associate companies and joint venture incorporated in India and the operating effectiveness of such controls, refer to our separate Report in 'Annexure A'.

- B. With respect to the other matters to be included in the Auditor's Report in accordance with Rule 11 of the Companies (Audit and Auditor's) Rules, 2014, in our opinion and to the best of our information and according to the explanations given to us and based on the consideration of the reports of the other auditors on standalone or consolidated financial statements, as applicable, of the subsidiaries, associates and joint venture, as noted in the 'Other Matters' paragraph:
 - i. The consolidated Ind AS financial statements disclose the impact of pending litigations as at 31 March 2019 on the consolidated financial position of the Group, its associates and joint venture. Refer Note 37 to the consolidated Ind AS financial statements.
 - Provision has been made in the consolidated Ind AS financial statements, as required under the applicable law or Ind AS, for material foreseeable losses, on long-term contracts, if any, including derivative contracts. Refer Note 53 to the consolidated Ind AS financial statements in respect of such items as it relates to the Group, its associates and joint venture.
 - iii. There has been no delay in transferring amounts to the Investor Education and Protection Fund by the Company or its subsidiary companies, associate companies and joint venture incorporated in India during the year ended 31 March 2019.
 - iv. The disclosures in the consolidated Ind AS financial statements regarding holdings as well as dealings in specified bank notes during the period from 8 November 2016 to 30 December 2016 have not been made in the consolidated Ind AS financial statements since they do not pertain to the financial year ended 31 March 2019.
- C. With respect to the matter to be included in the Auditor's report under section 197(16) of the Act:

In our opinion and according to the information and explanations given to us and based on the reports of the statutory auditors of such subsidiary companies, associate companies and joint venture incorporated in India which were not audited by us, the remuneration paid during the current year by the Company, its subsidiary companies, associate companies and joint venture to its directors is in accordance with the provisions of Section 197 of the Act. The remuneration paid to any director by the Company, its subsidiary companies and joint venture is not in excess of the limit laid down under Section 197 of the Act. The Ministry of Corporate Affairs has not prescribed other details under Section 197(16) of the Act which are required to be commented upon by us.

For **B S R & Co. LLP** Chartered Accountants Firm's Registration No: 101248W/W-100022 For **Khimji Kunverji & Co.** Chartered Accountants Firm's Registration No: 105146W

Vijay Mathur Partner Membership No: 046476

Mumbai April 24, 2019 Ketan Vikamsey Partner Membership No: 044000

> Mumbai April 24, 2019

Annexure A to the Independent Auditors' report - 31 March 2019

(Referred to in paragraph A(f) under 'Report on Other Legal and Regulatory Requirements' section of our report of even date)

Opinion

In conjunction with our audit of the consolidated Ind AS financial statements of the Company as of and for the year ended 31 March 2019, we have audited the internal financial controls with reference to consolidated Ind AS financial statements of Ultratech Cement Limited (hereinafter referred to as 'the Company') and such companies incorporated in India under the Companies Act, 2013 which are its subsidiary, its associate and its joint venture as of that date.

In our opinion and to the best of our information and according to the explanations given to us and based on the consideration of reports of the other auditors as mentioned in the Other Matters paragraph, the Company and such companies incorporated in India which are its subsidiary, its associate and joint venture, have, in all material respects, adequate internal financial controls with reference to consolidated Ind AS financial statements and such internal financial controls were operating effectively as at 31 March 2019, based on the internal financial controls with reference to consolidated by such companies considering the essential components of such internal controls stated in the Guidance Note on Audit of Internal Financial Controls Over Financial Reporting issued by the Institute of Chartered Accountants of India (the 'Guidance Note').

Management's Responsibility for Internal Financial Controls

The respective company's management and the Board of Directors are responsible for establishing and maintaining internal financial controls with reference to consolidated Ind AS financial statements based on the criteria established by the respective company considering the essential components of internal control stated in the Guidance Note. These responsibilities include the design, implementation and maintenance of adequate internal financial controls that were operating effectively for ensuring the orderly and efficient conduct of its business, including adherence to the respective company's policies, the safeguarding of its assets, the prevention and detection of frauds and errors, the accuracy and completeness of the accounting records, and the timely preparation of reliable financial information, as required under the Companies Act, 2013 (hereinafter referred to as 'the Act').

Auditors' Responsibility

Our responsibility is to express an opinion on the Company's internal financial controls with reference to consolidated Ind AS financial statements of the Company, its subsidiaries, its associate company and its Joint venture which are companies incorporated in India, based on our audit. We conducted our audit in accordance with the Guidance Note and the Standards on Auditing, prescribed under section 143(10) of the Act, to the extent applicable to an audit of internal financial controls with reference to consolidated Ind AS financial statements. Those Standards and the Guidance Note require that we comply with ethical requirements and plan and perform the audit to obtain reasonable assurance about whether adequate internal financial controls with reference to consolidated Ind AS financial statements were established and maintained and if such controls operated effectively in all material respects.

Our audit involves performing procedures to obtain audit evidence about the adequacy of the internal financial controls system with reference to consolidated Ind AS financial statements and their operating effectiveness. Our audit of internal financial controls with reference to consolidated Ind AS financial statements included obtaining an understanding of internal financial controls with reference to consolidated Ind AS financial statements, assessing the risk that a material weakness exists, and testing and evaluating the design and operating effectiveness of the internal controls based on the assessed risk. The procedures selected depend on the auditor's judgements, including the assessment of the risks of material misstatement of the consolidated Ind AS financial statements, whether due to fraud or error.

We believe that the audit evidence we have obtained and the audit evidence obtained by the other auditors of the relevant subsidiary, associate and joint venture in terms of their reports referred to in the Other Matters paragraph below, is sufficient and appropriate to provide a basis for our audit opinion on the internal financial controls system with reference to consolidated Ind AS financial statements.

Annexure A to the Independent Auditors' report - 31 March 2019 (Continued)

Meaning of Internal Financial controls with Reference to Consolidated Ind AS Financial Statements

A company's internal financial controls with reference to consolidated Ind AS financial statements is a process designed to provide reasonable assurance regarding the reliability of financial reporting and the preparation of financial statements for external purposes in accordance with generally accepted accounting principles. A company's internal financial controls with reference to consolidated Ind AS financial statements includes those policies and procedures that (1) pertain to the maintenance of records that, in reasonable detail, accurately and fairly reflect the transactions and dispositions of the assets of the company; (2) provide reasonable assurance that transactions are recorded as necessary to permit preparation of financial statements in accordance with generally accepted accounting principles, and that receipts and expenditures of the company are being made only in accordance with authorisations of management and directors of the company; and (3) provide reasonable assurance regarding prevention or timely detection of unauthorised acquisition, use, or disposition of the company's assets that could have a material effect on the financial statements.

Inherent Limitations of Internal Financial Controls with Reference to Consolidated Ind AS Financial Statements

Because of the inherent limitations of internal financial controls with reference to consolidated Ind AS financial statements, including the possibility of collusion or improper management override of controls, material misstatements due to error or fraud may occur and not be detected. Also, projections of any evaluation of the internal financial controls with reference to consolidated Ind AS financial statements to future periods are subject to the risk that the internal financial controls with reference to consolidated Ind AS financial statements to future periods are subject to the risk that the internal financial controls with reference to consolidated Ind AS financial statements may become inadequate because of changes in conditions, or that the degree of compliance with the policies or procedures may deteriorate.

Other Matters

Our aforesaid report under Section 143(3)(i) of the Act on the adequacy and operating effectiveness of the internal financial controls with reference to consolidated Ind AS financial statements in so far as it relates to nine subsidiaries, one associate and one joint venture, which are companies incorporated in India, is based on the corresponding reports of the auditors of such companies incorporated in India.

For **B S R & Co. LLP** Chartered Accountants Firm's Registration No: 101248W/W-100022 For **Khimji Kunverji & Co.** Chartered Accountants Firm's Registration No: 105146W

Vijay Mathur Partner Membership No: 046476

Mumbai 24 April 2019 **Ketan Vikamsey** Partner Membership No: 044000

> Mumbai 24 April 2019

Consolidated Balance Sheet as at March 31, 2019

Particulars	Note		As at		As at
	No.	м	arch 31, 2019		March 31, 2018
ASSETS					
Non-Current Assets					
Property, Plant and Equipment	2	38,604.14			35,637.5
Capital Work-in-Progress	2	1,118.29			1,510.3
Goodwill	2	2,847.10			1,036.3
Other Intangible Assets	2	4,684.60			3,041.4
Intangible Assets under development	2	3.80			0.9
			47,257.93		41,226.5
Investments Accounted using Equity Method	3		18.68		10.8
Financial Assets:					
Investments	4	1,386.16			1,486.9
Loans	5	1,123.32			127.0
Other Financial Assets	6	40.08	2,549.56		19.7
Income Tax Assets (Net)			127.57		140.3
Deferred Tax Assets (Net)	7		12.06		9.4
Other Non-Current Assets	8		2,814.70		2,668.4
Total Non-Current Assets				52,780.50	45,689.2
Current Assets					
Inventories	9		3,585.11		3,267.5
Financial Assets:					
Investments	10	1,516.49			3,949.1
Trade Receivables	11	2.531.43			2,220.6
Cash and Cash Equivalents	12	437.24			77.1
Bank Balances other than Cash and Cash Equivalents	13	269.93			141.8
Loans	5	183.71			111.0
Other Financial Assets	6	911.54	5.850.34		581.1
Current Tax Assets (Net)		711.04	37.50		33.1
Other Current Assets	14		1,188.71		1.036.2
Assets/Disposal Group held for sale	59		1,093.50		43.4
Total Current Assets	57		1,073.30	11,755.16	11,461.3
TOTAL ASSETS				64,535.66	57.150.5
EQUITY AND LIABILITIES				04,000.00	37,130.3
EQUITY					
	15 (a)		274.64		274.6
Equity Share Capital					
Other Equity	15 (b)		28,113.66		26,106.5
Non-Controlling Interest			12.15	00 (00 (5	16.0
				28,400.45	26,397.1
Share Application Money Pending Allotment				0.65	
LIABILITIES					
Non-Current Liabilities					
Financial Liabilities:					
Borrowings	16	19,551.16	10 554 44		15,863.4
Other Financial Liabilities	17	-	19,551.16		28.2
Provisions	18		166.10		156.8
Deferred Tax Liabilities (Net)	19		3,553.89		3,182.7
Other Non-Current Liabilities	20		6.35		6.5
Total Non-Current Liabilities				23,277.50	19,237.9
Current Liabilities					
Financial Liabilities:					
Borrowings	21	2,724.32			2,763.4
Trade Payables					
Total Outstanding Dues of Micro Enterprises and Small Enterprises	62	20.82			9.7
Total Outstanding Dues of Creditors other than Micro Enterprises and Small Enterprises	22	2,824.73			2,375.1
Other Financial Liabilities	17	2,524.68	8,094.55		2,678.0
Other Current Liabilities	23		3,365.96		2,749.3
Provisions	18		451.06		496.0
Current Tax Liabilities (Net)			456.49		443.6
Liabilities included in Disposal Group held for sale	59		489.00		
Total Current Liabilities				12,857.06	11.515.4
				64,535.66	57,150.5
IUIAL EQUITY AND LIABILITIES				3.,000.00	0,,.00.0
TOTAL EQUITY AND LIABILITIES Significant Accounting Policies	1				

In terms of our report attached.

For BSR&Co.LLP

Chartered Accountants Firm Registration No: 101248W/W-100022

VIJAY MATHUR

Partner Membership No: 46476

Mumbai: April 24, 2019

UltraTech Cement Limited 190 | Annual Report 2018-19

For Khimji Kunverji & Co. Chartered Accountants Firm Registration No: 105146W

KETAN VIKAMSEY Partner

Membership No: 44000

For and on behalf of the Board of Directors

K.K. MAHESHWARI Managing Director DIN: 00017572

S.B. MATHUR Director DIN: 00013239

ATUL DAGA Whole-time Director and CFO DIN: 06416619

S.K. CHATTERJEE Company Secretary

Consolidated Statement of Profit and Loss for the year ended March 31, 2019

			₹ in Crores
Particulars	Note No.	Year ended March 31, 2019	Year ended March 31, 2018
Continuing Operations			
Revenue from Operations (Refer Note 61 and 65)	24	37,379.20	31,872.45
Other Income	25	438.07	588.57
TOTAL INCOME (I)		37,817.27	32,461.02
EXPENSES Cost of Materials Consumed	24	F (00.01	(510.05
Purchases of Stock-in-Trade	26 27	5,409.01 1,238.54	<u>4,519.95</u> 880.03
Changes in Inventories of Finished Goods, Stock-in-Trade and Work-in-Progress	27	(120.45)	(111.20)
Employee Benefits Expense	20	2,058.79	1,810.24
Finance Costs	30	1,548.57	1,237.60
Depreciation and Amortisation Expense	31	2.139.80	1,847.93
Power and Fuel		8,427.90	6,334.07
Freight and Forwarding Expense	32	8,846.74	7,309.99
Excise duty (Refer Note 65)		-	893.83
Other Expenses	33	4,754.69	4,128.70
		34,303.59	28,851.14
Less: Captive Consumption of Cement		(24.15)	(38.32)
TOTAL EXPENSES (II) Profit from Continuing Operations before Exceptional Items and Tax Expense (I) – (II)		<u>34,279.44</u> 3,537.83	28,812.82 3,648.20
Exceptional ltems		3,037.03	3,040.20
Stamp Duty on Acquisition of Assets (Refer Note 42)			(226.28)
Impairment of Assets		-	(74.86)
Impairment on loss of control in subsidiary (Refer Note 36)		-	(45.46)
Profit from Continuing Operations before Tax Expense and Share in Profit/(Loss) of Associate and Joint Venture		3,537.83	3,301.60
Share in Profit/(Loss) of Associate and Joint Venture (net of Tax expense)		0.54	(0.13)
Profit from Continuing Operations before Tax Expense		3,538.37	3,301.47
Tax Expense of continuing operations:			
Current Tax		738.85	718.53
Excess Tax Provision reversed related to prior years Deferred Tax		(3.69) 371.62	(33.97) 392.45
Total Tax Expense		1,106.78	1,077.01
Profit for the Year from continuing operations (III)		2,431.59	2,224.46
Profit/(Loss) attributable to Non-Controlling Interest		(3.13)	2.29
Profit attributable to Owners of the Parent		2,434.72	2,222.17
Discontinued Operations			
Profit before tax from discontinued operations		54.94	-
Tax expense of discontinued operations		15.31	-
Less: Impairment of disposal group classified as held for sale		(39.63)	-
Profit after tax from discontinued operations (IV)		-	-
Profit for the year (V = III + IV)		2,431.59	2,224.46
Profit/(Loss) attributable to Non-Controlling Interest Profit attributable to Owners of the Parent		(3.13) 2,434.72	2.29
Other Comprehensive Income/(Loss)		2,434.72	2,222.17
A. [i] Items that will not be reclassified to Profit or Loss – Re-measurement Gain/(Loss) on Defined Benefit Plan		(13.90)	37.95
(ii) Income Tax Relating to Items that will not be reclassified to Profit or Loss		5.03	(8.45)
B. (i) Items that will be reclassified to Profit or Loss – Cash flow Hedge and Foreign Currency Translation			
Reserve (FCTR)		(7.01)	12.61
(ii) Income Tax Relating to Items that will be reclassified to Profit or Loss		3.85	3.57
Other Comprehensive Income/(Loss) for the Year (VI)		(12.03)	45.68
Other Comprehensive Income attributable to Non-Controlling Interest		(0.74) (11.29)	-
Other Comprehensive Income/(Loss) attributable to Owners of the Parent Total Comprehensive Income for the Year (V + VI)		2,419.56	<u>45.68</u> 2,270.14
Total Comprehensive income attributable to Non-Controlling Interest		(3.87)	2,270.14
Total Comprehensive income attributable to Owners of the Parent		2,423.43	2,267.85
Earnings Per Equity Share (Face Value ₹ 10 each) - Continuing Operations	47	21120110	2,207.00
Basic (in ₹)		88.72	80.94
Diluted (in ₹)		88.69	80.92
Earnings Per Equity Share (Face Value ₹ 10 each) – Discontinued Operations			
Basic (in ₹)		-	-
Diluted (in ₹)	/ 5	-	-
Earnings Per Equity Share (Face Value ₹ 10 each) – Continuing & Discontinued Operations Basic (in ₹)	47	88.72	80.94
Diluted (in ₹)		88.69	80.94
Significant Accounting Policies	1	00.07	00.72
The accompanying notes form an integral part of the Consolidated Financial Statements.			

In terms of our report attached.

For BSR&Co.LLP

Chartered Accountants Firm Registration No: 101248W/W-100022

VIJAY MATHUR

Partner Membership No: 46476

Mumbai: April 24, 2019

For **Khimji Kunverji & Co.** Chartered Accountants Firm Registration No: 105146W

KETAN VIKAMSEY

Partner Membership No: 44000 For and on behalf of the Board of Directors

K.K. MAHESHWARI Managing Director DIN: 00017572 S.B. MATHUR Director DIN: 00013239

ATUL DAGA Whole-time Director and CFO DIN: 06416619

S.K. CHATTERJEE Company Secretary

Consolidated Statement of Changes in Equity for the year ended March 31, 2019

₹ in Crores

A. Equity Share Capital

For the year ended March 31, 2019

Balance as at April 01, 2018	Changes in Equity Share Capital during the year	Balance as at March 31, 2019
274.61	0.03	274.64
For the year ended March 31, 2018		
Balance as at April 01, 2017	Changes in Equity Share Capital during the year	Balance as at March 31, 2018
274.51	0.10	274.61

B. Other Equity

For the year ended March 31, 2019

				Attr	butable to Ow	ners of the	Company				Attributable	Total
			Res	erves & Su	rplus			Cash Flow	Exchange	Total Other	to Non-	Other Equity
Particulars	Capital S Reserve P		Debenture Redemption Reserve	General Reserve	Share Option Outstanding Reserve #	Treasury Shares 🕬	Retained Earnings	Hedge Reserve	differences on translating the financial statements of foreign operations	Equity Attributable to Owners of the Company	Controlling Interest	
Balance as at April 01, 2018	170.72	69.67	324.17	20,024.73	17.29	-	5,338.86	78.74	82.37	26,106.55	16.02	26,122.57
Profit for the year	-	-	-	-	-	-	2,434.72	-	-	2,434.72	(3.13)	2,431.59
Other Comprehensive Income/(Loss) for the year												
Re-measurement gain/(loss) on defined benefit plan	-	-	-	-	-	-	(8.87) *	-	-	(8.87)	-	(8.87)
Effective portion of gains/(loss) on hedging instruments and FCTR	-	-	-	-	-	-	-	(46.53) [@]	44.11	(2.42)	(0.74)	(3.16)
Transaction cost on cancellation of shares in UNCL	-	-	-	-	-	-	(1.50)	-	-	(1.50)	-	(1.50)
Total Comprehensive Income/(Loss) for the year	-	-	-	-	-	-	2,424.35	(46.53)	44.11	2,421.93	(3.87)	2,418.06
Purchase of Treasury Shares	-	-	-	-	-	(81.21)	-	-	-	(81.21)	-	(81.21)
Contribution by and Distribution to Owners												
Dividends (includes Dividend Distribution Tax)	-	-	-	-	-	-	(347.63) ##	-	-	(347.63)	-	(347.63)
Transfer to Retained Earnings	-	-	(100.00)	-	-	-	100.00	-	-	-	-	-
Transfer from Retained Earnings	-	-	142.08	1,800.00	-	-	(1,942.08)	-	-	-	-	-
Employees Stock Options Exercised	-	8.30	-	-	(3.77)	-	-	-	-	4.53	-	4.53
Employees Stock Options Granted	-	-	-	-	9.48	-	-	-	-	9.48	-	9.48
Total Contribution by and Distribution to Owners	-	8.30	42.08	1,800.00	5.71	-	(2,189.71)	-	-	(333.62)	-	(333.62)
Balance as at March 31, 2019	170.72	77.97	366.25	21,824.73	23.00	(81.21)	5,573.50	32.21	126.48	28,113.66	12.15	28,125.81

[#] Net of Deferred Employees Compensation Expenses ₹ 38.02 Crores.

The Company has formed an Employee Welfare Trust for purchasing Company's share to be allotted to eligible employees under Employees Stock Option Scheme, 2018 (ESOS 2018). As per Ind AS 32 - Financial Instruments: Presentation, reacquired equity shares of the Company are called Treasury shares and deducted from equity.

* Net of Tax amounting to ₹ 5.03 Crores.

^a Net of Deferred Tax amounting to ₹ 3.85 Crores.

Dividend of ₹ 10.50/- per share and including Dividend Distribution Tax of ₹ 59.27 Crores.

Consolidated Statement of Changes in Equity for the year ended March 31, 2019 (Continued)

₹ in Crores

For the year ended March 31, 2018

	Attributable to Owners of the Company											Total
	Reserves & Surplus								Exchange	Total Other	to Non-	Other Equity
Particulars		Securities Premium		General Reserve	Share Option Outstanding Reserve [#]	Treasury Shares	Retained Earnings	Hedge Reserve	differences on translating the financial statements of foreign operations	Equity Attributable to Owners of the Company	Controlling Interest	
Balance as at April 01, 2017	142.46	42.55	241.25	18,424.73	20.94	-	5,100.52	65.12	79.81	24,117.38	9.71	24,127.09
Profit for the year	-	-	-	-	-	-	2,222.17	-	-	2,222.17	2.29	2,224.46
Other Comprehensive Income/(Loss) for the year												
Re-measurement gain/(loss) on defined benefit plan	-	-	-	-	-	-	29.50 *	-	-	29.50	-	29.50
Effective portion of gains/(loss) on hedging instruments and FCTR	-	-	-	-	-	-	-	13.62 @	2.56	16.18	-	16.18
Total Comprehensive Income/(Loss) for the year	-	-	-	-	-	-	2,251.67	13.62	2.56	2,267.85	2.29	2,270.14
On Account of Business Combination (Refer note 42)	28.26 **	-	-	-	-	-	-	-	-	-	-	28.26
Contribution by and Distribution to Owners												
Dividends (includes Dividend Distribution Tax)	-	-	-	-	-	-	(330.41) ##	-	-	(330.41)	(3.36)	(333.77)
Transfer to Retained Earnings	-	-	(62.50)	-	-	-	62.50	-	-	-	-	-
Transfer from Retained Earnings	-	-	145.42	1,600.00	-	-	(1,745.42)	-	-	-	-	-
Employees Stock Options Exercised	-	27.12	-	-	(11.50)	-	-	-	-	15.62	-	15.62
Employees Stock Options Granted	-	-	-	-	7.85	-	-	-	-	7.85	-	7.85
Total Contribution by and distribution to owners	-	27.12	82.92	1,600.00	(3.65)	-	(2,013.33)	-	-	(306.94)	(3.36)	(310.30)
Loss of Control in Subsidiary	-	-	-	-	-	-	-	-	-	-	7.38	7.38
Balance as at March 31, 2018	170.72	69.67	324.17	20,024.73	17.29	-	5,338.86	78.74	82.37	26,106.55	16.02	26,122.57

[#] Net of Deferred Employees Compensation Expenses ₹ 7.05 Crores.

* Net of Tax amounting to ₹ 8.45 Crores.

[®] Net of Deferred Tax amounting to ₹ (3.57) Crores.

** Net of Deferred Tax amounting to ₹ 11.53 Crores.

Dividend of ₹ 10/- per share and including Dividend Distribution Tax of ₹ 55.89 Crores.

Significant Accounting Policies Note 1

The accompanying notes form an integral part of the Consolidated Financial Statements.

In terms of our report attached.

For **B S R & Co. LLP** Chartered Accountants Firm Registration No: 101248W/W-100022

VIJAY MATHUR Partner Membership No: 46476

Mumbai: April 24, 2019

For **Khimji Kunverji & Co.** Chartered Accountants Firm Registration No: 105146W

KETAN VIKAMSEY Partner Membership No: 44000 For and on behalf of the Board of Directors

K.K. MAHESHWARI Managing Director DIN: 00017572 S.B. MATHUR Director DIN: 00013239

ATUL DAGA Whole-time Director and CFO DIN: 06416619

S.K. CHATTERJEE Company Secretary

Consolidated Cash Flow Statement for the year ended March 31, 2019

			₹ in Crores
Pa	rticulars	As at	As at
•	Cook Flow from One ration Activities	March 31, 2019	March 31, 2018
Α.	Cash Flow from Operating Activities: Profit Before tax	3,538.37	3,301.47
	Adjustments for:	3,030.37	3,301.47
	Depreciation and Amortisation	2,139.80	1,847.93
	Gain on Fair Valuation of Investments	(120.36)	(263.57)
	Gain on Fair Valuation of NAT Deferment Loan	(120.38)	(283.37)
	Gain on Fair Value movement in Derivative Instruments	(30.07)	(3.00)
		32.19	(3.07)
	Unrealised Exchange Loss	(0.54)	0.13
	Share in (Profit)/Loss on equity accounted investment	(0.54)	45.46
	Impairment on deconsolidation of subsidiary	-	
	Impairment in Assets	-	74.86
	Compensation Expenses under Employees Stock Options Scheme	9.60	7.85
	Allowances for credit losses on Advances/debts (net)	12.10	22.93
	Bad Debts Written-off	0.66	0.06
	Excess Provision written back (net)	(50.91)	(136.88)
	Provision for Mines Restoration - (Release)/Charge	(6.69)	30.53
	Interest and Dividend Income	(94.48)	(66.11)
	Finance Costs	1,548.57	1,237.60
	(Profit)/Loss on Sale/Retirement of Property, Plant and Equipment (net)	(3.33)	5.44
	Profit on Sale of Current and Non-Current Investments (net)	(122.08)	(114.81)
	Operating Profit before Working Capital Changes	6,807.34	5,985.96
	Movements in working capital:		
	Increase in Trade payables and other Liabilities	1,053.66	346.15
	Increase/(Decrease) in Provisions	(63.39)	164.50
	(Increase) in Trade receivables	(313.39)	(454.00)
	(Increase) in Inventories	(241.61)	(622.62)
	(Increase) in Financial and Other Assets	(1,372.70)	(689.38)
	Cash generated from Operations	5,869.92	4,730.61
	Taxes paid (net of refund)	(710.05)	(842.89)
	Net Cash generated from Operating Activities (A)	5,159.87	3,887.72
В.	Cash Flow from Investing Activities:		
	Purchase of Property, Plant and Equipment	(1,660.67)	(2,096.50)
	Sale of Property, Plant and Equipment	156.76	219.90
	Expenditure for Cost of transfer of Assets	(52.32)	(6.16)
	Sale of Liquid Investment (net)	122.08	13.80
	Purchase of Investments	(1,700.00)	(3,960.23)
	Sale of Investments	4,356.35	5,574.22
	Investment in Non-Current Bank deposits	(1.36)	(2.33)
	Investment in Joint Venture and Associates	(7.95)	(0.83)
	Investment in Preference Shares	(20.00)	-
	Redemption of Preference Shares	20.00	-
	Redemption/(Investment) in Other Bank deposits	(108.74)	2,052.75
	Interest Received	102.10	66.95
	Net Cash generated from Investing Activities (B)	1,206.25	1,861.57
		,,,,,,,,,,,,,,,,,,,,,,,,,,,,,,,,,,,,,,,	.,,

Consolidated Cash Flow Statement for the year ended March 31, 2019 (Continued)

		₹ in Crores
Darticulars	As at	As at
Particulars	March 31, 2019	March 31, 2018
C. Cash Flow from Financing Activities:		
Proceeds from Issue of Share Capital on exercise of ESOS	5.21	15.72
Transaction Cost on cancellation of equity shares of Subsidiary	(1.50)	-
Purchase of Treasury Shares	(81.21)	-
Repayment of Non-Current Borrowings	(13,869.21)	(6,354.71)
Proceeds from Non-Current Borrowings	9,801.03	15,775.12
Repayment of Short-Term Borrowings (net)	(69.53)	(2,940.74)
Repayment of Borrowings transferred from JAL and JCCL, pursuant to	-	(10,686.55)
Scheme of Arragement		
Interest Paid	(1,483.66)	(1,209.85)
Dividend Paid Including Dividend Distribution Tax	(346.16)	(334.04)
Net Cash used in Financing Activities (C)	(6,045.03)	(5,735.05)
Net Increase in Cash and Cash Equivalents (A + B + C)	321.09	14.24
Cash and Cash Equivalents at the Beginning of the Year	77.19	58.80
Cash and Cash Equivalents transferred from UNCL	38.52	-
Effect of Exchange rate fluctuation on Cash and Cash Equivalents	0.45	4.15
Cash and Cash Equivalents at the end of the Year (Refer Note 12)	437.24	77.19

Notes:

- 1. Cash flow statement has been prepared under the indirect method as set out in Ind AS 7 specified under Section 133 of the Act.
- 2. Purchase of Property, Plant and Equipment includes movements of capital work-in-progress (including capital advances) during the year.
- 3. The Scheme of arrangement between JAL, JCCL and the Company does not involve any cash outflow and the consideration has been discharged through issue of debentures and preference shares. (Refer Note 42)
- 4. Repayment of Borrowings includes amount paid to financial creditors as per the resolution plan. (Refer Note 41)
- 5. Changes in liabilities arising from financing activities

	As at	Cashflows	Non-Casł	As at	
Particulars	March 31, 2018		On account of foreign exchanges rates	Others on account of acquisition (Refer note 41)	March 31, 2019
Non-Current Borrowing (including current maturities of Non-Current Borrowing)	16,716.78	(4,068.18)	124.29	7,321.14	20,094.03
Current Borrowing	2,763.44	(69.53)	(4.72)	35.13	2,724.32
	19,480.22	[4,137.71]	119.57	7,356.27	22,818.35

Significant Accounting Policies Note 1 The accompanying notes form an integral part of the Consolidated Financial Statements

In terms of our report attached.

For **B S R & Co. LLP** Chartered Accountants Firm Registration No: 101248W/W-100022

VIJAY MATHUR Partner Membership No: 46476

Mumbai: April 24, 2019

For **Khimji Kunverji & Co.** Chartered Accountants Firm Registration No: 105146W

KETAN VIKAMSEY Partner Membership No: 44000 For and on behalf of the Board of Directors

K.K. MAHESHWARI Managing Director DIN: 00017572 S.B. MATHUR Director DIN: 00013239

ATUL DAGA Whole-time Director and CFO DIN: 06416619

S.K. CHATTERJEE Company Secretary

Notes to Consolidated Financial Statements

Note 1(A) Company Overview and Significant Accounting Policies:

Company Overview

UltraTech Cement Limited ("the Holding Company") is a Public Limited Company incorporated in India having its registered office at Mumbai, Maharashtra, India. The Holding Company and its subsidiaries are engaged in the manufacture and sale of Cement and Cement related products. The Holding Company, its subsidiaries, associates and joint venture together referred to as "the Company" or "the Group".

Significant Accounting Policies

(a) Statement of Compliance:

These consolidated financial statements (hereinafter referred to as "financial statements") are prepared in accordance with the Indian Accounting Standards ("Ind AS") as per the Companies (Indian Accounting Standards) Rules, 2015 notified under Section 133 of Companies Act, 2013 ("the Act") and amendments thereto, other relevant provisions of the Act and guidelines issued by the Securities and Exchange Board of India ("SEBI"), as applicable.

The financial statements were authorised for issue by the Board of Directors of the Company at their meeting held on April 24, 2019.

(b) Basis of Preparation and Presentation:

Basis of Preparation

The financial statements have been prepared on a historical cost basis, except for the following assets and liabilities:

- (i) Derivative Financial Instruments measured at fair value
- (ii) Certain financial assets and liabilities measured at fair value (refer accounting policy regarding financial instruments)
- (iii) Assets held for disposal measured at the lower of its carrying amount and fair value less costs to sell
- (iv) Employee's Defined Benefit Plan as per actuarial valuation.
- (v) Assets and liabilities acquired under Business Combination measured at fair value; and
- (vi) Employee share based payments measured at fair value.

Fair value is the price that would be received to sell an asset or paid to transfer a liability in an orderly transaction between market participants at the measurement date under current market conditions, regardless of whether that price is directly observable or estimated using another valuation technique. In determining the fair value of an asset or a liability, the Company takes into account the characteristics of the asset or liability if market participants would take those characteristics into account when pricing the asset or liability at the measurement date.

Functional and Presentation Currency

- (i) The financial statements are presented in Indian Rupees, which is the functional currency of the Company and the currency of the primary economic environment in which the Company operates.
- (ii) Figures less than ₹ 50,000 have been shown at actual, wherever statutorily required to be disclosed, all other figures have been rounded off to the nearest ₹ in lakhs, unless otherwise stated.

Classification of Assets and Liabilities into Current/Non-Current

The Company has ascertained its operating cycle as twelve months for the purpose of Current / Non-Current classification of its Assets and Liabilities.

For the purpose of Balance Sheet, an asset is classified as current if:

- (i) It is expected to be realised, or is intended to be sold or consumed, in the normal operating cycle; or
- (ii) It is held primarily for the purpose of trading; or
- (iii) It is expected to realise the asset within twelve months after the reporting period; or
- (iv) The asset is a cash or cash equivalent unless it is restricted from being exchanged or used to settle a liability for at least twelve months after the reporting period.

All other assets are classified as non-current.

Similarly, a liability is classified as current if:

- (i) It is expected to be settled in the normal operating cycle; or
- (ii) It is held primarily for the purpose of trading; or
- (iii) It is due to be settled within twelve months after the reporting period; or
- (iv) The Company does not have an unconditional right to defer the settlement of the liability for at least twelve months after the reporting period. Terms of a liability that could result in its settlement by the issue of equity instruments at the option of the counterparty does not affect this classification.

All other liabilities are classified as non-current.

(c) Property, Plant and Equipment (PPE):

The initial cost of PPE comprises its purchase price, including import duties and non-refundable purchase taxes, and any directly attributable costs of bringing an asset to working condition and location for its intended use, including relevant borrowing costs and any expected costs of decommissioning.

Subsequent costs are included in the assets's carrying amount or recognized as a separate asset, as appropriate, only when it is probable that future economic benefits associated with the item will flow to the Company and the cost of the item can be measured reliably. All other repairs and maintenance cost are charged to the Statement of Profit and Loss during the period in which they were incurred.

If significant parts of an item of PPE have different useful lives, then they are accounted for as separate items (major components) of PPE.

Material items such as spare parts, stand-by equipment and service equipment are classified as PPE when they meet the definition of PPE as specified in Ind AS 16 – Property, Plant and Equipment.

Any gain or loss on disposal of an item of property, plant and equipment is recognised in the Statement of Profit and Loss.

(d) Expenditure during construction period:

Expenditure/Income during construction period (including financing cost related to borrowed funds for construction or acquisition of qualifying PPE) is included under Capital Work-in-Progress and the same is allocated to the respective PPE on the completion of their construction. Advances given towards acquisition or construction of PPE outstanding at each reporting date are disclosed as Capital Advances under "Other non-current Assets".

(e) Depreciation:

Depreciation is the systematic allocation of the depreciable amount of PPE over its useful life and is provided on a straight-line basis over the useful lives as prescribed in Schedule II to the Act or as per technical assessment. Freehold Land with indefinite life is not depreciated.

Depreciable amount for PPE is the cost of PPE less its estimated residual value. The useful life of PPE is the period over which PPE is expected to be available for use by the Company, or the number of production or similar units expected to be obtained from the asset by the Company.

In case of certain classes of PPE, the Company uses different useful lives than those prescribed in Schedule II to the Act. The useful lives have been assessed based on technical advice, taking into account the nature of the PPE and the estimated usage of the asset on the basis of management's best estimation of obtaining economic benefits from those classes of assets.

Such classes of assets and their estimated useful lives are as under:

No	Nature	Estimated Useful life
1	Buildings	3-60 Years
2	Leasehold land	Over the lease agreement
3	Plant & machinery	8-30 Years
4	Office Equipment	4-7 Years
5	Furniture and Fixtures	7-12 Years
6	Mobile Phones	3 Years
7	Company Vehicles (other than those provided to the employees)	5-12 Years
8	Motor Cars given to the employees as per the Company's Scheme	4-5 Years
9	Servers and Networks	3 Years
10	Stores and Spares in the nature of PPE	10-30 Years
11	Assets individually costing less than or equal to ₹ 10,000	Fully Depreciated in the year of
		purchase

Depreciation on additions is provided on a pro-rata basis from the month of installation or acquisition and in case of Projects from the date of commencement of commercial production. Depreciation on deductions/disposals is provided on a pro-rata basis up to the month preceding the month of deduction/disposal.

(f) Intangible Assets and Amortisation:

• Internally generated Intangible Assets:

Expenditure pertaining to research is expensed out as and when incurred. Expenditure incurred on development is capitalised if such expenditure leads to creation of an asset, otherwise such expenditure is charged to the Statement of Profit and Loss.

• Intangible Assets acquired separately:

Intangible assets with finite useful lives that are acquired separately are carried at cost less accumulated amortisation and accumulated impairment, if any. The Company determines the amortisation period as the period over which the future economic benefits will flow to the Company after taking into account all relevant facts and circumstances. The estimated useful life and amortisation method are reviewed periodically, with the effect of any changes in estimate being accounted for on a prospective basis.

• Class of intangible assets and their estimated useful lives / basis of amortisation are as under:

No	Nature	Estimated Useful life / Basis of amortisation
1	Jetty Rights	Over the period of the relevant agreement such that the cumulative amortisation is not less than the cumulative rebate availed by the Company.
2	Mining Rights	Over the period of the respective mining agreement
3	Mining Reserve	On the basis of mineral material extraction (proportion of mineral material extracted per annum to total mining reserve)
4	Software	3 Years

(g) Non-current assets (or disposal groups) classified as held for sale:

To classify any asset or disposal groups (comprising assets and liabilities) as "Asset / Disposal groups held for sale" they must be available for immediate sale and its sale must be highly probable. Such assets or group of assets / liabilities are presented separately in the Balance Sheet, in the line "Assets / Disposal groups held for sale" and "Liabilities included in disposal group held for sale" respectively. Once classified as held for sale, intangible assets and PPE are no longer amortised or depreciated.

Such assets or disposal groups held for sale are stated at the lower of carrying amount and fair value less costs to sell.

(h) Impairment of Non-Financial Assets:

At the end of each reporting period, the Company reviews the carrying amounts of non-financial assets to determine whether there is any indication that those assets have suffered an impairment loss. If any such indication exists, the recoverable amount of the asset is estimated in order to determine the extent of the impairment loss (if any). When it is not possible to estimate the recoverable amount of an individual asset, the Company estimates the recoverable amount of the cash-generating unit to which the asset belongs. When a reasonable and consistent basis of allocation can be identified, corporate assets are also allocated to individual cash-generating units, or otherwise they are allocated to the smallest group of cash-generating units for which a reasonable and consistent allocation basis can be identified.

Intangible assets with indefinite useful lives and intangible assets not yet available for use are tested for impairment at least annually, and whenever there is an indication that the asset may be impaired.

Recoverable amount is the higher of fair value less costs of disposal and value in use. In assessing value in use, the estimated future cash flows are discounted to their present value using a pre-tax discount rate that reflects current market assessments of the time value of money and the risks specific to the asset for which the estimates of future cash flows have not been adjusted.

If the recoverable amount of an asset (or cash-generating unit) is estimated to be less than its carrying amount, the carrying amount of the asset (or cash-generating unit) is reduced to its recoverable amount. An impairment loss is recognised immediately in Statement of Profit and Loss.

When an impairment loss subsequently reverses, the carrying amount of the asset (or a cash-generating unit) is increased to the revised estimate of its recoverable amount, but so that the increased carrying amount does not exceed the carrying amount that would have been determined had no impairment loss been recognised for the asset (or cash-generating unit) in prior years. A reversal of an impairment loss is recognised immediately in the Statement of Profit and Loss.

(i) Inventories:

Inventories are valued as follows:

• Raw materials, fuel, stores & spare parts and packing materials:

Valued at lower of cost and net realisable value (NRV). However, these items are considered to be realisable at cost, if the finished products, in which they will be used, are expected to be sold at or above cost. Cost is determined on weighted average basis which includes expenditure incurred for acquiring inventories like purchase price, import duties, taxes (net of tax credit) and other costs incurred in bringing the inventories to their present location and condition.

• Work-in- progress (WIP), finished goods, stock-in-trade and trial run inventories:

Valued at lower of cost and NRV. Cost of Finished goods and WIP includes cost of raw materials, cost of conversion and other costs incurred in bringing the inventories to their present location and condition. Cost of inventories is computed on weighted average basis.

• Waste / Scrap:

Waste / Scrap inventory is valued at NRV.

Net realisable value is the estimated selling price in the ordinary course of business, less the estimated costs of completion and the estimated costs necessary to make the sale.

(j) Employee Share based payments:

Equity-settled share-based payments to employees are measured at the fair value of the employee stock options at the grant date.

The fair value determined at the grant date of the equity-settled share-based payments is amortised over the vesting period, based on the Company's estimate of equity instruments that will eventually vest, with a corresponding increase in equity.

At the end of each reporting period, the Company revises its estimate of the number of equity instruments expected to vest. The impact of the revision of the original estimates, if any, is recognised in the Statement of Profit and Loss such that the cumulative expense reflects the revised estimate, with a corresponding adjustment to the equity-settled employee benefits reserve.

For Stock Appreciation Rights ("SARs") which are cash-settled share-based payments, the fair value of liability is recognised for the services acquired over the period that the employees unconditionally become entitled to the payment. At the end of each reporting period until the liability is settled, and at the date of settlement, the liability is re-measured based on fair value of the SAR's and any changes in fair value of the liability are recognised in the Statement of Profit and Loss.

(k) Borrowing Costs:

General and specific borrowing costs that are attributable to the acquisition, construction or production of a qualifying asset are capitalised as part of the cost of such asset till such time the asset is ready for its intended use and borrowing costs are being incurred. A qualifying asset is an asset that necessarily takes a substantial period of time to get ready for its intended use. All other borrowing costs are recognised as an expense in the period in which they are incurred.

Borrowing cost includes interest expense, amortization of discounts, hedge related cost incurred in connection with foreign currency borrowings, ancillary costs incurred in connection with borrowing of funds and exchange difference arising from foreign currency borrowings to the extent they are regarded as an adjustment to the Interest cost.

(l) Government Grants:

Government grants, related to assets, are recognised in the Statement of Profit and Loss on a systematic basis over the periods in which the Company recognises the related costs for which the grants are intended to compensate.

Government grants related to income under State Investment Promotion Scheme linked with VAT / GST payment, are recognised in the Statement of Profit and Loss in the period in which they become receivable.

Government grants are not recognised until there is reasonable assurance that the Company will comply with the conditions attached to them and that the grants will be received.

The benefit of a government loan at a below-market rate of interest is treated as a government grant, measured as the difference between proceeds received and the fair value of the loan based on prevailing market interest rates and is being recognised in the Statement of Profit and Loss.

(m) Provisions, Contingent Liabilities and Contingent Assets:

Provisions are recognised when the Company has a present obligation (legal or constructive) as a result of a past event and it is probable that an outflow of resources, that can be reliably estimated, will be required to settle such an obligation.

If the effect of the time value of money is material, provisions are determined by discounting the expected future cash flows to net present value using an appropriate pre-tax discount rate that reflects current market assessments of the time value of money and, where appropriate, the risks specific to the liability. Unwinding of the discount is recognised in the Statement of Profit and Loss as a finance cost. Provisions are reviewed at each reporting date and are adjusted to reflect the current best estimate.

A present obligation that arises from past events where it is either not probable that an outflow of resources will be required to settle or a reliable estimate of the amount cannot be made, is disclosed as a contingent liability. Contingent liabilities are also disclosed when there is a possible obligation arising from past events, the existence of which will be confirmed only by the occurrence or non-occurrence of one or more uncertain future events not wholly within the control of the Company.

Claims against the Company where the possibility of any outflow of resources in settlement is remote, are not disclosed as contingent liabilities.

Contingent assets are not recognised or disclosed in financial statements since this may result in the recognition of income that may never be realised. However, when the realisation of income is virtually certain, then the related asset is not a contingent asset and is recognised.

(n) Mines Restoration Provision:

An obligation for restoration, rehabilitation and environmental costs arises when environmental disturbance is caused by the development or ongoing extraction from mines. Costs arising from restoration at closure of the mines and other site preparation work are provided for based on their discounted net present value, with a corresponding amount being capitalised at the start of each project. The amount provided for is recognised, as soon as the obligation to incur such costs arises. These costs are charged to the Statement of Profit and Loss over the life of the operation through the depreciation of the asset and the unwinding of the discount on the provision. The cost are reviewed periodically and are adjusted to reflect known developments which may have an impact on the cost or life of operations. The cost of the related asset is adjusted for changes in the provision due to factors such as updated cost estimates, new disturbance and revisions to discount rates. The adjusted cost of the asset is depreciated prospectively over the lives of the assets to which they relate. The unwinding of the discount is shown as a finance cost in the Statement of Profit and Loss.

(o) Revenue Recognition:

- (i) Revenue from Contracts with Customers
 - Revenue is recognized on the basis of approved contracts regarding the transfer of goods or services to a customer for an amount that reflects the consideration to which the entity expects to be entitled in exchange for those goods or services.
 - Revenue is measured at the fair value of consideration received or receivable taking into account the amount of discounts, incentives, volume rebates, outgoing taxes on sales. Any amounts receivable from the customer are recognised as revenue after the control over the goods sold are transferred to the customer which is generally on dispatch/delivery of goods.
 - Variable consideration This includes incentives, volume rebates, discounts etc. It is estimated at contract inception considering the terms of various schemes with customers and constrained until it is highly probable that a significant revenue reversal in the amount of cumulative revenue recognised

will not occur when the associated uncertainty with the variable consideration is subsequently resolved. It is reassessed at end of each reporting period.

- Significant financing component Generally, the Company receives short-term advances from its customers. Using the practical expedient in Ind AS 115, the Company does not adjust the promised amount of consideration for the effects of a significant financing component if it expects, at contract inception, that the period between the transfer of the promised good or service to the customer and when the customer pays for that good or service will be one year or less.
- (ii) Dividend income is accounted for when the right to receive the income is established.
- (iii) Interest income is recognised using the Effective Interest Method.

(p) Lease:

Leases are classified as finance leases whenever the terms of the lease transfer substantially all the risks and rewards of ownership to the lessee. All other leases are classified as Operating Leases.

Operating Lease: Lease rentals are charged or recognised in the Statement of Profit and Loss on a straight-line basis over the lease term, except where the payment are structured to increase in line with expected general inflation to compensate for the expected inflationary cost increase.

Finance Lease: Assets held under finance leases are recognised as assets of the Company at their fair value at the inception of the lease or, if lower, at the present value of the minimum lease payments. The corresponding liability to the lessor is included in the Balance Sheet as a finance lease obligation. Lease payments are apportioned between finance charges and reduction of the lease obligation so as to achieve a constant rate of interest on the remaining balance of the liability. Finance charges are charged to the Statement of Profit and Loss, unless they are directly attributable to qualifying assets, in which case they are capitalised in accordance with the Company's policy on borrowing costs.

(q) Employee benefits:

Gratuity

The gratuity, a defined benefit plan, payable to the employees is based on the Employees' service and last drawn salary at the time of the leaving of the services of the Company and is in accordance with the Rules of the Company for payment of Gratuity. Liability with regards to gratuity plan is determined using the projected unit credit method, with actuarial valuations being carried out by a qualified independent actuary at the end of each annual reporting period. Re-measurement, comprising actuarial gains and losses, the effect of the changes to the asset ceiling (if applicable) and the return on plan assets (excluding net interest), is reflected immediately in the Balance Sheet with a charge or credit recognised in Other Comprehensive Income (OCI) in the period in which they occur. Re-measurement recognised in OCI is reflected immediately in retained earnings and will not be reclassified to Statement of Profit and Loss. Past service cost is recognised in the Statement of Profit and Loss in the period of a plan amendment. Interest is calculated by applying the discount rate at the beginning of the period to the net defined benefit liability or asset and is recognised in the Statement of Profit and Loss. Defined benefit costs are categorised as follows:

- service cost (including current service cost, past service cost, as well as gains and losses on curtailments and settlements);
- net interest expense or income; and
- re-measurement

The present value of the defined benefit plan liability is calculated using a discount rate which is determined by reference to market yields at the end of the reporting period on government bonds.

The defined benefit obligation recognised in the Balance Sheet represents the actual deficit or surplus in the Company's defined benefit plans. Any surplus resulting from this calculation is limited to the present value of any economic benefits available in the form of refunds from the plans or reductions in future contributions to the plans.

Superannuation

Certain employees of the Company are eligible for participation in defined contribution plans such as superannuation and national pension fund. Contributions towards these funds are recognized as an expense periodically based on the contribution by the Company, since Company has no further obligation beyond its periodic contribution.

Provident Fund

The eligible employees of the Company are entitled to receive benefits in respect of provident fund, which is a defined benefit plan, for which both the employees and the Company make monthly contributions at a specified percentage of the covered employees' salary. The contributions as specified under the law are made to the approved provident fund which is set up by the Company. The Company is liable for annual contributions and any shortfall in the fund assets based on the government specified minimum rates of return and recognises such contributions and shortfall, if any, as an expense in the year incurred.

Other employee benefits

A liability is recognised for benefits accruing to employees in respect of wages and salaries, annual leave and sick leave in the period the related service is rendered.

Liabilities recognised in respect of short-term employee benefits are measured at the undiscounted amount of the benefits expected to be paid in exchange for the related service.

Liabilities recognised in respect of other long-term employee benefits are measured using the projected unit credit method by a qualified independent actuary at the end of each annual reporting period, at the present value of the estimated future cash outflows expected to be made by the Company in respect of services provided by employees up to the reporting date. Re-measurement gains / losses are recognised in the Statement of Profit and Loss in the period in which they arise.

(r) Income Taxes:

Income Tax expenses comprise current tax and deferred tax charge or credit.

Current Tax is measured on the basis of estimated taxable income for the current accounting period in accordance with the applicable tax rates and the provisions of the Income-tax Act, 1961 and other applicable tax laws.

Deferred tax is recognised, on all temporary differences at the reporting date between the tax base of assets and liabilities and their carrying amounts for financial reporting purposes. Deferred tax assets and liabilities are measured at the tax rates that are expected to be applied to the temporary differences when they reverse, based on the laws that have been enacted or substantively enacted at the reporting date. Tax relating to items recognised directly in equity or OCI is recognised in equity or OCI and not in the Statement of Profit and Loss. MAT Credits are in the form of unused tax credits that are carried forward by the Company for a specified period of time, hence it is grouped with Deferred Tax Asset. MAT is recognised as an asset only when and to the extent there is convincing evidence that the Company will pay normal income tax during the specified period.

Current tax assets and current tax liabilities are offset when there is a legally enforceable right to set off the recognised amounts and there is an intention to settle the asset and the liability on a net basis. Deferred tax assets and deferred tax liabilities are offset when there is a legally enforceable right to set off current tax assets against current tax liabilities; and the deferred tax assets and the deferred tax liabilities relate to income taxes levied by the same taxation authority.

A deferred tax asset is recognised to the extent that it is probable that future taxable profits will be available against which the temporary difference can be utilised. Deferred tax assets are reviewed at each reporting date and are recognised / reduced to the extent that it is probable / no longer probable respectively that the related tax benefit will be realised.

(s) Earnings Per Share:

Basic Earnings Per Share ("EPS") is computed by dividing the net profit / (loss) after tax for the year attributable to the equity shareholders by the weighted average number of equity shares outstanding during the year. The weighted average number of equity shares outstanding during the year is adjusted for treasury shares.

For the purpose of calculating diluted earnings per share, net profit / (loss) after tax for the year attributable to the equity shareholders is divided by the weighted average number of equity shares which could have been issued on the conversion of all dilutive potential equity shares and is adjusted for the treasury shares held by the Company to satisfy the exercise of the share options by the employees.

(t) Foreign Currency transactions:

Transactions in currencies other than the Company's functional currency (i.e. foreign currencies) are recognised at the rates of exchange prevailing at the dates of the transactions. At the end of each reporting period, monetary items denominated in foreign currencies are translated at the rates prevailing at that date. Non-monetary items carried at fair value that are denominated in foreign currencies are translated at the rates prevailing at the date when the fair value was determined. Non-monetary items that are measured in terms of historical cost in a foreign currency are translated using the exchange rate as at the date of initial transactions.

Exchange differences on monetary items are recognised in the Statement of Profit and Loss in the period in which they arise except for:

- exchange differences on foreign currency borrowings relating to assets under construction for future productive use, which are included in the cost of those assets when they are regarded as an adjustment to interest costs on those foreign currency borrowings;
- exchange differences relating to qualifying effective cash flow hedges and qualifying net investment hedges in foreign operations which are recognised in OCI.

(u) Foreign operations:

The assets and liabilities of foreign operations including goodwill and fair value adjustments arising on acquisition are translated into INR, the functional currency of the Company, at the exchange rates at the reporting date. The income and expenses of foreign operations are translated into INR at the exchange rates at the dates of the transactions or an average rate if the average rate approximates the actual rate at the date of the transaction. Exchange differences are recognized in OCI and accumulated in equity (as exchange differences on translating the financial statements of a foreign operation), except to the extent that the exchange differences are allocated to NCI.

When a foreign operation is disposed of in its entirety or partially such that control, significant influence or joint control is lost, the cumulative amount of exchange differences related to that foreign operation recognized in OCI is reclassified to Statement of Profit and Loss as part of the gain or loss on disposal. If the Group disposes of part of its interest in a subsidiary but retains control, then the relevant proportion of the cumulative amount is re-allocated to NCI. When the Group disposes of only a part of its interest in an associate or a joint venture while retaining significant influence or joint control, the relevant proportion of the cumulative amount is reclassified to Statement of Profit and Loss.

(v) Financial Instruments:

Financial assets and financial liabilities are recognised when a Company becomes a party to the contractual provisions of the instruments.

Initial Recognition:

Financial assets and financial liabilities are initially measured at fair value. Transaction costs that are directly attributable to the acquisition or issue of financial assets and financial liabilities (other than financial assets and financial liabilities at fair value through profit or loss and ancillary costs related to borrowings) are added to or deducted from the fair value of the financial assets or financial liabilities, as appropriate, on initial recognition. Transaction costs directly attributable to the acquisition of financial assets or financial liabilities at fair value through profit or loss are charged to the Statement of Profit and Loss over the tenure of the financial assets or financial liabilities.

Classification and Subsequent Measurement: Financial Assets

The Company classifies financial assets as subsequently measured at amortised cost, Fair Value through Other Comprehensive Income ("FVOCI") or Fair Value through Profit or Loss ("FVTPL") on the basis of following:

- the entity's business model for managing the financial assets and
- the contractual cash flow characteristics of the financial asset.

Amortised Cost:

A financial asset shall be classified and measured at amortised cost if both of the following conditions are met:

- the financial asset is held within a business model whose objective is to hold financial assets in order to collect contractual cash flows and
- the contractual terms of the financial asset give rise on specified dates to cash flows that are solely payments of principal and interest on the principal amount outstanding.

In case of financial assets classified and measured at amortised cost, any interest income, foreign exchange gains or losses and impairment are recognised in the Statement of Profit and Loss.

Fair Value through OCI:

A financial asset shall be classified and measured at fair value through OCI if both of the following conditions are met:

- the financial asset is held within a business model whose objective is achieved by both collecting contractual cash flows and selling financial assets and
- the contractual terms of the financial asset give rise on specified dates to cash flows that are solely payments of principal and interest on the principal amount outstanding.

Fair Value through Profit or Loss:

A financial asset shall be classified and measured at fair value through profit or loss unless it is measured at amortised cost or at fair value through OCI.

All recognised financial assets are subsequently measured in their entirety at either amortised cost or fair value, depending on the classification of the financial assets.

For financial assets at FVTPL, net gains or losses, including any interest or dividend income, are recognised in the Statement of Profit and Loss.

Classification and Subsequent Measurement: Financial liabilities

Financial liabilities are classified as either financial liabilities at FVTPL or 'other financial liabilities'.

Financial Liabilities at FVTPL:

Financial liabilities are classified as at FVTPL when the financial liability is held for trading or is a derivative (except for effective hedge) or are designated upon initial recognition as FVTPL.

Gains or Losses, including any interest expense on liabilities held for trading are recognised in the Statement of Profit and Loss.

Other Financial Liabilities:

Other financial liabilities (including borrowings and trade and other payables) are subsequently measured at amortised cost using the effective interest method.

The effective interest rate is the rate that exactly discounts estimated future cash payments (including all fees and points paid or received that form an integral part of the effective interest rate, transaction costs and other premiums or discounts) through the expected life of the financial liability, or (where appropriate) a shorter period, to the amortised cost on initial recognition.

Interest expense (based on the effective interest method), foreign exchange gains and losses, and any gain or loss on derecognition is recognised in the Statement of Profit and Loss.

Impairment of financial assets:

Expected credit losses are recognized for all financial assets subsequent to initial recognition other than financial assets in FVTPL category. For financial assets other than trade receivables, as per Ind AS 109, the Company recognises 12 month expected credit losses for all originated or acquired financial assets if at the reporting date the credit risk of the financial asset has not increased significantly since its initial recognition. The expected credit losses if the credit risk on financial asset increases significantly since its initial recognition.

The Company's trade receivables do not contain significant financing component and as per simplified approach, loss allowances on trade receivables are measured using provision matrix at an amount equal to life time expected losses i.e. expected cash shortfall.

The impairment losses and reversals are recognised in Statement of Profit and Loss.

Derecognition of financial assets and financial liabilities:

The Company derecognises a financial asset when the contractual rights to the cash flows from the asset expire, or when it transfers the financial asset and substantially all the risks and rewards of ownership of the asset to another party. If the Company neither transfers nor retains substantially all the risks and rewards of ownership and continues to control the transferred asset, the Company recognises its retained interest in the asset and an associated liability for amounts it may have to pay. If the Company retains substantially all the risks and rewards of ownership of a transferred financial asset, the Company continues to recognise the financial asset and also recognises an associated liability for amounts it has to pay.

On derecognition of a financial asset, the difference between the asset's carrying amount and the sum of the consideration received and receivable and the cumulative gain or loss that had been recognised in OCI and accumulated in equity is recognised in the Statement of Profit and Loss.

The Company de-recognises financial liabilities when and only when, the Company's obligations are discharged, cancelled or have expired. The difference between the carrying amount of the financial liability de-recognised and the consideration paid and payable is recognised in the Statement of Profit and Loss.

Financial Guarantee Contract Liabilities:

Financial Guarantee Contract Liabilities are disclosed in financial statements in accordance with Ind AS 37 - Provisions, Contingent Liabilities and Contingent Assets.

(w) Cash and cash equivalents:

Cash and cash equivalents in the Balance Sheet comprise cash at bank and in hand and short-term deposits with banks that are readily convertible into cash which are subject to insignificant risk of changes in value and are held for the purpose of meeting short-term cash commitments.

(x) Financial liabilities and equity instruments:

• Classification as debt or equity

Debt and equity instruments issued by the Company are classified as either financial liabilities or as equity in accordance with the substance of the contractual arrangements and the definitions of a financial liability and an equity instrument.

• Equity instruments

An equity instrument is any contract that evidences a residual interest in the assets of an entity after deducting all of its liabilities. Equity instruments issued by a Company are recognised at the proceeds received.

(y) Derivative financial instruments:

The Company enters into derivative financial instruments viz. foreign exchange forward contracts, interest rate swaps and cross currency swaps to manage its exposure to interest rate, foreign exchange rate risks and commodity prices. The Company does not hold derivative financial instruments for speculative purposes.

Derivatives are initially recognised at fair value at the date the derivative contracts are entered into and are subsequently remeasured to their fair value at the end of each reporting period. The resulting gain or loss is recognised in profit or loss immediately excluding derivatives designated as cashflow hedge.

(z) Hedge accounting:

The Company designates certain hedging instruments in respect of foreign currency risk, interest rate risk and commodity price risk as cash flow hedges. At the inception of the hedge relationship, the entity documents the relationship between the hedging instrument and the hedged item, along with its risk management objectives and its strategy for undertaking various hedge transactions. Furthermore, at the inception of the hedge and on an ongoing basis, the Company documents whether the hedging instrument is highly effective in offsetting changes in fair values or cash flows of the hedged item attributable to the hedged risk.

The effective portion of changes in the fair value of the designated portion of derivatives that qualify as cash flow hedges is recognised in OCI and accumulated under equity. The gain or loss relating to the ineffective portion is recognised immediately in profit or loss.

Amounts previously recognised in OCI and accumulated in equity relating to effective portion as described above are reclassified to Statement of Profit or Loss in the periods when the hedged item affects the Statement of Profit or Loss, in the same line as the recognised hedged item. However, when the hedged forecast transaction results in the recognition of a non-financial asset or a non-financial liability, such gains and losses are transferred from equity and included in the initial measurement of the cost of the non-financial asset or non-financial liability.

Hedge accounting is discontinued prospectively when the hedging instrument expires or is sold, terminated, or exercised, or when it no longer qualifies for hedge accounting. Any gain or loss recognised in OCI and accumulated in equity at that time remains in equity and is recognised when the forecast transaction is ultimately recognised in the Statement of Profit and Loss. When a forecast transaction is no longer expected to occur, the gain or loss accumulated in equity is recognised immediately in the Statement of Profit and Loss.

(aa) Segment Reporting: Identification of Segments:

An operating segment is a component of the Company that engages in business activities from which it may earn revenues and incur expenses, whose operating results are regularly reviewed by the company's Chief Operating Decision Maker ("CODM") to make decisions for which discrete financial information is available. Based on the management approach as defined in Ind AS 108, the CODM evaluates the Company's performance and allocates resources based on an analysis of various performance indicators by business segments and geographic segments.

(bb) Goodwill:

Goodwill arising out of Consolidation of financial statements of subsidiaries are tested for impairment at each reporting date.

(cc) Business Combination:

The Company applies the acquisition method in accounting for business combinations. The consideration transferred by the Company to obtain control of a business is calculated as the sum of the fair values of assets transferred, liabilities incurred and the equity interests issued by the Company as at the acquisition date i.e. date on which it obtains control of the acquiree which includes the fair value of any asset or liability arising from a contingent consideration arrangement. Acquisition-related costs are recognised in the statement of profit and loss as incurred, except to the extent related to the issue of debt or equity securities.

Identifiable assets acquired and liabilities assumed in a business combination are measured initially at their fair values on acquisition-date.

Intangible Assets acquired in a Business Combination and recognised separately from Goodwill are initially recognised at their fair value at the acquisition date (which is regarded as their cost).

Subsequent to initial recognition, intangible assets acquired in a Business Combination are reported at cost less accumulated amortisation and accumulated impairment losses, on the same basis as intangible assets that are acquired separately.

Goodwill is measured as the excess of the aggregate of the consideration transferred and the amount recognised for non-controlling interests, and any previous interest held, over the net identifiable assets acquired and liabilities assumed. Such goodwill is tested annually for impairment. If the fair value of the net assets acquired is in excess of the aggregate consideration transferred, the excess is termed as bargain purchase.

In case of a bargain purchase, before recognizing a gain in respect thereof, the Company determines whether there exists clear evidence of the underlying reasons for classifying the business combination as a bargain purchase thereafter, the Company reassesses whether it has correctly identified all the assets acquired and liabilities assumed and recognises any additional assets or liabilities that are so identified, any gain thereafter is recognised in OCI and accumulated in equity as Capital Reserve. If there does not exist clear evidence of the underlying reasons for classifying the Business combination as a bargain purchase, the Company recognises the gain, after reassessing and reviewing, directly in equity as Capital Reserve.

Contingent consideration is classified either as equity or financial liability. Amount classified as financial liability are subsequently re-measured to fair value with changes in fair value recognised in statement of profit and loss.

(dd) Discontinued Operations:

A discontinued operation is a component of the group's business, the operations and cashflows of which can be clearly distinguished from those of the rest of the group and which represent a separate major line of business or geographical area of operations and

- Is a part of single coordinated plan to dispose of a separate major line of business or geographical area of
 operations; or
- Is a subsidiary acquired exclusively with a view to re-sale.

UltraTech Cement Limited 208 | Annual Report 2018-19

Classification as a discontinued operation occurs upon disposal or when the operation meets the criteria to be classified as held for sale, if earlier.

When an operation is classified as a discontinued operation, the comparative Statement of Profit and Loss is represented as if the operation had been discontinued from the start of the comparative period.

Note 1(B) Critical accounting judgements and key sources of estimation uncertainty:

The preparation of the Company's financial statements requires management to make judgements, estimates and assumptions that affect the reported amounts of revenues, expenses, assets and liabilities, and the accompanying disclosures, and the disclosure of contingent liabilities. Uncertainty about these assumptions and estimates could result in outcomes that require a material adjustment to the carrying amount of assets or liabilities affected in future periods.

(a) Critical judgments in applying accounting policies:

In the process of applying the Company's accounting policies, management has made the following judgments, which have the most significant effect on the amounts recognised in the consolidated financial statements.

Classification of Madanpur (North) Coal Company Limited as Investment in an Associate:

A Joint Venture Company (JV) "Madanpur (North) Coal Company Limited" was formed by allocatees of Madanpur North Coal Block. As per Ind AS 111, when all the parties, or a group of parties, considered collectively, are able to direct the activities that significantly affect the returns of the arrangement (i.e. the relevant activities), the parties control the arrangement collectively. Also, joint control exists only when decisions about the relevant activities require the unanimous consent of all the parties. In terms of the JV agreement between the parties, each JV partner has right to nominate one director on the board of JV and major decisions shall be taken by a majority of 75% of the directors present. Since there is no unanimous consent required from the parties, in the judgement of the management the Company does not have joint control over the JV. However, considering the Company's representation in the board and the extent of its ability to exercise the influence over the decision over the relevant activities, the JV has been considered as an associate and accounted under the equity method.

Non Classification of Awam Minerals LLC, Oman (AWAM) as an Associate:

During the year, UltraTech Cement Middle East Investments Limited ("UCMEIL"), the Company's wholly-owned subsidiary in UAE, which held 51% equity in AWAM, transferred 14% of its holding in AWAM. Consequent to dilution of its stake and as per terms of the restructuring agreement, UCMEIL ceased to have management control as well as does not have any power to participate in financial and operating policy decision of AWAM. AWAM thus ceased to be a subsidiary as well as an associate of UCMEIL.

(b) Key assumptions:

The key assumptions concerning the future and other key sources of estimation uncertainty at the reporting date, that have a significant risk of causing a material adjustment to the carrying amounts of assets and liabilities within the next financial year, are described below. The Company based its assumptions and estimates on parameters available when the financial statements were prepared. Existing circumstances and assumptions about future developments, however, may change due to market changes or circumstances arising that are beyond the control of the Company. Such changes are reflected in the assumptions when they occur.

(i) Useful Lives of Property, Plant & Equipment and Intangible Assets:

The Company uses its technical expertise along with historical and industry trends for determining the economic life of an asset/component of an asset. The useful lives are reviewed by management periodically and revised, if appropriate. In case of a revision, the unamortised depreciable amount is charged over the remaining useful life of the assets. In case of certain mining rights the amortisation is based on the extracted quantity to the total mineral reserve.

(ii) Fair value measurement of financial instruments:

When the fair values of financial assets and financial liabilities recorded in the balance sheet cannot be measured based on quoted prices in active markets, their fair value is measured using valuation techniques including the Discounted Cash Flow model. The inputs to these models are taken from observable markets where possible, but where this is not feasible, a degree of judgement is required in establishing fair values. Judgements include considerations of inputs such as liquidity risk, credit risk and volatility.

(iii) Defined benefit plans:

The cost of the defined benefit gratuity plan, provident fund and other post-employment medical benefits and the present value of the gratuity and provident fund obligation are determined using actuarial valuations. An actuarial valuation involves making various assumptions that may differ from actual developments in the future. These include the determination of the discount rate, future salary increases and mortality rates. Due to the complexities involved in the valuation and its long-term nature, a defined benefit obligation is highly sensitive to changes in these assumptions. All assumptions are reviewed at each reporting date.

(iv) Mines Restoration Obligation:

In determining the fair value of the Mines Restoration Obligation, assumptions and estimates are made in relation to discount rates, the expected cost of mines restoration and the expected timing of those costs.

(v) Share-based payments:

The Company measures the cost of equity-settled transactions with employees using Black-Scholes model and cash settled transactions with employees using Binomial Tree model to determine the fair value of the liability incurred on the grant date. Estimating fair value for share-based payment transactions requires determination of the most appropriate valuation model, which is dependent on the terms and conditions of the grant.

This estimate also requires determination of the most appropriate inputs to the valuation model including the expected life of the share option, volatility and dividend yield and making assumptions about them.

The assumptions and models used for estimating fair value for share-based payment transactions are disclosed in Note 51.

(vi) Business Combination:

(a) Fair Valuation of Intangibles:

The Company has used royalty saved method for value analysis of limestone mining rights. The method estimates the value of future savings in royalty payments over the life of the mine accruing to the Company, by virtue of the transaction instead of obtaining the mining rights via the Government e-auction process.

The resulting post-tax cash flows for each of the years are recognised at their present value using a Weighted Average Cost of Capital ('WACC') relating to the risk of achieving the mine's projected savings.

(b) Fair Valuation of Tangibles:

Freehold land:

Freehold land was valued using the sales comparison method using prevailing rates of similar plots of land, circle rates provided by department of revenue and general market intelligence based on size of land parcel.

Leasehold land:

Leasehold land was valued basis the leasehold interest for the remaining duration of the lease.

Other Assets:

The cost approach has been adopted for fair valuing all the assets except vehicles which have been measured at the old book values less depreciation.

The cost approach includes calculation of depreciated replacement cost using price trends applied to historical cost and capitalisation of all the indirect cost, these trends are on the basis of price indices obtained from recognized sources such as the RBI/ OEA or market intelligence. In the case of buildings in cement plants, appropriate weightages have been applied to cement, iron & steel and labour indices to arrive at the escalation factor and depreciating the same for past usage based on estimated total and remaining useful life of the asset.

(vii) Disposal Groups:

The Company has used comparable market multiple approach to assess the fair value of the disposal group.

Under the market multiple approach, enterprise value of a company is determined by using multiples derived from valuations of comparable companies, as manifested through stock market valuations of listed companies considering Enterprise Value/ Revenue and Enterprise value/ EBITDA multiples based on their market price and latest published financial information.

Appropriate adjustments are made (e.g. for debt and surplus assets) to arrive at the equity value of the disposal group. (Refer Note 59)

₹ in Crores

NOTE 2: PROPERTY, PLANT AND EQUIPMENT & INTANGIBLE ASSETS

			Gross	Block			Depreciation and Amortisation					
Particulars	As at April 1, 2018	Additions on Acquisition (Refer Note 41)	Other Adjustments*	Additions	Deductions/ Adjustments/ Held for disposal	As at March 31 2019	As at April 1, 2018	Other Adjustments*	For the year	Deductions/ Adjustments/ Held for disposal	As at March 31 2019	As at March 31 2019
A. Tangible Assets [®]												
Land:												
Freehold Land	5,428.88	297.60	0.51	121.53	(10.67)	5,859.19	-	-	-	-	-	5,859.19
Leasehold Land	932.56	135.43	(0.09)	74.98	127.63	1,015.25	48.16	(0.06)	47.77	7.12	88.75	926.50
Buildings	4,345.82	96.40	8.11	211.93	58.42	4,603.84	426.70	0.62	181.13	3.23	605.22	3,998.62
Railway Sidings	653.08	36.11	-	39.75	0.03	728.91	98.27	-	45.01	-	143.28	585.63
Plant and Equipment:												
Own	28,047.86	2,263.72	79.71	1,685.38	2.65	32,074.02	3,461.31	8.64	1,653.52	16.37	5,107.10	26,966.92
Given on Lease	142.38	-	-	-	0.64	141.74	37.39	-	10.06	-	47.45	94.29
Office Equipment	149.84	3.04	(0.07)	37.19	14.13	175.87	84.94	(0.06)	28.88	12.41	101.35	74.52
Furniture and Fixtures	80.03	1.19	0.57	12.23	1.20	92.82	43.21	0.29	13.90	0.82	56.58	36.24
Vehicles	90.67	0.29	0.18	27.16	10.28	108.02	33.55	0.09	17.84	5.69	45.79	62.23
Total Tangible Assets	39,871.12	2,833.78	88.92	2,210.15	204.31	44,799.66	4,233.53	9.52	1,998.11	45.64	6,195.52	38,604.14
B. Capital Work-in-Progress												1,118.29
C. Intangible Assets												
Software	52.76	-	-	10.13	-	62.89	42.14	-	7.87	-	50.01	12.88
Mining Rights	161.81	-	-	14.97	0.11	176.67	12.60	-	10.28	0.04	22.84	153.83
Mineral Reserve	2,715.87	1,712.50	-	-	-	4,428.37	39.07	-	72.30	-	111.37	4,317.00
Jetty Rights	182.86	-	-	-	-	182.86	26.77	-	7.86	5.31	29.32	153.54
Power Line Rights	61.06	-	3.82	-	-	64.88	12.37	0.73	4.43	-	17.53	47.3
Total Intangible Assets	3,174.36	1,712.50	3.82	25.10	0.11	4,915.67	132.95	0.73	102.74	5.35	231.07	4,684.60
(D) Intangible Assets under Development												3.80
Total Assets (A + B + C + D)	43,045.48	4,546.28	92.74	2,235.25	204.42	49,715.33	4,366.48	10.25	2,100.85	50.99	6,426.59	44,410.83

* On account of Foreign Currency Translation

[®] Net Block of Tangible Assets, amounting to ₹ 17,961.06 Crores (March 31, 2018 ₹ 14,787.09 Crores) are pledged as security against the Secured Borrowings.

			Gross	Block				Depreciat	ion and Ar	nortisation		Net Block
Particulars	As at April 1, 2017	Transferred on Acquisition (Refer Note 42)	Other Adjustments*	Additions	Deductions/ Adjustments/ Held for disposal	As at March 31 2018	As at April 1, 2017	Other Adjustments*	For the year	Deductions/ Adjustments/ Held for disposal	As at March 31 2018	As at March 31 2018
A. Tangible Assets												
Land:												
Freehold Land	3,547.98	1,795.74	(0.15)	139.64	54.33	5,428.88	-	-	-	-	-	5,428.88
Leasehold Land	237.24	656.08	(0.03)	42.72	3.45	932.56	21.55	(0.02)	27.69	1.06	48.16	884.40
Buildings	2,766.01	1,388.03	0.01	214.57	22.80	4,345.82	269.44	-	161.73	4.47	426.70	3,919.12
Railway Sidings	444.14	80.64	-	128.30	-	653.08	58.64	-	39.63	-	98.27	554.81
Plant and Equipment:												
Own	19,569.50	7,747.57	1.93	889.79	160.93	28,047.86	2,039.21	0.29	1,445.73	23.92	3,461.31	24,586.55
Given on Lease	143.43	-	-	-	1.05	142.38	28.83	-	8.56	-	37.39	104.99
Office Equipment	114.56	6.25	(0.03)	30.23	1.17	149.84	58.79	(0.02)	26.88	0.71	84.94	64.90
Furniture and Fixtures	71.03	2.19	-	7.29	0.48	80.03	29.84	0.01	13.99	0.63	43.21	36.82
Vehicles	62.79	13.19	(0.06)	20.48	5.73	90.67	18.83	(0.02)	17.39	2.65	33.55	57.12
Total Tangible Assets	26,956.68	11,689.69	1.67	1,473.02	249.94	39,871.12	2,525.13	0.24	1,741.60	33.44	4,233.53	35,637.59
B. Capital Work-in-Progress												1,510.30
C. Intangible Assets												
Software	48.43	0.01	-	4.33	0.01	52.76	32.42	-	9.72	-	42.14	10.62
Mining Rights	164.17	-	-	8.22	10.58	161.81	9.59	-	4.76	1.75	12.60	149.21
Mineral Reserve	-	2,715.87	-	-	-	2,715.87	-	-	39.07	-	39.07	2,676.80
Jetty Rights	182.86	-	-	-	-	182.86	18.91	-	7.86	-	26.77	156.09
Power Line Rights	60.85	-	0.19	0.03	0.01	61.06	8.29	0.01	4.08	0.01	12.37	48.69
Total Intangible Assets	456.31	2,715.88	0.19	12.58	10.60	3,174.36	69.21	0.01	65.49	1.76	132.95	3,041.41
D. Intangible Assets under Development												0.91
Total Assets (A + B + C + D)	27,412.99	14,405.57	1.86	1,485.60	260.54	43,045.48	2,594.34	0.25	1,807.09	35.20	4,366.48	40,190.21

* On account of Foreign Currency Translation

₹ in Crores

NOTE 2: PROPERTY, PLANT AND EQUIPMENT & INTANGIBLE ASSETS (Continued)

Pa	articulars	Year ended March 31, 2019	Year ended March 31, 2018
Α.	Depreciation and Amortisation for the year	2,100.85	1,807.09
	Add: Obsolescence (Including impairment of ₹ 18.63 Crores (March 31, 2018 ₹ 27.39 Crores) towards Assets classified as held for disposal) (Refer Note 59)	39.21	42.92
	Less: Depreciation transferred to Pre-operative Expenses	(0.25)	(2.08)
	Depreciation as per Statement of Profit and Loss	2,139.80	1,847.93

 B. 1. Tangible Assets include assets for which ownership is not in the name of the Company – Gross Block of ₹ 412.26 Crores (March 31, 2018 ₹ 447.86 Crores).

- 2. Buildings include ₹ 12.13 Crores (March 31, 2018 ₹ 12.13 Crores) being cost of Debentures and Shares in a company entitling the right of exclusive occupancy and use of certain premises.
- 3. Title of Immovable properties having Gross Block of ₹2,869.26 Crores (March 31, 2018 ₹3,037.86 Crores) and Net Block of ₹2,786.23 Crores (March 31, 2018 ₹2,993.98 Crores) is yet to be transferred in the name of the Company.
- 4. The amount of expenditures recognised in the carrying amount of an item of PPE in the course of its construction:

Particulars	Year ended March 31, 2019	Year ended March 31, 2018
Pre-operative expenses pending allocation:		
Raw Materials Consumed	0.39	0.92
Power and Fuel Consumed	8.56	7.32
Salary, Wages, Bonus, Ex-gratia and Provisions	6.63	24.11
Insurance	0.06	1.38
Depreciation	0.26	2.08
Finance Costs	6.45	2.44
Miscellaneous expenses	19.09	13.33
Total Pre-operative expenses	41.44	51.58
Less: Sale of Products / Other Income	(1.38)	-
Less: Trial Run production transferred to Inventory	(8.46)	(6.60)
Add: Brought forward from Previous Year	104.52	101.66
Less: Capitalised / Charged during the Year	(85.81)	(42.12)
Balance included in Capital Work-in-Progress	50.31	104.52

5. Movement in Goodwill:

Particulars	Year ended March 31, 2019	Year ended March 31, 2018
Opening Balance	1,036.30	1,085.11
Less: Derecognised Goodwill on loss of Control (Refer Note 36)	-	(55.07)
Add: Exchange difference recognised in foreign currency translation reserve	53.11	6.26
Add: Goodwill recognised on account of Business Combination (Refer Note 41)	1,757.69	-
Closing Balance	2,847.10	1,036.30

Particulars	As at Marc	h 31, 2019	As at March	n 31, 2018
	Nos.	Amount	Nos.	Amount
Inquoted:				
Equity Instruments:				
Associates:				
Face value of ₹ 10 each fully paid:				
Madanpur (North) Coal Company (P) Limited	1,152,560	1.05	1,152,560	1.1
Add: Share in Profit/(Loss) of Associate		0.01		(0.10
Less: Provision for impairment in value of Investment		(0.22)		(0.22
		0.84		0.83
Aditya Birla Renewables SPV 1 Limited	10,852,442	10.81	3,523,520	3.52
Add: Share in Profit/(Loss) of Associate		0.52		(0.04
		11.33		3.48
		12.17		4.3
Joint Venture:				
Face value of ₹ 10 each fully paid:				
Bhaskarpara Coal Company Limited	8,141,050	8.15	8,141,050	8.14
Add: Share in Profit of Joint Venture		0.01		0.0
Less: Provision for impairment in value of Investment		(1.65)		(1.65
		6.51		6.50
Aggregate Value of:				
Unquoted Investments		18.68		10.8
Aggregate amount of impairment in value of investment		1.87		1.87

NOTE 3: INVESTMENTS ACCOUNTED FOR USING EQUITY METHOD

₹ in Crores

₹ in Crores

NOTE 4: INVESTMENTS

Particulars	As at Marc	h 31, 2019	As at March	n 31, 2018
Particulars	Nos.	Amount	Nos.	Amount
Jnquoted				
nvestments measured at Fair value through Profit or Loss				
Equity Instruments:				
Face value of Omani Riyal 1 each fully paid:				
AWAM Minerals LLC (Refer Note 36)	168,035	7.51	168,035	7.11
Face value of ₹ 10 each fully paid:				
Raj Mahal Coal Mining Limited	1,000,000	1.00	1,000,000	1.00
Green Infra Wind Power	120,000	0.12	144,000	0.14
NU Power Wind Farm	39,548	0.04	39,548	0.04
Watsun Infrabuild Private Limited	203,115	0.24	-	
		8.91		8.29
Preference Shares:				
4.5% Cumulative Non-Convertible Redeemable Preference Shares of ₹ 100 each fully paid				
Aditya Birla Health Services Limited	-	-	2,000,000	15.30
7% Non-Cumulative Non-Convertible Redeemable Preference Shares of ₹ 100 each fully paid				
Aditya Birla Health Services Limited	2,000,000	16.00	-	-
Units of Debt schemes of Various Mutual Funds		890.35		889.25
		915.26		912.84
Quoted:				
Investments measured at Fair value through Profit or Loss				
Tax Free Bonds		356.40		362.74
Taxable Corporate Bonds		114.50		211.39
		1,386.16		1,486.97
Aggregate Value of:				
Quoted Investments		470.90		574.13
Unquoted Investments		915.26		912.84
		1,386.16		1,486.97
Aggregate Market Value of Quoted Investments		470.90		574.13

₹ in Crores

NOTE 5: LOANS

	Non-current		Curi	rent
Particulars	As at March 31, 2019	As at March 31, 2018	As at March 31, 2019	As at March 31, 2018
Considered good, Secured:				
Loans against House Property (Secured by way of title deeds)	0.01	0.01	-	0.01
Loans to Others (Secured by the way of shares lien with the Company)	986.73	-	63.97	_
Considered good, Unsecured:				
Security Deposits	123.98	118.37	112.44	100.20
Loans to Related Parties (Refer Note 45)	-	-	-	2.86
Loans to Employees	12.60	8.62	7.30	7.95
	1,123.32	127.00	183.71	111.02

NOTE 6: OTHER FINANCIAL ASSETS

	Non-c	urrent	Current		
Particulars	As at March 31, 2019	As at March 31, 2018	As at March 31, 2019	As at March 31, 2018	
Derivative Assets	19.99	1.00	79.06	120.52	
Interest Accrued on Deposits and Investments	-	-	6.13	18.45	
Fixed Deposits with Bank with maturity greater than twelve months*	20.09	18.73	-	-	
Government grants receivable	-	-	713.33	430.30	
Others (Includes Insurance Claims, Railway Claims and Other Receivables)	-	-	113.02	11.83	
	40.08	19.73	911.54	581.10	

* Lodged as Security with Government Departments.

NOTE 7: DEFERRED TAX ASSETS (Net)

Particulars	As at March 31, 2019	
Deferred Tax Assets:		
Provision allowed under tax on payment basis	0.84	0.09
Unabsorbed Losses	27.37	28.66
Others	3.31	-
	31.52	28.75
Deferred Tax Liabilities:		
Accumulated Depreciation	(14.79)	(19.32)
Others	(4.67)	
	(19.46)	(19.32)
Net Deferred Tax Asset	12.06	9.43

₹ in Crores

NOTE 8: OTHER NON-CURRENT ASSETS		
Particulars	As at March 31, 2019	
Capital Advances	1,862.90	2,134.80
Less: Provision for Impairment	(30.58)	(29.18)
	1,832.32	2,105.62
Balance with Government Authorities	967.13	541.89
Prepaid Expenses	15.25	20.92
	2,814.70	2,668.43

NOTE 9: INVENTORIES (Valued at lower of cost and net realisable value, unless otherwise stated)

Particulars	As at March 31, 2019	As at March 31, 2018
Raw Materials {includes in transit ₹ 42.81 Crores, (March 31, 2018: ₹ 17.13 Crores)}	385.88	317.87
Work-in-progress	681.55	613.26
Finished Goods {includes in transit ₹ 25.81 Crores, (March 31, 2018: ₹ 18.07 Crores)}	366.17	304.14
Stock-in-trade	30.35	11.11
Stores & Spares {includes in transit ₹ 5.57 Crores, (March 31, 2018: ₹ 5.04 Crores)}	1,053.66	926.65
Fuel {includes in transit ₹ 430.99 Crores, (March 31, 2018: ₹ 381.98 Crores)}	997.74	1,011.71
Packing Materials {includes in transit ₹ 0.24 Crores, (March 31, 2018: ₹ 0.06 Crores)}	62.26	74.24
Scrap (valued at net realisable value)	7.50	8.61
	3,585.11	3,267.59

The Company follows suitable provisioning norms for writing down the value of Inventories towards slow moving, non-moving and surplus inventory. Provision for the year ₹ 23.58 Crores (March 31, 2018 ₹ Nil Crores).

NOTE 10: CURRENT INVESTMENTS

Particulars	As at March 31, 2019	As at March 31, 2018
Investments measured at Fair value through Profit or Loss		
Quoted:		
Taxable Corporate Bonds	57.54	-
Government Securities	1.64	0.41
Unquoted:		
Units of Debt Schemes of Various Mutual Funds	1,457.31	3,948.71
	1,516.49	3,949.12
Aggregate Book Value of:		
Quoted Investments	59.18	0.41
Unquoted Investments	1,457.31	3,948.71
	1,516.49	3,949.12
Aggregate Market Value of Quoted Investments	59.18	0.41

		₹ in Crores
NOTE 11: TRADE RECEIVABLES		
Particulars	As at	As at
	March 31, 2019	March 31, 2018
Considered good, Secured	651.26	557.55
Considered good, Unsecured	1,880.17	1,663.08
Significant increase in Credit Risk	59.69	48.99
	2,591.12	2,269.62
Less: Allowances for credit losses	(59.69)	(48.99)
	2,531.43	2,220.63

NOTE 12: CASH AND CASH EQUIVALENTS

Particulars	As at March 31, 2019	As at March 31, 2018
Balance with banks (Current Account)	378.93	41.73
Cheques on hand	56.75	34.19
Cash on hand	1.56	1.27
	437.24	77.19

NOTE 13: BANK BALANCES OTHER THAN CASH AND CASH EQUIVALENTS

Particulars	As at March 31, 2019	As at March 31, 2018
Balance with banks #	1.69	-
Fixed Deposits with Banks* (Maturity more than three months and upto twelve months)	257.97	133.08
Earmarked Balance with Bank for Unpaid Dividends	10.27	8.80
	269.93	141.88

Bank accounts freezed by Govt. Authorities, the balance of which is not available to the Company.

* Lodged as security with Government Departments ₹ 1.66 Crores (March 31, 2018 ₹ 0.51 Crores). Earmarked for specific purpose ₹ 192.55 Crores (March 31, 2018 ₹ 126.10 Crores).

NOTE 14: OTHER CURRENT ASSETS

Particulars	As at March 31, 2019	As at March 31, 2018
Advances to related parties (Refer Note 45)	10.59	5.73
Advances to Employees	6.38	5.32
Balance with Government Authorities	567.63	454.12
Less: Provision for Impairment	(35.90)	_
	531.73	454.12
Advances to suppliers	520.61	455.67
Prepaid Expenses	41.77	33.54
Others (Receivable from Gratuity Trust & Other Receivables)	77.63	81.84
	1,188.71	1,036.22

NOTE 15 (a): EQUITY SHARE CAPITAL

₹ in Crores

Particulars		As at Marc	h 31, 2019	As at March 31, 2018	
Pa	rticutars	No. of Shares	Amount	No. of Shares	Amount
Authorised					
	Equity Shares of ₹ 10 each	280,000,000	280.00	280,000,000	280.00
lss	ued, Subscribed and Fully Paid-up				
	Equity Shares of ₹ 10 each fully paid-up	274,642,720	274.64	274,613,985	274.61
(a)	Reconciliation of the Shares Outstanding at the beginning and at the end of the year				
	Outstanding at the beginning of the year	274,613,985	274.61	274,507,906	274.51
	Add: Shares issued under Employees Stock Options Scheme (ESOS)	28,735	0.03	106,079	0.10
	Outstanding at the end of the year	274,642,720	274.64	274,613,985	274.61
(b)	Shares held by Holding Company				
	Grasim Industries Limited	165,335,150	165.34	165,335,150	165.34
(c)	List of shareholders holding more than 5% of Paid-up Equity Share Capital	No. of Shares	% Holding	No. of Shares	% Holding
	Grasim Industries Limited	165,335,150	60.20%	165,335,150	60.21%
		No. of Shares	Amount	No. of Shares	Amount
(d)	Equity Shares of ₹ 10 each reserved for issue under ESOS	316,974	0.32	144,499	0.14
(e)	Aggregate number of Shares issued for consideration other than cash during the period of five years immediately preceding the reporting date				
	Equity Shares of ₹ 10 each issued in the financial year 2014-2015 as fully paid up to the shareholders of JCCL, pursuant to the Scheme of Arrangement	141,643	0.14	141,643	0.14

- (f) The Company has only one class of Equity Shares having a par value of ₹ 10 per share. Each shareholder is eligible for one vote per share held except for Global Depository Receipts. The dividend proposed by the Board of Directors is subject to the approval of the shareholders in the ensuing Annual General Meeting, except in case of interim dividend. In the event of liquidation, the equity shareholders are eligible to receive the remaining assets of the Company after distribution of all preferential amounts, in proportion to their shareholding.
- (g) Pursuant to the Scheme of Amalgamation of SCL with the Company in the year 2014, the Company issued 149,533,484 Equity Shares of ₹ 10 each issued as fully paid up, for a consideration other than cash, to the shareholders of erstwhile Samruddhi Cement Limited (SCL), {Excluding issue of 8,503 Equity Shares kept in abeyance against shares of Grasim Industries Limited}.

₹ in Crores

NOTE 15 (b): OTHER EQUITY		
Particulars	As at March 31, 2019	As at March 31, 2018
Capital Reserve	170.72	170.72
Securities Premium	77.97	69.67
Debenture Redemption Reserve	366.25	324.17
General Reserve	21,824.73	20,024.73
Share Option Outstanding Reserve	23.00	17.29
Treasury Shares	(81.21)	-
Retained Earnings	5,573.50	5,338.86
Cash Flow Hedge Reserve	32.21	78.74
Exchange differences on translating the financial statements of foreign operations	126.48	82.37
Total Other Equity	28,113.66	26,106.55

The Description of the nature and purpose of each reserve within equity is as follows:

- (a) Capital Reserve: Company's capital reserve is mainly on account of acquisition of cement business of Larsen & Toubro Ltd., Gujarat Units of Jaypee Cement Corporation Ltd (JCCL) and cement capacities of 21.2 MTPA of Jaiprakash Associates Ltd (JAL) and JCCL, being excess of the net assets acquired over the consideration paid.
- (b) Securities Premium: Securities premium is credited when shares are issued at premium. It is utilised in accordance with the provisions of the Act, to issue bonus shares, to provide for premium on redemption of shares or debentures, equity related expenses like underwriting costs, etc.
- (c) Debenture Redemption Reserve (DRR): The Company has issued redeemable non-convertible debentures. Accordingly, the Companies (Share capital and Debentures) Rules, 2014 (as amended), requires the company to create DRR out of profits of the company available for payment of dividend. DRR is required to be created for an amount which is equal to 25% of the value of debentures issued.
- (d) General reserve: The Company has transferred a portion of the net profit of the Company before declaring dividend to general reserve pursuant to the earlier provision of Companies Act, 1956. Mandatory transfer to general reserve is not required under the Act.
- (e) Shares Options Outstanding Reserve: The Company has three share option schemes under which options to subscribe for the Company's shares have been granted to certain executives and senior employees. The share-based payment reserve is used to recognise the value of equity-settled share-based payments provided to employees, including key management personnel, as part of their remuneration. Refer to Note 49 for further details of these plans.
- (f) Treasury Shares: The Company has formed an Employee Welfare Trust for purchasing Company's share to be allotted to eligible employees under Employees Stock Option Scheme, 2018 (ESOS 2018). As per Ind AS 32 -Financial Instruments: Presentation, Reacquired equity shares of the Company are called Treasury shares and deducted from equity.
- (g) Cashflow Hedge Reserve: The Company has designated its hedging instruments obtained after April 01, 2015 as cash flow hedges and any effective portion of cashflow hedge is maintained in the said reserve. In case the hedging becomes ineffective, the amount is recognised to the Statement of Profit and Loss.
- (h) Exchange differences on translating the financial statements of foreign operations: Exchange variation in Opening Equity Share Capital and Reserves and Surplus of UltraTech Cement Lanka (Pvt.) Ltd, UltraTech Cement Middle East Investments Ltd, PT UltraTech Mining Indonesia and PT UltraTech Investment Indonesia is accounted under this reserve.

₹ in Crores

NOTE 16: NON-CURRENT BORROWINGS

	Non-C	Non-Current		Current Maturities of Long-Term debts*	
Particulars	As at March 31, 2019	As at March 31, 2018	As at March 31, 2019	As at March 31, 2018	
Secured:					
Non-Convertible Debentures - Note (a1)	1,050.00	1,525.00	475.00	400.00	
Term Loans from Banks:					
In Foreign Currency - Note (b1)	345.78	325.88	-	260.70	
In Local Currency - Note (c)	14,176.26	10,489.00	12.37	-	
	14,522.04	10,814.88	12.37	260.70	
Sales Tax Deferment Loan - Note (d1)	142.40	-	31.87	-	
	15,714.44	12,339.88	519.24	660.70	
Unsecured:					
Non-Convertible Debentures - Note (a2)	1,010.00	650.00	-	_	
Term Loans from Banks:					
In Foreign Currency - Note (b2)	2,585.85	2,613.58	-	162.94	
Sales Tax Deferment Loan - Note (d2)	240.87	260.01	23.63	29.67	
	3,836.72	3,523.59	23.63	192.61	
	19,551.16	15,863.47	542.87	853.31	

* Amount disclosed under the head ' Other Financial Liabilities' (Refer Note 17).

(a1) Non-Convertible Debentures (NCDs)

Particulars	As at March 31, 2019	As at March 31, 2018
Secured:		
7.53% NCDs (Redeemable at par on August 21, 2026)	500.00	500.00
7.15% NCDs (Redeemable at par on October 18, 2021)	300.00	300.00
7.57% NCDs (Redeemable at par on August 06, 2021)	250.00	250.00
7.57% NCDs (Redeemable at par on August 13, 2019)	300.00	300.00
7.57% NCDs (Redeemable at par on August 08, 2019)	175.00	175.00
7.85% NCDs (Redeemable at par on December 18, 2018)	-	200.00
7.84% NCDs (Redeemable at par on April 09, 2018)	-	200.00
	1,525.00	1,925.00
Less: Current Portion of NCDs shown under Other Current Liabilities	(475.00)	(400.00)
	1,050.00	1,525.00

The NCDs are secured by way of first charge, having pari passu rights, on the Company's fixed assets (save and except stocks and book debts), both present and future, situated at certain locations, in favour of Debenture Trustees.

₹ in Crores

NOTE 16: NON-CURRENT BORROWINGS (Continued)

(a2) Non-Convertible Debentures (NCDs)

Particulars	As at March 31, 2019	As at March 31, 2018
Unsecured:		
6.93% NCDs (Redeemable at par on November 25, 2021)	250.00	250.00
6.99% NCDs (Redeemable at par on November 24, 2021)	400.00	400.00
8.36% NCDs (Redeemable at par on June 07, 2021)	360.00	-
	1,010.00	650.00
	1,010.00	650.00

(b1) Term Loans from Banks in Foreign Currency

	Repayment	As at	As at
Particulars	Schedule	March 31,	March 31,
		2019	2018
Secured:			
State Bank of India, New York [@]	March 2023		
(US Dollar: 1.00 Crores; March 31, 2018: 1.00 Crores)		69.16	65.18
State Bank of India, New York [@]	February 2023		
(US Dollar: 2.00 Crores; March 31, 2018: 2.00 Crores)		138.31	130.35
State Bank of India, New York [®]	February 2023		
(US Dollar: 2.00 Crores; March 31, 2018: 2.00 Crores)		138.31	130.35
HSBC Bank (Mauritius) Ltd., Mauritius	Repaid in		
(US Dollar: Nil; March 31, 2018: 4.00 Crores)	February 2019	-	260.70
		345.78	586.58
Less: Current Portion of Foreign Currency Loans shown under			
Other Current Liabilities		-	(260.70)
		345.78	325.88

The above mentioned loans are secured by way of first charge, having pari passu rights, on the Company's fixed assets, both present and future, situated at certain locations, in favour of Company's lenders/trustees.

^a Initially availed from J.P. Morgan Chase Bank N.A, Singapore; transferred to State Bank of India, New York in August 2018 by the Lender.

(b2) Term Loans from Banks in Foreign Currency

Particulars	Repayment Schedule	As at March 31, 2019	As at March 31, 2018
Unsecured:			
Export Development, Canada	June 2021	321.08	302.60
(US Dollar: 4.64 Crores; March 31, 2018: 4.64 Crores)			
Export Development, Canada	May 2021	345.77	325.87
(US Dollar: 5.00 Crores; March 31, 2018: 5.00 Crores)			
Bank of America N.A., Taiwan	Repaid in	-	162.94
(US Dollar: Nil; March 31, 2018: 2.50 Crores)	October 2018		
Standard Chartered Bank	July 2020	1,296.62	1,269.17
(US Dollar: 18.75 Crores; March 31,2018: 19.50 Crores)			
Export Development Canada	Starting in	622.38	715.94
(USD Dollars:9.00 Crores; March 31, 2018: 11.00 Crores)	June 2020		
		2,585.85	2,776.52
Less: Current Portion of Foreign Currency Loans shown under		-	(162.94)
Other Current Liabilities			
		2,585.85	2,613.58

₹ in Crores

NOTE 16: NON-CURRENT BORROWINGS (Continued)

(c) Term Loans from Banks in Local Currency - Secured:

Particulars	Repayment Schedule	As at March 31, 2019	As at March 31, 2018
Axis Bank Ltd	26 quarterly instalments beginning December 2022	757.08	2,664.71
ICICI Bank Ltd	28 quarterly instalments beginning December 2022	614.00	2,000.00
HDFC Bank Ltd	60 quarterly instalments beginning September 2022	3,317.92	3,317.92
Axis Bank Ltd	Repaid in February 2019	-	592.37
ICICI Bank Ltd	Repaid in February 2019	-	1,614.00
State Bank of India [@]	60 quarterly instalments beginning September 2022	5,000.00	-
State Bank of India	4 Half yearly instalments beginning May 2022	300.00	300.00
HDFC Bank Ltd @	76 quarterly instalments beginning February 2020	1,500.00	-
HDFC Bank Ltd @	76 quarterly instalments beginning February 2020	2,699.63	_
		14,188.63	10,489.00
Less: Current Portion of Term Loans shown under Other Current Liabilities		(12.37)	_
		14,176.26	10,489.00

The above mentioned loans are secured by way of first charge, having pari passu rights, on the Company's fixed assets, both present and future, situated at certain locations, in favour of Company's lenders/trustees.

^a The Company is in the process of creating security against this loan.

(d1) Sales Tax Deferment Loan:

Particulars	Repayment Schedule	As at March 31, 2019	As at March 31, 2018
Secured:			
Uttar Pradesh Financial Corporation	Varied Annual Payments from August 2019 to December 2024	174.27	_
Less: Current Portion of Sales Tax Deferment Loan shown under Other Financial Liabilities		(31.87)	_
		142.40	-

Sales Tax Deferment Loan is secured by bank guarantee backed by hypothecation of Inventories and book debts of the Company.

₹ in Crores

NOTE 16: NON-CURRENT BORROWINGS (Continued)

(d2) Sales Tax Deferment Loan:

Particulars	Repayment Schedule	As at March 31, 2019	As at March 31, 2018
Unsecured:			
Department of Industries and Commerce, Haryana	Varied Annual Payments from January 2017 to March 2022	63.69	64.26
Commercial Tax Department, Hyderabad	Varied Annual payments from October 2012 to October 2026	196.68	221.29
Commercial Tax Department, Chhattisgarh	Payable in FY 2020	4.13	4.13
		264.50	289.68
Less: Current Portion of Sales tax deferment Joan shown under Other Current Liabilities		(23.63)	(29.67)
		240.87	260.01

NOTE 17: OTHER FINANCIAL LIABILITIES

	Non-current		Current	
Particulars	As at March 31, 2019	As at March 31, 2018	As at March 31, 2019	As at March 31, 2018
Current maturities of long-term debts (Refer Note 16)	-	-	542.87	853.31
Interest Accrued but not due on Borrowings	-	-	212.31	166.93
Derivative Liability	-	28.27	0.15	-
Liability for Corporate/Bank Guarantee	-	-	45.13	-
Liability for Capital Goods	-	-	181.90	244.89
Security Deposit	-	-	1,334.83	1,225.08
Salary, Wages, Bonus and Other Employee Payables	-	-	197.20	178.93
Investor Education and Protection Fund, will be credited with following amounts (as and when due) Unpaid Dividends	-	-	10.28	8.81
Due to related party	-	-	0.01	0.10
	-	28.27	2,524.68	2,678.05

NOTE 18: PROVISIONS

	Non-current		Current	
Particulars	As at	As at	As at	As at
	March 31,	March 31,	March 31,	March 31,
	2019	2018	2019	2018
For Employee Benefits (Refer Note 43)	31.63	27.30	233.48	225.23
Others:				
For Mines Restoration Expenditure	134.47	129.59	-	-
For Cost of transfer of Assets	-	-	217.58	270.81
	166.10	156.89	451.06	496.04

₹ in Crores

Note 18.1: Movement of provisions during the year as required by Ind AS - 37 "Provisions, Contingent Liabilities and Contingent Asset" specified under Section 133 of the Companies Act, 2013:

(a) Mines Restoration Expenditure:

Particulars	As at March 31, 2019	As at March 31, 2018
Opening Balance	129.59	91.76
Add: Balance Transferred from UNCL	4.13	_
Add: Provision during the year	(6.69)	30.53
Add: Unwinding of discount on Mine Restoration Provision	7.44	7.30
Closing Balance	134.47	129.59

(b) Provision for Cost of Transfer of Assets:

Particulars	As at	
	March 31, 2019	March 31, 2018
Opening Balance	270.81	133.97
Add: Provision during the year	-	226.28
Less: Utilisation during the year	(53.23)	(89.44)
Closing Balance	217.58	270.81

NOTE 19: DEFERRED TAX LIABILITIES (NET)

Particulars	As at March 31, 2019	As at March 31, 2018	Recognised in Statement of Profit and Loss	Recognised in OCI	On Account of Acquisition (Refer Note 41)
Deferred Tax Assets:					
MAT Credit Entitlement	(1,365.60)	(1,168.40)	(197.20)	-	-
Provision allowed under tax on payment basis	(162.74)	(167.00)	4.26	-	-
Others	(111.55)	(103.01)	(8.54)	(3.85)	-
	(1,639.89)	(1,438.41)	(201.48)	(3.85)	-
Deferred Tax Liabilities:					
Tangible and Intangible Assets	5,135.76	4,487.87	647.89	-	-
Fair valuation of Investments	30.77	117.05	(86.28)	-	-
Others	27.25	16.19	9.90	-	1.16
	5,193.78	4,621.11	571.51	-	1.16
Net Deferred Tax Liability	3,553.89	3,182.70	370.03	(3.85)	1.16

NOTE 19: DEFERRED TAX LIABILITIES (NET) (Continued)

Deferred Tax Assets:

Particulars	As at March 31, 2018	As at March 31, 2017	Recognised in Statement of Profit and Loss	•	Recognised directly in Other Equity
Deferred Tax Assets:					
MAT Credit Entitlement	(1,168.40)	(838.12)	(330.28)	-	-
Provision allowed under tax on payment basis	(167.00)	(159.01)	(7.99)	-	-
Others	(103.01)	(103.51)	4.07	(3.57)	-
Unabsorbed depreciation/losses	-	(56.45)	56.45	-	_
	(1,438.41)	(1,157.09)	(277.75)	(3.57)	-
Deferred Tax Liabilities:					
Tangible and Intangible Assets	4,487.87	3,785.39	690.95	-	11.53
Fair valuation of Investments	117.05	144.07	(27.02)	-	_
Others	16.19	10.00	6.19	_	_
	4,621.11	3,939.46	670.12	-	11.53
Net Deferred Tax Liability	3,182.70	2,782.37	392.37	(3.57)	11.53

In respect of Deferred taxes, all items are attributable to origination and reversal of temporary differences.

Deferred tax benefits are generally recognised for all deductible temporary differences to the extent it is probable that taxable profits will be available against which, those deductible temporary differences can be realised.

NOTE 20: OTHER NON-CURRENT LIABILITIES

Particulars	As at March 31, 2019	As at March 31, 2018
Deferred Income on Government Grants	4.33	4.50
Others (Including Employee Share based payments)	2.02	2.07
	6.35	6.57

NOTE 21: CURRENT BORROWINGS

Particulars	As at March 31, 2019	As at March 31, 2018
Secured:		
Loans repayable on demand:		
From Banks – Cash Credits/Working Capital Borrowings (Secured by Hypothecation of Stocks and Book Debts of the Company)	-	56.57
Unsecured:		
Redeemable preference shares issued on Business Combination (Refer Note 42)	1,000.10	1,000.10
Loans repayable on demand: From Banks – Cash Credits/Working Capital Borrowings	68.94	694.86
Others:		
From Banks (includes commercial paper)	859.05	515.86
From Others (commercial paper)	796.23	496.05
	2,724.32	2,706.87
	2,724.32	2,763.44

₹ in Crores

NOTE 22: TRADE PAYABLES		
Particulars	As at March 31, 2019	As at March 31, 2018
Trade Payables (other than Micro and Small Enterprises)	2,823.89	2,374.74
Due to Related Party (Refer Note 45)	0.84	0.40
	2,824.73	2,375.14

NOTE 23: OTHER CURRENT LIABILITIES

Particulars	As at March 31, 2019	As at March 31, 2018
Advance from Customers and Others	284.23	304.95
Deferred Revenue	0.17	0.17
Others (including Provision for Expenses, Statutory liabilities)	3,081.56	2,444.25
	3,365.96	2,749.37

NOTE 24: REVENUE FROM OPERATIONS (Refer Note 61 and 65)

Particulars		Year ended March 31, 2019	Year ended March 31, 2018
Sale of Products and Services			
Sale of Manufactured Products	34,584.37		30,414.25
Sale of Traded Products	2,188.95		1,004.48
Sale of Services	1.37		16.28
		36,774.69	31,435.01
Other Operating Revenues			
Scrap Sales	70.85		58.76
Lease Rent	0.02		0.06
Insurance Claim	15.55		20.01
Provision no longer required written back	24.27		9.23
Unclaimed Liabilities written back	26.42		23.23
Government Grants	443.92		304.58
Miscellaneous Income/Receipts	23.48		21.57
		604.51	437.44
		37,379.20	31,872.45

₹ in Crores

NOTE 25: OTHER INCOME			
Particulars		Year ended March 31, 2019	Year ended March 31, 2018
Interest Income on			
Government and Other Securities	25.04		34.80
Bank and Other Accounts	46.99		31.31
		72.03	66.11
Dividend Income on Current Investments - Mutual Fund		22.45	_
Exchange Gain (net)		49.06	30.25
Profit on Sale of Property, Plant & Equipment (net)		3.33	_
Fair Value movement in Derivative Instruments		30.07	3.07
Gain on Fair valuation of Investments through Profit or loss		120.36	263.57
Profit on Sale of Current and Non-Current Investments (net)		122.08	114.81
Provision no longer required written back		0.22	104.42
Others		18.47	6.34
		438.07	588.57

₹ in Crores

NOTE 26: COST OF MATERIALS CONSUMED

Particulars	Year ended March 31, 2019	Year ended March 31, 2018
Opening Stock	317.87	281.12
Add: Exchange rate fluctuation on account of average rate transferred to currency translation reserve	3.04	(0.40)
Add: Stock transferred from JAL, JCCL and UNCL	3.26	8.72
Purchases	5,471.21	4,548.03
	5,795.38	4,837.47
Less: Exchange rate fluctuation on account of average rate transferred to currency translation reserve	0.49	(0.35)
Less: Closing Stock	385.88	317.87
	5,409.01	4,519.95

NOTE 27: PURCHASES OF STOCK-IN-TRADE

Particulars	Year ended March 31, 2019	Year ended March 31, 2018
Grey Cement	804.46	434.16
Others (Ultratech Building Solution)	434.08	445.87
	1,238.54	880.03

		₹ in Crores
NOTE 28: CHANGES IN INVENTORIES OF FINISHED GOODS, WORK-IN-PROGRES		
Particulars	Year ended	Year ended
	March 31, 2019	March 31, 2018
Closing Inventories		
Work-in-progress	681.55	613.26
Finished Goods	365.97	294.21
Stock in Trade	30.35	11.11
Add/(Less): Exchange rate fluctuation on account of average rate transferred to		
currency translation reserve	0.56	(0.24)
	1,078.43	918.34
Opening Inventories		
Work-in-progress	613.26	429.86
Finished Goods	294.21	360.36
Stock in Trade	11.11	(2.49)
Add/(Less): Exchange rate fluctuation on account of average rate transferred to currency translation reserve	2.20	(0.28)
	920.78	787.45
(Increase)/Decrease in Inventories	(157.65)	(130.89)
Add: Stock transferred from JAL, JCCL and UNCL	28.74	66.79
Add: Reversal in Excise Duty on Inventories	-	(53.70)
Add: Stock Transfer from Pre-Operative Account	8.46	6.60
	(120.45)	(111.20)

NOTE 29: EMPLOYEE BENEFITS EXPENSE

Particulars	Year ended March 31, 2019	Year ended March 31, 2018
Salaries, Wages and Bonus	1,843.45	1,618.59
Contribution to Provident and Other Funds		
– Contribution to Gratuity Fund and Other Defined Benefit Plans	87.69	92.81
– Contribution to Superannuation and Other Defined Contribution Funds	22.67	12.96
Expenses on Employees Stock Options Scheme	9.60	7.85
Staff Welfare Expenses	95.38	78.03
	2,058.79	1,810.24

₹ in Crores

NOTE 30: FINANCE COSTS

Particulars		Year ended March 31, 2019	Year ended March 31, 2018
Interest Expense:			
On Borrowings (at amortised cost)	1,432.52		1,147.42
Others (including interest on deposits from dealers and contractors)	108.69		74.48
Interest paid to Income Tax Department	0.23		4.85
Unwinding of discount on Mine Restoration Provision	7.44		7.30
		1,548.88	1,234.05
Other Borrowing Cost (Finance Charges)		6.14	5.99
Less: Finance Costs Capitalised		(6.45)	(2.44)
		1,548.57	1,237.60

Borrowing costs are capitalised using rates based on specific borrowings ranging between 7.34% to 7.88% per annum. (For the year ended March 31, 2018: 7.50% to 9.15%.)

NOTE 31: DEPRECIATION AND AMORTISATION EXPENSE

Particulars	Year ended	Year ended
Particulars	March 31, 2019	March 31, 2018
Depreciation	2,003.54	1,739.52
Amortisation	97.05	65.49
Obsolescence	39.21	42.92
	2,139.80	1,847.93

NOTE 32: FREIGHT AND FORWARDING EXPENSE

Particulars	Year ended	Year ended
	March 31, 2019	March 31, 2018
On Finished Products	7,308.24	6,060.64
On Clinker Transfer	1,538.50	1,249.35
	8,846.74	7,309.99

NOTE 33: OTHER EXPENSES

Particulars	Year ended March 31, 2019	Year ended March 31, 2018
Consumption of Stores, Spare Parts and Components	769.23	726.09
Consumption of Packing Materials	1,174.18	962.47
Repairs to Plant and Machinery, Building and Others	722.86	639.29
Insurance	67.48	68.65
Rent (including Lease Rent) (Refer Note 60)	162.55	158.74
Rates and Taxes	165.37	161.65
Directors' Fees	0.36	0.32
Directors' Commission	18.00	21.25
Contribution to General Electoral Trust	23.00	3.00
Advertisement	316.78	245.72
Sales Promotion and Other Selling Expenses	463.71	371.24
Exchange Loss (net)	-	3.67
Miscellaneous Expenses	871.17	766.61
	4,754.69	4,128.70

NOTE 34: PRINCIPLES OF CONSOLIDATION

These Consolidated Financial Statements (CFS) are prepared on the following basis in accordance with Ind AS on "Consolidated Financial Statements" (Ind AS – 110), "Investments in Associates and Joint Ventures" (Ind AS – 28) and "Disclosure of interests in other entities" (Ind AS – 112), specified under Section 133 of the Companies Act, 2013.

(i) Subsidiaries

Subsidiaries are entities controlled by the Group. The Group controls an entity when it is exposed to, or has rights to, variable returns from its involvement with the entity and has the ability to affect those returns through its power over the entity. The financial statements of subsidiaries are included in the consolidated financial statements from the date on which controls commences until the date on which control ceases.

(ii) Non-controlling interest (NCI)

NCI are measured at their proportionate share of the acquirer's net identifiable assets at the date of acquisition. Changes in the Group's equity interest in a subsidiary that do not result in a loss of control are accounted for as equity transactions.

(iii) Loss of control

When the Group loses control over a subsidiary, it derecognizes the assets and liabilities of the subsidiary, and any related NCI and other components of equity. Any interest retained in the former subsidiary is measured at fair value at the date the control is lost. Any resulting gain or loss is recognized in profit or loss.

(iv) Equity accounted investees

The Group's interests in equity accounted investees comprise interest in associates and joint venture.

An associate is an entity in which the Group has significant influence, but not control or joint control, over the financial and operating policies. A joint venture is an arrangement in which the Group has joint control and has rights to the net assets of the arrangement, rather than rights to its assets and obligations for its liabilities.

Interests in associates and joint venture are accounted for using equity method. They are initially recognized at cost which includes transaction costs. Subsequent to initial recognition, consolidated financial statements include the Group's share of profit or loss and OCI of equity accounted investees until the date on which significant influence or joint control ceases.

(v) Transactions eliminated on consolidation

The financial statements of the Company, its Subsidiaries, Joint Ventures and Associates used in the consolidation procedure are drawn upto the same reporting date i.e. March 31, 2019.

The financial statements of the Company and its subsidiary companies are combined on a line-by-line basis by adding together the book values of like items of assets, liabilities, income and expenses. Intra-group balances and transactions, and any unrealized income and expenses arising from intra-group transactions, are eliminated. Unrealized losses are eliminated in the same way as unrealized gains, but only to the extent that there is no evidence of impairment. The Company follows uniform accounting policies for like transactions and other events in similar circumstances.

NOTE 34: PRINCIPLES OF CONSOLIDATION (Continued)

The Consolidated Financial Statements are comprised of the financial statements of the members of the Group as under:

Name of the Company		Principal Place of Business	% Shareholding and Voting Power	
			As at March 31, 2019	As at March 31, 2018
(i)	Subsidiary Companies:			
	(a) Dakshin Cements Limited	India	100%	100%
	(b) UltraTech Cement Lanka Private Limited	Sri Lanka	80%	80%
	(c) Harish Cement Limited	India	100%	100%
	(d) PT UltraTech Mining Indonesia	Indonesia	80% [!]	80% [!]
	(e) PT UltraTech Investments Indonesia	Indonesia	100%&	100%&
	(f) UltraTech Cement SA (PTY) aa	South Africa	-	-
	(g) UltraTech Cement Middle East Investments Limited (UCMEIL)	United Arab Emirates	100%	100%
	(h) Star Cement Co. LLC, Dubai*	United Arab Emirates	100%\$	100%\$
	(i) Star Cement Co. LLC, Ras-Al-Khaimah*	United Arab Emirates	100%\$	100%\$
	(j) Al Nakhla Crusher LLC, Fujairah*	United Arab Emirates	100%\$	100% ^{\$}
	(k) Arabian Cement Industry LLC, Abu Dhabi*	United Arab Emirates	100%\$	100%\$
	(l) UltraTech Cement Bahrain Company WLL Bahrain (formerly known as Arabian Gulf Cement Co W.L.L)*	Bahrain	100%^	100%^
	(m) Emirates Power Company Limited, Bangladesh*	Bangladesh	100%	100%
	(n) Emirates Cement Bangladesh Limited, Bangladesh*	Bangladesh	100%	100%
	(o) Awam Minerals LLC, Oman*	Oman	37%##	37%##
	(p) Bhagwati Limestone Company Private Limited (BLCPL)	India	100%	100%
	(q) UltraTech Cement Mozambique Limitada, Mozambique ^{@@}	Mozambique	-	-
	(r) Gotan Limestone Khanij Udyog Private Limited	India	100%	100%
	(s) PT UltraTech Cement Indonesia [#]	Indonesia	99%	99%
	(t) PT UltraTech Mining Sumatera #	Indonesia	100%	100%
	(u) UltraTech Nathdwara Cement Limited (UNCL) (formerly known as Binani Cement Limited) ^{\$\$}	India	100%	-
	(v) Smooth Energy Private Limited (formerly known as Binani Energy Private Limited) ^{\$\$}	India	100% ^{!!}	-
	(w) Bahar Ready Mix Concrete Limited (formerly known as Binani Ready Mix Concrete Limited) ^{\$\$}	India	100% ^{!!}	-
	(x) Merit Plaza Limited ^{\$\$}	India	100% ^{!!}	-
	(y) Swiss Mercandise Infrastructure Limited ^{\$\$}	India	100% ^{!!}	-
	(z) Krishna Holdings PTE Limited (KHPL) ^{\$\$}	Singapore	100%&&	-

NOTE 34: PRINCIPLES OF CONSOLIDATION (Continued)

Name of the Company	Principal Place of Business	% Shareh Voting	olding and Power
Name of the Company		As at March 31, 2019	As at March 31, 2018
(aa) Bhumi Resources PTE Limited (BHUMI) ^{\$\$}	Singapore	100% ^{!!}	-
(ab) Murari Holdings Limited (MUHL) ^{\$\$}	Birtish Virgin Islands	100% ^{!!}	-
(ac) Mukundan Holdings Limited (MHL) ^{\$\$}	Birtish Virgin Islands	100% ^{!!}	-
(ad) Binani Cement Factory LLC (BCFLLC) ^{\$\$}	United Arab Emirates	100%**	-
(ae) Binani Cement (Tanzania) Limited ^{\$\$}	Tanzania	100%***	-
(af) BC Tradelink Limited., Tanzania ^{\$\$}	Tanzania	100%***	-
(ag) Shandong Binani Rongan Cement Company Limited (SBRCC), China ^{\$\$}	Republic of China	92.50%^^	-
(ah) PT Anggana Energy resources (Anggana), Indonesia ^{\$\$}	Indonesia	100%^^^	-
(ai) Binani Cement (Uganda) Limited ^{\$\$}	Uganda	100%***	-
(ii) Joint Operations:	India	47.37%	47.37%
Bhaskarpara Coal Company Limited (BCCL)			
(iii) Associate:			
(a) Madanpur (North) Coal Company Private Limited (MNCCPL)	India	11.17%	11.17%
(b) Aditya Birla Renewable SPV 1 Limited	India	26.00%	26.00%

- ! 4% Shareholding of UCMEIL.
- [&] 5% Shareholding of UCMEIL.
- ## Ceased control with effect from April 24, 2017
- * Subsidiaries of UCMEIL.
- ^{\$} 51% held by nominee as required by local law for beneficial interest of the Company.
- ^ 1 share held by employee as nominee for the beneficial interest of the Company.
- [#] Subsidiary of PT UltraTech Investments Indonesia.
- ^{@@} Ceased to exist with effect from July 06, 2017
- ^{\$\$} with effect from November 20, 2018
- !! Wholly owned subsidiary of UNCL
- $^{\&\&}$ 55.54% held by UNCL and 44.46% held by MHL
- ** 51% held by MUHL and 49% held by MHL
- *** Wholly owned Subsidiary of BCFLLC
- ^^ Subsidiary of KHPL
- ^^^ Wholly owned subsidiary of BHUMI

NOTE 35: GOODWILL ON CONSOLIDATION

Goodwill represents the difference between the Company's share in the net worth of subsidiaries and the cost of acquisition at each point of time of making the investment in the subsidiaries. For this purpose, the Company's share of net worth is determined on the basis of the latest financial statements prior to the acquisition after making necessary adjustments for material events between the date of such financial statements and the date of respective acquisition.

NOTE 36:

Pursuant to loss of control in Awam Minerals LLC with effect from April 24, 2017, the investments have been reclassified to Investment measured at Fair value through and Profit or Loss. In the previous year, the Company has made a provision of ₹ 31.47 Crores towards impairment arising from fair valuation of the investments and written off ₹ 13.99 Crores towards working capital loans on the basis of board resolution dated December 10, 2017 and had disclosed the same as an exceptional item in the Statement of Profit and Loss. Further, the Company has derecognised goodwill of ₹ 55.07 Crores on loss of control.

NOTE 37: CONTINGENT LIABILITIES (to the extent not provided for) (Ind AS 37)

(a) Claims against the Group not acknowledged as debt:

				₹ in Crores
Par	ticulars	Brief Description of Matter	As at March 31, 2019	As at March 31, 2018
(a)	Excise Duty and Service Tax Matters	Related to valuation matter (Rule 8 vs. Rule 4), Denial of Cenvat credit on ISD/GTA and others	1,518.70	1,178.56
(b)	Sales-tax/VAT/Entry Tax Matters	Related to stock transfer treated as interstate sales, Demand on freight component and levy of purchase tax on exempted supply, Demand of Entry Tax and others	436.76	432.45
(c)	Royalty on Limestone/ Marl/Shale	Based on fixed conversion factor on limestone, royalty rate difference on Marl and additional royalty on mines transfer	352.92	184.00
(d)	Land Related Matters	Demand of Higher Compensation	239.80	-
(e)	Electricity Duty/Energy Development Cess	Related to electricity duty, Minimum power consumption, Energy development cess and denial of electricity duty exemption	202.92	179.40
(f)	Customs	Related to classification dispute	190.18	179.37
(g)	State Industrial Incentive Matters	Related to matters on quantum	181.86	174.45
(h)	Others (primarily related to Income Tax, Fly ash matters, road tax etc.)	Related to stamp duty, claim raised by vendor/ supplier, Road Tax matter, Income Tax matters and others	348.09	316.48

Cash outflows for the above are determinable only on receipt of judgments pending at various forums/authorities.

(b) The Company had filed appeals against the orders of the Competition Commission of India ("CCI") dated August 31, 2016 and January 19, 2017. Upon the National Company Law Appellate Tribunal ("NCLAT") disallowing the Company's appeal against the CCI order dated August 31, 2016, the Hon'ble Supreme Court has, by its order dated October 05, 2018, granted a stay against the NCLAT order. Consequently, the Company has deposited an amount of ₹ 117.55 Crores equivalent to 10% of the penalty amount. UNCL has also filed an appeal in the Supreme Court against a similar CCI Order dated August 31, 2016 and has deposited an amount of ₹ 16.73 Crores equivalent to 10% of the penalty amount. The Company, backed by legal opinions, believes that it has a good case in both the matters and accordingly no provision has been made in the accounts.

(c) Guarantees:

The Company has issued corporate guarantees as under:

- (i) In favour of the Banks/Lenders on behalf of its Joint Venture (JV), as mentioned below, for the purposes of replacing old loans, acquisition financing, working capital and other general corporate purposes:
 - Bhaskarpara Coal Company Limited (JV) ₹ 4 Crores (March 31, 2018 ₹ 4.00 Crores).

NOTE 37: CONTINGENT LIABILITIES (to the extent not provided for) (Ind AS 37) (Continued)

- (ii) In favour of the Government Authority of an amount not exceeding ₹ Nil Crores (March 31, 2018 ₹ 3.00 Crores) towards exemption from payment of excise duty.
- (d) The Sri Lankan Customs commenced an inquiry on the allegation that dividends declared by 'Ultratech Cement Lanka Private Limited' (''UCLPL'') and remitted to the Company represents part of settlement in respect of the cement imported by UCLPL and alleged that additional duty is payable by UCLPL. The Sri Lankan Customs have not provided a basis for any value to be attributed as alleged additional duty payable.

UCLPL filed a Writ Application in the Court of Appeal in seeking inter alia to quash the aforesaid decision by Sri Lankan Customs to hold the said inquiry. However, the application was dismissed by the Court of Appeal on March 28, 2014. UCLPL filed a Special Leave Application in the Supreme Court against the judgment of the Court of Appeal in the above Writ Application which is currently pending before the Supreme Court and fixed to be mentioned before Supreme Court on May 30, 2019.

(e) In one of the case, UCLPL filed the appeal against the Director General of Customs and the inquiring officer appointed in terms of the Customs Ordinance for the customs case No PCAD/HQ0/091/2016 initiated at the Sri Lankan customs, on the alleged basis that UCLPL has not declared the unloading charges (stevedoring charges) paid to the Sri Lanka Ports Authority in relation to imported cement.

The matter has been fixed for the Respondents objections to be filed on or before May 06, 2019 and for UCLPL's counter objections to be filed on or before June 07, 2019. The matter has also been fixed for argument on July 10, 2019.

(f) The Hon'ble Supreme Court of India ("SC") by their order dated February 28, 2019, in the case of Surya Roshani Limited & others v/s EPFO, set out the principles based on which allowances paid to the employees should be identified for inclusion in basic wages for the purposes of computation of Provident Fund contribution. Subsequently, a review petition against this decision has been filed and is pending before the SC for disposal.

Pending decision on the subject review petition and directions from the EPFO, the impact, if any, is not ascertainable and consequently no effect has been given in the accounts.

NOTE 38: CAPITAL AND OTHER COMMITMENTS

Estimated amount of contracts remaining to be executed on capital account, not provided for (net of advances) ₹ 1,086.04 Crores. (March 31, 2018 ₹ 937.15 Crores).

NOTE 39:

The Supreme Court of India has allowed an appeal filed by the State of Rajasthan in a matter relating to transfer of mining lease in the name of the Company's wholly-owned subsidiary, Gotan Lime Stone Khanij Udyog Private Limited ("GKUPL") and has directed the State of Rajasthan to frame and notify its policy relating to transfer of mining lease and thereafter pass appropriate order in respect of the mining lease of GKUPL. State Government has notified the new policy related to transfer of new mining lease, based on which the Company has requested the State Government to consider reinstatement of the mines in its favour.

NOTE 40: ACQUISITION OF CEMENT BUSINESS OF CENTURY TEXTILES AND INDUSTRIES LIMITED

During the year the Company's Board of Directors approved a Scheme of Arrangement amongst Century Textiles and Industries Limited ("Century"), the Company and their respective shareholders and creditors ("the Scheme"). In terms of the Scheme, Century will de-merge its cement business into the Company. Century's cement business consists of 3 integrated cement units in Madhya Pradesh, Chhattisgarh and Maharashtra with a total capacity of 12.6 mpta and a grinding unit in West Bengal of 2.0 mtpa.

Upon effectiveness of the Scheme, equity shares of the Company shall be issued to shareholders of Century, as on the Record Date, as defined in the Scheme, in the ratio of 1 (one) equity share of the Company of face value ₹ 10/- each for every 8 (eight) equity shares of Century. The Scheme has received approval of the stock exchanges, the Competition Commission of India and the shareholders of the Company and is now awaiting the approval of the National Company Law Tribunal and other regulatory authorities, as may be required.

NOTE 41: ACQUISITION OF BINANI CEMENT LIMITED (Ind AS 103)

A. NCLAT by its order dated November 14, 2018, approved the Company's Resolution Plan ("RP") for acquiring Binani Cement Limited ("BCL") under the provisions of the Insolvency and Bankruptcy Code 2016, as amended ("Code"). With effect from November 20, 2018, being the Transfer Date, in terms of the Resolution Plan the existing issued, subscribed and paid up share capital of BCL (including 0.01% non-cumulative redeemable preference shares of ₹ 100/- each) stands cancelled fully, without requiring any further act or deed. Subsequent to the reconstitution of the Board of Directors, taking over management control and subscribing to the equity and preference share capital, BCL has become a wholly owned subsidiary of the Company (100% Voting interest) and has since been renamed UltraTech Nathdwara Cement Limited ("UNCL"), with effect from December 13, 2018.

The Consolidated financial statements include the financial results for UNCL w.e.f. November 20, 2018 and hence the figures for the year ended March 31, 2019 are not comparable with the previous corresponding period.

UNCL has a capacity of 6.25 MTPA in the State of Rajasthan comprising an integrated cement unit with capacity of 4.85 MTPA and a split grinding unit with capacity of 1.4 MTPA. In addition, UNCL has investments in subsidiaries in China and UAE.

This acquisition will create value for shareholders as the acquisition adds 1/3rd additional ready to use capacity in the highly growing North market where the Company was already at high capacity utilisation levels so as to cater to the growing market. This acquisition also provides abundant additional limestone reserves sufficient to cater to even additional capacities at lower prices compared to auctioned prices and creates synergies in logistics and procurement which offers many advantages to the Company.

B. Consequent to the acquisition, the Holding Company subscribed to equity share capital of ₹ 1,500 Crores and 8.75% preference share capital of ₹ 1,900 Crores of UNCL and provided an Inter corporate loan of ₹ 1,799.75 Crores to UNCL. Further, UNCL obtained a loan (non-current borrowing) of ₹ 2,700.00 Crores (pursuant to a corporate guarantee provided by the Holding Company). Subsequently, the group paid to financial and operational creditors as per the RP.

C. Acquired Receivables:

As on the date of acquisition, gross contractual amount of the acquired Trade Receivables and Other Financial Assets was ₹ 1,159.71 Crores against which no provision had been considered since fair value of the acquired Receivables were equal to carrying value as on the date of acquisition.

D. The Fair Value of Assets and Liabilities assumed as on the acquisition date:

	₹ in Crores
Particulars	Amount
Property, Plant and Equipment	2,833.78
Capital Work-In-Progress	9.05
Intangible assets	1,712.50
Non-Current Loans	1,058.85
Non-Current Financial Asset	0.48
Other Non-Current Assets	5.88
Inventories	75.91
Trade and Other receivables	8.77
Cash & Cash Equivalents	38.52
Bank Balances other than above	20.54
Current Loans	57.92
Other Current Financial Assets	1.05
Other Current Assets	30.31
Assets of disposal group held for sale	1,037.20
Total Assets (A)	6,890.76

₹ in Crores

NOTE 41: ACQUISITION OF BINANI CEMENT LIMITED (Ind AS 103) (Continued)

Particulars	Amount
Other Non-Current Financial Liabilities	36.84
Non-Current Provision	10.06
Deferred Tax Liabilities	1.16
Current Borrowings	35.13
Trade Payables	510.68
Other Current Financial Liabilities (including current maturities of non-current borrowings)	7,321.14
Other Current Liabilities	242.44
Current Provisions	2.00
Liabilities included in disposal group held for sale	489.00
Total Liabilities (B)	8,648.45
Goodwill Recognised (B – A)	1,757.69

As per Ind AS 103, purchase consideration has been allocated on the basis of fair valuation determined by an independent Valuer.

Goodwill represents growth potential through brown field expansion at a lower cost compared to a green-field plant cost by developing and utilising acquired land and limestone reserves.

E. Acquisition related costs

Acquisition related costs of ₹ 24.32 Crores on legal fees, due diligence costs, valuation fees, etc. have been recognized under Miscellaneous Expenses and Rates and Taxes in the Statement of Profit and Loss.

- F. (a) The Revenue and Profit / (Loss) after Tax of UNCL for the period ended March 31, 2019 from the acquisition date are ₹ 485.44 Crores and ₹ (59.63) Crores respectively which has been included in the consolidated financial statements of the Company.
 - (b) If the acquisition had occurred on April 01, 2018, consolidated revenue and consolidated profit for the year ended March 31, 2019 would have been ₹ 39,294.15 Crores and ₹ 1,191.42 Crores (after considering loss on exceptional items of ₹ 923.52 Crores), respectively. Management has determined these amounts on the basis that the fair value adjustments that arose on the date of acquisition would have been the same if the acquisition had occurred on April 01, 2018.

NOTE 42: ACQUISITION OF IDENTIFIED CEMENT UNITS OF JAL AND JCCL (Ind AS 103)

A. Pursuant to the Scheme of Arrangement between the Company, JAL, JCCL and their respective shareholders and creditors ("the Scheme"), the Company had acquired identified cement units of JAL and JCCL on June 29, 2017 at an enterprise valuation of ₹ 16,189.00 Crores having total cement capacity of 21.2 MTPA including 4 MTPA under construction. The acquisition provides the Company a geographic market expansion with entry into high growth markets where it needed greater reinforcement and creating synergies in manufacturing, distribution and logistics which offers many advantages. This will also create value for shareholders with the ready to use assets reducing time to markets, availability of land, mining leases, fly ash and railway infrastructure leading to overall operating costs advantage.

B. Fair Value of the Consideration transferred:

Against the total enterprise value of ₹ 16,189.00 Crores, the Company had taken over borrowings of ₹ 10,189.00 Crores and negative working capital of ₹ 1,375.00 Crores from JAL and JCCL. After taking these liabilities into account, effective purchase consideration of ₹ 4,625.00 Crores had been discharged as under:

₹ in Crores

NOTE 42: ACQUISITION OF IDENTIFIED CEMENT UNITS OF JAL AND JCCL (Ind AS 103) (Continued)

Particulars	Amount
Issue of 6.37% Non-Convertible Debentures	3,124.90
Issue of Redeemable Preference Shares	1,500.10*
Total Consideration transferred for Business Combination	4,625.00

* Redemption is linked with fulfilment of certain conditions. Out of that, ₹ 500 Crores have already been redeemed in the previous year.

C. Acquired Receivables:

As on the date of acquisition, gross contractual amount of the acquired Trade Receivables and Other Financial Assets was ₹ 17.07 Crores against which no provision had been considered since fair value of the acquired Receivables were equal to carrying value as on the date of acquisition.

D. The Fair Value of identifiable assets acquired and liabilities assumed as on the acquisition date:

Particulars	Amount
Property, Plant and Equipment	11,689.69
Capital Work-In-Progress	218.78
Intangible assets	2,715.88
Other Non-Current Assets	1,604.43
Inventories	246.88
Trade and Other receivables	16.21
Other Financial Assets	0.86
Other Current Assets	30.49
Total Assets	16,523.22
Non-Current Borrowings	10,189.00
Current Borrowings	497.55
Provisions	28.67
Trade Payables	806.05
Other Financial Liabilities	33.19
Other Current Liabilities	303.97
Total Liabilities	11,858.43
Total Fair Value of the Net Assets	4,664.79

E. Amount recognised directly in other equity (Capital Reserve):

Particulars	Amount
Fair value of the net assets acquired	4,664.79
Less: Fair value of consideration transferred	4,625.00
Capital Reserve	39.79

F. Acquisition related costs

During the previous year acquisition related costs of ₹ 5.57 Crores had been recognised under Miscellaneous Expenses and Rates and Taxes in the Statement of Profit and Loss. The stamp duty paid/payable on transfer of the assets amounting to ₹ 226.28 Crores had been charged to the Statement of Profit and Loss and had been shown as an exceptional item during the previous year.

G. The Company runs an integrated operation with material movement across geographies and a common sales organization responsible for existing business as well as acquired business. Therefore, separate sales information for the acquired business is not exactly available and accordingly disclosures for revenue and profit/ loss of the acquired business since acquisition date have not been made.

NOTE 42: ACQUISITION OF IDENTIFIED CEMENT UNITS OF JAL AND JCCL (Ind AS 103) (Continued)

Further, it is impracticable to provide revenue and profit/loss of the combined entity for the previous year as though the acquisition date had been April 01, 2017 since these amounts relating to the acquired business for the period prior to the acquisition date are not readily available with the Company.

NOTE 43: EMPLOYEE BENEFITS (Ind AS 19)

A. Defined Benefit Plans:

(a) Gratuity:

The gratuity payable to employees is based on the employee's service and last drawn salary at the time of leaving the services of the Group and is in accordance with the Rules of the Group for payment of gratuity.

Inherent Risk

The plan is defined benefit in nature which is sponsored by the Group and hence it underwrites all the risks pertaining to the plan. In particular, this exposes the Group to actuarial risk such as adverse salary growth, change in demographic experience, inadequate return on underlying plan assets. This may result in an increase in cost of providing these benefits to employee in future. Since the benefits are lump sum in nature the plan is not subject to any longevity risks.

(b) Pension:

The Group considers pension for some of its employees at senior management based on the period of service and contribution for the Group.

(c) Post-Retirement Medical Benefits:

The Company provides post-retirement medical benefits to certain ex-employees who were transferred under the Scheme of arrangement for acquiring Larsen & Toubro cement business and eligible for such benefits from earlier Company.

									₹ in Crores
		As at March 31, 2019				As at March 31, 2018			
Particulars		Grat	uity		Post-	Grat	uity		Post-
		Funded	Others	Pension	Retirement Medical Benefits	Funded	Others	Pension	Retirement Medical Benefits
(i)	Change in defined benefit obligation								
	Balance at the beginning of the year	451.75	22.95	7.57	0.58	407.33	20.49	7.88	0.61
	Effect of Loss of Control in Subsidiary	-	-	-	-	-	(0.19)	-	-
	Adjustment of:								
	Current Service Cost	36.45	3.30	-	-	33.29	2.95	-	-
	Past Service Cost	-	0.67	-	-	2.12	-	-	-
	Interest Cost	33.87	1.05	0.55	0.04	29.13	0.90	0.48	0.04
	Actuarial (gains) losses recognised in Other Comprehensive Income:								
	– Change in Financial Assumptions	11.61	(1.90)	0.07	0.01	(16.65)	0.05	(0.27)	(0.02)
	- Change in Demographic Assumptions	(0.05)	-	(0.24)	(0.01)	(5.27)	-	-	-
	– Experience Changes	6.36	0.71	0.05	0.01	(8.53)	(0.36)	0.39	0.01
	Benefits Paid	(28.08)	0.04	(0.91)	(0.06)	(22.30)	(0.89)	(0.91)	(0.06)
	Obligation transferred from JAL/JCCL/ UNCL	8.64	-	-	-	32.63	-	_	-
	Balance at the end of the year	520.56	26.82	7.09	0.57	451.75	22.95	7.57	0.58

₹ in Crores

₹ in Crores

NOTE 43: EMPLOYEE BENEFITS (Ind AS 19) (Continued)

			As at Ma	rch 31, 20	19		As at Ma	rch 31, 20	18
		Grat	uity		Post-	Grat	uity		Post-
Parti	culars	Funded	Others	Pension	Retirement Medical Benefits	Funded	Others	Pension	Retirement Medical Benefits
(ii)	Change in Fair Value of Assets								
	Balance at the beginning of the year	497.64	-	-	-	431.70	-	-	_
	Expected Return on Plan Assets	37.37	-	-	-	30.96	-	-	-
	Re measurements due to: Actual Return on Plan Assets less interest on Plan Assets	2.72	-	-	-	7.31	-	-	-
	Contribution by the employer	36.93	-	-	-	22.30	-	-	-
	Benefits Paid	(28.08)	-	-	-	(22.30)	-	-	-
	Assets transferred from JAL/JCCL/ UNCL	3.85	-	-	-	27.67	-	-	-
	Balance at the end of the year	550.43	-	-	-	497.64	-	-	-
(iii)	Net Asset/(Liability) recognised in								
	the Balance Sheet	(500 5 ()	(0(00)	(5.00)	(0.57)		(00.05)		(0.50)
	Present value of Defined Benefit	(520.56)	(26.82)	(7.09)	(0.57)	(451.75)	(22.95)	(7.57)	(0.58)
	Obligation Fair Value of Plan Assets	550.43			_	497.64			
	Net Asset/(Liability) in the Balance	29.87	(26.82)	(7.09)	(0.57)	477.04	(22.95)	(7.57)	(0.58)
	Sheet	27.07	(20.02)	(7.07)	(0.07)	40.07	(22.70)	(7.07)	(0.00)
(iv)	Expenses recognised in the Consolidated Statement of Profit and								
	Loss Current Service Cost	36.45	3.30			33.29	2.95		
	Past Service Cost	30.43	0.67	-	-	2.12	2.70	-	
	Interest Cost	- 33.87	1.05	- 0.55	- 0.04	2.12	0.90	0.48	0.04
	Expected Return on Plan Assets	(37.37)	- 1.05	0.55	0.04	(30.96)	0.70	0.40	0.04
	Total Expense	32.95	5.02	0.55	0.04	33.58	3.85	0.48	0.04
	Less: Transferred to Pre-operative					(0.15)			
	Expenses					(0.10)			
	Amount charged to the Consolidated	32.95	5.02	0.55	0.04	33.43	3.85	0.48	0.04
	Statement of Profit and Loss								
(v)	Re-measurements recognised in								
	Other Comprehensive Income (OCI):								
	Changes in Financial Assumptions	11.61	(1.90)	0.07	0.01	(16.65)	0.05	(0.27)	(0.02)
	Changes in Demographic	(0.05)	-	(0.24)	(0.01)	(5.27)	-	-	-
	Assumptions Experience Adjustments	6.36	0.71	0.05	0.01	(8.53)	(0.36)	0.39	0.01
	Actual return on Plan assets less	(2.72)	0.71	0.05	0.01	(7.31)	(0.30)	0.37	0.01
	interest on plan assets	(2.72)	-		-	(7.31)	-	_	-
	Amount recognised in Other Comprehensive Income (OCI):	15.20	(1.19)	(0.12)	0.01	(37.76)	(0.31)	0.12	(0.01)

UltraTech Cement Limited 240 | Annual Report 2018-19

NOTE 43: EMPLOYEE BENEFITS (Ind AS 19) (Continued)

		As at March 31, 2019			As at March 31, 2018				
		Grat	tuity		Post-	Grat	tuity		Post-
Parti	iculars	Funded	Others	Pension	Retirement Medical Benefits	Funded	Others	Pension	Retirement Medical Benefits
(vi)	Maturity profile of defined benefit obligation:								
	Within the next 12 months	60.10	3.38	0.97	0.06	52.05	2.90	0.07	0.06
	Between 1 and 5 years	172.24	6.48	3.33	0.24	150.40	6.52	0.28	0.24
	Between 5 and 10 years	181.38	9.46	2.63	0.23	165.75	6.28	0.27	0.23
	10 Years and above	859.68	36.30	4.44	0.52	763.40	21.63	0.84	0.61
(vii)	Sensitivity analysis for significant assumptions:* Increase/(Decrease) in present value of defined benefits obligation at the end of the year								
	1% increase in discount rate	(43.58)	(2.21)	(0.34)	(0.03)	(37.50)	(2.10)	(0.49)	(0.04)
	1% decrease in discount rate	50.85	2.57	0.37	0.04	43.64	2.48	0.55	0.04
	1% increase in salary escalation rate	50.04	2.54	-	-	43.01	2.42	-	-
	1% decrease in salary escalation rate	(43.74)	(2.22)	-	-	(37.68)	(2.09)	-	-
	1% increase in employee turnover rate	(14.69)	0.03	-	-	(12.24)	(0.20)	-	-
	1% decrease in employee turnover rate	16.11	(0.05)	-	-	14.41	0.22	-	-
(viii)	The major categories of plan assets as a percentage of total plan @								
	Insurer Managed Funds	100%	N.A.	N.A.	N.A.	100%	N.A.	N.A.	N.A
(ix)	Actuarial Assumptions:								
	Discount Rate (p.a.)	7.65- 7.79%	-5 11.28%	7.65%	7.65%	7.90%	3.2- 10.5%	7.90%	7.90%
	Turnover Rate	1.5% to 8.00%	1-12%	-	-	1.5% to 8.00%	1-12%	-	-
	Mortality tables	Indian Assured Lives Mortality (2012- 14)/ (2006- 08)	**	table	mortality adjusted itably	Indian Assured Lives Mortality (2006- 08)	**	table ra	mortality ated down years
	Salary Escalation Rate (p.a.)	7.00- 8.00%	5.5- 10%	-	-	8.00%	5-10%	-	-

NOTE 43: EMPLOYEE BENEFITS (Ind AS 19) (Continued)

Particulars		As at March 31, 2019				As at March 31, 2018												
		Gratuity			Post-	Grat	tuity		Post-									
				Pension	Retirement			Pension	Retirement									
		Funded											Felision	Medical	Funded	Others		Medical
					Benefits				Benefits									
	Retirement age:																	
	Management -	60 Yrs.	55-60	-	-	60 Yrs.	55-60	-	-									
	Non-Management-	58 Yrs.	Yrs.			58 Yrs.	Yrs.											
(x)	Weighted Average duration of	9.0-	5.5-	6.5 Yrs.	6.1 Yrs.	8.9 Yrs.	6.4-	7.0 Yrs.	6.5 Yrs.									
	Defined benefit obligation	11.0	11.86				13.0											
		Yrs.	Yrs.				Yrs.											

* These Sensitivities have been calculated to show the movement in defined benefit obligation in isolation and assuming there are no other changes in market conditions at the accounting date. There have been no changes from the previous periods in the methods and assumptions used in preparing the sensitivity analyses.

^a The plan does not invest directly in any property occupied by the Group nor in any financial securities issued by the Group.

** GA 1983 Mortality Table/UK Mortality Table AM92 [UK] & Indian Assured Lives Mortality (2006-08) Ult table

(xi) Discount Rate:

The discount rate is based on the prevailing market rates of Indian government securities for the estimated term of obligations.

(xii) Salary Escalation Rate:

The estimates of future salary increases are considered taking into account inflation, seniority, promotion and other relevant factors.

(xiii) Asset Liability matching strategy:

The money contributed by the Group to the Gratuity fund to finance the liabilities of the plan has to be invested.

The trustees of the plan have outsourced the investment management of the fund to an insurance company. The insurance company in turn manages these funds as per the mandate provided to them by the trustees and the asset allocation which is within the permissible limits prescribed in the insurance regulations. Due to the restrictions in the type of investments that can be held by the fund, it is not possible to explicitly follow an asset liability matching strategy.

There is no compulsion on the part of the Group to fully prefund the liability of the Plan. The Group's philosophy is to fund these benefits based on its own liquidity and the level of underfunding of the plan.

(xiv) The Group's expected contribution during next year is ₹ Nil Crores (March 31, 2018 ₹ Nil Crores).

NOTE 43: EMPLOYEE BENEFITS (Ind AS 19) (Continued)

(d) Provident Fund:

The Company is liable for any shortfall in the fund assets based on the Government specified rate of return. Such shortfall, if any, is recognised in the Statement of Profit and Loss as an expense in the year of incurring the same.

Amount recognized as an expense under the head "Contribution to Provident and other Funds" of Statement of Profit and Loss ₹ 94.93 Crores (March 31, 2018 ₹ 86.76 Crores).

The actuary has provided for a valuation and based on the below provided assumptions there is no interest shortfall as at March 31, 2019 and March 31, 2018.

			₹ in Crores
	Particulars	As at March 31, 2019	As at March 31, 2018
(a)	Plan Assets at Fair Value	1,196.03	957.22
(b)	Present value of defined benefit obligation at year end	1,193.89	956.96
(c)	Liability recognised in Balance Sheet	NIL	NIL
(d)	Assumptions used in determining the present value obligation of interest rate guarantee under the Deterministic Approach		
	Government of India bond yield for the outstanding term of liabilities	7.65%	7.90%
	Remaining term of the maturity of Investment Portfolio	13.72 Yrs.	13.85 Yrs.
	Discount Rate for the remaining term of the maturity of Investment Portfolio	8.56%	8.63%
	Expected Guaranteed Interest Rate	8.65%	8.55%

- B. Amount recognized as an expense in respect of Compensated Absences is ₹ 25.89 Crores (March 31, 2018
 ₹ 15.87 Crores).
- C. Amount recognized as expense for other long term employee benefits is ₹ 0.96 Crores (March 31, 2018 ₹ 0.87 Crores).

NOTE 44: SEGMENT REPORTING (Ind AS 108)

The Group is exclusively engaged in the business of cement and cement related products. As per Ind AS 108 "Operating Segments", specified under Section 133 of the Companies Act, 2013, there are no reportable segments applicable to the Group.

The Group's revenue from continuing operations from external customers by location of operations and information about its non-current assets by location of assets are detailed below.

Particulars	Revenue fro Custo	om External omers	Non-Current Assets		
	Year Ended March 31, 2019		As at March 31, 2019	As at March 31, 2018	
India (Country of Domicile)	34,814.85	28,618.92	47,758.82	41,642.66	
Others	1,959.84	1,922.26	2,313.81	2,252.28	
Total	36,774.69	30,541.18	50,072.63	43,894.94	

NOTE 45: RELATED PARTY DISCLOSURES (Ind AS 24)

Names of Related Parties with whom transactions were carried out during the year:

Name of Related Party	Relationship
Grasim Industries Limited	Holding Company
Samruddhi Swastik Trading and Investments Limited	Fellow Subsidiary
Aditya Birla Sun Life Insurance Company Limited (formerly known as Birla Sun Life Insurance Company Limited)	Fellow Subsidiary
Aditya Birla Health Insurance Limited	Fellow Subsidiary
ABNL Investment Limited	Fellow Subsidiary
Aditya Birla Renewable SPV 1 Limited	Associate
Bhaskarpara Coal Company Limited	Joint Venture
Ultratech Provident Fund	Post-Employment Benefit Plan
Bharucha & Partners	Entity Controlled by Key Management Personnel
Dave Girish & Company	Entity Controlled by Key Management Personnel
Mr. Kumar Mangalam Birla – Non-Executive Chairman	Key Management Personnel (KMP)
Mrs. Rajashree Birla – Non-Executive Director	Key Management Personnel (KMP)
Mr. D.D. Rathi – Non-Executive Director (Till July 27, 2018)	Key Management Personnel (KMP)
Mr. 0.P Puranmalka - Non-Executive Director	Key Management Personnel (KMP)
Mr. Arun Adhikari – Independent Director	Key Management Personnel (KMP)
Mr. G.M. Dave - Independent Director	Key Management Personnel (KMP)
Mrs. Alka Bharucha - Independent Director	Key Management Personnel (KMP)
Mrs. Sukanya Kripalu - Independent Director	Key Management Personnel (KMP)
Mr. S.B. Mathur - Independent Director	Key Management Personnel (KMP)
Mrs. Renuka Ramnath - Independent Director	Key Management Personnel (KMP)
Mr. K.K. Maheshwari - Managing Director	Key Management Personnel (KMP)
Mr. K. C. Jhanwar – Deputy Managing Director (w.e.f. October 19, 2018)	Key Management Personnel (KMP)
Mr. Atul Daga - Whole-time Director and CFO	Key Management Personnel (KMP)
Mrs. Kritika Daga	Relative of KMP (Wife of Mr. Atul Daga)

(a) The following transactions were carried out with the related parties in the ordinary course of business:

		₹ in Crores
Nature of Transaction/Relationship	Year Ended March 31, 2019	Year Ended March 31, 2018
Sale of Goods:		
Holding Company	16.09	11.73
Fellow Subsidiary	-	0.02
Total	16.09	11.75
Purchase of Goods:		
Holding Company	2.69	1.93
Fellow Subsidiary	-	0.01
Associate	12.66	0.20
Total	15.35	2.14

NOTE 45: RELATED PARTY DISCLOSURES (Ind AS 24) (Continued)

₹ in Crores

Nature of Transaction/Relationship	Year Ended March 31, 2019	Year Ended March 31, 2018
Purchase of Fixed Assets		
Fellow Subsidiary	0.24	-
Services received from:		
Holding Company	1.77	1.16
Fellow Subsidiary	12.33	7.33
КМР	35.89	38.40
Entity Controlled by KMP	0.04	0.03
Relative of KMP	0.27	0.26
Total	50.30	47.18
Services rendered to:		
Holding Company	1.22	0.11
Dividend Paid		
Holding Company	173.60	165.34
Contribution to:		
Post-Employment Benefit Plan	129.79	102.43

(b) Outstanding balances:

Nature of Transaction/Relationship	As at	As at
Nature of fransaction/ Netationship	March 31, 2019	March 31, 2018
Loans and Advances:		
Holding Company	0.30	0.79
Fellow Subsidiary	7.68	5.31
Joint Venture	2.49	2.49
Total	10.47	8.59
Trade Receivables:		
Holding Company	0.99	1.94
Trade Payables:		
Holding Company	0.27	0.21
Associate	0.57	0.19
Total	0.84	0.40
Deposit:		
KMP (Pending Shareholder's Approval)	3.59	-
Relative of KMP	5.00	5.00
Total	8.59	5.00
Corporate Guarantees:		
Joint Ventures	4.00	4.00

₹ in Crores

NOTE 45: RELATED PARTY DISCLOSURES (Ind AS 24) (Continued)

(c) Compensation of KMP of the Company:

Nature of transaction	Year Ended March 31, 2019	Year Ended March 31, 2018
Short-term employee benefits	17.54	16.83
Post – employment benefits	1.24	0.67
Share based payment	1.79	1.13
Total compensation paid to KMP	20.57	18.63

Based on the recommendation of the Nomination, Remuneration and Compensation Committee, all decisions relating to the remuneration of the Directors are taken by the Board of Directors of the Company, in accordance with shareholder's approval, wherever necessary.

Compensation paid for the year ended March 31, 2019 includes remuneration paid to Mr. K.C. Jhanwar, Deputy Managing Director, which is subject to shareholders approval in ensuing Annual general meeting.

The Company is a member of Aditya Birla Management Corporation Private Limited (ABMCPL), a company limited by guarantee formed for the purpose of its members to mutually avail and share common facilities, expertise and other support on an arms' length basis. The transactions between the Company and ABMCPL are approved by the Audit Committee and during the year the amount spent on such transactions is ₹ 172.69 Crores.

Terms and Conditions of transactions with Related Parties:

The sales to and purchases from related parties are made in the normal course of business and on terms equivalent to those that prevail in arm's length transactions. Outstanding balances at the year-end are unsecured and interest free and settlement occurs in cash. There have been no guarantees provided or received for any related party receivables or payables.

For the year ended March 31, 2019, the Group has not recorded any impairment of receivables relating to amounts owed by related parties. This assessment is undertaken each financial year through examining the financial position of the related party and the market in which the related party operates.

NOTE 46: INCOME TAXES (Ind AS 12)

(i) Reconciliation of effective tax rate:

		In %
Particulars	Year ended	Year ended
	March 31, 2019	March 31, 2018
Applicable tax rate	34.94	34.61
Effect of Tax Exempt Income	(0.47)	(0.36)
Effect of Non-Deductible expenses	1.28	1.02
Effect of Allowances for tax purpose	(3.21)	(2.16)
Effect of Tax paid at a lower rate	(1.38)	(0.99)
Effect of Previous year adjustments	(0.12)	(1.02)
Effect of changes in Tax rate	-	1.26
Effect of Lower Jurisdiction Tax Rate	(0.70)	-
Others	0.93	0.25
Effective Tax Rate	31.28	32.61

(ii) At March 31, 2019 a deferred tax liability of ₹ 60.36 Crores (March 31, 2018 ₹ 48.88 Crores) in respect of temporary differences related to undistributed profit in subsidiaries has not been recognized because the Group controls the dividend policy of its subsidiaries and management is satisfied that they are not expecting to distribute profit in the foreseeable future.

NOTE 46: INCOME TAXES (Ind AS 12) (Continued)

(iii) The Company has not recognized Deferred Tax Assets on the unabsorbed depreciation, business losses and other temporary differences amounting to ₹ 670.04 Crores in respect of a Subsidiary, since it is not probable that future taxable income will be available wherein such deferred tax assets can be realized in normal course of business.

NOTE 47 - EARNINGS PER SHARE (EPS) (Ind AS 33)

			₹ in Crores
Pa	rticulars	Year Ended	Year Ended
IC		March 31, 2019	March 31, 2018
Α.	Basic EPS:		
	(i) Net Profit attributable to Equity Shareholders	2,434.72	2,222.17
	(ii) Weighted average number of Equity Shares outstanding (Nos.)	274,632,160	274,543,934
	(iii) Less: Treasury Shares acquired by the Company under Trust	(202,022)	-
	(iv) Weighted average number of Equity Shares outstanding for calculation of	274,430,138	274,543,934
	Basic EPS		
	Basic EPS (₹) (i)/(iv)	88.72	80.94
В.	Diluted EPS:		
	(i) Weighted average number of Equity Shares Outstanding (Nos.)	274,430,138	274,543,934
	(ii) Add: Potential Equity Shares on exercise of options (Nos.)	79,361	69,787
	(iii) Weighted average number of Equity Shares Outstanding for calculation of	274,509,499	274,613,721
	Dilutive EPS (i + ii)		
	Diluted EPS (₹) {(A) (i)/(B) (iii)}	88.69	80.92

NOTE 48: SUMMARISED FINANCIAL INFORMATION OF INDIVIDUALLY IMMATERIAL ASSOCIATES AND JOINT VENTURE

The Company's interests in below mentioned associates and joint venture are accounted for using the equity method in the consolidated financial statements. The summarized financial information below represents amounts shown in the associate's financial statements prepared in accordance with Ind AS adjusted by the Company for equity accounting purposes:

Madanpur (North) Coal Company Private Limited:

Particulars	Year ended March 31, 2019	Year ended March 31, 2018
Profit or Loss from continuing Operations	0.01	(0.10)
Post-tax Profit or Loss from discontinued Operations	-	_
Other Comprehensive Income	-	-
Total Comprehensive Income	0.01	(0.10)

Aditya Birla Renewable SPV 1 Limited:

Particulars	Year ended March 31, 2019	Year ended March 31, 2018
Profit or Loss from continuing Operations	0.54	(0.04)
Post-tax Profit or Loss from discontinued Operations	-	-
Other Comprehensive Income	(0.02)	-
Total Comprehensive Income	0.52	(0.04)

₹ in Crores

NOTE 48: SUMMARISED FINANCIAL INFORMATION OF INDIVIDUALLY IMMATERIAL ASSOCIATES AND JOINT VENTURE (Continued)

Bhaskarpara Coal Company Limited:

Particulars	Year ended March 31, 2019	Year ended March 31, 2018
Profit or Loss from continuing Operations	0.01	0.01
Post-tax Profit or Loss from discontinued Operations	-	-
Other Comprehensive Income	-	-
Total Comprehensive Income	0.01	0.01

NOTE 49: AUDITORS' REMUNERATION INCLUDING REMUNERATION FOR SUBSIDIARIES' AUDITORS (EXCLUDING SERVICE TAX/GST) AND EXPENSES

Particulars	Year Ended March 31, 2019	Year Ended March 31, 2018
(a) Statutory Auditors:		
Audit fees (including Quarterly Limited Reviews)	4.49	3.60
Tax audit fees	0.26	0.25
Fees for other services	0.28	0.12
Expenses reimbursed	0.12	0.12
(b) Cost Auditors:		
Audit fees	0.26	0.19
Fees for other services (March 31, 2019 ₹ 3,000/-)	0.00	-
Expenses reimbursed	0.04	0.01

NOTE 50:

The following expenses are included in the different heads of expenses in the Consolidated Statement of Profit and Loss:

Particulars	Year Er	nded March 3	1, 2019	Year Ended March 31, 2018		
	Raw Materials Consumed	Power and Fuel Consumed		Raw Materials Consumed	Power and Fuel Consumed	Total
Stores and Spares Consumed	110.84	52.05	162.89	113.06	56.81	169.87
Royalty and Cess	1,036.47	-	1,036.47	748.52	_	748.52

NOTE 51: SHARE BASED PAYMENTS (Ind AS 102)

The Group has granted 207,030 options (including Restricted Stock units and Share Appreciation Rights) to its eligible employees in various ESOS Schemes, details are as under:

Particulars	Tranche I	Tranche II	Tranche III	Tranche IV*	Tranche V*	Tranche VI
Nos. of Options	99,010	69,060	60,403	88,907	8,199	7,890
Vesting Plan	Graded Vesting - 25% every year	Graded Vesting - 25% every year	Graded Vesting - 25% every year	As per the Terms of	As per the Terms of	Graded Vesting - 25% every year
Exercise Period	5 Years from the date of Vesting	5 Years from the date of Vesting	5 Years from the date of Vesting	Scheme	Scheme	5 Years from the date of Vesting
Grant Date	23.08.2007	25.01.2008	08.09.2010	20.09.2010	20.09.2010	01.06.2012
Exercise Price (₹ per share)	606	794	655	709	1,061	974
Fair Value on the date of Grant of Option (₹ per share)	502	404	547	447	281	762
Method of Settlement	Equity	Equity	Equity	Equity	Equity	Equity

A. Employee Stock Option Scheme (ESOS 2006):

* Issued to Employees of erstwhile Samruddhi Cement Limited (SCL) option holders pursuant to Scheme of Amalgamation of SCL with the Group.

B. Employee Stock Option Scheme (ESOS 2013) including Stock options and Restricted Stock Units (RSU):

	Tra	nche l	Tranche II		Tranche III	
Particulars	RSU	Stock Options	RSU	Stock Options	RSU	Stock Options
Nos. of Options	84,056	237,953	12,313	34,859	2,218	6,280
Vesting Plan	100% on 19.10.2016	Graded Vesting - 25% every year after 1 year from date of grant, subject to achieving performance targets	100% on 18.10.2017	Graded Vesting - 25% every year after 1 year from date of grant, subject to achieving performance targets	100% on 28.01.2018	Graded Vesting - 25% every year after 1 year from date of grant, subject to achieving performance targets
Exercise Period	e Period 5 Years 5 Years from from the the date of date of Vesting		5 Years from the date of Vesting	5 Years from the date of Vesting	5 Years from the date of Vesting	5 Years from the date of Vesting
Grant Date	19.10.2013	19.10.2013	18.10.2014	18.10.2014	28.01.2015	28.01.2015
Exercise Price (₹ per share)	ise Price (₹ per share) 10 1,965		10	2,318	10	3,122
Fair Value on the date of Grant of Option (₹ per share)	t of Option		2,241	870	3,048	1,207
Method of Settlement	Equity	Equity	Equity	Equity	Equity	Equity

	Tranche		Tra	nche V	Trai	nche VI
Particulars	RSU	Stock Options	RSU	Stock Options	RSU	Stock Options
Nos. of Options	9,059	25,645	5,313	15,042	10,374	29,369
Vesting Plan	100% on 19.10.2018	Graded Vesting - 25% every year after 1 year from date of grant, subject to achieving performance targets	100% on 13.04.2019	Graded Vesting - 25% every year after 1 year from date of grant, subject to achieving performance targets	100% on 27.01.2020	Graded Vesting - 25% every year after 1 year from date of grant, subject to achieving performance targets
Exercise Period	5 Years from the date of Vesting	5 Years from the date of Vesting	5 Years from the date of Vesting	5 Years from the date of Vesting	5 Years from the date of Vesting	5 Years from the date of Vesting
Grant Date	19.10.2015	19.10.2015	13.04.2016	13.04.2016	27.01.2017	27.01.2017
Exercise Price (₹ per share)	10	2,955	10	3,167	10	3,681
Fair Value on the date of Grant of Option (₹ per share)	2,897	1,728	3,108	1,810	3,608	2,080
Method of Settlement	Equity	Equity	Equity	Equity	Equity	Equity

NOTE 51: SHARE BASED PAYMENTS (Ind AS 102) (Continued)

C. Employee Stock Option Scheme (ESOS 2018) including Stock options, Restricted Stock Units (RSU) and Stock Appreciation Rights Scheme – 2018 (SAR 2018) including Stock options and RSU

Particulars	Tranche I (I	ESOS, 2018)	Tranche I (SAR, 2018)		
Particulars	RSU	Stock Options	RSU	Stock Options	
Nos. of Options	43,718	1,58,304	1,084	3,924	
Vesting Plan	100% on 18.12.2021	Graded Vesting - 25% every year after 1 year from date of grant, subject to achieving performance targets	100% on 18.12.2021	Graded Vesting - 25% every year after 1 year from date of grant, subject to achieving performance targets	
Exercise Period	5 Years from the date of Vesting	5 Years from the date of Vesting	3 Years from the date of Vesting	3 Years from the date of Vesting	

Particulars	Tranche I (I	ESOS, 2018)	Tranche I (SAR, 2018)		
Particulars	RSU	Stock Options	RSU	Stock Options	
Grant Date	18.12.2018	18.12.2018	18.12.2018	18.12.2018	
Exercise Price (₹ per share)	10	4,009.30	10	4,009.30	
Fair Value on the date of Grant of Option (₹ per share)	3,942	1,476	3,946	1,539	
Method of Settlement	Equity	Equity	Cash	Cash	

NOTE 51: SHARE BASED PAYMENTS (Ind AS 102) (Continued)

D. Movement of Options Granted including RSU along with weighted average exercise price (WAEP):

Particulars	As at Marc	h 31, 2019	As at March 31, 2018		
	Nos.	WAEP (₹)	Nos.	WAEP (₹)	
Outstanding at the beginning of the year	144,499	2,171.13	251,577	1,880.59	
Granted during the year	202,022	3,143.84	-	-	
Exercised during the year	(28,735)	1,585.05	(106,079)	1,482.43	
Forfeited during the year	(812)	568.53	(999)	2,134.23	
Outstanding at the end of the year	316,974	2,848.32	144,499	2,171.13	
Options exercisable at the end of the year	73,273	2,394.44	74,262	2,090.76	

The weighted average share price at the date of exercise for options was ₹ 3,844.48 per share (March 31, 2018 ₹ 4,123.18 per share) and weighted average remaining contractual life for the share options outstanding as at March 31, 2019 was 4.6 years (March 31,2018: 3.9 years).

The Company has granted 5,008 SAR to its employees during the year with a weighted average exercise price of ₹ 3,143.64 per share and weighted average fair value of ₹ 2,060 per share. The weighted average remaining contractual life for SAR is 5.3 years.

The exercise price for outstanding options and SAR is $\mathbf{\overline{t}}$ 10 per share for RSU's and ranges from $\mathbf{\overline{t}}$ 655 per share to $\mathbf{\overline{t}}$ 4,099 per share for options.

E. Fair Valuation:

202,022 options were granted during the year. Weighted Average Fair value of the options granted during the year is ₹ 2,009.83 per share (March 31, 2018 - ₹ Nil per share).

The fair value of options has been done by an independent firm of Chartered Accountants on the date of grant using the Black-Scholes Model.

The Key assumptions in the Black-Scholes Model for calculating fair value as on the date of grant:

(a) For ESOS 2006:

1.	Risk Free Rate	-	8% (Tranche I-V), 8.14% (Tranche VI)
2.	Option Life	-	Vesting period (1 Year) + Average of exercise period
3.	Expected Volatility*	-	Tranche-I: 0.49, Tranche-II: 0.52,Tranche-III: 0.30, Tranche-IV: 0.30, Tranche-V: 0.30, Tranche-VI: 0.25
,	Francista d'Oraci the in Divident d		0.00/

4. Expected Growth in Dividend - 20%

NOTE 51: SHARE BASED PAYMENTS (Ind AS 102) (Continued)

(b) For ESOS 2013:

	1.	Risk Free Rate	-	8.5% (Tranche I), 7.8% (Tranche II-III), 8.56% (Tranche IV) 7.6% (Tranche V), 6.74% (Tranche VI)
	2.	Option Life	-	(a) For Options – Vesting period (1 Year) + Average of exercise period(b) For RSU – Vesting period (3 Years) + Average of exercise period
	3.	Expected Volatility*	-	Tranche-I: 0.29, Tranche-II: 0.27, Tranche-III: 0.28, Tranche-IV: 0.60 Tranche-V: 0.60, Tranche-VI: 0.61
	4.	Expected Growth in Dividend	-	Tranche -1: 20%, Tranche II-III: 15%, Tranche-IV: 5%, Tranche-V: 5%, Tranche-VI: 5%
(c)	For	ESOS 2018:		
	1.	Risk Free Rate	-	7.47% (Tranche I)

- 2. Option Life
 (a) For Options Vesting period (1 Year) + Average of exercise period
 (b) For RSU Vesting period (3 Years) + Average of exercise period
- 3. Expected Volatility* Tranche-I: 0.24
- 4. Dividend Yield- Tranche -I: 0.46%

* Expected volatility on the Company's stock price on National Stock Exchange based on the data commensurate with the expected life of the options/RSU's up to the date of grant.

The fair value of SAR has been done by an independent firm of Chartered Accountants on the date of grant using the Binomial Tree model.

The Key assumptions in the Binomial Tree Model for calculating fair value as on the date of grant:

(d) For ESOS – SAR - 2018:

1.	Risk Free Rate	-	7.47% (Tranche I)		
2.	Option Life	-	 (a) For Options - Vesting period (1 Year) + Average of exercise period (b) For RSU - Vesting period (3 Years) + Average of exercise period 		
3.	Expected Volatility*	-	Tranche-I: 0.25		
4.	Dividend Yield	-	Tranche -I: 0.46%		
* Expected veletility on the Company's stack price on National Stack Exchange based on the data					

* Expected volatility on the Company's stock price on National Stock Exchange based on the data commensurate with the expected life of the options/RSU's up to the date of grant.

F. Details of Liabilities arising from Company's cash settled share based payment transactions:

		₹ in Crores
Particulars	March 31, 2019	March 31, 2018
Other non-current liabilities	0.09	-
Other current liabilities	0.04	-
Total carrying amount of liabilities	0.13	-

₹ in Crores

NOTE 52 (A): CLASSIFICATION OF FINANCIAL ASSETS AND LIABILITIES (Ind AS - 107)

	As at Marc	As at March 31, 2019		As at March 31, 2018		
Particulars	Carrying Value	Fair Value	Carrying Value	Fair Value		
Financial Assets at amortised cost						
Trade Receivables	2,531.43	2,531.43	2,220.63	2,220.63		
Loans	1,307.03	1,307.03	238.02	238.02		
Cash and Bank Balances	707.17	707.17	219.07	219.07		
Other Financial Assets	852.57	852.57	479.31	479.31		
Financial Assets at fair value through profit or loss						
Investments	2,902.65	2,902.65	5,436.09	5,436.09		
Fair Value Hedging Instruments						
Derivative Assets	99.05	99.05	121.52	121.52		
Total	8,399.90	8,399.90	0 8,714.64 8,71			
Financial liabilities at amortised cost						
Non-Convertible Debentures	2,535.00	2,462.79	2,575.00	2,509.35		
Term Loan from Banks	14,188.63	14,188.63	10,489.00	10,489.00		
Cash Credits/Working Capital Borrowing	81.76	81.76	770.47	770.47		
Commercial Papers	1,642.46	1,642.46	992.87	992.87		
Sales Tax Deferment Loan	438.77	438.77	289.68	289.68		
Trade Payables	2,845.55	2,845.55	2,384.87	2,384.87		
Preference Shares	1,000.10	1,000.10	1,000.10	1,000.10		
Other Financial Liabilities	1,981.66	1,981.66	1,824.74	1,824.74		
Foreign Currency Borrowings	2,931.63	2,931.63	3,363.10	3,363.10		
Fair Value Hedging Instrument						
Derivative Liability	0.15	0.15	28.27	28.27		
Total	27,645.71	27,573.50	23,718.10	23,652.45		

NOTE 52 (B): FAIR VALUE MEASUREMENTS (Ind AS 113)

The fair values of the financial assets and liabilities are included at the amount at which the instrument could be exchanged in an orderly transaction in the principal (or most advantageous) market at measurement date under the current market condition regardless of whether that price is directly observable or estimated using other valuation techniques.

The Group has established the following fair value hierarchy that categorises the values into 3 levels. The inputs to valuation techniques used to measure fair value of financial instruments are:

- Level 1: This hierarchy uses quoted (unadjusted) prices in active markets for identical assets or liabilities. The fair value of all bonds which are traded in the stock exchanges is valued using the closing price or dealer quotations as at the reporting date.
- Level 2: The fair value of financial instruments that are not traded in an active market (For example traded bonds, over the counter derivatives) is determined using valuation techniques which maximize the use of observable market data and rely as little as possible on company specific estimates. The mutual fund units are valued using the closing Net Asset Value. If all significant inputs required to fair value an instrument are observable, the instrument is included in Level 2.
- Level 3: If one or more of the significant inputs is not based on observable market data, the instrument is included in Level 3.

₹ in Crores

NOTE 52 (B): FAIR VALUE MEASUREMENTS (Ind AS 113) (Continued)

Particulars		Fair Value			
		As at	As at		
	Ma	rch 31, 2019	March 31, 2018		
Financial Assets at fair value through profit or loss					
Investments – Level 2		2,877.74	5,412.50		
Investments – Level 3		24.91	23.59		
Fair value Hedge Instruments					
Derivative assets – Level 2		99.05	121.52		
Total		3,001.70	5,557.61		
Fair value Hedge Instruments					
Derivative liability – Level 2		0.15	28.27		
Total		0.15	28.27		

The management assessed that cash and bank balances, trade receivables, loans, trade payables, cash credits, commercial papers and other financial assets and liabilities approximate their carrying amounts largely due to the short-term maturities of these instruments.

The following methods and assumptions were used to estimate the fair values:

- (a) The fair values of the quoted investments/units of mutual fund schemes are based on market price/net asset value at the reporting date.
- (b) The fair value of interest rate swaps is calculated as the present value of the estimated future cash flows based on observable yield curves and an appropriate discount factor.
- (c) The fair value of forward foreign exchange contracts is calculated as the present value determined using forward exchange rates and interest rate curve of the respective currencies.
- (d) The fair value of currency swap is calculated as the present value determined using forward exchange rates, currency basis spreads between the respective currencies, interest rate curves and an appropriate discount factor.
- (e) The fair value of foreign currency option contracts is determined using the Black Scholes valuation model.
- (f) The fair value of the remaining financial instruments is determined using discounted cash flow analysis. The discount rates used is based on management estimates.

The significant unobservable inputs used in the fair value measurement of the fair value hierarchy together with a quantitative sensitivity analysis as at March 31, 2019 and March 31, 2018 are as shown below:

Description of significant unobservable inputs to valuation:

Particulars	Valuation Technique	Significant unobservable inputs	Discounting Rate	Sensitivity of the input to fair value.
Investments in Unquoted instruments accounted for as fair value through Profit and Loss	DCF method	Average Cost of Borrowings to arrive at discount rate.	March 31, 2019: 8.50% March 31, 2018: 8.50%	0.5% (March 31 2018: 0.5%) increase/(decrease) would result in increase/(decrease) in fair value by ₹ (1.14) Crores (March 31, 2018: ₹ (0.35) Crores)

NOTE 52 (B): FAIR VALUE MEASUREMENTS (Ind AS 113) (Continued)

Reconciliation of Level 3 Fair Value Measurements:

Balance as at March 31, 2017	15.31
Add: Change in Value of Investment in Preference Shares measured at FVTPL	1.20
Add: Investment at Fair value on Loss of Control in Subsidiary	7.11
Add: Purchase of Investment during the year	0.02
Less: Sale of Investment during the year	(0.05)
Balance as at March 31, 2018	23.59
Add: Change in Value of Investment in Preference Shares measured at FVTPL	1.10
Add: Purchase of Investment during the year	20.24
Less: Sale of Investment during the year	(20.02)
Balance as at March 31, 2019	24.91

NOTE 53: FINANCIAL RISK MANAGEMENT OBJECTIVES (Ind AS 107)

The Group's principal financial liabilities, other than derivatives, comprises of borrowings, trade and other payables. The main purpose of these financial liabilities is to finance the Group's operations. The group's principal financial assets, other than derivatives include trade and other receivables, investments and cash and cash equivalents that derive directly from its operations.

The Group's activities expose it to market risk, liquidity risk and credit risk. Group's overall risk management focuses on the unpredictability of financial markets and seeks to minimise potential adverse effects on the financial performance of the group. The group uses derivative financial instruments, such as foreign exchange forward contracts, foreign currency option contracts, principal only swaps, cross currency swaps that are entered to hedge foreign currency risk exposure, interest rate swaps, coupon only swaps to hedge variable interest rate exposure and commodity fixed price swaps to hedge commodity price risks. Derivatives are used exclusively for hedging purposes and not as trading or speculative instruments.

Risk	Exposure Arising From	Measurement	Management
(I) Market Risk			
A. Foreign Currency Risk	Committed commercial transaction Financial asset and Liabilities not denominated in INR	Cash Flow Forecasting Sensitivity Analysis	(a) Forward foreign exchange contracts(b) Foreign currency options(c) Principal only/Currency swaps
B. Interest Rate Risk	Long Term Borrowings at variable rates Investments in Debt Schemes of Mutual Funds and Other Debt Securities	Sensitivity Analysis, Interest rate movements	(a) Interest Rate swaps, Coupon Only swaps(b) Portfolio Diversification

The several sources of risks which the group is exposed to and their management are given below:

₹ in Crores

Risk	Exposure Arising From	Measurement	Management
C. Commodity Price Risk	Movement in prices of commodities mainly Imported Thermal Coal and Pet Coke	Sensitivity Analysis, Commodity price tracking	(a) Commodity Fixed Prices (b) Swaps/Options
(II) Credit Risk	Trade receivables, Investments, Derivative financial instruments, Loans and Bank balances	Ageing analysis, Credit Rating	 (a) Diversification of mutual fund investments, (b) Credit limit & credit worthiness monitoring, (c) Criteria based approval process
(III) Liquidity Risks	Borrowings and Other Liabilities and Liquid Investments	Rolling cash flow forecasts Broker Quotes	 (a) Adequate unused credit lines and borrowing facilities (b) Portfolio Diversification

NOTE 53: FINANCIAL RISK MANAGEMENT OBJECTIVES (Ind AS 107) (Continued)

The Group has standard operating procedures and investment policy for deployment of surplus liquidity, which allows investment in debt securities and mutual fund schemes of debt categories only and restricts the exposure in equity markets.

Compliances of these policies & principles are reviewed by internal auditors on periodical basis.

The Corporate treasury team updates the Audit Committee on a quarterly basis about the implementation of the above policies. It also updates to the Internal Risk Management Committee of the Group on periodical basis about the various risks to the business and status of various activities planned to mitigate the risks.

(I) Market Risk:

Market risk is the risk of loss of future earnings, fair values or future cash flows that may result from a change in the price of a financial instrument. The value of a financial instrument may change as a result of changes in the interest rates, foreign currency exchange rates, commodity prices, equity prices and other market changes that affect market risk sensitive instruments. Market risk is attributable to all market risk sensitive financial instruments including investments and deposits, foreign currency receivables, payables and borrowings.

A. Foreign Currency Risk:

Foreign currency risk is the risk of impact related to fair value or future cash flows of an exposure in foreign currency, which fluctuate due to changes in foreign exchange rates. The Company's exposure to the risk of changes in foreign exchange rates relates primarily to the foreign currency borrowings, import of fuels, raw materials & spare parts, capital expenditure, exports of cement and the Company's net investments in foreign subsidiaries.

When a derivative is entered into for the purpose of being a hedge, the Company negotiates the terms of those derivatives to match the terms of the hedged exposure.

The Company evaluates exchange rate exposure arising from foreign currency transactions. The Company follows established risk management policies and standard operating procedures. It uses derivative instruments like foreign currency swaps and forwards to hedge exposure to foreign currency risk.

NOTE 53: FINANCIAL RISK MANAGEMENT OBJECTIVES (Ind AS 107) (Continued)

₹ in Crores

Outstanding foreign currency exposure (Gross) as at	March 31, 2019	March 31, 2018
Trade and advances receivables		
USD	19.60	0.83
Euro	0.08	0.10
Others	-	0.01
Trade Payables		
USD	3.26	1.30
Euro	0.26	0.75
Others	0.03	0.02
Borrowings		
USD	15.25	21.14
Investments		
USD	6.92	6.92

TE 55: FINANCIAL RISK MANAGEMENT OBJECTIVES (IIIu AS 107) (Continued)

Foreign currency sensitivity on unhedged exposure:

100 bps increase or decrease in foreign exchange rates will have the following impact on profit before tax.

Particulars	As at March 31, 2019	As at March 31, 2018
USD	(4.79)	(4.51)
Others	-	(0.01)

Note: If the rate is decreased by 100 bps profit will increase by an equal amount.

B. Interest rate risk:

Interest rate risk is the risk that the fair value or future cash flows of a financial instrument will fluctuate because of changes in market interest rates. The Group's exposure to the risk of changes in market interest rates relates primarily to the Group's short term borrowing (excluding commercial paper) with floating interest rates. For all long-term borrowings with floating rates, the risk of variation in the interest rates is mitigated through interest rate swaps. The Group constantly monitors the credit markets and rebalances its financing strategies to achieve an optimal maturity profile and financing cost.

₹ in Crores

NOTE 53: FINANCIAL RISK MANAGEMENT OBJECTIVES (Ind AS 107) (Continued)

Interest rate exposure

Particulars	Total borrowings	Floating rate borrowings	Fixed rate borrowings	Non-Interest bearing borrowings
INR	19,805.14	14,188.81	5,177.56	438.77
USD	2,974.10	42.47	2,931.63	-
AED	12.29	12.29	-	-
BDT	26.29	26.29	-	-
BHD	0.53	0.53	-	-
Total as at March 31, 2019	22,818.35	14,270.39	8,109.19	438.77
INR	16,041.51	10,563.86	5,187.97	289.68
USD	3,392.46	29.36	3,363.10	-
AED	16.98	16.98	-	_
BDT	27.21	27.21	-	-
BHD	2.06	2.06	_	_
Total as at March 31, 2018	19,480.22	10,639.47	8,551.07	289.68

Note: Interest rate risk hedged for FCY borrowings has been shown under Fixed Rate borrowings.

Interest rate sensitivities for unhedged exposure (impact on profit before tax due to increase in 100 bps):

Particulars	As at March 31, 2019	As at March 31, 2018
INR	(141.89)	(105.64)
USD	(0.42)	(0.29)
AED	(0.12)	(0.17)
BDT	(0.26)	(0.27)
BHD	(0.01)	(0.02)

Note: If the rate is decreased by 100 bps profit will increase by an equal amount.

Interest rate sensitivity has been calculated assuming the borrowings outstanding at reporting date have been outstanding for the entire reporting period. Further, the calculations for the unhedged floating rate borrowing have been done on the notional value of the foreign currency (excluding the revaluation).

NOTE 53: FINANCIAL RISK MANAGEMENT OBJECTIVES (Ind AS 107) (Continued)

Foreign Currency and Interest Rate Risk Management:

Forward Exchange and Interest Rates Swaps Contracts:

A. Derivatives for hedging currency and interest rates, outstanding are as under:

				₹	t in Crores
Particulars	Hedged Item	Currency	As at March 31, 2019	As at March 31, 2018	Cross Currency
(a) Forward Contracts	Loan Receivable	USD	18.50	-	Rupees
	Imports	USD	11.06	6.47	Rupees
	Imports	Euro	0.12	0.15	Rupees
	Imports	Euro	1.24	1.11	USD
	Exports	USD	0.71	-	Rupees
(b) Other Derivatives:					
(i) Currency & Interest Rate Swap (CIRS)	ECB*	USD	7.32	9.82	Rupees
(ii) Principal only Swap	ECB*	USD	7.32	11.32	Rupees
	Imports	Euro	-	0.05	USD
(iii) Interest Rate Swap	ECB*	USD	7.32	11.32	USD
	ECB*	USD	27.75	30.50	AED

*External Commercial Borrowings

B. Cash Flow Hedges: The Company has raised foreign currency external commercial borrowings and to mitigate the risk of foreign currency and floating interest rates the Company has taken forward contracts, currency swaps, interest rates swaps and principal only swaps. The Company is following hedge accounting for all the foreign currency borrowings raised on or after April 01, 2015 based on qualitative approach.

The Company assesses hedge effectiveness based on following criteria:

- (i) an economic relationship between the hedged item and the hedging instrument;
- (ii) the effect of credit risk; and
- (iii) assessment of the hedge ratio

The Company designates the derivatives to hedge its currency risk and generally applies a hedge ratio of 1:1. The Company's policy is to match the critical terms of the forward exchange contracts to match with the hedged item.

Foreign currency cash flows:

Particulars	As at	Average Exchange Rate (USD/INR)	Nominal Foreign Currency USD Crores	Fair Value Assets (Liabilities) ₹ in Crores
Buy Currency for External Commercial Borrowings (USD)	March 31, 2019	65.19	7.32	17.25
Buy Currency for External Commercial Borrowings (USD)	March 31, 2018	65.19	7.32	(10.90)

NOTE 53: FINANCIAL RISK MANAGEMENT OBJECTIVES (Ind AS 107) (Continued)

Particulars	As at	Average Exchange Rate (USD/Euro)	Nominal Foreign Currency Euro Crores	Fair Value Assets (Liabilities) ₹ in Crores
Buy Currency for Imports (Euro)	March 31, 2019	_	-	-
Buy Currency for Imports (Euro)	March 31, 2018	1.25	0.05	3.66

Interest rates outstanding on Receive Floating and Pay Fix contracts:

Particulars	As at	Average contracted fixed interest rates*	Nominal Amount USD Crores	Fair Value Assets (Liabilities) ₹ in Crores
1 to 2 years	March 31, 2019	0.90%	18.75	30.32
2 to 5 years	March 31, 2019	3.92%	16.32	19.39
2 to 5 years	March 31, 2018	2.21%	37.82	74.48

Cross Currency and Interest rate Swaps:

Particulars	As at	Average contracted fixed interest rates*	Average Exchange Rate (USD/INR)	Nominal Amount USD Crores	Fair Value Assets (Liabilities) ₹ in Crores
2 to 5 years	March 31, 2019	7.79%	67.49	7.32	2.76
2 to 5 years	March 31, 2018	7.79%	67.49	7.32	(23.57)

* Includes weighted average rate for Cross Currency Interest Rate Swaps, Principal Only Swap and Coupon Swaps.

The above Hedging Instruments are included in the Balance Sheet under the head "Other Financial Assets"/"Other Financial Liabilities".

Refer Statement of changes in equity for movement on OCI.

Recognition of gains/(losses) under forward exchange and interest rates swaps contracts designated under cash flows hedges:

T · 0

				₹ in Crores	
Particulars	As at Marc	:h 31, 2019	As at March 31, 2018		
	Effective Hedge	Ineffective	Effective Hedge	Ineffective	
	(OCI)	Hedge	(OCI)	Hedge	
		(Profit and Loss)		(Profit and Loss)	
Gain/(Loss)	(50.38)	-	10.05	_	

C. Commodity price risk management:

Commodity price risk for the Company is mainly related to fluctuations in coal and pet coke prices linked to various external factors, which can affect the production cost of the Company. Since the Energy costs is one of the primary costs drivers, any fluctuation in fuel prices can lead to drop in operating margin. To manage this risk, the Company enters into forward covers for imported coal, enter into long-term supply agreement for pet coke, identifying new sources of supply etc. While forward covers are prevailing in the markets for coal but in case of pet coke no such derivative is available; it has to be procured at spot prices. Additionally, processes and policies related to such risks are reviewed and controlled by senior management and fuel requirement are monitored by the central procurement team.

NOTE 53: FINANCIAL RISK MANAGEMENT OBJECTIVES (Ind AS 107) (Continued)

(II) Credit Risk Management:

Credit risk arises when a customer or counterparty does not meet its obligations under a financial instrument or customer contract, leading to a financial loss. The Group is exposed to credit risk from its operating activities (primarily trade receivables) and from its financing/investing activities, including deposits with banks, mutual fund investments, and investments in debt securities, foreign exchange transactions and financial guarantees. The Group has no significant concentration of credit risk with any counterparty.

Trade receivables

Trade receivables are consisting of a large number of customers. The Group has credit evaluation policy for each customer and based on the evaluation credit limit of each customer is defined. Wherever the Group assesses the credit risk as high the exposure is backed by either bank guarantee / letter of credit or security deposits.

Total Trade receivables as on March 31, 2019 is ₹ 2,531.43 Crores (March 31, 2018 ₹ 2,220.63 Crores)

The Group does not have higher concentration of credit risks to a single customer. Single largest customer has total exposure in sales 2.3% (March 31, 2018 1.8%) and in receivables 8.2% (March 31, 2018 6.7%).

As per simplified approach, the Company makes provision of expected credit losses on trade receivables using a provision matrix to mitigate the risk of default payments and makes appropriate provision at each reporting date wherever outstanding is for longer period and involves higher risk.

As per policy receivables are classified into different buckets based on the overdue period ranging from 6 months - one year to more than two years. There are different provisioning norms for each bucket which are ranging from 25% to 100%.

		< In crores
Particulars	March 31, 2019	March 31, 2018
Opening provision	48.99	42.25
Add: Provided during the year	10.33	7.04
Less: Utilised during the year	(0.07)	(0.03)
Add/(Less): Effect of Foreign Currency Conversion	0.45	(0.27)
Closing Provision	59.69	48.99

Movement of provision for doubtful debts:

Investments, Derivative Instruments, Cash and Cash Equivalent and Bank Deposit

Credit Risk on cash and cash equivalent, deposits with the banks/financial institutions is generally low as the said deposits have been made with the banks/financial institutions who have been assigned high credit rating by international and domestic rating agencies.

Credit Risk on Derivative Instruments is generally low as Group enters into the Derivative Contracts with the reputed Banks and Financial Institutions.

Investments of surplus funds are made only with approved Financial Institutions/Counterparty. Investments primarily include investment in units of mutual funds, Quoted Bonds, Non-Convertible Debentures issued by Government/Semi Government Agencies/PSU Bonds/High Investment grade corporates etc. These Mutual Funds and Counterparties have low credit risk.

Total Non-current and current investments as on March 31, 2019 is ₹ 2,877.74 Crores (March 31, 2018 ₹ 5,412.50 Crores)

Financial Guarantees:

The company has given corporate guarantees of ₹4 crores. (Refer Note 37(c)).

Fin Croroc

NOTE 53: FINANCIAL RISK MANAGEMENT OBJECTIVES (Ind AS 107) (Continued)

(III) Liquidity risk management:

Liquidity risk is defined as the risk that the Group will not be able to settle or meet its obligations on time or at reasonable price. Prudent liquidity risk management implies maintaining sufficient cash and marketable securities and the availability of funding through an adequate amount of credit facilities to meet obligations when due. The Group's treasury team is responsible for liquidity, funding as well as settlement management. In addition, processes and policies related to such risks are overseen by senior management. Management monitors the Group's liquidity position through rolling forecasts on the basis of expected cash flows.

The table below provides details regarding the remaining contractual maturities of financial liabilities and investments held for managing the risk at the reporting date based on contractual undiscounted payments.

				₹ in Crores
As at March 31, 2019	Less than 1 year	1 to 5 years	More than 5 Years	Total
Borrowings (including current maturities of long-term debts)	3,267.19	6,432.72	13,118.44	22,818.35
Trade Payables	2,845.55	-	-	2,845.55
Interest accrued but not due on borrowings	212.31	-	-	212.31
Other Financial Liabilities (excluding Derivative Liability)	1,769.35	-	-	1,769.35
Derivative Liability	0.15	-	-	0.15
Investments	1,516.49	1,004.59	356.66	2,877.74

As at March 31, 2018	Less than 1 year	1 to 5 years	More than 5 Years	Total
Borrowings (including current maturities of long-term debts)	3,620.77	4,298.76	11,564.71	19,480.22
Trade Payables	2,384.87	-	-	2,384.87
Interest accrued but not due on borrowings	166.93	-	-	166.93
Other Financial Liabilities (excluding Derivative Liability)	1,657.81	-	-	1,657.81
Derivative Liability	-	28.27	-	28.27
Investments	3,949.12	1,106.72	356.66	5,412.50

NOTE 54: DISTRIBUTION MADE AND PROPOSED (Ind AS 1)

Particulars	Year Ended March 31, 2019	Year Ended March 31, 2018
Proposed dividends on Equity shares:		
Final dividend for the year ended on March 31, 2019: ₹ 11.50 per share		
(March 31, 2018: ₹ 10.50 per share)	315.84	288.34
DDT on proposed dividend	64.92	59.27
Proposed dividends on Preference shares:		
Final dividend for the year ended on March 31, 2019	0.01	0.01
DDT on proposed dividend (FY 2017-18: ₹ 17,098)	-	-
Total Dividend proposed	380.77	347.62

Proposed dividends on equity shares are subject to approval at the annual general meeting and are not recognised as a liability (including Dividend Distribution Tax thereon) as at March 31.

NOTE 55: CAPITAL MANAGEMENT (Ind AS 1)

The capital management of the Company is to (a) maximise shareholder value and provide benefits to other stakeholders and (b) maintain an optimal capital structure to reduce the cost of capital.

For the purposes of the Group's capital management, capital includes issued equity share capital, share premium and all other equity.

The Group monitors capital using debt-equity ratio, which is total debt less liquid investments and bank deposits divided by total equity.

		₹ in Crores
Particulars	As at March 31, 2019	As at March 31, 2018
Total Debt (Bank and other Borrowings)	22,818.35	19,480.22
Equity	28,388.95	26,381.16
Liquid Investments and bank deposits	3,135.71	5,545.58
Debt to Equity (Net)	0.69	0.53

In addition, the Group has financial covenants relating to the borrowing facilities that it has taken from the lenders like interest coverage service ratio, Debt to EBITDA, etc. which is maintained by the Group.

NOTE 56: RESEARCH AND DEVELOPMENT

Revenue expenditure on Research and Development included in different heads of expenses in the Statement of Profit and Loss is ₹ 17.31 Crores. (March 31, 2018 ₹ 14.04 Crores).

NOTE 57: CORPORATE SOCIAL RESPONSIBILITY

Expenditure incurred in cash on Corporate Social Responsibility activities, included in different heads of expenses in the Consolidated Statement of Profit and Loss is ₹ 74.96 Crores (March 31, 2018 ₹ 60.71 Crores) and on account of capital expenditure ₹ 2.16 Crores (March 31, 2018 ₹ 0.96 Crores).

The amount required to be spent under Section 135 of the Companies Act, 2013 for the year ended March 31, 2019 is ₹ 61.17 Crores (March 31, 2018 ₹ 58.91 Crores) i.e. 2% of average net profits for last three financial years, calculated as per section 198 of the Companies Act, 2013.

NOTE 58: GOVERNMENT GRANT (Ind AS 20)

- (a) Other Operating Revenues include Incentives against capital investments, under State Investment Promotion Scheme of ₹ 398.43 Crores (March 31, 2018 ₹ 300.72 Crores).
- (b) Sales Tax deferment loan granted under State Investment Promotion Scheme has been considered as a government grant and the difference between the fair value and nominal value as on date is recognised as an income. Accordingly, an amount of ₹ 45.49 Crores (March 31, 2018: ₹ 3.86 Crores) has been recognised as an income. Every year change in fair value is accounted for as an interest expense.
- (c) Interest, Wages Expenses and Repairs to plant and machinery are net of subsidy received, under State Investment Promotion Scheme of ₹ Nil Crores (March 31, 2018 ₹ 5.81 Crores), and ₹ 1.46 Crores (March 31, 2018 ₹ 0.98 Crores) respectively.

Note 59: Assets / Disposal group held for sale (Ind AS 105)

- (a) The Group has identified certain assets like Aggregate Mines, Pre Grinders, Vibrating Mill, Naptha based power plant, Waste Heat Recovery System (WHRS) etc., which are available for sale in its present condition. The Group is committed to plan the sale of these assets and an active programme to locate a buyer and complete the plan have been initiated. The Group expects to dispose of these assets within twelve months from its classification. These assets have been stated at fair value less cost to sell (being lower of the carrying amount) amounting to ₹ 56.30 Crores (March 31, 2018: ₹ 43.40 Crores). Refer Note 2 for impairment relating to these assets.
- (b) Consequent to the acquisition of UNCL (refer note 41), the Group has identified disposal groups (foreign subsidiaries of UNCL) that meet the criteria to be classified as held for sale on acquisition, as these are not considered core to the groups ongoing business activities and management is committed to sell these disposal groups, active efforts have been initiated to locate a buyer. The Group expects to sell the disposal group within twelve months from its classification. The disposal group comprises assets held for sale amounting to ₹ 1,037.20 Crores (March 31, 2018: Nil) and liabilities amounting to ₹ 489.00 Crores (March 31, 2018: Nil), which have been stated at fair value less cost to sell (being lower of their carrying amount). The disposal group have also been considered as discontinued operations.

The non-recurring fair value measurement for the disposal group has been categorised as a level 2 fair value based on the inputs to the valuation technique used. Refer note 1(B) (b) (vii) in respect of the valuation basis used in measuring the fair value of the disposal group.

NOTE 60: OPERATING LEASE (Ind AS 17)

(a) Future minimum rental payables under non-cancellable operating lease

			₹ in Crores
Sr.	Particulars	Year Ended	Year Ended
No.		March 31, 2019	March 31, 2018
(i)	Not later than one year	21.92	15.73
(ii)	Later than one year and not later than five years	64.60	57.81
(iii)	More than five years	93.09	99.55

- (b) Operating lease payment recognised in the Statement of Profit and Loss amounting to ₹ 162.55 Crores (March 31, 2018 ₹ 158.74 Crores)
- (c) General Description of leasing agreements:
 - Leased Assets: Land, Godowns, Offices, Flats, Machinery and Others.
 - Future Lease rentals are determined on the basis of agreed terms.
 - At the expiry of lease terms, the Company has an option to return the assets or extend the term by giving notice in writing.
 - Lease agreements are generally cancellable and are renewable by mutual consent on mutually agreed terms.

NOTE 61: REVENUE (Ind AS 115)

A. The Company is primarily in the Business of manufacture and sale of cement and cement related products. The product shelf life being short all sales are made at a point in time and revenue recognised upon satisfaction of the performance obligations which is typically upon dispatch/delivery. The Company has a credit evaluation policy based on which the credit limits for the trade receivables are established The Company does not give significant credit period resulting in no significant financing component. The Company, however, has a policy for replacement of the damaged goods.

In compliance with Ind AS 115, certain sales promotion schemes are now treated as variable components of consideration and have been recognised as revenue deductions instead of other expenses. Consequently, all comparative period numbers have been restated, adhering to the full retrospective approach under Ind AS 115.

The Revenue and Other expenses for the year ended March 31, 2018 have both been reduced by ₹ 432.18 Crores due to the aforesaid regrouping and there is no impact on the Profits, financial position and Cashflow of the Company.

₹ in Crores

NOTE 61: REVENUE (Ind AS 115) (Continued)

B. Reconciliation of revenue recognised from Contract liability:

Particulars	Year Ended March 31, 2019	Year Ended March 31, 2018
Closing Contract liability-Advances from Customers	284.23	304.95

The Contract liability outstanding at the beginning of the year has been recognised as revenue during the year ended March 31, 2019.

C. Reconciliation of revenue as per contract price and as recognised in statement of profit and loss:

Particulars	Year Ended March 31, 2019	Year Ended March 31, 2018
Revenue as per Contract price	39,920.99	34,072.89
Less: Discounts and incentives	(3,146.30)	(2,637.88)
Revenue as per statement of profit and loss	36,774.69	31,435.01

NOTE 62: INFORMATION AS PER THE REQUIREMENT OF SECTION 22 OF THE MICRO, SMALL AND MEDIUM ENTERPRISES DEVELOPMENT ACT, 2006

	Particulars	As at March 31, 2019	As at March 31, 2018
(a)	 The principal amount remaining unpaid to any supplier at the end of accounting year included in trade payables 	20.82	9.73
	(ii) The interest due on above	-	0.01
	The total of (i) & (ii)	20.82	9.74
(b)	The amount of interest paid by the buyer in terms of section 16 of the Act	-	_
(c)	The amount of the payment made to the supplier beyond the appointed day during the accounting year	-	-
(d)	The amounts of interest accrued and remaining unpaid at the end of financial year	-	0.01
(e)	The amount of interest due and payable for the period of delay in making payment (which have been paid but beyond the due date during the year) but without adding the interest specified under this Act.	-	-
(f)	the amount of further interest remaining due and payable even in the succeeding years, until such date when the interest dues above are actually paid to the small enterprise, for the purpose of disallowance of a deductible expenditure under section 23 of the Micro, Small and Medium Enterprises Development Act, 2006.	-	-

The above information has been determined to the extent such parties have been identified on the basis of information available with the Company and the same has been relied upon by the auditors.

NOTE 63: ADDITIONAL INFORMATION AS REQUIRED BY PARAGRAPH 2 OF PART III - GENERAL INSTRUCTION FOR PREPARATION OF CFS OF SCHEDULE III of the Companies Act, 2013.

Sr.	Name of the entity in	Net Assets i.e. total		Share in profit or loss		Share in		Share in	
No.	the group	assets min liabilit				Comprehensi (OCI		Comprehensi (TCI	
		As % of consolidated net assets	Amount (₹ Crores)	As % of consolidated profit/loss	Amount (₹ Crores)	As % of consolidated OCI	Amount (₹ Crores)	As % of consolidated TCI	Amount (₹ Crores)
1.	Parent	93.69%	26,607.05	100.14%	2,435.00	-61.51%	7.40	100.94%	2,442.40
2.	Subsidiaries								
	Indian								
(i)	Dakshin Cements Limited	0.00%	(0.00)	0.00%	-	-	-	0.00%	-
(ii)	Harish Cement Limited	0.54%	153.96	0.00%	-	-	-	-	-
(iii)	Bhagwati Limestone Company Private Limited	0.01%	2.03	0.00%	0.01	-	_	0.00%	0.01
(iv)	Gotan Lime Stone Khanij Udyog Private Limited	0.07%	20.57	-0.02%	(0.43)	-	_	-0.02%	(0.43)
[v]	Ultratech Nathdwara Cement Limited	2.19%	622.19	-2.44%	(59.36)	2.24%	(0.27)	-2.46%	(59.63)
	Foreign								
(i)	UltraTech Cement Lanka (Private) Limited	0.40%	113.46	-0.61%	(14.81)	-0.17%	0.02	-0.61%	(14.79)
(ii)	UltraTech Cement Middle East Investments Limited	2.99%	849.64	3.03%	73.62	153.28%	(18.44)	2.28%	55.18
(iii)	PT UltraTech Mining Indonesia	0.00%	0.46	0.00%	-	-	-	0.00%	-
(iv)	PT UltraTech Investment Indonesia	0.00%	0.13	0.01%	0.15	-	-	0.01%	0.15
3.	Non-Controlling Interests in Subsidiaries								
	Foreign								
(i)	UltraTech Cement Lanka (Private) Limited	0.04%	12.10	-0.13%	(3.13)	6.15%	(0.74)	-0.16%	(3.87)
(ii)	PT UltraTech Mining Indonesia	0.00%	0.12	0.00%	-	-	-	0.00%	-
(iiii)	PT UltraTech Investment Indonesia	0.00%	(0.07)	0.00%	-	-	-	0.00%	-
4.	Joint Venture-Indian								
	Bhaskarpara Coal Company Limited	0.02%	6.50	0.00%	0.01	-	-	0.00%	0.01
5.	Associate-Indian								
(i)	Madanpur (North) Coal Company Limited	0.00%	0.94	0.00%	0.01	-	-	0.00%	0.01
(ii)	Aditya Birla Renewable SPV 1 Limited	0.04%	11.37	0.02%	0.52	-	-	0.02%	0.52
	Total	100%	28,400.45	100%	2,431.59	100%	(12.03)	100%	2,419.56

NOTE 64:

Ind AS 116 - on March 30, 2019, the Ministry of Corporate Affairs issued the Companies (Indian Accounting Standards) Amendment Rules, 2019, notifying Ind AS 116 "Leases", which replaces Ind AS 17 "Leases". The new standard introduces a single on-balance sheet lease accounting model for lessee. This will result in the company recognising right of use assets & lease liability in the books.

The Company is in the process of analyzing the impact of Ind AS 116 on its financials.

The amendment will come into force from April 01, 2019.

Others

Ministry of Corporate Affairs ("MCA") has notified following amendments to Ind AS on March 30, 2019 which is effective for the annual period beginning or or after April 01, 2019.

Ind AS 12 - Appendix C, Uncertainty over Income Tax Adjustments 1.

The amendment requires an entity to determine probability of the relevant tax authority accepting the uncertain tax treatment that the Company have used in tax computation or plan to use in their income tax filings.

2. Amendment to Ind AS 12 - Income taxes

The amendment clarifies that an entity shall recognise the income tax consequences of dividends in profit or loss, other comprehensive income or equity according to where the entity originally recognised those past transactions or events

3. Ind AS 19 - Plan amendment, curtailment or settlement

The amendments require an entity to use updated assumptions to determine current service cost and net interest for the remainder of the period after a plan amendment, curtailment or settlement and to recognise in profit or loss as part of past service cost, or a gain or loss on settlement, any reduction in a surplus, even if that surplus was not previously recognised because of the impact of the asset ceiling.

Based on preliminary assessment, the Company does not expect any significant impact on its financial statements on account of above amendments.

NOTE 65:

Effective July 01, 2017, sales are recorded net of GST whereas earlier sales were recorded gross of excise duty which formed part of expenses.

NOTE 66:

Other income for year ended March 31, 2018 includes reversal of earlier years provision of ₹ 103.79 Crores related to contribution towards District Mineral Fund (DMF) under the Mines and Mineral (Development and Regulation) Amendment Act, 2015, on the basis of Supreme Court Judgment dated October 13, 2017.

NOTE 67:

Previous year figures have been regrouped/reclassified wherever necessary to correspond with current year classification/disclosure.

Signatures to Note '1' to '67'

In terms of our report attached.

For BSR&Co.LLP Chartered Accountants Firm Registration No.: 101248W/W-100022 Firm Registration No.: 105146W

VIJAY MATHUR Partner Membership No.: 46476

Mumbai: April 24, 2019

For Khimji Kunverji & Co. Chartered Accountants

KETAN VIKAMSEY Partner Membership No.: 44000 For and on behalf of the Board of Directors

K.K. MAHESHWARI Managing Director DIN: 00017572

S.B. MATHUR Director DIN: 00013239

ATUL DAGA Whole-time Director and CFO DIN: 06416619

S.K. CHATTERJEE **Company Secretary**

> UltraTech Cement Limited Annual Report 2018-19 | 267

NOTES









When you are determined to build your home, your identity, choose only India's No.1 Cement, UltraTech Cement. Its **UltraTech Binding Particles** bind all materials together from bricks to steel bars, imparting unmatched strength to your home.

For more information, call **1800 425 2525.**

ADITYA BIRLA



UltraTech Cement Limited

B Wing, Ahura Centre, 2nd Floor, Mahakali Caves Road, Andheri (East), Mumbai - 400 093

www.ultratechcement.com