# **UltraTech Cement Limited**

# **Subsidiary Companies**

# Annual Accounts 2019-20

# BHAGWATI LIMESTONE COMPANY PRIVATE LIMITED

G. P. KAPADIA & CO. CHARTERED ACCOUNTANTS Tel. : 2265 4239, 2265 4313 E-mail: gpkco@yahoo.com Hamam House, Ambalal Doshi Marg, Mumbai - 400 001.

# INDEPENDENT AUDITORS' REPORT TO THE MEMBERS OF BHAGWATI LIMESTONE COMPANY PRIVATE LIMITED

Report on the Audit of the Ind AS Financial Statements

We have audited the Ind AS financial statements of Bhagwati Limestone Company Private Limited("the Company"), which comprise the Balance Sheet as at 31 March 2020, and the Statement of Profit and Loss (including Other Comprehensive Income), the Statement of Changes in Equity and the Cash Flow Statement for the year then ended, and notes to the Ind AS financial statements, including a summary of the significant accounting policies and other explanatory information (herein after referred to as " Ind AS financial statements")

£.:

In our opinion and to the best of our info1mation and according to the explanations given to us, the aforesaid Ind AS financial statements give the information required by the Companies Act, 2013 ("the Act") in the manner so required and give a true and fair view in conformity with the accounting principles generally accepted in India, of the state of affairs of the Company as at 31 March 2020, its profit (including other comprehensive income), changes in equity and its cash flows for the year ended on that date.

#### **Basis for Opinion**

We conducted our audit in accordance with the Standards on Auditing (SAs) specified under Section 143(10) of the Act. Our responsibilities under those SAs are fm1her described in the Auditor's Responsibilities for the Audit of the Ind AS financial Statements section of our report. We are independent of the Company in accordance with the Code of Ethics issued by the Institute of Chartered Accountants of India together with the ethical requirements that are relevant to our audit of the Ind AS financial statements under the provisions of the Act and the Rules thereunder, and we have fulfilled our other ethical responsibilities in accordance with these requirements and the Code of Ethics. We believe that the audit evidence we have obtained is sufficient and appropriate to provide a basis for our opinion.

#### **Key Audit Matters**

Key audit matters are those matters that, in our professional judgment, were of most significance in our audit of the Ind AS financial statements of the current year. These matters were addressed in the context of our audit of the Ind AS financial statements as a whole, and in fanning our opinion thereon, and we do not provide a separate opinion on these matters.

#### **Other Information**

The Company's management and Board of Directors are responsible for the other information. The other information comprises the information included in the Company's annual report, but does not include the financial statements and our auditor's report thereon.

Our opinion on the Ind AS financial statements does not cover the other information and we do not express any form of assurance conclusion thereon.

In connection with our audit of the Ind AS financial statements, our responsibility is to read the other information and, in doing so, consider whether the other information is materially inconsistent with the Ind AS financial statements or our knowledge obtained in the audit or otherwise appears to be

materially misstated. If, based on the work we have performed, we conclude that there is a material misstatement of this other information; we are required to report that fact. We have nothing to report in this regard.

### Management's Responsibility for the Ind AS Financial Statements

The Company's management and Board of Directors are responsible for the matters stated in Section 134(5) of the Act with respect to the preparation of these Ind AS financial statements that give a true and fair view of the state of affairs, profit and other comprehensive income, changes in equity and cash flows of the Company in accordance with the accounting principles generally accepted in India, including the Indian Accounting Standards (Ind AS) specified under Section 133 of the Act. This responsibility also includes maintenance of adequate accounting records in accordance with the provisions of the Act for safeguarding of the assets of the Company and for preventing and detecting frauds and other irregularities; selection and application of appropriate accounting policies; making judgments and estimates that are reasonable and prudent; and design, implementation and maintenance of adequate internal financial controls that were operating effectively for ensuring the accuracy and completeness of the accounting records, relevant to the preparation and presentation of the Ind AS financial statements that give a true and fair view and are free from material misstatement, whether due to fraud or error.

In preparing the Ind AS financial statements, management and Board of Directors are responsible for assessing the Company's ability to continue as a going concern, disclosing, as applicable, matters related to going concern and using the going concern basis of accounting unless management either intends to liquidate the Company or to cease operations, or has no realistic alternative but to do so.

The Board of Directors is also responsible for overseeing the Company's financial reporting process.

# Auditor's Responsibilities for the Audit of the Ind AS Financial Statements

Our objectives are to obtain reasonable assurance about whether the Ind AS financial statements as a whole are free from material misstatement, whether due to fraud or error, and to issue an auditor's report that includes our opinion. Reasonable assurance is a high level of assurance, but is not a guarantee that an audit conducted in accordance with SAs will always detect a material misstatement when it exists. Misstatements can arise from fraud or error and are considered material if, individually or in the aggregate, they could reasonably be expected to influence the economic decisions of users taken on the basis of these Ind AS financial statements.

As part of an audit in accordance with SAs, we exercise professional judgment and maintain professional scepticism throughout the audit. We also:

• Identify and assess the risks of material misstatement of the Ind AS financial statements, whether due to fraud or error, design and perform audit procedures responsive to those risks, and obtain audit evidence that is sufficient and appropriate to provide a basis for our opinion. The risk of not detecting a material misstatement resulting from fraud is higher than for one resulting from error, as fraud may involve collusion, forgery, intentional omissions, misrepresentations, or the override of internal control.

• Obtain an understanding of internal control relevant to the audit in order to design audit procedures that are appropriate in the circumstances. Under Section 143(3)(i) of the Act, we are also responsible for expressing our opinion on whether the company has adequate internal financial controls with reference to financial statements in place and the operating effectiveness of such controls.

• Evaluate the appropriateness of accounting policies used and the reasonableness of accounting estimates and related disclosures made by management.

• Conclude on the appropriateness of management's use of the going concern basis of accounting and, based on the audit evidence obtained, whether a material uncertainty exists related to events or conditions that may cast significant doubt on the Company's ability to continue as a going concern. If we conclude that a material uncertainty exists, we are required to draw attention in our auditor's report to the related disclosures in the Ind AS financial statements or, if such disclosures are inadequate, to modify our opinion. Our conclusions are based on the audit evidence obtained up to the date of our auditor's report. However, future events or conditions may cause the Company to cease to continue as a going concern.

• Evaluate the overall presentation, structure and content of the Ind AS financial statements, including the disclosures, and whether the Ind AS financial statements represent the underlying transactions and events in a manner that achieves fair presentation.

We communicate with those charged with governance regarding, among other matters, the planned scope and timing of the audit and significant audit findings, including any significant deficiencies in internal control that we identify during our audit.

We also provide those charged with governance with a statement that we have complied with relevant ethical requirements regarding independence, and to communicate with them all relationships and other matters that may reasonably be thought to bear on our independence, and where applicable, related safeguards.

From the matters communicated with those charged with governance, we determine those matters that were of most significance in the audit of the Ind AS financial statements of the current period and are therefore the key audit matters. We describe these matters in our auditors' report unless law or regulation precludes public disclosure about the matter or when, in extremely rare circumstances, we determine that a matter should not be communicated in our report because the adverse consequences of doing so would reasonably be expected to outweigh the public interest benefits of such communication.

#### **Report on Other Legal and Regulatory Requirements**

- 1. As required by the Companies (Auditors' Report) Order, 2016 ("the Order") issued by the Central Government in terms of Section 143 (11) of the Act, we give in the "Annexure A" a statement on the matters specified in paragraphs 3 and 4 of the Order, to the extent applicable.
- (A) As required by Section 143(3) of the Act, we report that:
- a) We have sought and obtained all the information and explanations which to the best of our knowledge and belief were necessary for the purposes of our audit;
- b) In our opinion, proper books of account as required by law have been kept by the Company so far as it appears from our examination of those books;

- c) The Balance Sheet, the Statement of Profit and Loss (including Other Comprehensive Income), the Statement of Changes in Equity and the Cash Flow Statement dealt with by this Report are in agreement with the books of account;
- d) In our opinion, the aforesaid Ind AS financial statements comply with the Ind AS specified under Section 133 of the Act;
- e) On the basis of the written representations received from the directors as on 31 March 2020 taken on record by the Board of Directors, none of the directors is disqualified as on 31 March 2020 from being appointed as a director in terms of Section 164(2) of the Act;
- f) With respect to the adequacy of the internal financial controls with reference to financial statements of the Company and the operating effectiveness of such controls, refer to our separate Report in "Annexure B"; and
- (B) With respect to the other matters to be included in the Auditors' Report in accordance with Rule 11 of the Companies (Audit and Auditors) Rules, 2014, in our opinion and to the best of our information and according to the explanations given to us:
- i. The Company has disclosed the impact of pending litigations as at 31 March 2020 on its financial position in its Ind AS financial statements.
- ii. The Company has made provision, as required under the applicable law or accounting standards, for material foreseeable losses, if any, on long-term contracts including derivative contracts.
- iii. There has been no delay in transferring amounts, required to be transferred, to the investor Education and Protection Fund by the Company; and
- (C) With respect to the matter to be included in the Auditors' Report under Section 197(16) of the Act, in our opinion and according to the information and explanations given to us, the remuneration paid by the Company to its directors during the current year is in accordance with the provisions of Section 197 of the Act. The remuneration paid to any director is not in excess of the limit laid down under Section 197 of the Act. The Ministry of Corporate Affairs has not prescribed other details under Section 197(16) which are required to be commented upon by us.

For G.P Kapadia & Co. *Chartered Accountants* Firm Registration No: 104768W

Sd/-Atul B. Desai Partner Membership No: 030850 Mumbai Date: 04<sup>th</sup> May 2020. UDIN: 20030850AAAAGP8037

# ANNEXURE 1 TO THE INDEPENDENT AUDITORS' REPORT

[Referred to in paragraph 1 under 'Report on Other Legal and Regulatory Requirements' in the Independent Auditor's Report of even date to the members of BHAGWATI LIMESTONE COMPANY PRIVATE LIMITED on the financial statements for the year ended March 31, 2020]

1) (a) The Company has maintained proper records showing full particulars, including quantitative details and situation of fixed assets;

(b) The Fixed Assets have been physically verified by the management in a phased manner, designed to cover all the items over a period of three years, which in our opinion, is reasonable having regard to the size of the company and nature of its business. Pursuant to the program, a portion of the fixed asset has been physically verified by the management during the year and no material discrepancies between the books records and the physical fixed assets have been noticed.

- (c) The title deeds of immovable properties are held in the name of the company.
- 2) (a) The management has conducted the physical verification of inventory at reasonable intervals.

(b) The discrepancies noticed on physical verification of the inventory as compared to books records which has been properly dealt with in the books of account were not material.

- 3) The Company has not granted any loans, secured or unsecured to companies, firms, Limited Liability partnerships or other parties covered in the Register maintained under section 189 of the Act. Accordingly, the provisions of clause 3 (iii) (a) to (C) of the Order are not applicable to the Company and hence not commented upon.
- 4) ) In our opinion and according to the information and explanations given to us, the company has complied with the provisions of section 185 and 186 of the Companies Act, 2013 In respect of loans, investments, guarantees, and security.
- 5) The Company has not accepted any deposits from the public and hence the directives issued by the Reserve Bank of India and the provisions of Sections 73 to 76 or any other relevant provisions of the Act and the Companies (Acceptance of Deposit) Rules, 2015 with regard to the deposits accepted from the public are not applicable.
- 6) We have broadly reviewed the cost records maintained by the Company as prescribed by the Central Government under Sub Section (1) of Section 148 of the Companies Act, 2013, and are of the opinion that, prima facie, the prescribed cost records have been made and maintained. We have, however, not made a detailed examination of the cost records with a view to determine whether they are accurate or complete.

7) (a) According to information and explanations given to us and on the basis of our examination of the books of account, and records, the Company has been generally regular in depositing undisputed statutory dues including Provident Fund, Employees State Insurance, Income-Tax, Goods & Service Tax, Sales tax, Service Tax, Duty of Customs, Duty of Excise, Value added Tax, Cess and any other statutory dues with the appropriate authorities. According to the information and explanations given to us, no undisputed amounts payable in respect of the above were in arrears as at March 31, 2020 for a period of more than six months from the date on when they become payable.

(b) According to the information and explanation given to us, there are no dues of income tax, sales tax, service tax, duty of customs, duty of excise, value added tax outstanding on account of any dispute.

- 8) In our opinion and according to the information and explanations given to us, the Company has not defaulted in the repayment of dues to financial institutions, banks, government and debenture holders.
- 9) Based upon the audit procedures performed and the information and explanations given by the management, the company has not raised moneys by way of initial public offer or further public offer including debt instruments and term Loans. Accordingly, the provisions of clause 3 (ix) of the Order are not applicable to the Company and hence not commented upon.
- 10) Based upon the audit procedures performed and the information and explanations given by the management, we report that no fraud by the Company or on the company by its officers or employees has been noticed or reported during the year.
- 11) Based upon the audit procedures performed and the information and explanations given by the management, the managerial remuneration has been paid or provided in accordance with the requisite approvals mandated by the provisions of section 197 read with Schedule V to the Companies Act;
- 12) In our opinion, the Company is not a Nidhi Company. Therefore, the provisions of clause 4 (xii) of the Order are not applicable to the Company.
- 13) In our opinion, all transactions with the related parties are in compliance with section 177 and 188 of Companies Act, 2013 and the details have been disclosed in the Financial Statements as required by the applicable accounting standards.
- 14) Based upon the audit procedures performed and the information and explanations given by the management, the company has not made any preferential allotment or private placement of shares or fully or partly convertible debentures during the year under review. Accordingly, the provisions of clause 3 (xiv) of the Order are not applicable to the Company and hence not commented upon.

- 15) Based upon the audit procedures performed and the information and explanations given by the management, the company has not entered into any non-cash transactions with directors or persons connected with him. Accordingly, the provisions of clause 3 (xv) of the Order are not applicable to the Company and hence not commented upon.
- 16) In our opinion, the company is not required to be registered under section 45 IA of the Reserve Bank of India Act, 1934 and accordingly, the provisions of clause 3 (xvi) of the Order are not applicable to the Company and hence not commented upon.

For G. P. KAPADIA & Co. Chartered Accountants Firm Registration No.104768W

Sd/-Atul B. Desai Partner Membership No. : 030850 Place: Mumbai Date : 04<sup>th</sup> May 2020 UDIN: 20030850AAAAGP8037

### **ANNEXURE 2 TO THE INDEPENDENT AUDITOR'S REPORT**

[Referred to in paragraph 2 under 'Report on Other Legal and Regulatory Requirements' in the Independent Auditor's Report of even date to the members of BHAGWATI LIMESTONE COMPANY PRIVATE LIMITED on the financial statements for the year ended March 31, 2020]

### Report on the Internal Financial Controls over Financial Reporting under Clause (i) of Subsection 3 of Section 143 of the Companies Act, 2013 ("the Act")

We have audited the internal financial controls over financial reporting of BHAGWATI LIMESTONE COMPANY PRIVATE LIMITED ("the Company") as of March 31, 2020 in conjunction with our audit of the financial statements of the Company for the year ended on that date.

### Management's Responsibility for Internal Financial Controls

The Company's management is responsible for establishing and maintaining internal financial controls based on the essential components of internal control stated in the Guidance Note on Audit of Internal Financial Controls over Financial Reporting issued by The Institute of Chartered Accountants of India (ICAI). These responsibilities include the design, implementation and maintenance of adequate internal financial controls that were operating effectively for ensuring the orderly and efficient conduct of its business, including adherence to company's policies, the safeguarding of its assets, the prevention and detection of frauds and errors, the accuracy and completeness of the accounting records, and the timely preparation of reliable financial information, as required under the Companies Act, 2013.

#### **Auditors' Responsibility**

Our responsibility is to express an opinion on the Company's internal financial controls over financial reporting based on our audit. We conducted our audit in accordance with the Guidance Note on Audit of Internal Financial Controls over Financial Reporting (the "Guidance Note") and the Standards on Auditing, to the extent applicable to an audit of internal financial controls, both issued by the Institute of Chartered Accountants of India. Those Standards and the Guidance Note require that we comply with ethical requirements and plan and perform the audit to obtain reasonable assurance about whether adequate internal financial controls over financial reporting was established and maintained and if such controls operated effectively in all material respects.

Our audit involves performing procedures to obtain audit evidence about the adequacy of the internal financial controls system over financial reporting and their operating effectiveness. Our audit of internal financial controls over financial reporting included obtaining an understanding of internal financial controls over financial reporting, assessing the risk that a material weakness exists, and testing and evaluating the design and operating effectiveness of internal control based on the assessed risk. The procedures selected depend on the auditor's judgement, including the assessment of the risks of material misstatement of the financial statements, whether due to fraud or error.

We believe that the audit evidence we have obtained is sufficient and appropriate to provide a basis for our audit opinion on the Company's internal financial controls system over financial reporting.

#### Meaning of Internal Financial Controls over Financial Reporting

A company's internal financial control over financial reporting is a process designed to provide Reasonable assurance regarding the reliability of financial reporting and the preparation of financial statements for external purposes in accordance with generally accepted accounting principles. A company's internal financial control over financial reporting includes those policies and procedures that (1) pertain to the maintenance of records that, in reasonable detail, accurately and fairly reflect the transactions and dispositions of the assets of the company;(2)provide reasonable assurance that transactions are recorded as necessary to permit preparation of financial statements in accordance with generally accepted accounting principles, and that receipts and expenditures of the company are being made only in accordance with authorisations of management and directors of the company; and (3) provide reasonable assurance regarding prevention or timely detection of unauthorised acquisition, use, or disposition of the company's assets that could have a material effect on the financial statements.

#### Inherent Limitations of Internal Financial Controls over Financial Reporting

Because of the inherent limitations of internal financial controls over financial reporting, including the possibility of collusion or improper management override of controls, material misstatements due to error or fraud may occur and not be detected. Also, projections of any evaluation of the internal financial controls over financial reporting to future periods are subject to the risk that the internal financial control over financial reporting may become inadequate because of changes in conditions, or that the degree of compliance with the policies or procedures may deteriorate.

# Opinion

In our opinion, the Company has, in all material respects, an adequate internal financial controls system over financial reporting and such internal financial controls over financial reporting were operating effectively as at March 31, 2020, based on the essential components of internal control stated in the Guidance Note on Audit of Internal Financial Controls over Financial Reporting issued by The Institute of Chartered Accountants of India (ICAI).

For G. P. KAPADIA & Co. Chartered Accountants FRN.104768W

Sd/-Atul B. Desai Partner Membership No. : 030850 Place: Mumbai Date: 4<sup>th</sup> May 2020 UDIN: 20030850AAAAGP8037

#### Bhagwati Lime Stone Company Private Limited

			As at	Asi
Particulars	Note No.		Mar 31, 2020	Mar 31, 201
ASSETS				
Ion-Current Assets				
Property, Plant and Equipment	2	187.83		187.6
Capital Work-in-Progress		-	-	-
Intangible Assets		-	-	-
Intangible Assets under Development		-	-	-
		-	187.83	187.6
Financial Assets:				
Investments		-	-	-
Loans		-	-	-
Other Financial Assets		-	-	-
Income Tax Assets (Net)		-	-	-
Other Non-Current Assets	3	0.23	0.23	0.2
Total Non-Current Assets			188.06	187.8
Current Assets				
Inventories	4	3.59	-	-
Financial Assets				
Investments				
Trade Receivables	5	40.49	-	4.2
Cash and Cash Equivalents	6	5.13	49.22	3.6
Bank Balances other than Cash and Cash Equivalents	•		45.22	-
Loans		-	-	-
Other Financial Assets				
Other Current Assets	7	8.46	8.46	9.3
Assets held for Disposal		-	-	5.
Fotal Current Assets			57.68	17.2
TOTAL ASSETS			245.74	205.0
QUITY AND LIABILITIES			243.74	203.0
QUITY				
Equity Share Capital	8	1.19		1.1
	0			
Other Equity		170.66	171.85	175.2
			1/1.85	176.5
IABILITIES				
Non-Current Liabilities				
Financial Liabilities				
Borrowings		-	-	-
Other Financial Liabilities		<u> </u>	-	-
Provisions		-	-	-
Deferred Tax Liabilities (Net)		-	-	-
Other Non-Current Liabilities		-	-	-
otal Non-Current Liabilities				
Current Liabilities				
Trade Payables				
Total Outstanding Dues of Micro Enterprises and Small Enterprises				
Total Outstanding Dues of Creditors other than Micro Enterprises and Small Enterprises	9	32.43	-	12.4
Other Financial Liabilities		-	-	-
Other Current Liabilities	10	41.47	-	15.
Provisions		-	73.89	-
Current Tax Liabilities (Net)				
otal Current Liabilities			73.89	28.
OTAL EQUITY AND LIABILITIES			245.74	205.0

Significant Accounting Policies The accompanying Notes form an integral part of the Financial Statements.

For and on behalf of the Board

For G.P. Kapadia & Co. Chartered Accountants Firm Registration No: 104768W

In terms of our report attached.

Sd/-ATUL B. DESAI Partner Membership No: 30850 Mumbai, May 4 , 2020

Sd/-M B Agarwal Directors DIN-03416254 Sd/-Atul Daga Directors DIN-06416619

#### Bhagwati Lime Stone Company Private Limited

Particulars	Note No.	Period ended Mar 31, 2020	Period ende Mar 31, 201
Revenue from Operations	11	135.89	18.69
Other Income	12	0.25	-
TOTAL INCOME (I)		136.13	18.69
EXPENSES			
Purchases of stock in trade	13	26.50	-
Change in Inventories of finished goods, work-in-progress and stock-in-trade	14	(3.59)	-
Freight Expenses	15	54.66	2.15
Other Expenses	16	63.62	16.95
Depreciation and Amortisation Expense	17	0.05	0.00
TOTAL EXPENSES (II)		141.23	19.11
Profit before Exceptional and Tax Expenses (I)-(II)		(5.10)	(0.42)
Profit before Tax Expenses		(5.10)	(0.42)
Tax Expenses:			
Current Tax		-	-
MAT Credit			
Excess Tax Provision charged related to Prior Periods		-	-
Deferred Tax			-
Total Tax Expense		-	-
Profit for the Period (III)		(5.10)	(0.42)
Other Comprehensive Income			
A (i) Items that will not be reclassified to profit & Loss		-	-
B (i) Items that will be reclassified to profit & Loss		-	-
(ii) Income Tax Relating to Items that will be reclassified to profit & Loss		-	-
Other Comprehensive Income for the Period (IV)		-	-
Total Comprehensive Income/(Loss) for the Period		(5.10)	(0.42)
Earnings Per Equity Share (Face Value ₹#0 each)			
Basic (in ₹#)		(42.86)	(3.54)
Diluted (in ₹#		(42.86)	(3.54)
Weighted Average Number Of Equity Shares (in Nos.)		11,900.00	11,900.00
Weighted Average Number Of Equity Shares incl Diluted Shares (in Nos.)		11,900.00	11,900.00
Significant Accounting Policies	1		
The accompanying Notes form an integral part of the Financial Statements.			
For G.P. Kapadia & Co.			
Chartered Accountants	For and on	behalf of the Board	
Firm Registration No: 104768W			
Sd/-			
ATUL B. DESAI			
Partner			
Membership No: 30850	Sd/-	S	d/-

Mumbai, May 4, 2020

Sd/-M B Agarwal Directors DIN-03416254 Sd/-Atul Daga Directors DIN-06416619

#### Bhagwati Lime Stone Company Private Limited

# Statement Of Changes in Equity For The Period ended Mar 31,2020

#### A . Equity Share Capital

For the Period ended Mar 31, 2020		in ₹ Lacs
Balance as at April 01, 2019	Changes in equity share capital during the Period	Balance as at Mar 31, 2020
1.19	-	1.19

For the Period ended Mar 31, 2019

Balance as at Apr 01,2018	Changes in equity share capital during the Period	Balance as at Mar 31, 2019
1.19	-	1.19

#### **B. Other Equity**

#### For the Period ended Mar 31, 2020

		Reserves & Surplus							
Particulars	Capital Reserve	Securities Premium	Debenture Redemption Reserve	General Reserve	Share option outstanding reserve#	Retained Earnings	portion of Cash Flow Hedges		
Balance as at April 01, 2019		207.86	-	-	-	(32.10)		175.76	
Profit for the Period (1)		-	-	-	-	(5.10)		(5.10)	
Remeasurement gain / loss on defined benefit plan (2)									
Other Comprehensive Income / (loss) for the Period (3)									
Total Comprehensive Income / (loss) for the Period(1+2+3)		207.86	-	-	-	(37.20)		170.66	
Dividends (includes Dividend Distribution Tax)									
Employees Stock Options exercised									
Employees Stock Options granted									
Balance as at Mar 31, 2020		207.86	-	-	-	(37.20)	-	170.66	

# Bhagwati Lime Stone Company Private Limited

Statement Of Changes in Equity For The Period Ended Mar 31, 2019

#### For the Period ended Mar 31, 2019

		Effective	Total Equity					
Particulars	Capital Reserve	Securities Premium	Debenture Redemption Reserve	General Reserve	Share option outstanding reserve#	Retained Earnings	portion of Cash Flow Hedges	
Balance as at Apr 01,2018		207.86	-	-	-	(31.68)		176.18
Profit for the Period (1)		-	-	-	-	(0.42)		(0.42)
Remeasurement gain / loss on defined benefit plan (2)								
Other Comprehensive Income / (loss) for the Period (3)								
Total Comprehensive Income / (loss) for the Period(1+2+3)		207.86	-	-	-	(32.10)		175.76
Dividends (includes Dividend Distribution Tax)								
Employees Stock Options exercised								
Employees Stock Options granted								
Balance as at Mar 31, 2019		207.86	-	-	-	(32.10)		175.76

in ₹ Lacs

#### Bhagwati Limestone Company Private Limited

Cash Flow Statement For The Period Ended Mar 31, 2020

Particulars	As at	As a
Particulars	Mar 31, 2020	Mar 31, 2019
(A) Cash Flow from Operating Activities:		
Profit/(Loss) Before tax	(5.10)	(0.42
Adjustments for:		
Depreciation	0.05	0.00
Sundry Advances written off	-	-
Operating Profit/(Loss) before Working Capital Changes	(5.05)	(0.42
Movements in working capital:		
Increase/(Decrease) in Trade payables and other Liabilities	45.78	10.90
Increase/(Decrease) in Trade receivables & Other Current Assets	(35.42)	(10.22
Cash Used in Operations	5.30	0.26
Direct Taxes Paid (net off Refund)	-	(0.13
Net Cash Used in Operating Activities (A)	5.30	0.13
(B) Cash Flow from Investing Activities:		
Purchase of Property, Plant and Equipment	(0.27)	(0.11
Net Cash generated from / (used in) Investing Activities (B)	(0.27)	-
(B) Cash Flow from Financing Activities:		
Proceeds from Issue of Share Capital	-	-
Interest Paid	-	-
Net Cash Generated from Financing Activities (B)	-	-
et Increase/(Marrease) in Cash and Cash Equivalents (A + B)	5.03	0.02
ash and Cash Equivalents at the Beginning of the Year	3.69	3.67
ash and Cash Equivalents at the End of the Year	5.13	3.69

#### Notes:

1. Cash flow statement has been prepared under the indirect method as set out in Ind AS - 7 specified under Section 133 of the Act.

2. Cash and cash equivalents represent cash and bank balances.

#### Significant Accounting Policies

The Accompanying Notes are an integral part of the Financial Statements. In terms of our report attached.

For G.P. KAPADIA & CO. Chartered Accountants Firm Registration No: 104768W

Sd/-Atul B. Desai (Partner) Membership No: 30850 Place: Mumbai DATE: May 4, 2020

#### For and on behalf of the Board

<sup>sd/-</sup> M B Agarwal Directors DIN-03416254 <sub>Sd/-</sub> Atul Daga Directors DIN-06416619

#### Note 1: Significant Accounting Policies

#### i. Statement of Compliance

These standalone financial statements are prepared in accordance with the Indian Accounting Standards (Ind AS) as per the Companies (Indian Accounting Standards) Rules, 2015 notified under Section 133 of Companies Act, 2013 ("the Act"), and amendments thereto other relevant provisions of the Act and guidelines issued by the Securities and Exchange Board of India (SEBI), as applicable.

The financial statements are authorized for issue by the Board of Directors of the Company at their meeting held on May 04,2020.

#### ii. Basis of Preparation & Presentation:

The financial statements have been prepared on a historical cost basis.

Historical cost is generally based on the fair value of the consideration given in exchange for goods and services.

The statement of financial position presents Assets and Liabilities as current and non-current. For this purpose, an asset is classified as current if:

It is expected to be realized, or is intended to be sold or consumed, in the normal operating cycle; or

It is held primarily for the purpose of trading; or It is expected to realize the asset within 12 months after the reporting period; or

The asset is a cash or equivalent unless it is restricted from being exchanged or used to settle a liability for at least 12 months after the reporting period.

All other assets are classified as non-current.

Similarly, a liability is classified as current if:

It is expected to be settled in the normal operating cycle; or It is held primarily for the purpose of trading; or It is due to be settled within 12 months after the reporting period; or

The Company does not have an unconditional right to defer the settlement of the liability for at least 12 months after the reporting period. Terms of a liability that could result in its settlement by the issue of equity instruments at the option of the counterparty does not affect this classification.

All other liabilities are classified as non-current.

#### iii. Use of Estimates:

The preparation of financial statements in conformity with the Ind AS requires estimates and assumptions to be made that affect the reported amounts of assets and liabilities on the date of the financial statements, the reported amounts of revenues and expenses during the reporting period and the disclosures relating to contingent liabilities as of the date of the financial statements. Although these estimates are based on the management's best knowledge of current events and actions, uncertainty about these assumptions and estimates could result in outcomes different from the estimates. Difference between actual results and estimates are recognized in the period in which the results are known or materialize.

Estimates and underlying assumptions are reviewed on an ongoing basis. Any revision to accounting estimates is recognized prospectively in the current and future periods.

#### iv. Property, Plant and Equipment (PPE):

The initial cost of PPE comprises its purchase price, including import duties and non-refundable purchase taxes, and any directly attributable costs of bringing an asset to working condition and location for its intended use, including relevant borrowing costs and any expected costs of decommissioning, less accumulated depreciation and accumulated impairment losses, if any. Expenditure incurred after the PPE have been put into operation, such as repairs and maintenance, are charged to the Statement of Profit and Loss in the period in which the costs are incurred.

If significant parts of an item of PPE have different useful lives, then they are accounted for as separate items (major components) of PPE.

Material items such as spare parts, stand-by equipment and service equipment are classified as PPE when they meet the definition of PPE as specified in Ind AS 16 – Property, Plant and Equipment.

Any gain or loss on disposal of an item of property, plant and equipment is recognized in the Statement of Profit and Loss.

#### v. Depreciation:

Depreciation is the systematic allocation of the depreciable amount of property, plant & equipment over its useful life and is provided on a straight-line basis over the useful lives as prescribed in Schedule II to the Companies Act, 2013

Depreciable amount for property, plant & equipment is the cost of property, plant & equipment less its estimated residual value. The useful life of property, plant & equipment is the period over which property, plant & equipment is expected to be available for use by an entity, or the number of production or similar units expected to be obtained from the asset by the entity.

#### vi. Provisions, Contingent Liabilities and Contingent Assets:

Provisions are recognized when the Company has a present obligation (legal or constructive) as a result of a past event and it is probable that an outflow of resources, that can be reliably estimated, will be required to settle such an obligation.

If the effect of the time value of money is material, provisions are determined by discounting the expected future cash flows to net present value using an appropriate pre-tax discount rate that reflects current market assessments of the time value of money and, where appropriate, the risks specific to the liability. Unwinding of the discount is recognized in the Statement of Profit and Loss as a finance cost. Provisions are reviewed at each reporting date and are adjusted to reflect the current best estimate.

A present obligation that arises from past events where it is either not probable that an outflow of resources will be required to settle or a reliable estimate of the amount cannot be made, is disclosed as a contingent liability. Contingent liabilities are also disclosed when there is a possible obligation arising from past events, the existence of which will be confirmed only by the occurrence or non-occurrence of one or more uncertain future events not wholly within the control of the Company.

Claims against the Company where the possibility of any outflow of resources in settlement is remote, are not disclosed as contingent liabilities.

Contingent assets are not recognized or disclosed in financial statements since this may result in the recognition of income that may never be realized. However, when the realization of income is virtually certain, then the related asset is not a contingent asset and is recognized.

#### vii. Revenue Recognition:

Revenue is recognized on the basis of approved contracts regarding the transfer of goods or services to a customer for an amount that reflects the consideration to which the entity expects to be entitled in exchange for those goods or services.

- Revenue is measured at the fair value of consideration received or receivable taking into account the amount of discounts, volume rebates, outgoing taxes on sales. Any amount receivable from the customer and are recognized after the control of the goods sold are transferred.
- Dividend income is accounted for when the right to receive the income is established.
- Difference between the sale price and carrying value of investment is recognized as profit or loss on sale / redemption on investment on trade date of transaction.

#### viii. Income Taxes:

Income Tax expenses comprise current tax and deferred tax charge or credit.

Current Tax is measured on the basis of estimated taxable income for the current accounting period in accordance with the applicable tax rates and the provisions of the Income-tax Act, 1961 and other applicable tax laws.

Deferred tax is provided, using the balance sheet method, on all temporary differences at the reporting date between the tax bases of assets and liabilities and their carrying amounts for financial reporting purposes. Deferred tax assets and liabilities are measured at the tax rates that are expected to be applied to the temporary differences when they reverse, based on the laws that have been enacted by the reporting date. Tax relating to items recognized directly in equity is recognized in equity and not in the statement of profit and loss account.

Deferred tax assets and liabilities are offset if there is a legally enforceable right to offset current tax liabilities and assets, and they relate to income taxes levied by the same tax authority, but they intend to settle current tax liabilities and assets on a net basis or their tax assets and liabilities will be realized simultaneously.

Current tax assets and current tax liabilities are offset when there is a legally enforceable right to set off the recognized amounts and there is an intention to settle the asset and the liability on a net basis. Deferred tax assets and deferred tax liabilities are offset when there is a legally enforceable right to set off current tax assets against current tax liabilities; and the deferred tax assets and the deferred tax liabilities relate to income taxes levied by the same taxation authority.

A deferred tax asset is recognized to the extent that it is probable that future taxable profits will be available against which the temporary difference can be utilized. Deferred tax assets are reviewed at each reporting date and are reduced to the extent that it is no longer probable.

#### Minimum Alternate Tax (MAT):

MAT is recognized as an asset only when and to the extent there is convincing evidence that the Company will pay normal income tax during the specified period. In the year in which the MAT credit becomes eligible to be recognized as an asset in accordance with the recommendations contained in the Guidance Note issued by ICAI, the said asset is created by way of a credit to the Statement of Profit and Loss and is shown as MAT Credit Entitlement. The Company reviews the same at each reporting date and writes down the carrying amount of MAT Credit Entitlement to the extent there is no longer convincing evidence to the effect that Company will pay normal Income Tax during the specified period.

#### ix. Earnings Per Share:

The basic Earnings Per Share ("EPS") is computed by dividing the net profit / (loss) after tax for the year attributable to the equity shareholders by the weighted average number of equity shares outstanding during the year.

For the purpose of calculating diluted earnings per share, net profit/(loss) after tax for the year attributable to the equity shareholders and the weighted average number of equity shares outstanding during the year are adjusted for the effects of all dilutive potential equity shares.

#### x. Cash and cash equivalents

Cash and cash equivalents in the statement of financial position comprise cash at bank and in hand, short-term deposits with banks and short-term highly liquid investments that are readily convertible into cash which are subject to insignificant risk of changes in value and are held for the purpose of meeting short-term cash commitments.

### Bhagwati Lime Stone Company Private Limited

#### Note 2

#### **Property Plant and Equipment**

Particulars		Gross I	Block		Dep	reciation ar	d Amortisation		Net Block
	As at	Additions	Deductions/	As at	As at	For the	Deductions/	As at	As a
	April 01, 2019		Adjustments	Mar 31, 2020	April 01, 2019	Period	Adjustments	Mar 31, 2020	Mar 31, 2020
(A) Tangible Assets *									
Land:									
Freehold Land	187.51	-	-	187.51	-	-	-	-	187.51
Leasehold Land		-	-	-		-	-	-	-
Office Equipment	0.11	0.27	-	0.37	0.00	0.05	-	0.05	0.32
Total Tangible Assets	187.62	0.27	-	187.88	0	0	-	0.05	187.83
(B) Capital Work-in-Progress									-
Total Tangible Assets									187.83
Total Assets (A+B+C+D)	187.62	0.27	_	187.88	0	0	_	0.05	187.83

Period ended Mar 31, 2020

### Bhagwati Lime Stone Company Private Limited

#### Note 2

#### Property Plant and Equipment

Property Plant and Equipment									in ₹ Lacs	
Particulars		Gross Block				preciation an	nd Amortisation		Net Block	
	As at April 01, 2018	Additions	Deductions/ Adjustments	As at Mar 31, 2019	As at April 01, 2018	For the year	Deductions/ Adjustments	As at Mar 31, 2019	As at Mar 31, 2019	
(A) Tangible Assets *										
Land:										
Freehold Land	187.51	-	-	187.51	-	-	-	-	187.51	
Office Equipment		0.11	-	0.11	-	-	0.00	0.00	0.10	
Total Tangible Assets	187.51	0.11	-	187.62	-	-	0.00	0.00	187.61	
(B) Capital Work-in-Progress									-	
Total Tangible Assets									187.61	
Total Assets (A+B+C+D)	187.51	0.11	-	187.62	-	-	0.00	0.00	187.61	

#### Period ended Mar 31, 2019

Circle0.0.0.0Circle1.0.0Circle <td< th=""><th></th><th>As a</th><th></th><th>As a</th></td<>		As a		As a
Index Non-OBSENT ASSETS.Image of the sector of		Mar 31, 2020	Mar 3	1, 20
Sandy Dopois0.000Sandy Dopois0.000STAP0.000STAP0.000Sandy Control of source of cost and net realizable units, units of source of cost and net realizable units, units of source of cost and net realizable units of source of cost and net realizable units of cost and net real				
CHARACTCHARACTCHARACTCHARACT1.991.90 <td></td> <td>0.23</td> <td></td> <td>0.3</td>		0.23		0.3
NUMPTORES (Valued at lower of cost and out rabitalies value, unless otherwise status)NUMPTORES (Valued at lower of cost and out rabitalies value, unless otherwise status)3.00NUMPTORES (Valued at lower of cost and out rabitalies value, unless otherwise status)3.00NUMPTORE (Valued at lower of cost and out rabitalies value, unless otherwise status)3.00NUMPTORE (Valued at lower of cost and out rabitalies value, unless otherwise status)3.003.00NUMPTORE (Valued at lower of cost and out rabitalies value, unless otherwise status)3.003.00NUMPTORE (Valued at lower of cost and out rabitalies value, unless otherwise status)3.003.00NUMPTORE (Valued at lower of cost and out rabitalies value, unless otherwise status)3.003.00NUMPTORE (Valued at lower of cost and out rabitalies value, unless otherwise status)3.003.003.00NUMPTORE (Valued at lower of cost and out rabitalies value, unless otherwise status)3.003.003.003.00NUMPTORE (Valued at lower of cost and out rabitalies value, unless otherwise status)3.003.003.003.003.00NUMPTORE (Valued at lower of cost and out rabitalies value, unless otherwise status)3.00				0.3
Finied foods13.9CHT 51.4CHT 51.4Send Control food1.40Send Control food1.40<	NOTE 4			
ONE S3.903.90TAGE ACCIVALES1.403.90Stond, Consker gard3.903.90Stond, Consker gard3.903.90Stond, Consker gard3.903.90Stond, Consker gard3.903.90Stand, Consker gard5.115.11Stand, Consker gard5.115.11Stand, Consker gard5.115.11Stand, Consker gard5.115.11Stand, Consker gard5.115.11Stand, Consker gard6.05.11Stand, Consker gard6.05.11Stand, Consker gard6.05.11Stand, Stand, S		3.50		-
GNT SSSDRATE ALL NAME A				-
NADE INCIDANCES1.46Scenet. Considered good3.46Scenet. Considered good46.49Scenet. Considered good46.49Scenet. Considered good5.33Scenet. Considered good5.34Scenet. Considered good5.35Scenet. Considered good5.35Scenet. Scenet. Sc	NATE F			
Ubusho fourse unitedIIIIIIIIIIIIIIIIIIIIIIIIIIIIIIIII				
ConstructionConstructionConstruction1.1Construction1.1Construction1.1Construction1.1Construction1.1Construction0.1Const	Ultratech Cement Limited	1.46		-
HOTE 6SolarSAMO CAS PUOVALINTSS.S.ISearce Web Hole (Urive A Koore)S.S.ISearce Web Hole (Urive A Koore)S.S.ITOR CLASSITY ASSTSS.S.INore Rouselies (TS A TOSS.S.ISearce Methods (Urive A Koore)S.S.ISearce Methods (Urive A Koore)	Secured, Considered good			4.
Set and scale guirAlerrisISet and with any Guirret Accard)SSSet and with any Guirret Accard)SSSet and SSSSSet and SSSSSet and SSSSSSet and SSSSSSSet and SSSSSSSSSet and SS <td></td> <td>40.49</td> <td>1</td> <td>4.</td>		40.49	1	4.
Balance during thoses (Lorent Account)51.3GRT 251.3GRT 251.3GRT 261.3GRT 262.3GRT 263.3GRT 263.4GRT 263.4GRT 263.4GRT 263.4GRT 263.4GRT 263.4GRT 263.4GRT 263.4GRT 21.0000GRT 21.00000GRT 21.00000GRT 21.000000GRT 21.000000000000GRT 21.000000000000000000000000000000000000				
OTT PUUTT PAR CURRENT ASSTS9.3Dran Readed and SATS9.3Adora Readed and SATS9.3Adora Readed and SATS8.44UTT SATA CURRENT ASSTS8.44UTT SATA CURRENT ASSTS8.44UTT SATA CURRENT ASSTS9.00000SATA SATA SATA SATA SATA SATA SATA SATA		5.13		3.
THRE QUERY ASSTSIOthe Reveales 'TS A TDS0.22Othe Reveales 'TS A TDS0.23Othe Reveales 'TS A TDS0.02Othe Reveales 'TS A TDS0.02Stand, Stander Hully Paid-up0.00Stand, Stander Hully Paid-up0.00Stand Stander Hully Paid-up0.00TARDE FARALLS 'TS A TDS0.00TARDE FARALLS 'TS A TDS0.00Stand Stander Hully Paid-up0.00TARDE FARALLS 'TS A TDS0.00TARDE FARALLS 'TS A TDS<				3.0
Adone Rosy by Development (S B TS B	NOTE 7			
Other Recentables - ICS & TOS0.0.2OTR & CAPTRAL8.00Start CAPTRAL8.00Start CAPTRAL9.0009.000Start CAPTRAL9.000 <t< td=""><td></td><td></td><td></td><td>6.3</td></t<>				6.3
Other Leonables. GTI48.44CTI 8No. of SharesAnnountNo. of SupersCTI 8No. of SupersNo. of SupersNo. of SupersSuppl Stares of Sto each5,000.005,0005,000Suppl Stares of Sto each5,000.005,0005,000Suppl Stares of Sto each1,1980.001,1980.001,1980.00Suppl Stares of Sto each1,1980.001,1980.001,1980.001,1980.00Stares of Stares of Stores1,1980.001				0.
NOTE 5No. of StateAmountNo. of StateQUITY SMARE CVI Dath50,000.0050,000.0050,000.00saud, Subcribed and Fully Parl-up1,000.0050.00saud, Subcribed and Fully Parl-up1,000.0050.00Saudy Abares of Valoech1,000.0050.00Saudy Abares of Valoech Unity parl-up1,000.0050.00Table Parl-up1,000.00100.00Saudy Abares of Valoech Unity parl-up100.00100.00Table Parl-up100.00100.00100.00Saudy Abares of Valoech Conset United100.00100.00Date to Reded Parly -Utatech Conset United20.40100.00Saudy Abares of Valoech Conset United20.40100.00Date to Reded Parly -Utatech Conset United20.40100.00 <td>Other Receivables- GST</td> <td></td> <td></td> <td>2.</td>	Other Receivables- GST			2.
QUITY SHARE CAPTAL         50,000.00         5.00         5.00           Equity Share Of 10 and 11,000.00         11,000.00         11,000.00         11,000.00           Equity Share Of 40 and fully paid-up         11,000.00         11,000.00         11,000.00           Stare Share Marked Fully Paid-up         Not 31, 200.00         Not 31, 200.00         Not 31, 200.00           Stare Share Marked Share Fully Baid-up         Not 31, 200.00         Not 31, 200.00         Not 31, 200.00           Stare Share Marked Share Fully Baid-up And Marked Chemer Limited         132.20         Not 31, 200.00         Not 31, 200.00           Offer 10         132.40         132.40         1         Not 32, 400.00         Not 31, 200.00           Offer 10         132.40         132.40         1         Not 32, 400.00         Not 32, 400.00 <td< td=""><td>NOTE 0</td><td></td><td></td><td>9.3</td></td<>	NOTE 0			9.3
utility shared if to achSecond 0Second 0Stand, Shouthed and Yully Paidup11,00005000Stand, Shouthed and Yully Paidup11,000011,0000Stand, Shouthed and Yully Paidup11,000011,0000Stand, Shouthed and Yully Paidup11,000011,0000Stand Paidue (Inter than Micro, Small and Mediam Enterprise)14 st14 stDate backed Pairy - Ultrated Centre Limited13,00011,00011,000Date backed Pairy - Ultrated Centre Limited12,00012,00012,000Date backed Pairy - Ultrated Centre Limited13,00012,00012,000Date bacced Pairy - Ultrated Centre Lim		No. of Shares Amount	No. o	: Shar
Spond of Up and served, Salaced and Fully Pail or served, Salaced and Fully Pail or served, Salaced and Fully Pail or served, Salaced and Fully Pail or served.Spond served<	Authorised			
fightly shares of 4.00 exh hay paid-up11,900.0011.911.9GRT P ACCENT AND PARADES	Equity Shares of ₹ 10 each	50,000.00 5.00	50	,000.0
Core 9         Ast 4           FADE PAYABLES         Ast 5           Articulars         Mar 31, 3020	Issued, Subscribed and Fully Paid-up			
TADE PARALLES         Image of the state of the sta	Equity Shares of ₹#0 each fully paid-up	11,900.00 1.19	11	,900.
TADE PARALLES         Image of the state of the sta				
Tarde Part () <td></td> <td></td> <td></td> <td></td>				
Tade Apple() (ther than Non, Small and Nedium Entreprises)151.6Dae to Related Party - Ultratech Cement Linited132.271OTE 1032.481THER CURRENT LIABILITIES94.001Dar to Related Party - Ultratech Cement Linited32.401Dar to Related Party - Ultratech Cement Linited32.601Dar to Related Party - Ultratech Cement Linited0.011Dar to Related Party - Ultratech Cement Linited0.011Dar to Related Party - Ultratech Cement Linited0.021Dar to Related Party - Ultratech Cement Linited <t< td=""><td>Particulars</td><td>As a</td><td>:</td><td>As</td></t<>	Particulars	As a	:	As
Due to Retard Party - Ultrated: Centert Lunted17.271OTF 103.433.433.43THER CURRENT LUBLITIES3.2433.433.43Due to Retard Party - Ultrated: Center Lunted2.64013.43Others (or Parvison for Exp & Statutary Habilities)12.0711Others (or Parvison for Exp & Statutary Habilities)13.5911OTF 1113.59111UFUENUE FERO MOPERATIONS13.5911Sale of Luneatorie13.5911OTF 121111UTHE 1.0.01111UTHE 1.0.02111UTHE 1.0.02111UTHE 2.0.021111UTHE 3.0.021111UTHE 4.0.021111UTHE 5.111111UTHE 5.1111111UTHE 5.11111111UTHE 5.11		Mar 31, 2020	Mar 3	1, 20
network32.431THRE NORRENT LIABILITIESSouthy addrer feyoltsDe to Related Pary -Ultrated (cenert Linited)De to Related Pary -Ultrated (cenert Linited)De to Related Pary -Ultrated (cenert Linited)Sale of Linited (cenert Linited)Off 14Unchastes of Stock In NatureUnchastes of Stock In NatureSale of Linited (cenert Linited)Sale of Linited (cenert Linited) </td <td>Trade Payables (other than Micro, Small and Medium Enterprises)</td> <td></td> <td></td> <td>2.3</td>	Trade Payables (other than Micro, Small and Medium Enterprises)			2.3
OTF 10	Due to Related Party -Ultratech Cement Limited			10.
THRE ROUBLENT LABILITIESDite Rolated Pariy -Ultrates for General Limited33.4031Date Rolated Pariy -Ultrates for General Limited12.071Others (in Provision for Eagle Statutory liabilities)113.591OTE 111EVENUE FROM OPERATIONS135.8911Sale of Linestone135.8911OTE 12135.8911THER INCOME0.0111THER INCOME0.0111THER INCOME0.0111Contrast on Income tax Refund0.01111Contrast on Income tax Refund0.01111Contrast on Income tax Refund0.0111 </td <td>NOTE 10</td> <td>32.43</td> <td></td> <td>12.4</td>	NOTE 10	32.43		12.4
De to Related Party -Ultrated. Cemer Limited29,0029,0020,00Others (ind Provision Fors & Statutory liabilities)112,07112,07112,07Core Lind Core Lind Co	OTHER CURRENT LIABILITIES			
Others (inder Powision for Eqs & Statutory liabilities)11.00IOTE 11IIIIIIIIIIIIIIIIIIIIIIIIIIIIIIIII	Security and other deposits	-		0.3
method41.471EVENUE FROM OPERATIONS135.891EVENUE FROM OPERATIONS135.891Sale of luneatone135.891135.8911135.8911OTE 120.010.01THEE INCOME0.020.25OTTE IA0.250UICH ASES OF STOCK IN TRADE26.500Drill Machine (for Resale)26.500OTE 1426.5000INTER INCOME3.5900OTE 153.5900OTE 15000OTE 16000OTE 15000On Finished Products54.660OTE 16000THEE SPENDES000On Finished Products54.6600Oreburden Removal Charges15.8900Oreburden Removal Charges0.1900Tree Partaion Charges0.1900Charles ASS0.19000Charles ASS0.19000Charles ASS0.41000Oreburden Removal Charges0.4100Oreburden Removal Charges0.4100Oreburden Removal Charges0.4100Oreburden Removal Charges0.4100Oreburden Removal Charges0.4100Orebu				15.
NOTE 11Sale of Lineston135.891Sale of Lineston135.891Sale of Lineston135.891Sale of Lineston135.891Sale of Lineston Excellon Conce tax Refund0.011Wheres - Interest on Income tax Refund0.011Wheres - Interest on Income tax Refund0.020OTE 130.2501URCHASES OF STOCK IN TRADE26.500OTE 1426.5001URCHASES OF STOCK IN TRADE26.5001UIM Schine (for Resile)26.5001UIM Schine (for Resile)26.5001UIM Schine (for Resile)26.5001UIM Schine (for Resile)26.5011UIM Schine (for Resile)26.5011UIM Schine (for Resile)3.5911UIM Schine (for Resile)54.6611UIM Schine (for Resile)3.5911UIM Schine (for Resile)54.6611UIM Schine (for Resile)3.5911UIM Schine (for Resile)3.5911UIM Schine (for Resile)3.5911UIM Schine (for Resile)3.5911 <td>Others (Incl Provision for Exp &amp; Statutory liabilities)</td> <td></td> <td></td> <td>0.1</td>	Others (Incl Provision for Exp & Statutory liabilities)			0.1
Sale of Limestone135.891Sale of Limeston135.891VTHER INCOME0.011Where - Interest on Income tax Refund0.010.01Where - Interest on Income tax Refund0.0240.024Where - Interest on Income tax Refund0.050Where - Interest on Income tax Refun	NOTE 11	11.17		15.
INTE 12         INTE 12           VIRE INCOME         0.01           Where S in Income tax Refund         0.01           Where S in Income tax Refund         0.01           Where S in Income tax Refund         0.24           Where S in Income tax Refund         0.25           Wort S in Income tax Refund         0.25           Wort S in Income tax Refund         0.25           Witch ASES OF STOCK IN TRADE         0.25           Drill Machine (for Resale)         26.50           VIRCHASES OF STOCK IN TRADE AND WORK-IN-PROGRESS         0.50           Handers In INVENTORIES OF FINISHED GOODS, STOCK-IN-TRADE AND WORK-IN-PROGRESS         3.59           Handers IN INVENTORIES OF FINISHED GOODS, STOCK-IN-TRADE AND WORK-IN-PROGRESS         3.59           Handers IN INVENTORIES OF FINISHED GOODS, STOCK-IN-TRADE AND WORK-IN-PROGRESS         3.59           Hander S IN INVENTORIES OF FINISHED GOODS, STOCK-IN-TRADE AND WORK-IN-PROGRESS         3.59           Hore S INVENTORIES OF FINISHED GOODS, STOCK-IN-TRADE AND WORK-IN-PROGRESS         3.59           Hore S INVENTORIES OF FINISHED GOODS, STOCK-IN-TRADE AND WORK-IN-PROGRESS         3.59           Hore S INVENTORIES OF FINISHED GOODS, STOCK-IN-TRADE AND WORK-IN-PROGRESS         3.59           Hore S INVENTORIES OF FINISHED GOODS, STOCK-IN-TRADE AND WORK-IN-PROGRESS         3.59           HORE IS INV	REVENUE FROM OPERATIONS			
NOTE 12         THRE NICOME         THRE NICOME         Whers - Interest on Income tax Refund         Ubers - Interest on Income tax Refund         Ubers - Interest on Income tax Refund         Ubers - Interest on Income tax Refund         UBER Label Conterest on Income tax Refund         Inside Conterest on Income tax Refund         Interest on Income tax Refund         Intereston In	Sale of Limestone			18.0
STHER NCOMEIdentify interest on Income tax RefundIdentify interest		135.89	1	18.0
therest on Income tax Refund0.0.1these0.0.2these0.2.5tors I0.2.5URCHASES OF STOCK IN TRADE26.50DIM Machine (for Resale)26.50Core I26.50Core I26.50Core I26.50Core I26.50Core I26.50Core I3.59Core I3.59Core I3.59Core I3.59Core I3.59Core I3.59Core I3.50Core I3.50	NOTE 12			
bits0.14Corrers0.24Variable0.25Variable26.50Corrers26.50Corrers26.50Corrers26.50Corrers26.50Corrers26.50Corrers26.50Corrers26.50Corrers26.50Corrers26.50Corrers26.50Corrers3.59Corrers3.59Corrers3.59Corrers3.50Correr		0.01		-
IOTE 13         IOTE 13           URCHASES OF STOCK IN TRADE         IOTE 14           IOTE 14         26.50           IOTE 14         IOTE 14           IANAGES IN INVENTORIES OF FINISHED GOODS, STOCK-IN-TRADE AND WORK-IN-PROGRESS         IOTE 14           Ione International Internatinternatinternaternational Internatinternational Internationerecol	Others	0.24		-
PURCHASES OF STOCK IN TRADEDnil Machine (for Resale)26.50IOTE 156.50Schart Streich St		0.25		-
Drill Machine (for Resale)     26.50       OTE 14     26.50       Change Sun Inventories     26.50       Finished Goods (Limestone)     3.59       Consing Inventories     3.59       Construction (Limestone)     3.59    <				
NOTE 14		26.50		-
HANGES IN INVENTORIES OF FINISHED GOODS, STOCK-IN-TRADE AND WORK-IN-PROGRESS         Intermedian Contemporal State Sta				-
Sinis furentories        Finished Goods (Linestone)     3.59       FIGH FADAD FORWARDING EXPENSE        ONF FIDS     54.66       ODE 15     54.66       ODE 15     54.66       ODE 15     54.66       ODE 15     54.66       DOTE 15     54.66       DOTE 15     54.66       DOTE 16     54.66       DUTE 16     54.66       DUTE 16     54.66       DUTE 16     7.00       DUTE 16 AUGUARDING EXPENSES     6.015       Core During Charges     7.00       Core During Charges     7.00       Ret (Including Lease Rent)     0.19       Rates and Taxes     3.19       Sundry Balances Written off     0.15       Sundry Balances Written off     0.475       Professional Fees     0.44       Miscellaneous Expenses     0.44       Miscellaneous Expenses     0.43.6       DT1     54.66     1       DEPERCIATION AND AMORTISATION EXPENSE     56.6       Depreciation     0.05	NOTE 14			
Finished Goods (Limestone)       3.59         OTF 15       3.50         REIGHT AND FORWARDING EXPENSE       54.66         On Finished Products       54.66         OTE 15       54.66         OTTE 16         THER EXPENSES         Umeston Extraction/Mining charges         Overburden Renoval Charges       7.00         Orte Plantaion Charges       7.00         Tree Plantaion Charges       7.00         States and Taxes       7.00         Addit Fees       0.119         Sundry Blances Written off       0.15         Professional Fees       0.44         Miscellaneous Expenses       0.44         Three Spenses       0.44         Professional Fees       0.44         Discellaneous Expenses       0.44         Three Spenses       0.44         Discellaneous Expenses       0.45         Discellaneous Expenses       0.45         Discellaneous Expenses       0.45         Discellaneous Expenses				
NOTE 1S         REIGHT AND FORWARDING EXPENSE       S4.66         On Finished Products       S4.66         On Finished Products       S4.66         OTE 10       S4.66         THER EXPENSES       S4.66         Overburden Removal Charges       7.70         There Plantation Charges       7.70         Rent (including Lease Rent)       0.119         Rates and Taxes       17.99         Audit Fees       0.15         Sundry Balances Written off       0.475         Professional Fees       0.44         Miscellaneous Expenses       9.44         IDTE 1       15.20         EXPENSES       10.15         Depreciation Anontisation Expenses       0.43         Professional Fees       0.44         Miscellaneous Expenses       9.44         EXPENSES       10.15         EXPENSES       10.15         Depreciation And Anontisation Expenses       9.44		3 50		-
IOTE 15           REIGHT AND FORWARDING EXPENSE         S4.66           On Finished Products         S4.66           OTE 16         S4.66           There Renation (Mining charges)         15.89           Overburden Removal Charges         7.70           There Planation Charges         0.19           Rates and Taxes         0.19           Audit Fees         0.15           Car Expenses         0.15           Sundry Balances Written off         0.15           Professional Fees         0.44           Miscellaneous Expenses         0.43           Tota Expenses         0.44           Sundry Balances Written off         0.36           Professional Fees         0.44           Miscellaneous Expenses         0.43           Tota Expenses         0.44           Depreciation AND AMORTISATION EXPENSE         Expenses				-
On Finished Products     54.66       ST4.66     54.66       ST4.67     54.66       ST4.68     54.66       ST4.60     54.66       States And States And States And States And States And Taxes     60.19       Car Expenses     60.19       States and Taxes And Taxe	NOTE 15			
VOTE 16         VITHER EXPENSES         Limestone Extraction/Mining charges         Overburden Removal Charges         Tere Plantaion Charges         Tere Plantaion Charges         Rent (including Lease Rent)         Quest         Audit Fees         Car Expenses         Sundry Balances Written off         Professional Fees         Miscellaneous Expenses         QOTE 17         EXPERCIATION AND AMORTISATION EXPENSE         Depreciation         Depreciation	FREIGHT AND FORWARDING EXPENSE			
NOTE 16           STHER EXPENSES         Imesone Extraction/Mining charges         Imesone <tttttttttttttttttttttttttttttttttttt< td=""><td>Un Finisnea products</td><td></td><td></td><td>2.</td></tttttttttttttttttttttttttttttttttttt<>	Un Finisnea products			2.
DTHER EXPENSES     Imediation       Limestone Extraction/Mining charges     IS.89       Overburden Removal Charges     7.70       Tree Plantaion Charges     7.07       Rent (including Lease Rent)     0.19       Rates and Taxes     17.99       Addit Fees     0.15       Sundry Balances Written off     0.15       Professional Fees     0.44       Miscellaneous Expenses     0.44       Totestonal Fees     0.44       Totestonal Fees     0.44       Depreciation ADD AMORTISATION EXPENSE     6.62       Depreciation     0.05	NOTE 16	54.00		۷.
Overburden Removal Charges         7.70           Tree Planaion Charges         7.07           Rent (including Lease Rent)         0.19           Rates and Taxes         0.19           Audit Fees         0.15           Sundry Balances Written off         0.44           Professional Fees         0.44           Miscellaneous Expenses         9.44           Professional Fees         63.62         10           PROFEDITION AND AMORTISATION EXPENSE         Depreciation         0.05	OTHER EXPENSES			
Tree Plantalion Charges     7.07       Rent (including Lease Rent)     0.19       Rates and Taxes     0.17.99       Audit Fees     0.15       Cr Expenses     0.15       Sundry Balances Written off     0.15       Professional Fees     0.44       Miccellaneous Expenses     0.44       Tore     0.44       Professional Fees     0.44       Depreciation AND AMORTISATION EXPENSE     0.45       Depreciation     0.05	Limestone Extraction/Mining charges			4.
Rent (including Lease Rent)         0.19           Rates and Taxes         0.17           Adds And Taxes         0.015           Car Spanses         0.015           Car Expenses         0.475           Sundry Balances Written off         0.475           Professional Fees         0.44           Miscellaneous Expenses         0.44           TOTE T         0.63.62           EXPERCIATION AND AMORTISATION EXPENSE         0.055	Overburden Removal Charges			2.2
Rates and Taxes         17.99           Audit Fees         0.15           Csr Expenses         4.07           Sundry Balances Written off         -           Professional Fees         0.44           Miscellaneous Expenses         9.444           Professional Fees         0.44           TOTE         63.62         10           EXPERCIATION AND AMORTISATION EXPENSE         0.05				1.
Audit Fees     0.15       Csr Expenses     0.475       Sundry Balances Written off     0.4       Professional Fees     0.44       Miscellancous Expenses     9.44       Torter     63.62       INTERPRECIATION AND AMORTISATION EXPENSE     9.45       Depreciation     0.05	Rates and Taxes			7.3
Sundry Balances Written off            Professional Fees         0.44           Miscellaneous Expenses         9.44           Total Control         63.62         10           NOTE 17	Audit Fees			0.
Professional Fees         0.44           Miscellaneous Expenses         9.44           Comparison         63.62         11           OPT FOR COMPARISATION EXPENSE         0000         1000           Depreciation         0.05         1000	Csr Expenses	4.75		-
Miscellaneous Expenses         9.44           0         63.62         10           IOTE 17         FERECIATION AND AMORTISATION EXPENSE         0           Depreciation         0.05         10	Sundry Balances Written off	-		-
63.62     11       VOTE 17     1       SEPRECIATION AND AMORTISATION EXPENSE     0       Depreciation     0.05	Professional Fees			0.8
INTE 17 DEPRECIATION AND AMORTISATION EXPENSE Depreciation 0.05	Miscellaneous Expenses			0.0
Depreciation         0.05	NOTE 17	63.62		16.9
Depreciation 0.05	DEPRECIATION AND AMORTISATION EXPENSE			
	Depreciation	0.05		0.
				0.0

Note 18 - Disclosure of Related Parties / Related Party as required by Ind AS 24 "Related Party Disclosures":

(A) List of Related Parties:			(in ₹ Lac)	
Name of Related Party Incorporation	Country of		ding and Voting ower	
(I) Holding Company:		As at Mar 31, 2020	As at Mar 31, 2019	
UltraTech Cement Limited		100%		

# (B)The following transactions were carried out withthe related parties in the ordinary course of business:(in₹ Lac)

Nature of Transaction/Relationship	Mar 31, 2020	Mar 31, 2019
Receiving of Services:		
Holding Company:		
UltraTech Cement Limited	36.40	10.15
Total	36.40	10.15
Providing Sales/Services:		
UltraTech Cement Limited	38.47	-
Total	38.47	-

(C) Outstanding Balances:		(in ₹ Lac)
Nature of Transaction/Relationship	As at Mar 31,2020	As at Mar 31, 2019
Trade payables:		
Holding Company:		
UltraTech Cement Limited	15.81	10.15
Other Current Liabilities:		
Holding Company:		
UltraTech Cement Limited	29.40	15.35
Total	45.20	25.49

Terms and Conditions of transactions with Related Parties:

The sales to and purchases from related parties are made on terms equivalent to those that prevail in arm's length transactions. Outstanding balances at the Period-end are unsecured and interest free and settlement occurs in cash. There have been no guarantees provided or received for any related party receivables or payables.

Note 19 - Earning per Share (EPS):		(in ₹ Lac)	
Particulars	Period Ended Mar 31, 2020	Period Ended Mar 31, 2019	
(A) Basic EPS:			
(i) Net Profit/(loss) attributable to Equity Shareholders	(5.10)	(.42)	
(ii) Weighted average number of Equity Shares outstanding (Nos.)	11,900	11,900	
Basic EPS (Rs.) (i)/(ii)	(42.86)	(3.54)	

Ν	0	Γ	ES

Note 20 – Auditors' remuneration (excluding service tax) and expenses		(in ₹ Lac)
Particulars	Period Ended Mar 31, 2020	Period Ended Mar 31, 2019
(A) Statutory Auditors:		
Audit fees	0.15	0.15
Total	0.15	0.15

#### Note 21

In light of the COVID-19 outbreak being declared a pandemic by the World Health Organization, the Company has been taking various precautionary measures to protect employees and workmen, their families, and the eco system in which they interact, while at the same time ensuring business continuity. The company expects to recover the carrying amount of all its assets including inventory, receivables and loans in the ordinary course of business based on information available on current economic conditions. The company will continue to monitor any material changes on future economic conditions.

As a step in this direction and taking into account the directives of both the Central and State Governments, the Company had suspended operations w.e.f. 23/03/2020 and since than sales volume impacted for the month of March'20. The Company is regularly monitoring the situation and operations are being resumed in a phased manner.

Signatures to Note '1' to '21'

In terms of our reports attached. For G.P. Kapadia & Co. Chartered Accountants Firm Registration No: 104768W For and on behalf of the Board

Sd/-ATUL B. DESAI

Partner Membership No: 30850 Sd/-M B Agarwal

Director DIN-03416254 Sd/-Atul Daga

Director DIN-06416619

Mumbai: May 4, 2020

# **DAKSHIN CEMENTS LIMITED**

G. P. KAPADIA & CO. CHARTERED ACCOUNTANTS Tel. : 2265 4239, 2265 4313 E-mail : gpkco@yahoo.com

Hamam House, Ambalal Doshi Marg, Mumbai - 400 001.

# INDEPENDENT AUDITORS' REPORT TO THE MEMBERS OF DAKSHIN CEMENT LIMITED

Report on the Audit of the Ind AS Financial Statements

We have audited the Ind AS financial statements of Dakshin Cement Limited ("the Company"), which comprise the Balance Sheet as at 31 March 2020, and the Statement of Profit and Loss (including Other Comprehensive Income), the Statement of Changes in Equity and the Cash Flow Statement for the year then ended, and notes to the Ind AS financial statements, including a summary of the significant accounting policies and other explanatory information (herein after referred to as "Ind AS financial statements")

Q.

In our opinion and to the best of our info1mation and according to the explanations given to us, the aforesaid Ind AS financial statements give the information required by the Companies Act, 2013 ("the Act") in the manner so required and give a true and fair view in conformity with the accounting principles generally accepted in India, of the state of affairs of the Company as at 31 March 2020, its profit (including other comprehensive income), changes in equity and its cash flows for the year ended on that date.

#### **Basis for Opinion**

We conducted our audit in accordance with the Standards on Auditing (SAs) specified under Section 143(10) of the Act. Our responsibilities under those SAs are fm1her described in the Auditor's Responsibilities for the Audit of the Ind AS financial Statements section of our report. We are independent of the Company in accordance with the Code of Ethics issued by the Institute of Chartered Accountants of India together with the ethical requirements that are relevant to our audit of the Ind AS financial statements under the provisions of the Act and the Rules thereunder, and we have fulfilled our other ethical responsibilities in accordance with these requirements and the Code of Ethics. We believe that the audit evidence we have obtained is sufficient and appropriate to provide a basis for our opinion.

#### **Key Audit Matters**

Key audit matters are those matters that, in our professional judgment, were of most significance in our audit of the Ind AS financial statements of the current year. These matters were addressed in the context of our audit of the Ind AS financial statements as a whole, and in fanning our opinion thereon, and we do not provide a separate opinion on these matters.

#### **Other Information**

The Company's management and Board of Directors are responsible for the other information. The other information comprises the information included in the Company's annual report, but does not include the financial statements and our auditor's report thereon.

Our opinion on the Ind AS financial statements does not cover the other information and we do not express any form of assurance conclusion thereon.

In connection with our audit of the Ind AS financial statements, our responsibility is to read the other information and, in doing so, consider whether the other information is materially inconsistent with the Ind AS financial statements or our knowledge obtained in the audit or otherwise appears to be materially misstated. If, based on the work we have performed, we conclude that there is a material

misstatement of this other information; we are required to report that fact. We have nothing to report in this regard.

# Management's Responsibility for the Ind AS Financial Statements

The Company's management and Board of Directors are responsible for the matters stated in Section 134(5) of the Act with respect to the preparation of these Ind AS financial statements that give a true and fair view of the state of affairs, profit and other comprehensive income, changes in equity and cash flows of the Company in accordance with the accounting principles generally accepted in India, including the Indian Accounting Standards (Ind AS) specified under Section 133 of the Act. This responsibility also includes maintenance of adequate accounting records in accordance with the provisions of the Act for safeguarding of the assets of the Company and for preventing and detecting frauds and other irregularities; selection and application of appropriate accounting policies; making judgments and estimates that are reasonable and prudent; and design, implementation and maintenance of adequate internal financial controls that were operating effectively for ensuring the accuracy and completeness of the accounting records, relevant to the preparation and presentation of the Ind AS financial statements that give a true and fair view and are free from material misstatement, whether due to fraud or error.

In preparing the Ind AS financial statements, management and Board of Directors are responsible for assessing the Company's ability to continue as a going concern, disclosing, as applicable, matters related to going concern and using the going concern basis of accounting unless management either intends to liquidate the Company or to cease operations, or has no realistic alternative but to do so.

The Board of Directors is also responsible for overseeing the Company's financial reporting process.

# Auditor's Responsibilities for the Audit of the Ind AS Financial Statements

Our objectives are to obtain reasonable assurance about whether the Ind AS financial statements as a whole are free from material misstatement, whether due to fraud or error, and to issue an auditor's report that includes our opinion. Reasonable assurance is a high level of assurance, but is not a guarantee that an audit conducted in accordance with SAs will always detect a material misstatement when it exists. Misstatements can arise from fraud or error and are considered material if, individually or in the aggregate, they could reasonably be expected to influence the economic decisions of users taken on the basis of these Ind AS financial statements.

As part of an audit in accordance with SAs, we exercise professional judgment and maintain professional scepticism throughout the audit. We also:

• Identify and assess the risks of material misstatement of the Ind AS financial statements, whether due to fraud or error, design and perform audit procedures responsive to those risks, and obtain audit evidence that is sufficient and appropriate to provide a basis for our opinion. The risk of not detecting a material misstatement resulting from fraud is higher than for one resulting from error, as fraud may involve collusion, forgery, intentional omissions, misrepresentations, or the override of internal control.

• Obtain an understanding of internal control relevant to the audit in order to design audit procedures that are appropriate in the circumstances. Under Section 143(3)(i) of the Act, we are also responsible for expressing our opinion on whether the company has adequate internal financial controls with reference to financial statements in place and the operating effectiveness of such controls.

• Evaluate the appropriateness of accounting policies used and the reasonableness of accounting estimates and related disclosures made by management.

• Conclude on the appropriateness of management's use of the going concern basis of accounting and, based on the audit evidence obtained, whether a material uncertainty exists related to events or conditions that may cast significant doubt on the Company's ability to continue as a going concern. If we conclude that a material uncertainty exists, we are required to draw attention in our auditor's report to the related disclosures in the Ind AS financial statements or, if such disclosures are inadequate, to modify our opinion. Our conclusions are based on the audit evidence obtained up to the date of our auditor's report. However, future events or conditions may cause the Company to cease to continue as a going concern.

• Evaluate the overall presentation, structure and content of the Ind AS financial statements, including the disclosures, and whether the Ind AS financial statements represent the underlying transactions and events in a manner that achieves fair presentation.

We communicate with those charged with governance regarding, among other matters, the planned scope and timing of the audit and significant audit findings, including any significant deficiencies in internal control that we identify during our audit.

We also provide those charged with governance with a statement that we have complied with relevant ethical requirements regarding independence, and to communicate with them all relationships and other matters that may reasonably be thought to bear on our independence, and where applicable, related safeguards.

From the matters communicated with those charged with governance, we determine those matters that were of most significance in the audit of the Ind AS financial statements of the current period and are therefore the key audit matters. We describe these matters in our auditors' report unless law or regulation precludes public disclosure about the matter or when, in extremely rare circumstances, we determine that a matter should not be communicated in our report because the adverse consequences of doing so would reasonably be expected to outweigh the public interest benefits of such communication.

#### **Report on Other Legal and Regulatory Requirements**

- 1. As required by the Companies (Auditors' Report) Order, 2016 ("the Order") issued by the Central Government in terms of Section 143 (11) of the Act, we give in the "Annexure A" a statement on the matters specified in paragraphs 3 and 4 of the Order, to the extent applicable.
- (A) As required by Section 143(3) of the Act, we report that:
- a) We have sought and obtained all the information and explanations which to the best of our knowledge and belief were necessary for the purposes of our audit;
- b) In our opinion, proper books of account as required by law have been kept by the Company so far as it appears from our examination of those books;

- c) The Balance Sheet, the Statement of Profit and Loss (including Other Comprehensive Income), the Statement of Changes in Equity and the Cash Flow Statement dealt with by this Report are in agreement with the books of account;
- d) In our opinion, the aforesaid Ind AS financial statements comply with the Ind AS specified under Section 133 of the Act;
- e) On the basis of the written representations received from the directors as on 31 March 2020 taken on record by the Board of Directors, none of the directors is disqualified as on 31 March 2020 from being appointed as a director in terms of Section 164(2) of the Act;
- f) With respect to the adequacy of the internal financial controls with reference to financial statements of the Company and the operating effectiveness of such controls, refer to our separate Report in "Annexure B"; and
- (B) With respect to the other matters to be included in the Auditors' Report in accordance with Rule 11 of the Companies (Audit and Auditors) Rules, 2014, in our opinion and to the best of our information and according to the explanations given to us:
- i. The Company has disclosed the impact of pending litigations as at 31 March 2020 on its financial position in its Ind AS financial statements.
- ii. The Company has made provision, as required under the applicable law or accounting standards, for material foreseeable losses, if any, on long-term contracts including derivative contracts.
- iii. There has been no delay in transferring amounts, required to be transferred, to the investor Education and Protection Fund by the Company; and
- (C) With respect to the matter to be included in the Auditors' Report under Section 197(16) of the Act, in our opinion and according to the information and explanations given to us, the remuneration paid by the Company to its directors during the current year is in accordance with the provisions of Section 197 of the Act. The remuneration paid to any director is not in excess of the limit laid down under Section 197 of the Act. The Ministry of Corporate Affairs has not prescribed other details under Section 197(16) which are required to be commented upon by us.

For G.P Kapadia & Co. *Chartered Accountants* Firm Registration No: 104768W

Atul B. Desai Partner Membership No: 030850 Mumbai Date: 04<sup>th</sup> May 2020. UDIN:20030850AAAAGR4284

# ANNEXURE 1 TO THE INDEPENDENT AUDITORS' REPORT

[Referred to in paragraph 1 under 'Report on Other Legal and Regulatory Requirements' in the Independent Auditor's Report of even date to the members of DAKSHIN CEMENT LIMITED on the financial statements for the year ended March 31, 2020]

1) (a) The Company has maintained proper records showing full particulars, including quantitative details and situation of fixed assets;

(b) The Fixed Assets have been physically verified by the management in a phased manner, designed to cover all the items over a period of three years, which in our opinion, is reasonable having regard to the size of the company and nature of its business. Pursuant to the program, a portion of the fixed asset has been physically verified by the management during the year and no material discrepancies between the books records and the physical fixed assets have been noticed.

- (c) The title deeds of immovable properties are held in the name of the company.
- 2) (a) The management has conducted the physical verification of inventory at reasonable intervals.

(b) The discrepancies noticed on physical verification of the inventory as compared to books records which has been properly dealt with in the books of account were not material.

- 3) The Company has not granted any loans, secured or unsecured to companies, firms, Limited Liability partnerships or other parties covered in the Register maintained under section 189 of the Act. Accordingly, the provisions of clause 3 (iii) (a) to (C) of the Order are not applicable to the Company and hence not commented upon.
- 4) ) In our opinion and according to the information and explanations given to us, the company has complied with the provisions of section 185 and 186 of the Companies Act, 2013 In respect of loans, investments, guarantees, and security.
- 5) The Company has not accepted any deposits from the public and hence the directives issued by the Reserve Bank of India and the provisions of Sections 73 to 76 or any other relevant provisions of the Act and the Companies (Acceptance of Deposit) Rules, 2015 with regard to the deposits accepted from the public are not applicable.

- 6) We have broadly reviewed the cost records maintained by the Company as prescribed by the Central Government under Sub Section (1) of Section 148 of the Companies Act, 2013, and are of the opinion that, prima facie, the prescribed cost records have been made and maintained. We have, however, not made a detailed examination of the cost records with a view to determine whether they are accurate or complete.
- 7) (a) According to information and explanations given to us and on the basis of our examination of the books of account, and records, the Company has been generally regular in depositing undisputed statutory dues including Provident Fund, Employees State Insurance, Income-Tax, Goods & Service Tax, Sales tax, Service Tax, Duty of Customs, Duty of Excise, Value added Tax, Cess and any other statutory dues with the appropriate authorities. According to the information and explanations given to us, no undisputed amounts payable in respect of the above were in arrears as at March 31, 2020 for a period of more than six months from the date on when they become payable.

(b) According to the information and explanation given to us, there are no dues of income tax, sales tax, service tax, duty of customs, duty of excise, value added tax outstanding on account of any dispute.

- 8) In our opinion and according to the information and explanations given to us, the Company has not defaulted in the repayment of dues to financial institutions, banks, government and debenture holders.
- 9) Based upon the audit procedures performed and the information and explanations given by the management, the company has not raised moneys by way of initial public offer or further public offer including debt instruments and term Loans. Accordingly, the provisions of clause 3 (ix) of the Order are not applicable to the Company and hence not commented upon.
- **10)** Based upon the audit procedures performed and the information and explanations given by the management, we report that no fraud by the Company or on the company by its officers or employees has been noticed or reported during the year.
- 11) Based upon the audit procedures performed and the information and explanations given by the management, the managerial remuneration has been paid or provided in accordance with the requisite approvals mandated by the provisions of section 197 read with Schedule V to the Companies Act;
- **12)** In our opinion, the Company is not a Nidhi Company. Therefore, the provisions of clause 4 (xii) of the Order are not applicable to the Company.
- 13) In our opinion, all transactions with the related parties are in compliance with section 177 and 188 of Companies Act, 2013 and the details have been disclosed in the Financial Statements as required by the applicable accounting standards.

- 14) Based upon the audit procedures performed and the information and explanations given by the management, the company has not made any preferential allotment or private placement of shares or fully or partly convertible debentures during the year under review. Accordingly, the provisions of clause 3 (xiv) of the Order are not applicable to the Company and hence not commented upon.
- **15)** Based upon the audit procedures performed and the information and explanations given by the management, the company has not entered into any non-cash transactions with directors or persons connected with him. Accordingly, the provisions of clause 3 (xv) of the Order are not applicable to the Company and hence not commented upon.
- 16) In our opinion, the company is not required to be registered under section 45 IA of the Reserve Bank of India Act, 1934 and accordingly, the provisions of clause 3 (xvi) of the Order are not applicable to the Company and hence not commented upon.

For G. P. KAPADIA & Co. Chartered Accountants Firm Registration No.104768W

Atul B. Desai Partner Membership No. : 030850 Place: Mumbai Date : 04<sup>th</sup> May 2020 UDIN: 20030850AAAAGR4284

# **ANNEXURE 2 TO THE INDEPENDENT AUDITOR'S REPORT**

[Referred to in paragraph 2 under 'Report on Other Legal and Regulatory Requirements' in the Independent Auditor's Report of even date to the members of DAKSHIN CEMENT LIMITED on the financial statements for the year ended March 31, 2020]

### Report on the Internal Financial Controls over Financial Reporting under Clause (i) of Subsection 3 of Section 143 of the Companies Act, 2013 ("the Act")

We have audited the internal financial controls over financial reporting of DAKSHIN CEMENT LIMITED ("the Company") as of March 31, 2020 in conjunction with our audit of the financial statements of the Company for the year ended on that date.

### Management's Responsibility for Internal Financial Controls

The Company's management is responsible for establishing and maintaining internal financial controls based on the essential components of internal control stated in the Guidance Note on Audit of Internal Financial Controls over Financial Reporting issued by The Institute of Chartered Accountants of India (ICAI). These responsibilities include the design, implementation and maintenance of adequate internal financial controls that were operating effectively for ensuring the orderly and efficient conduct of its business, including adherence to company's policies, the safeguarding of its assets, the prevention and detection of frauds and errors, the accuracy and completeness of the accounting records, and the timely preparation of reliable financial information, as required under the Companies Act, 2013.

#### **Auditors' Responsibility**

Our responsibility is to express an opinion on the Company's internal financial controls over financial reporting based on our audit. We conducted our audit in accordance with the Guidance Note on Audit of Internal Financial Controls over Financial Reporting (the "Guidance Note") and the Standards on Auditing, to the extent applicable to an audit of internal financial controls, both issued by the Institute of Chartered Accountants of India. Those Standards and the Guidance Note require that we comply with ethical requirements and plan and perform the audit to obtain reasonable assurance about whether adequate internal financial controls over financial reporting was established and maintained and if such controls operated effectively in all material respects.

Our audit involves performing procedures to obtain audit evidence about the adequacy of the internal financial controls system over financial reporting and their operating effectiveness. Our audit of internal financial controls over financial reporting included obtaining an understanding of internal financial controls over financial reporting, assessing the risk that a material weakness exists, and testing and evaluating the design and operating effectiveness of internal control based on the assessed risk. The procedures selected depend on the auditor's judgement, including the assessment of the risks of material misstatement of the financial statements, whether due to fraud or error.

We believe that the audit evidence we have obtained is sufficient and appropriate to provide a basis for our audit opinion on the Company's internal financial controls system over financial reporting.

#### Meaning of Internal Financial Controls over Financial Reporting

A company's internal financial control over financial reporting is a process designed to provide Reasonable assurance regarding the reliability of financial reporting and the preparation of financial statements for external purposes in accordance with generally accepted accounting principles. A company's internal financial control over financial reporting includes those policies and procedures that (1) pertain to the maintenance of records that, in reasonable detail, accurately and fairly reflect the transactions and dispositions of the assets of the company;(2)provide reasonable assurance that transactions are recorded as necessary to permit preparation of financial statements in accordance with generally accepted accounting principles, and that receipts and expenditures of the company are being made only in accordance with authorisations of management and directors of the company; and (3) provide reasonable assurance regarding prevention or timely detection of unauthorised acquisition, use, or disposition of the company's assets that could have a material effect on the financial statements.

### Inherent Limitations of Internal Financial Controls over Financial Reporting

Because of the inherent limitations of internal financial controls over financial reporting, including the possibility of collusion or improper management override of controls, material misstatements due to error or fraud may occur and not be detected. Also, projections of any evaluation of the internal financial controls over financial reporting to future periods are subject to the risk that the internal financial control over financial reporting may become inadequate because of changes in conditions, or that the degree of compliance with the policies or procedures may deteriorate.

### Opinion

In our opinion, the Company has, in all material respects, an adequate internal financial controls system over financial reporting and such internal financial controls over financial reporting were operating effectively as at March 31, 2020, based on the essential components of internal control stated in the Guidance Note on Audit of Internal Financial Controls over Financial Reporting issued by The Institute of Chartered Accountants of India (ICAI).

For G. P. KAPADIA & Co. Chartered Accountants FRN.104768W

Atul B. Desai Partner Membership No. : 030850 Place: Mumbai Date: 4<sup>th</sup> May 2020 UDIN: 20030850AAAAGR4284

#### Dakshin Cement Limited

# BALANCE SHEET AS AT MARCH 31, 2020

			₹in Lakhs
Particulars	Note No.	As at	As at
		Mar 31, 2020	Mar 31, 2019
ASSETS			
Non-current assets			-
Current assets			
Current Tax Assets (Net)	1	-	0.38
Other current assets		-	-
Total Assets		-	0.38
EQUITY AND LIABILITIES			
Equity			
Equity Share Capital	2	5.00	5.00
Other Equity		(5.00)	(5.36)
			(0.36)
LIABILITIES			
Non-current liabilities		-	-
Current liabilities			
Other current liabilities	3	-	0.74
Provisions		-	-
Total Equity and Liabilities		-	0.38

Signatures to Notes '1' to '6' In terms of our report attached.

For G.P. Kapadia & Co. Chartered Accountants Firm Registration No: 104768W For and on behalf of the Board

Sd/-Sd/-ATUL B. DESAIMukesh AgarwalAtul DagaMembership No: 030850DirectorDirectorPartnerPirece :DirectorPlace :MumbaiLine :Line :Date:May 4, 2020Line :Line :

#### Dakshin Cement Limited

STATEMENT OF PROFIT AND LOSS FOR THE YEAR ENDED MARCH 31,2020.

			₹ in Lakhs
Particulars	Note No.	For the year ended Mar 31, 2020	For the year ended Mar 31,2019
Revenue from Operations		-	
Other Income	4	0.79	-
Total Income (I)		0.79	-
Expenses			
Other Expenses	5	0.43	0.10
Total Expenses (II)		0.43	0.10
Profit before Tax		0.36	(0.10)
Tax Expenses:			
Current Tax			
Deferred Tax Charge			
Total		-	
Profit for the Year		0.36	(0.10)
Earnings Per Equity Share (Face Value#c	t0 each)		
Basic (in c)		0.72	(0.20)
Diluted (in c)		0.72	(0.20)

Accounting Policies

Accompanying Notes are an integral Part of the Finnacial Stataments

In terms of our report attached. For G.P. Kapadia & Co. Chartered Accountants Firm Registration No: 104768W

Sd/-Atul B. Desai Membership No: 030850 Partner Place :Mumbai Date:May 4, 2020 For and on behalf of the Board

Sd/-Mukesh Agarwal Director Sd/-Atul Daga Director

Notes to Financial Statements		₹ in Lakhs
NOTE 1	As at Mar 31, 2020	As at Mar 31,2019
CURRENT TAX ASSETS		
Advance Tax	-	0.38
	-	0.38

Particulars		As at		As a
Pal liculais		Mar 31, 2020		Mar 31, 201
NOTE 2	No. of Shares		No. of Shares	
EQUITY SHARE CAPITAL				
Authorised				
Equity Shares of ₹ 10 each	5,00,000	50.00	5,00,000	50.00
Issued, Subscribed and Fully Paid-up				
Equity Shares of ₹#0 each fully paid-up	50,000	5.00	50,000	5.00
Equity Shares of ≹#10 each fully paid-up	50,000	5.00	50,000	5

	No. of Shares	₹ in Lakhs	No. of Shares	₹ in Lakhs
Outstanding at the beginning of the year	50,000	5.00	50,000	5.00
Add: Shares issued to UltraTech Cement Ltd	-	-		
		-		
Outstanding at the end of the year	50,000	5.00	50,000	5.00
(b) Shares held by Holding Company	50,000	5.00	50000	5.00
UltraTech Cement Limited				
(c) List of shareholders holding more than 5% of Paid-up Equity Share Capital	lo. of Shares	% Holding	No. of Shares	% Holding
UltraTech Cement Limited	50,000	100.00%	50,000	100.00%
NOTE 3		As at Mar 31, 2020		As at Mar 31,2019
		As at Mar 31, 2020		As at Mar 31,2019
		As at Mar 31, 2020	_	As at Mar 31,2019
OTHER CURRENT LIABILITIES		As at Mar 31, 2020		0.74
OTHER CURRENT LIABILITIES Liability for Capital Goods Others Others		-		0.74
Others NOTE 4				0.74
OTHER CURRENT LIABILITIES Liability for Capital Goods Others Others		-	-	0.74

NOTE 5	As at Mar 31, 2020	As at Mar 31,2019
Other Expenses		
Audit Fees	0.05	0.10
Advance Tax write off	0.38	
	0.43	0.10

## Dakshin Cement Limited Statement of Changes in Equity for the year ended March 31,2020

#### A . Equity Share Capital

For the year ended March 31, 2020		₹ in Lakhs
Balance as at April 01, 2019	Changes in equity share capital during the year	Balance as at March 31,2020
5.00	-	5.00

#### For the year ended March 31, 2019

Balance as at April 01, 2018	Changes in equity share capital during the year	Balance as at March 31,2019
5.00	-	5.00

#### B. Other Equity

#### For the year ended March 31, 2020

₹ in Lakhs

				erves & Surplus				Effective	Other Items of Other	Total Equity
	Capital Reserve	Securities Premium	Debenture	General	Share option	Ind AS	Retained Earnings	portion of Cash	Comprehensive Income	
Particulars		Reserve	Redemption	Reserve	outstanding	Translation		Flow Hedges	(Remeasurement	
			Reserve		reserve	Reserve			gains/(losses) on defined	
									benefit plan	
Balance as at April 01, 2019										
				-	-	-	(5.36)	-	-	(5.36)
Profit for the year										
	-	-	-	-	-	-	0.36			0.36
Remeasurement gain/loss on										
defined benefit plan										
Other Comprehensive										
Income/(loss) for the year										
Total Comprehensive										
Income/(loss) for the year										
	-	-	-	-	-	-				-
Dividends										
Employees Stock Options exercised										
	-	-								
Employees Stock Options granted										
		-			-					
Balance as at March 31,2020										
	-	-	-	-	-	-	(5.00)	-	-	(5.00)

#### Statement of Changes in Equity for the year ended March 31,2019

			Res	serves & Surplus				Effective	Other Items of Other	Total Equity
Particulars	Capital Reserve	Securities Premium Reserve	Debenture Redemption Reserve	General Reserve	Share option outstanding reserve	Ind AS Translation Reserve	Retained Earnings	portion of Cash Flow Hedges	Comprehensive Income (Remeasurement gains/(losses) on defined benefit plan	
Balance as at April 01, 2018							(5.26)			(5.26
Profit for the year							(0.10)			(0.10
Remeasurement gain/loss on defined benefit plan										
Other Comprehensive Income/(loss) for the year										
Total Comprehensive Income/(loss) for the year		-								-
Dividends										
Transfer to Retained Earnings										
Transfer from Retained Earnings										
Employees Stock Options exercised										
Employees Stock Options granted										
Balance as at March 31,2019	-	-	-	-	-	-	(5.36)	-	-	(5.36)

#### **Notes to Financial Statements**

#### Note-1: Accounting Policies

#### (i) Statement of Compliance

These standalone financial statements are prepared in accordance with the Indian Accounting Standards (Ind AS) as per the Companies (Indian Accounting Standards) Rules, 2015 notified under Section 133 of Companies Act, 2013 ("the Act"), other relevant provisions of the Act and guidelines issued by the Securities and Exchange Board of India (SEBI), as applicable.

The financial statements are authorized for issue by the Board of Directors of the Company at their meeting held on May 04, 2020.

#### (ii) Basis of Preparation & Presentation:

The financial statements have been prepared on a historical cost basis.

Historical cost is generally based on the fair value of the consideration given in exchange for goods and services.

The statement of financial position presents Assets and Liabilities as current and non-current . For this purpose, an asset is classified as current if:

(a) It is expected to be realised, or is intended to be sold or consumed, in the normal operating cycle; or

(b) It is held primarily for the purpose of trading; or It is expected to realise the asset within 12 months after the reporting period; or

(c) The asset is a cash or equivalent unless it is restricted from being exchanged or used to settle a liability for at least 12 months after the reporting period.

All other assets are classified as non-current.

Similarly, a liability is classified as current if:

(a) It is expected to be settled in the normal operating cycle; or It is held primarily for the purpose of trading; or

(b) It is due to be settled within 12 months after the reporting period; or

(c) The Company does not have an unconditional right to defer the settlement of the liability for at least 12 months after the reporting period. Terms of a liability that could result in its settlement by the issue of equity instruments at the option of the counterparty does not affect this classification.

All other liabilities are classified as non-current.

#### (iii) Use of Estimates:

The preparation of financial statements in conformity with the Ind AS requires estimates and assumptions to be made that affect the reported amounts of assets and liabilities on the date of the financial statements, the reported amounts of revenues and expenses during the reporting period and the disclosures relating to contingent liabilities as of the date of the financial statements. Although these estimates are based on the management's best knowledge of current events and actions, uncertainty about these assumptions and estimates could result in outcomes different from the estimates. Difference between actual results and estimates are recognized in the period in which the results are known or materialise.

Estimates and underlying assumptions are reviewed on an ongoing basis. Any revision to accounting estimates is recognised prospectively in the current and future periods.

#### Notes to Financial Statements (Contd.)

#### (iv) Property, Plant & Equipment (PPE):

The initial cost of PPE comprises its purchase price, including import duties and non-refundable purchase taxes, and any directly attributable costs of bringing an asset to working condition and location for its intended use, including relevant borrowing costs and any expected costs of decommissioning, less accumulated depreciation and accumulated impairment losses, if any. Expenditure incurred after the PPE have been put into operation, such as repairs and maintenance, are charged to the Statement of Profit and Loss in the period in which the costs are incurred.

If significant parts of an item of PPE have different useful lives, then they are accounted for as separate items (major components) of PPE.

Material items such as spare parts, stand-by equipment and service equipment are classified as PPE when they meet the definition of PPE as specified in Ind AS 16 – Property, Plant and Equipment.

Any gain or loss on disposal of an item of property, plant and equipment is recognised in the Statement of Profit and Loss.

#### (v) Depreciation:

Depreciation is the systematic allocation of the depreciable amount of property, plant & equipment over its useful life and is provided on a straight-line basis over the useful lives as prescribed in Schedule II to the Companies Act, 2013

Depreciable amount for property, plant & equipment is the cost of property, plant & equipment less its estimated residual value. The useful life of property, plant & equipment is the period over which property, plant & equipment is expected to be available for use by an entity, or the number of production or similar units expected to be obtained from the asset by the entity.

#### (vi) Provisions and contingent liabilities:

Provisions are recognised when the Company has a present obligation (legal or constructive) as a result of a past event and it is probable that an outflow of resources, that can be reliably estimated, will be required to settle such an obligation.

If the effect of the time value of money is material, provisions are determined by discounting the expected future cash flows to net present value using an appropriate pre-tax discount rate that reflects current market assessments of the time value of money and, where appropriate, the risks specific to the liability. Unwinding of the discount is recognised in the Statement of Profit and Loss as a finance cost. Provisions are reviewed at each reporting date and are adjusted to reflect the current best estimate.

A present obligation that arises from past events where it is either not probable that an outflow of resources will be required to settle or a reliable estimate of the amount cannot be made, is disclosed as a contingent liability. Contingent liabilities are also disclosed when there is a possible obligation arising from past events, the existence of which will be confirmed only by the occurrence or non-occurrence of one or more uncertain future events not wholly within the control of the Company.

Claims against the Company where the possibility of any outflow of resources in settlement is remote, are not disclosed as contingent liabilities.

Contingent assets are not recognised or disclosed in financial statements since this may result in the recognition of income that may never be realised. However, when the realisation of income is virtually certain, then the related asset is not a contingent asset and is recognised.

#### (vii) Cash and cash equivalents

Cash and cash equivalents in the statement of financial position comprise cash at bank and in hand and, short-term deposits with banks and short-term highly liquid investments that are readily convertible into cash which are subject to insignificant risk of changes in value and are held for the purpose of meeting short-term cash commitments.

### Notes to Financial Statements (Contd.)

#### Note 6

(i) Audit Fees

₹	in	Lakhs

₹ in Lakhs

Particulars	Year Ended Mar 31, 2020	Year Ended Mar 31, 2019
(a) Statutory Auditors:		
Audit fees	0.05	0.10
Total	0.05	0.10

#### (ii) Earning per Share (EPS):

Particulars	Year Ended Mar 31, 2020	Year Ended Mar 31, 2019
(A) Basic EPS:		
(i) Net loss attributable to Equity Shareholders	0.36	(0.10)
(ii) Weighted average number of Equity Shares outstanding (Nos.)	50000	50000
Basic EPS (Uv1) (i)/(ii)	0.72	(0.20)

1

#### Note-(iii). Contingent Liabilities-NIL

Note-(iv) . Previous Year Figures have been regrouped wherever necessary.

In terms of our reports attached.

Sd/-

Sd/-

for and on behalf of the Board

Mukesh Agarwal Director

Atul Daga Director

For G.P. Kapadia & Co. **Chartered Accountants** FRN No :- 104768W

Sd/-Atul B. Desai Membership No: 030850 Partner Mumbai, May 4 2020

# GOTAN LIME STONE KHANIJ UDYOG PRIVATE LIMITED

G. P. KAPADIA & CO. CHARTERED ACCOUNTANTS

E-mail : gpkco@yahoo.com

Hamam House, Ambalal Doshi Marg, Mumbai - 400 001.

### INDEPENDENT AUDITORS' REPORT TO THE MEMBERS OF GOTAN LIMESTONE KHANIJ UDYOG PRIVATE LIMITED

Report on the Audit of the Ind AS Financial Statements

We have audited the Ind AS financial statements of Gotan Limestone Khanji Udyog Private Limited ("the Company"), which comprise the Balance Sheet as at 31 March 2020, and the Statement of Profit and Loss (including Other Comprehensive Income), the Statement of Changes in Equity and the Cash Flow Statement for the year then ended, and notes to the Ind AS financial statements, including a summary of the significant accounting policies and other explanatory information (herein after referred to as "Ind AS financial statements")

÷.

In our opinion and to the best of our info1mation and according to the explanations given to us, the aforesaid Ind AS financial statements give the information required by the Companies Act, 2013 ("the Act") in the manner so required and give a true and fair view in conformity with the accounting principles generally accepted in India, of the state of affairs of the Company as at 31 March 2020, its profit (including other comprehensive income), changes in equity and its cash flows for the year ended on that date.

#### **Basis for Opinion**

We conducted our audit in accordance with the Standards on Auditing (SAs) specified under Section 143(10) of the Act. Our responsibilities under those SAs are fm1her described in the Auditor's Responsibilities for the Audit of the Ind AS financial Statements section of our report. We are independent of the Company in accordance with the Code of Ethics issued by the Institute of Chartered Accountants of India together with the ethical requirements that are relevant to our audit of the Ind AS financial statements under the provisions of the Act and the Rules thereunder, and we have fulfilled our other ethical responsibilities in accordance with these requirements and the Code of Ethics. We believe that the audit evidence we have obtained is sufficient and appropriate to provide a basis for our opinion.

#### Key Audit Matters

Key audit matters are those matters that, in our professional judgment, were of most significance in our audit of the Ind AS financial statements of the current year. These matters were addressed in the context of our audit of the Ind AS financial statements as a whole, and in fanning our opinion thereon, and we do not provide a separate opinion on these matters.

#### **Other Information**

The Company's management and Board of Directors are responsible for the other information. The other information comprises the information included in the Company's annual report, but does not include the financial statements and our auditor's report thereon.

Our opinion on the Ind AS financial statements does not cover the other information and we do not express any form of assurance conclusion thereon.

In connection with our audit of the Ind AS financial statements, our responsibility is to read the other information and, in doing so, consider whether the other information is materially inconsistent with the Ind AS financial statements or our knowledge obtained in the audit or otherwise appears to be materially misstated. If, based on the work we have performed, we conclude that there is a material

misstatement of this other information; we are required to report that fact. We have nothing to report in this regard.

#### Management's Responsibility for the Ind AS Financial Statements

The Company's management and Board of Directors are responsible for the matters stated in Section 134(5) of the Act with respect to the preparation of these Ind AS financial statements that give a true and fair view of the state of affairs, profit and other comprehensive income, changes in equity and cash flows of the Company in accordance with the accounting principles generally accepted in India, including the Indian Accounting Standards (Ind AS) specified under Section 133 of the Act. This responsibility also includes maintenance of adequate accounting records in accordance with the provisions of the Act for safeguarding of the assets of the Company and for preventing and detecting frauds and other irregularities; selection and application of appropriate accounting policies; making judgments and estimates that are reasonable and prudent; and design, implementation and maintenance of adequate internal financial controls that were operating effectively for ensuring the accuracy and completeness of the accounting records, relevant to the preparation and presentation of the Ind AS financial statements that give a true and fair view and are free from material misstatement, whether due to fraud or error.

In preparing the Ind AS financial statements, management and Board of Directors are responsible for assessing the Company's ability to continue as a going concern, disclosing, as applicable, matters related to going concern and using the going concern basis of accounting unless management either intends to liquidate the Company or to cease operations, or has no realistic alternative but to do so.

The Board of Directors is also responsible for overseeing the Company's financial reporting process.

#### Auditor's Responsibilities for the Audit of the Ind AS Financial Statements

Our objectives are to obtain reasonable assurance about whether the Ind AS financial statements as a whole are free from material misstatement, whether due to fraud or error, and to issue an auditor's report that includes our opinion. Reasonable assurance is a high level of assurance, but is not a guarantee that an audit conducted in accordance with SAs will always detect a material misstatement when it exists. Misstatements can arise from fraud or error and are considered material if, individually or in the aggregate, they could reasonably be expected to influence the economic decisions of users taken on the basis of these Ind AS financial statements.

As part of an audit in accordance with SAs, we exercise professional judgment and maintain professional scepticism throughout the audit. We also:

• Identify and assess the risks of material misstatement of the Ind AS financial statements, whether due to fraud or error, design and perform audit procedures responsive to those risks, and obtain audit evidence that is sufficient and appropriate to provide a basis for our opinion. The risk of not detecting a material misstatement resulting from fraud is higher than for one resulting from error, as fraud may involve collusion, forgery, intentional omissions, misrepresentations, or the override of internal control.

• Obtain an understanding of internal control relevant to the audit in order to design audit procedures that are appropriate in the circumstances. Under Section 143(3)(i) of the Act, we are also responsible for expressing our opinion on whether the company has adequate internal financial controls with reference to financial statements in place and the operating effectiveness of such controls.

• Evaluate the appropriateness of accounting policies used and the reasonableness of accounting estimates and related disclosures made by management.

• Conclude on the appropriateness of management's use of the going concern basis of accounting and, based on the audit evidence obtained, whether a material uncertainty exists related to events or conditions that may cast significant doubt on the Company's ability to continue as a going concern. If we conclude that a material uncertainty exists, we are required to draw attention in our auditor's report to the related disclosures in the Ind AS financial statements or, if such disclosures are inadequate, to modify our opinion. Our conclusions are based on the audit evidence obtained up to the date of our auditor's report. However, future events or conditions may cause the Company to cease to continue as a going concern.

• Evaluate the overall presentation, structure and content of the Ind AS financial statements, including the disclosures, and whether the Ind AS financial statements represent the underlying transactions and events in a manner that achieves fair presentation.

We communicate with those charged with governance regarding, among other matters, the planned scope and timing of the audit and significant audit findings, including any significant deficiencies in internal control that we identify during our audit.

We also provide those charged with governance with a statement that we have complied with relevant ethical requirements regarding independence, and to communicate with them all relationships and other matters that may reasonably be thought to bear on our independence, and where applicable, related safeguards.

From the matters communicated with those charged with governance, we determine those matters that were of most significance in the audit of the Ind AS financial statements of the current period and are therefore the key audit matters. We describe these matters in our auditors' report unless law or regulation precludes public disclosure about the matter or when, in extremely rare circumstances, we determine that a matter should not be communicated in our report because the adverse consequences of doing so would reasonably be expected to outweigh the public interest benefits of such communication.

#### **Report on Other Legal and Regulatory Requirements**

- 1. As required by the Companies (Auditors' Report) Order, 2016 ("the Order") issued by the Central Government in terms of Section 143 (11) of the Act, we give in the "Annexure A" a statement on the matters specified in paragraphs 3 and 4 of the Order, to the extent applicable.
- (A) As required by Section 143(3) of the Act, we report that:
- a) We have sought and obtained all the information and explanations which to the best of our knowledge and belief were necessary for the purposes of our audit;
- b) In our opinion, proper books of account as required by law have been kept by the Company so far as it appears from our examination of those books;

- c) The Balance Sheet, the Statement of Profit and Loss (including Other Comprehensive Income), the Statement of Changes in Equity and the Cash Flow Statement dealt with by this Report are in agreement with the books of account;
- d) In our opinion, the aforesaid Ind AS financial statements comply with the Ind AS specified under Section 133 of the Act;
- e) On the basis of the written representations received from the directors as on 31 March 2020 taken on record by the Board of Directors, none of the directors is disqualified as on 31 March 2020 from being appointed as a director in terms of Section 164(2) of the Act;
- f) With respect to the adequacy of the internal financial controls with reference to financial statements of the Company and the operating effectiveness of such controls, refer to our separate Report in "Annexure B"; and
- (B) With respect to the other matters to be included in the Auditors' Report in accordance with Rule 11 of the Companies (Audit and Auditors) Rules, 2014, in our opinion and to the best of our information and according to the explanations given to us:
- i. The Company has disclosed the impact of pending litigations as at 31 March 2020 on its financial position in its Ind AS financial statements.
- ii. The Company has made provision, as required under the applicable law or accounting standards, for material foreseeable losses, if any, on long-term contracts including derivative contracts.
- iii. There has been no delay in transferring amounts, required to be transferred, to the investor Education and Protection Fund by the Company; and
- (C) With respect to the matter to be included in the Auditors' Report under Section 197(16) of the Act, in our opinion and according to the information and explanations given to us, the remuneration paid by the Company to its directors during the current year is in accordance with the provisions of Section 197 of the Act. The remuneration paid to any director is not in excess of the limit laid down under Section 197 of the Act. The Ministry of Corporate Affairs has not prescribed other details under Section 197(16) which are required to be commented upon by us.

For G.P Kapadia & Co. *Chartered Accountants* Firm Registration No: 104768W

Sd/-Atul B. Desai Partner Membership No: 030850 Mumbai Date: 04<sup>th</sup> May 2020. UDIN: 20030850AAAAGQ5734

#### ANNEXURE 1 TO THE INDEPENDENT AUDITORS' REPORT

[Referred to in paragraph 1 under 'Report on Other Legal and Regulatory Requirements' in the Independent Auditor's Report of even date to the members of GOTAN LIMESTONE KHANIJ UDYOG PRIVATE LIMITED on the financial statements for the year ended March 31, 2020]

1) (a) The Company has maintained proper records showing full particulars, including quantitative details and situation of fixed assets;

(b) The Fixed Assets have been physically verified by the management in a phased manner, designed to cover all the items over a period of three years, which in our opinion, is reasonable having regard to the size of the company and nature of its business. Pursuant to the program, a portion of the fixed asset has been physically verified by the management during the year and no material discrepancies between the books records and the physical fixed assets have been noticed.

(c) The title deeds of immovable properties are held in the name of the company.

2) (a) The management has conducted the physical verification of inventory at reasonable intervals.

(b) The discrepancies noticed on physical verification of the inventory as compared to books records which has been properly dealt with in the books of account were not material.

- 3) The Company has not granted any loans, secured or unsecured to companies, firms, Limited Liability partnerships or other parties covered in the Register maintained under section 189 of the Act. Accordingly, the provisions of clause 3 (iii) (a) to (C) of the Order are not applicable to the Company and hence not commented upon.
- 4) ) In our opinion and according to the information and explanations given to us, the company has complied with the provisions of section 185 and 186 of the Companies Act, 2013 In respect of loans, investments, guarantees, and security.
- 5) The Company has not accepted any deposits from the public and hence the directives issued by the Reserve Bank of India and the provisions of Sections 73 to 76 or any other relevant provisions of the Act and the Companies (Acceptance of Deposit) Rules, 2015 with regard to the deposits accepted from the public are not applicable.
- 6) We have broadly reviewed the cost records maintained by the Company as prescribed by the Central Government under Sub Section (1) of Section 148 of the Companies Act, 2013, and are of the opinion that, prima facie, the prescribed cost records have been made and maintained. We have, however, not made a detailed examination of the cost records with a view to determine whether they are accurate or complete.

7) (a) According to information and explanations given to us and on the basis of our examination of the books of account, and records, the Company has been generally regular in depositing undisputed statutory dues including Provident Fund, Employees State Insurance, Income-Tax, Goods & Service Tax, Sales tax, Service Tax, Duty of Customs, Duty of Excise, Value added Tax, Cess and any other statutory dues with the appropriate authorities. According to the information and explanations given to us, no undisputed amounts payable in respect of the above were in arrears as at March 31, 2020 for a period of more than six months from the date on when they become payable.

(b) According to the information and explanation given to us, there are no dues of income tax, sales tax, service tax, duty of customs, duty of excise, value added tax outstanding on account of any dispute.

- 8) In our opinion and according to the information and explanations given to us, the Company has not defaulted in the repayment of dues to financial institutions, banks, government and debenture holders.
- 9) Based upon the audit procedures performed and the information and explanations given by the management, the company has not raised moneys by way of initial public offer or further public offer including debt instruments and term Loans. Accordingly, the provisions of clause 3 (ix) of the Order are not applicable to the Company and hence not commented upon.
- 10) Based upon the audit procedures performed and the information and explanations given by the management, we report that no fraud by the Company or on the company by its officers or employees has been noticed or reported during the year.
- 11) Based upon the audit procedures performed and the information and explanations given by the management, the managerial remuneration has been paid or provided in accordance with the requisite approvals mandated by the provisions of section 197 read with Schedule V to the Companies Act;
- 12) In our opinion, the Company is not a Nidhi Company. Therefore, the provisions of clause 4 (xii) of the Order are not applicable to the Company.
- 13) In our opinion, all transactions with the related parties are in compliance with section 177 and 188 of Companies Act, 2013 and the details have been disclosed in the Financial Statements as required by the applicable accounting standards.
- 14) Based upon the audit procedures performed and the information and explanations given by the management, the company has not made any preferential allotment or private placement of shares or fully or partly convertible debentures during the year under review. Accordingly, the provisions of clause 3 (xiv) of the Order are not applicable to the Company and hence not commented upon.

- 15) Based upon the audit procedures performed and the information and explanations given by the management, the company has not entered into any non-cash transactions with directors or persons connected with him. Accordingly, the provisions of clause 3 (xv) of the Order are not applicable to the Company and hence not commented upon.
- 16) In our opinion, the company is not required to be registered under section 45 IA of the Reserve Bank of India Act, 1934 and accordingly, the provisions of clause 3 (xvi) of the Order are not applicable to the Company and hence not commented upon.

For G. P. KAPADIA & Co. Chartered Accountants Firm Registration No.104768W

Sd/-Atul B. Desai Partner Membership No. : 030850 Place: Mumbai Date : 04<sup>th</sup> May 2020 UDIN: 20030850AAAAGQ5734

#### **ANNEXURE 2 TO THE INDEPENDENT AUDITOR'S REPORT**

[Referred to in paragraph 2 under 'Report on Other Legal and Regulatory Requirements' in the Independent Auditor's Report of even date to the members of GOTAN LIMESTONE KHANIJ UDYOG PRIVATE LIMITED on the financial statements for the year ended March 31, 2020]

#### Report on the Internal Financial Controls over Financial Reporting under Clause (i) of Subsection 3 of Section 143 of the Companies Act, 2013 ("the Act")

We have audited the internal financial controls over financial reporting of GOTAN LIMESTONE KHANIJ UDYOG PRIVATE LIMITED ("the Company") as of March 31, 2020 in conjunction with our audit of the financial statements of the Company for the year ended on that date.

#### Management's Responsibility for Internal Financial Controls

The Company's management is responsible for establishing and maintaining internal financial controls based on the essential components of internal control stated in the Guidance Note on Audit of Internal Financial Controls over Financial Reporting issued by The Institute of Chartered Accountants of India (ICAI). These responsibilities include the design, implementation and maintenance of adequate internal financial controls that were operating effectively for ensuring the orderly and efficient conduct of its business, including adherence to company's policies, the safeguarding of its assets, the prevention and detection of frauds and errors, the accuracy and completeness of the accounting records, and the timely preparation of reliable financial information, as required under the Companies Act, 2013.

#### Auditors' Responsibility

Our responsibility is to express an opinion on the Company's internal financial controls over financial reporting based on our audit. We conducted our audit in accordance with the Guidance Note on Audit of Internal Financial Controls over Financial Reporting (the "Guidance Note") and the Standards on Auditing, to the extent applicable to an audit of internal financial controls, both issued by the Institute of Chartered Accountants of India. Those Standards and the Guidance Note require that we comply with ethical requirements and plan and perform the audit to obtain reasonable assurance about whether adequate internal financial controls over financial reporting was established and maintained and if such controls operated effectively in all material respects.

Our audit involves performing procedures to obtain audit evidence about the adequacy of the internal financial controls system over financial reporting and their operating effectiveness. Our audit of internal financial controls over financial reporting included obtaining an understanding of internal financial controls over financial reporting, assessing the risk that a material weakness exists, and testing and evaluating the design and operating effectiveness of internal control based on the assessed risk. The procedures selected depend on the auditor's judgement, including the assessment of the risks of material misstatement of the financial statements, whether due to fraud or error.

We believe that the audit evidence we have obtained is sufficient and appropriate to provide a basis for our audit opinion on the Company's internal financial controls system over financial reporting.

#### Meaning of Internal Financial Controls over Financial Reporting

A company's internal financial control over financial reporting is a process designed to provide Reasonable assurance regarding the reliability of financial reporting and the preparation of financial statements for external purposes in accordance with generally accepted accounting principles. A company's internal financial control over financial reporting includes those policies and procedures that (1) pertain to the maintenance of records that, in reasonable detail, accurately and fairly reflect the transactions and dispositions of the assets of the company;(2)provide reasonable assurance that transactions are recorded as necessary to permit preparation of financial statements in accordance with generally accepted accounting principles, and that receipts and expenditures of the company are being made only in accordance with authorisations of management and directors of the company; and (3) provide reasonable assurance regarding prevention or timely detection of unauthorised acquisition, use, or disposition of the company's assets that could have a material effect on the financial statements.

#### Inherent Limitations of Internal Financial Controls over Financial Reporting

Because of the inherent limitations of internal financial controls over financial reporting, including the possibility of collusion or improper management override of controls, material misstatements due to error or fraud may occur and not be detected. Also, projections of any evaluation of the internal financial controls over financial reporting to future periods are subject to the risk that the internal financial control over financial reporting may become inadequate because of changes in conditions, or that the degree of compliance with the policies or procedures may deteriorate.

#### Opinion

In our opinion, the Company has, in all material respects, an adequate internal financial controls system over financial reporting and such internal financial controls over financial reporting were operating effectively as at March 31, 2020, based on the essential components of internal control stated in the Guidance Note on Audit of Internal Financial Controls over Financial Reporting issued by The Institute of Chartered Accountants of India (ICAI).

For G. P. KAPADIA & Co. Chartered Accountants FRN.104768W

Sd/-Atul B. Desai Partner Membership No. : 030850 Place: Mumbai Date: 4<sup>th</sup> May 2020 UDIN: 20030850AAAAGO5734

#### Gotan Limestone Khanij Udyog Private Limited

				₹#lq#Ddf
Particulars	Note No.		As at	As a
- * * * ****			March 31, 2020	March 31, 201
ASSETS				
Non-current assets				
Property, Plant and Equipment	2	1,714.68		1,754.82
Other Intangible assets	2	57.59		71.69
Financial Assets				
Others	4	188.81 188.81		146.97
Other non-current assets	5	0.15		0.15
			1,961.22	1,973.63
Current assets				
Inventories	6	56.89		56.89
Financial Assets				
Cash and cash equivalents	7	8.35		3.73
Loans	3	0.06		0.06
Bank Balances other than Cash and Cash Equivalents	8	-		28.60
Others	4	19.53 27.94		21.25
Current Tax Assets (Net)	9	7.00		10.54
Other current assets	10	50.22		50.18
			142.05	171.25
Total Assets			2,103.27	2,144.88
EQUITY AND LIABILITIES				
Equity				
Equity Share Capital	11	232.73		232.73
Other Equity		1,782.31		1,824.31
			2,015.04	2,057.04
LIABILITIES				
Non-current liabilities				
Financial Liabilities				
Provisions	12	1.30		1.30
Deferred tax liabilities (Net)	13	27.94		27.94
Current liabilities			29.24	29.24
Financial Liabilities				
Trade payables	14	0.88		0.49
Other current liabilities	15	58.11		58.11
			59.00	58.60
Total Equity and Liabilities			2,103.27	2,144.88

For and on behalf of the Board

In terms of our report attached. For G.P. Kapadia & Co. Chartered Accountants Firm Registration No: 104768W

Sd/-Sd/-Sd/-ATUL DAGA Director ATUL B. DESAI M.B.Agarwal Partner Director DIN - 03416254 DIN - 06416619 Membership No: 30850 Mumbai, May 04, 2020

Gotan Limestone Khanij Udyog Private Limited STATEMENT OF PROFIT AND LOSS FOR THE YEAR ENDED MARCH 31,2020

			₹#g#Ddfv
Particulars	Note No.	Year ended	Year ended
		March 31, 2020	March 31, 2019
Revenue from Operations	16	-	0.36
Other Income	17	13.11	12.33
Total Income (I)		13.11	12.69
Expenses			
Changes in Inventories of Finished Goods, Work-in-Progress and Stock-in-Trade	18	-	-
Depreciation and Amortisation Expense	19	54.24	54.24
Power and Fuel		0.42	0.48
Other Expenses	20	0.45	0.73
Total Expenses (II)		55.11	55.45
Profit before Tax Expneses (I)-(II)		(42.00)	(42.76)
Total		-	-
Profit for the Year (III)		(42.00)	(42.76)
Hduqlqjv#Bhu#Htxlw #Vkduh#Idfh#/doch###3#hdfk,#			
EdvĽ#Ig#,		(1.80)	(1.83)
G laxwing#ligf ,		(1.80)	(1.83)
Significant Accounting Policies	1		
The accompanying Notes referred to above form an integral part	of the Financial Statements.		

In terms of our report attached. For G.P. Kapadia & Co. Chartered Accountants Firm Registration No: 104768W

For and on behalf of the Board

Sd/-ATUL B. DESAI Partner Membership No: 30850

Mumbai, May 04, 2020

Sd/-M.B.Agarwal Director DIN - 03416254

Sd/-ATUL DAGA Director DIN - 06416619

Gotan Limestone Khanij Udyog Private Limited STANDALONE STATEMENT OF CHANGES IN EQUITY FOR THE YEAR ENDED MARCH 31,2020

#### A . Equity Share Capital

Balance as at April 01,2019		Changes in equity share capital during the year	Balance as at March 31,2020
	232.73	-	232.7

Balance as at April 01, 2018	Changes in equity share capital during the year	Balance as at March 31,2019
232.73	-	232.73

**B.** Other Equity

For the year ended March 31,2020

			Reserves	& Surplus			Effective portion of	
Particulars	Capital Reserve	Securities Premium	Debenture Redemption Reserve	General Reserve	Share option outstanding reserve#	Retained Earnings	Cash Flow Hedges	Total Equity
Balance as at April 01,2019	-	2,749.15	-	-	-	(924.84)	-	1,824.31
Profit for the year (1)	-	-		-	-	(42.00)	-	(42.00)
Remeasurement gain / loss on defined benefit plan (2)	-	-	-	-	-	-	-	-
Other Comprehensive Income / (loss) for the year (3)	-	-		-	-	-	-	-
Total Comprehensive Income / (loss) for the year(1+2)	-	-	-	-	-	(42.00)	-	(42.00
Balance as at March 31,2020	-	2,749.15	-	-	-	(966.84)	-	1,782.31

#### For the year ended March 31,2019

			Reserves	& Surplus			Effective portion of		
Particulars	Capital Reserve	Securities Premium Reserve	Debenture Redemption Reserve	General Reserve	Share option outstanding reserve#	Retained Earnings	Cash Flow Hedges	Total Equity	
Balance as at April 01, 2018	-	2,749.15	-	-	-	(882.08)	-	1,867.07	
Profit for the year (1)	-	-	-	-	-	(42.76)	-	(42.76)	
Remeasurement gain / loss on defined benefit plan (2)	-	-	-	-	-	-	-	-	
Total Comprehensive Income / (loss) for the year(1+2)	-	-	-	-	-	(42.76)	-	(42.76)	
Balance as at March 31,2019	-	2,749.15	-	-	-	(924.84)	-	1,824.31	

The Description of the nature and purpose of each reserve within equity is as follows:

a) Capital Reserve: Capital Reserves are mainly the reserves created during business combination for the gain on bargain purchase. Company's capital reserve is mainly on account of acquisition of cement business of Larsen & Toubro Ltd., Gujarat Units of Jaypee Cement Corporation Ltd (JCCL) and cement capacities of 21.2 MTPA of Jaiprakash Associates Ltd (JAL).

b) Securities Premium: Securities premium reserve is credited when shares are issued at premium. It is utilised in accordance with the provisions of the Act, to issue bonus shares, to provide for premium on redemption of shares or debentures, write-off equity related expenses like underwriting costs, etc.

c) Debenture Redemption Reserve (DRR): The Company has issued redeemable non-convertible debentures. Accordingly, the Companies (Share capital and Debentures) Rules, 2014 (as amended), requires the company to create DRR out of profits of the company available for payment of dividend. DRR is required to be created for an amount which is equal to 25% of the value of debentures issued.

d) General reserve: The general reserve is used from time to time to transfer profits from retained earnings for appropriation purposes.

e) Shares Options Outstanding Reserve: The Company has two share option schemes under which options to subscribe for the Company's shares have been granted to certain executives and senior employees. The share-based payment reserve is used to recognise the value of equity-settled share-based payments provided to employees, including key management personnel, as part of their remuneration.

f) Effective Portion of Cashflow Hedges: The company has designated its hedging instruments obtained after April 01, 2015 as cash flow hedges and any effective portion of cashflow hedge is maintained in the said reserve. In case the hedging becomes ineffective the amount is recognised in the Statement of Profit and Loss.

#### Significant Accounting Policies Note 1

The accompanying Notes form an integral part of the Financial Statements.

For and on behalf of the Board of Directors

In terms of our report attached.

For G.P. Kapadia & Co. Chartered Accountants Firm Registration No: 104768W

Sd/-ATUL B. DESAI Partner Membership No: 30850

M.B.Agarwal Director DIN - 03416254 Sd/-ATUL DAGA Director DIN - 06416619

Mumbai, May 04, 2020

₹#lg#Odfv

		Uv1#lg#Odf
Particulars	Year Ended	Year Ende
Particulars	March 31, 2020	March 31, 201
(A) Cash Flow from Operating Activities:		
Profit Before tax	(42.00)	(42.76
Adjustments for:	- 1	-
Depreciation and Amortisation	54.24	54.24
Excess Provision written back (net)	-	-
Interest and Dividend Income	(13.11)	(12.06
Operating Profit before Working Capital Changes	(0.87)	(0.58
Movements in working capital:		
Increase/(Decrease) in Trade payables and other Liabilities	0.40	(1.70
Decrease/(Increase) in Inventories	-	-
Decrease/(Increase) in Financial and Other Current Assets	5.22	(11.36
Cash Generated from Operations	4.75	(13.64
Direct Taxes paid	-	-
Net Cash Generated from Operating Activities (A)	4.75	(13.64
(B) Cash Flow from Investing Activities:		
(Investment) / Redemption in Bank deposits (having original maturity of more than three months)	(13.23)	(35.00
Interest / Dividend Received (Incl. Short excess Provision W/B)	13.11	12.06
Net Cash used in Investing Activities (B)	(0.12)	(22.94
(C) Cash Flow from Financing Activities:		
Net Cash used in Financing Activities (C)	-	-
et Increase/(Decrease) in Cash and Cash Equivalents (A + B + C)	4.62	(36.58
ash and Cash Equivalents at the beginning of the Year	3.73	40.31
ash and Cash Equivalents at the end of the Year	8.35	3.73
ash and Bank balance as per Note	8.35	3.73

Notes: 1. Cash flow statement has been prepared under the indirect method as set out in IndAS - 7 specified under Section 133 of the Companies Act, 2013.

2. Purchase of fixed assets includes movements of capital work-in-progress (including Capital Advances) during the year.

#### Significant Accounting Policies

The accompanying Notes referred to above form an integral part of the Financial Statements.

In terms of our report attached.

For G.P. Kapadia & Co. Chartered Accountants Firm Registration No: 104768W

Sd/-ATUL B. DESAI Partner Membership No: 30850 Mumbai, May 04, 2020

Sd/-M.B.Agarwal Director DIN - 03416254

For and on behalf of the Board

Note 1

Sd/-ATUL DAGA Director DIN - 06416619

#### Note 1 (A) Company Overview and Significant Accounting Policies:

#### **Company Overview**

Gotan Lime Stone Khanij Udyog Private Limited (the Company) is a Private Limited Company incorporated in India having its registered office at Jodhpur, Rajasthan, India. The Company is exclusively engaged in the business of Mining of Lime Stone.

#### Significant Accounting Policies

#### (a) Statement of Compliance

These financial statements are prepared in accordance with the Indian Accounting Standards (Ind AS) notified under the Companies (Indian Accounting Standards) Rules, 2015 as amended by the Companies (Indian Accounting Standards)(Amendment) Rules, 2016, the relevant provisions of the Companies Act, 2013 ('the Act'') and guidelines issued by the Securities and Exchange Board of India (SEBI), as applicable.

The financial statements are authorized for issue by the Board of Directors of the Company at their meeting held on May 04, 2020.

#### (b) Basis of Preparation and Presentation:

#### **Basis of Preparation**

The financial statements have been prepared on a historical cost basis. Historical cost is generally based on the fair value on the consideration given in exchange for goods and service.

The Company has ascertained its operating cycle as twelve months for the purpose of Current / Non-Current classification of its Assets and Liabilities.

For the purpose of Balance Sheet, an asset is classified as current if:

- (i) It is expected to be realized, or is intended to be sold or consumed, in the normal operating cycle; or
- (ii) It is held primarily for the purpose of trading; or
- (iii) It is expected to realize the asset within twelve months after the reporting period; or
- (iv) The asset is a cash or cash equivalent unless it is restricted from being exchanged or used to settle a liability for at least twelve months after the reporting period.

All other assets are classified as non-current.

Similarly, a liability is classified as current if:

- (i) It is expected to be settled in the normal operating cycle; or
- (ii) It is held primarily for the purpose of trading; or
- (iii) It is due to be settled within twelve months after the reporting period; or
- (iv) The Company does not have an unconditional right to defer the settlement of the liability for at least twelve months after the reporting period. Terms of a liability that could result in its settlement by the issue of equity instruments at the option of the counterparty does not affect this classification.

All other liabilities are classified as non-current.

#### (c) Property, Plant and Equipment (PPE):

The initial cost of PPE comprises its purchase price, including import duties and non-refundable purchase taxes, and any directly attributable costs of bringing an asset to working condition and location for its intended use, including relevant borrowing costs and any expected costs of decommissioning, less accumulated depreciation and accumulated impairment losses, if any.

Subsequent costs are included in the assets's carrying amount or recognized as a separate asset, as appropriate, only when it is probable that future economic benefits associated with the item will flow to the Company and the cost of the item can be measured reliably. All other repairs and maintenance cost are charged to the Statement of Profit and Loss during the period in which they were incurred.

If significant parts of an item of PPE have different useful lives, then they are accounted for as separate items (major components) of PPE.

Material items such as spare parts, stand-by equipment and service equipment are classified as PPE when they meet the definition of PPE as specified in Ind AS 16 – Property, Plant and Equipment.

Any gain or loss on disposal of an item of property, plant and equipment is recognized in the Statement of Profit and Loss.

#### (d) Depreciation:

Depreciation is the systematic allocation of the depreciable amount of PPE over its useful life and is provided on a straight-line basis over the useful lives as prescribed in Schedule II to the Act or as per technical assessment.

Depreciable amount for PPE is the cost of PPE less its estimated residual value. The useful life of PPE is the period over which PPE is expected to be available for use by the Company, or the number of production or similar units expected to be obtained from the asset by the Company.

The Company has componentized its PPE and has separately assessed the life of major components.

In case of certain classes of PPE, the Company uses different useful lives than those prescribed in Schedule II to the Act. The useful lives have been assessed based on technical advice, taking into account the nature of the PPE and the estimated usage of the asset on the basis of management's best estimation of obtaining economic benefits from those classes of assets.

Depreciation on additions is provided on a pro-rata basis from the month of installation or acquisition and in case of Projects from the date of commencement of commercial production. Depreciation on deductions/disposals is provided on a pro-rata basis up to the month preceding the month of deduction/disposal.

#### (e) Intangible Assets and Amortization:

#### Intangible Assets acquired separately:

Intangible assets with finite useful lives that are acquired separately are carried at cost less accumulated amortization and accumulated impairment, if any. The Company determines the amortization period as the period over which the future economic benefits will flow to the Company after taking into account all relevant facts and circumstances. The estimated useful life and amortization method are reviewed periodically, with the effect of any changes in estimate being accounted for on a prospective basis.

#### - Class of intangible assets and their estimated useful lives are as under:

No	Nature	Useful life
1	Mining Rights	Over the period of the respective mining agreement

#### (f) Inventories:

Inventories are valued as follows:

#### Raw materials, fuel, stores & spare parts and packing materials:

Valued at lower of cost and net realisable value (NRV). However, these items are considered to be realisable at cost, if the finished products, in which they will be used, are expected to be sold at or above cost. Cost is determined on weighted average basis.

#### • Work-in- progress (WIP), finished goods, stock-in-trade and trial run inventories:

Valued at lower of cost and NRV. Cost of Finished goods and WIP includes cost of raw materials, cost of conversion and other costs incurred in bringing the inventories to their present location and condition. Cost of inventories is computed on weighted average basis.

#### Waste / Scrap:

Waste / Scrap inventory is valued at NRV.

Net realisable value is the estimated selling price in the ordinary course of business, less the estimated costs of completion and the estimated costs necessary to make the sale.

#### (g) Provisions, Contingent Liabilities and Contingent Assets:

Provisions are recognised when the Company has a present obligation (legal or constructive) as a result of a past event and it is probable that an outflow of resources, that can be reliably estimated, will be required to settle such an obligation.

If the effect of the time value of money is material, provisions are determined by discounting the expected future cash flows to net present value using an appropriate pre-tax discount rate that reflects current market assessments of the time value of money and, where appropriate, the risks specific to the liability. Unwinding of the discount is recognised in the Statement of Profit and Loss as a finance cost. Provisions are reviewed at each reporting date and are adjusted to reflect the current best estimate.

A present obligation that arises from past events where it is either not probable that an outflow of resources will be required to settle or a reliable estimate of the amount cannot be made, is disclosed as a contingent liability. Contingent liabilities are also disclosed when there is a possible obligation arising from past events, the existence of which will be confirmed only by the occurrence or non-occurrence of one or more uncertain future events not wholly within the control of the Company.

Claims against the Company where the possibility of any outflow of resources in settlement is remote, are not disclosed as contingent liabilities.

Contingent assets are not recognised in financial statements since this may result in the recognition of income that may never be realised. However, when the realisation of income is virtually certain, then the related asset is not a contingent asset and is recognised.

#### (h) Mines Restoration Provision:

An obligation for restoration, rehabilitation and environmental costs arises when environmental disturbance is caused by the development or ongoing extraction from mines. Costs arising from restoration at closure of the mines and other site preparation work are provided for based on their discounted net present value, with a corresponding amount being capitalised at the start of each project. The amount provided for is recognised, as soon as the obligation to incur such costs arises. These costs are charged to the Statement of Profit and Loss over the life of the operation through the depreciation of the asset and the unwinding of the discount on the provision. The cost are reviewed periodically and are adjusted to reflect known developments which may have an impact on the cost or life of operations. The cost of the related asset is adjusted for changes in the provision due to factors such as updated cost estimates, new disturbance and revisions to discount rates. The adjusted cost of the asset is depreciated prospectively over the lives of the assets to which they relate. The unwinding of the discount is shown as a finance cost in the Statement of Profit and Loss.

#### (i) Revenue Recognition:

Revenue is recognized on the basis of approved contracts regarding the transfer of goods or services to a customer for an amount that reflects the consideration to which the entity expects to be entitled in exchange for those goods or services.

- Revenue is measured at the fair value of consideration received or receivable taking into account the amount of discounts, volume rebates, outgoing taxes on sales. Any amount receivable from the customer and are recognised of the goods sold are transferred.
- Dividend income is accounted for when the right to receive the income is established.
- Difference between the sale price and carrying value of investment is recognised as profit or loss on sale / redemption on investment on trade date of transaction.

#### (j) Income Taxes:

Income Tax expenses comprise current tax and deferred tax charge or credit.

Current Tax is measured on the basis of estimated taxable income for the current accounting period in accordance with the applicable tax rates and the provisions of the Income-tax Act, 1961 and other applicable tax laws.

Deferred tax is provided, on all temporary differences at the reporting date between the tax base of assets and liabilities and their carrying amounts for financial reporting purposes. Deferred tax assets and liabilities are measured at the tax rates that are expected to be applied to the temporary differences when they reverse, based on the laws that have been enacted or substantively enacted at the reporting date. Tax relating to items recognised directly in equity or OCI is recognised in equity or OCI and not in the Statement Profit and Loss. MAT Credits are in the form of unused tax credits that are carried forward by the Company for a specified period of time, hence it is grouped with Deferred Tax Asset.

Deferred tax assets and liabilities are offset if there is a legally enforceable right to offset current tax liabilities and assets, and they relate to income taxes levied by the same tax authority, but they intend to settle current tax liabilities and assets on a net basis or their tax assets and liabilities will be realized simultaneously.

A deferred tax asset is recognized to the extent that it is probable that future taxable profits will be available against which the temporary difference can be utilized. Deferred tax assets are reviewed at each reporting date and are reduced to the extent that it is no longer probable.

#### (k) Earnings Per Share:

The basic Earnings Per Share ("EPS") is computed by dividing the net profit / (loss) after tax for the year attributable to the equity shareholders by the weighted average number of equity shares outstanding during the year.

For the purpose of calculating diluted earnings per share, net profit/(loss) after tax for the year attributable to the equity shareholders and the weighted average number of equity shares outstanding during the year are adjusted for the effects of all dilutive potential equity shares.

#### (I) Cash and cash equivalents:

Cash and cash equivalents in the Balance Sheet comprise cash at bank and in hand and short-term deposits with banks that are readily convertible into cash which are subject to insignificant risk of changes in value and are held for the purpose of meeting short-term cash commitments.

### Notes to Financial Statements

Note 2

#### **PROPERTY, PLANT AND EQUIPMENT**

Fixed Assets									₹#lq#Odf
Particulars		Gross E			Depr	preciation and A			Net Block
	As at April 01, 2019	Additions	Deductions/ Adjustments Marc	As at rch 31, 2020	As at April 01, 2019	For the year	Deductions/ Adjustments	As at March 31, 2020	As at March 31, 2020
(A) Tangible Assets									
Land:									
Freehold Land	1,427.70	-	-	1,427.70	-	-	-	-	1,427.70
Leasehold Land	178.09	-	-	178.09	78.42	19.61	-	98.03	80.06
Buildings	65.60	-	-	65.60	8.94	2.23	-	11.17	54.43
Plant and Equipment									
Own	251.00	-	-	251.00	80.20	18.30	-	98.50	152.49
Given on Lease				-				-	-
Furniture and Fixtures	0.00	-	-	0.00	0.000	-	-	0.0	0.00
Total Tangible Assets	1,922.38	-	-	1,922.38	167.56	40.14	-	207.70	1,714.68
(B) Intangible Assets									
Mining Rights	128.11	-	-	128.11	56.41	14.10	-	70.52	57.59
Total Intangible Assets	128.11	-	-	128.11	56.41	14.10	-	70.52	57.59
Total Assets (A+B)	2,050.49	-	-	2,050.49	223.98	54.24	-	278.22	1,772.27

### Notes to Financial Statements

Note 2

#### PROPERTY, PLANT AND EQUIPMENT

Fixed Assets									₹#lq#Odf
Particulars		Gross B			Dep	preciation and A	Amortisation		Net Block
	As at April 01, 2018	Additions	<ul> <li>Deductions/ Adjustments</li> </ul>	As at March 31, 2019	As at April 01, 2018	For the year	Deductions/ Adjustments	As at March 31, 2019	As at March 31, 2019
(A) Tangible Assets									
Land:									
Freehold Land	1,427.70	-	-	1,427.70	-	-	-	-	1,427.70
Leasehold Land	178.09	-	-	178.09	58.82	19.61	-	78.42	99.66
Buildings	65.60	-	-	65.60	6.70	2.23	-	8.94	56.67
Plant and Equipment									
Own	251.00	-	-	251.00	61.90	18.30	-	80.20	170.79
Given on Lease				-				-	-
Furniture and Fixtures	0.00	-	-	0.00	-	-	-	-	0.00
Total Tangible Assets	1,922.38	-	-	1,922.38	127.42	40.14	-	167.56	1,754.82
(B) Intangible Assets									
Mining Rights	128.11	-	-	128.11	42.31	14.10	-	56.41	71.69
Total Intangible Assets	128.11	-	-	128.11	42.31	14.10	-	56.41	71.69
Total Assets (A+B)	2,050.49	-	-	2,050.49	169.73	54.24	-	223.98	1,826.51

Notes to Financial Statements					
NOTE 3					
CURRENT LOANS					₹#lq#Ddf
Particulars			As at		As a
Particulars			March 31, 2020		March 31, 2019
Secured Considered goods:					
Security Deposits			0.06		0.06
			0.06		0.06
NOTE 4					
OTHER FINANCIAL ASSETS					
OTHER FINANCIAL ASSETS		Non-curre	.nt	Current	
Particulars	As at	As at	ant	As at	As a
Faiticulais	March 31, 2020	March 31, 2019		March 31, 2020	March 31, 2019
Interest Accrued on Deposits	March 31, 2020	March 31, 2019		19.53	21.25
Fixed Deposits with Bank with maturity > 12 months	188.81	146.97		-	-
Tixed beposits with bank with hidding > 12 months	188.81	146.97		19.53	21.25
Particulars			As at		As at
Particulars			March 31, 2020		March 31, 2019
NOTE 5					
OTHER NON - CURRENT ASSETS					
Balance with Government Authorities			0.15		0.15
			0.15		0.15
NOTE 6					
INVENTORIES: (Valued at lower of Cost and net realisable value, unless other	wise stated)				
Finished Goods			52.80		52.80
Stores & Spares			4.09		4.09
			56.89		56.89
NOTE 7					
CASH AND CASH EQUIVALENTS					
Cash and Cash Equivalents					
Balance with banks (Current Account)			8.34		3.71
Cash on hand	******		0.02		0.02
			8.35		3.73
NOTE 8					
BANK BALANCES OTHER THAN CASH AND CASH EQUIVALENTS					
Fixed Deposits with Banks (Maturity more than 3 months and upto 12 months)			-		28.60
			-		28.6000
NOTEO					
NOTE 9					
CURRENT TAX ASSETS					
Advance Tax			7.00		10.54
			7.00		10.54
NOTE 10					
NOTE 10 OTHER CURRENT ASSETS:					
Balance with Government Authorities			50.14		50.14
Advances to suppliers			0.08		0.04
Auvances to suppliers			50.22		50.18

		As at		₹#lg#Ddfv As at
Particulars		AS at March 31, 2020		As a March 31, 2019
NOTE 11	No. of Shares	Dp rxqw#₹#q#Ddfv,	No. of Shares	#Dp rxqw#≹#q#Ddf
EQUITY SHARE CAPITAL				
Authorised				
Htxlw 柳kduhv推 據#3 #hdfk	25,00,000	250.00	25,00,000	250.0
Issued, Subscribed and Fully Paid-up				
相比xlw	23,15,780	231.58	23,15,780	231.5
Issued, Subscribed and Partly Paid-up				
#Itxlw #Vkdubv#ci###3#bdfk##₹##8dlg0xs,#	23,000	1.15	23,000	1.1
	23,38,780	232.73	23,38,780	232.7
(a) Reconciliation of the Shares Outstanding at the beginning and at the end of the year				
	No. of Shares	#Dp rxqw#₹#q#Ddfv,#	No. of Shares	#Dp rxqw#₹#q#Ddfv
Outstanding at the beginning of the year	23,38,780.00	232.73	23,38,780	232.73
Add: Shares issued during the year	-	-	-	-
Outstanding at the end of the year	23,38,780	232.73	23,38,780	232.7
(b) Shares held by Holding Company				
UltraTech Cement Limited	23,38,780.00	232.73	23,38,780	232.7
(c) List of shareholders holding more than 5% of Baid-up Equity Share Capital	No. of Sharos			
UltraTech Cement Limited NOTE 12	No. of Shares 23,38,780	% Holding 100%	No. of Shares 23,38,780 23,38,780	% Holding 100%
(c) List of shareholders holding more than 5% of Paid-up Equity Share Capital UltraTech Cement Limited NOTE 12 NON CURRENT PROVISIONS Particulars		% Holding	No. of Shares 23,38,780 <b>As at</b>	% Holding 100% As a
UltraTech Cement Limited NOTE 12 NON CURRENT PROVISIONS Particulars		% Holding	No. of Shares 23,38,780	% Holding 100% As a March 31, 2019
UltraTech Cement Limited NOTE 12 NON CURRENT PROVISIONS		% Holding	No. of Shares 23,38,780 As at March 31, 2020	% Holding 100% As a March 31, 2019 1.3(
UltraTech Cement Limited NOTE 12 NON CURRENT PROVISIONS Particulars For Mines Restoration Expenditure NOTE 13		% Holding	No. of Shares 23,38,780 As at March 31, 2020 1.30	% Holding
UltraTech Cement Limited NOTE 12 NON CURRENT PROVISIONS Particulars For Mines Restoration Expenditure NOTE 13 DEFERRED TAX LIABILITY (NET)		% Holding	No. of Shares 23,38,780 As at March 31, 2020 1.30	% Holdiny 100% As a March 31, 2019 1.30 1.30
UltraTech Cement Limited NOTE 12 NON CURRENT PROVISIONS Particulars For Mines Restoration Expenditure NOTE 13 DEFERRED TAX LIABILITY (NET)		% Holding 100%	No. of Shares 23,38,780 As at March 31, 2020 1.30	% Holdin 100% As a March 31, 2019 1.30 1.31 1.30 As a
UltraTech Cement Limited NOTE 12 NON CURRENT PROVISIONS Particulars For Mines Restoration Expenditure NOTE 13 DEFERRED TAX LIABILITY (NET) Particulars Deferred Tax Assets:		% Holding 100% As at March 31, 2020	No. of Shares 23,38,780 As at March 31, 2020 1.30	% Holdin 100% As a March 31, 2019 1.3( 1.3( 1.3) As a March 31, 2019
UltraTech Cement Limited NOTE 12 NON CURRENT PROVISIONS Particulars For Mines Restoration Expenditure NOTE 13 DEFERRED TAX LIABILITY (NET) Particulars Deferred Tax Assets:		% Holding 100% As at March 31, 2020 17,94	No. of Shares 23,38,780 As at March 31, 2020 1.30	% Holdin 100% As a March 31, 2019 1.33 1.30 As a March 31, 2019 17,9%
UltraTech Cement Limited NOTE 12 NON CURRENT PROVISIONS Particulars For Mines Restoration Expenditure NOTE 13 DEFERRED TAX LIABILITY (NET) Particulars Deferred Tax Assets: Provision allowed under tax on payment basis		% Holding 100% As at March 31, 2020	No. of Shares 23,38,780 As at March 31, 2020 1.30	% Holding 100% As a March 31, 2015 1.30
UltraTech Cement Limited NOTE 12 NON CURRENT PROVISIONS Particulars For Mines Restoration Expenditure NOTE 13 DEFERRED TAX LIABILITY (NET) Particulars Deferred Tax Assets: Provision allowed under tax on payment basis Deferred Tax Liabilities:		% Holding           100%             As at           March 31, 2020           17.94           17.94	No. of Shares 23,38,780 As at March 31, 2020 1.30	% Holdin 100% As a March 31, 2019 1.30 1.30 As a March 31, 2019 17.9 17.9
UltraTech Cement Limited NOTE 12 NON CURRENT PROVISIONS Particulars For Mines Restoration Expenditure NOTE 13 DEFERRED TAX LIABILITY (NET) Particulars Deferred Tax Assets: Provision allowed under tax on payment basis Deferred Tax Liabilities:		% Holding 100% As at March 31, 2020 17.94 17.94 45.89	No. of Shares 23,38,780 As at March 31, 2020 1.30	% Holdin 1009 As a March 31, 201 1.3 1.3 As a March 31, 201 17.9 17.9 17.9 45.8
UltraTech Cement Limited NOTE 12 NON CURRENT PROVISIONS Particulars For Mines Restoration Expenditure NOTE 13 DEFERRED TAX LIABILITY (NET) Particulars Deferred Tax Assets: Provision allowed under tax on payment basis Deferred Tax Liabilities: Others (Accumulated Depreciation)		% Holding           100%             As at           March 31, 2020           17.94           17.94	No. of Shares 23,38,780 As at March 31, 2020 1.30	% Holdin 100% As a March 31, 2019 1.30 1.30 1.30 As a March 31, 2019 17.94
UltraTech Cement Limited NOTE 12 NON CURRENT PROVISIONS Particulars For Mines Restoration Expenditure NOTE 13 DEFERRED TAX LIABILITY (NET) Particulars Deferred Tax Assets: Provision allowed under tax on payment basis Deferred Tax Liabilities: Others (Accumulated Depreciation) Net Deferred Tax Liability		% Holding 100% As at March 31, 2020 17.94 17.94 17.94 45.89 45.89	No. of Shares 23,38,780 As at March 31, 2020 1.30	% Holdin 100% As a March 31, 2019 1.30 1.30 1.30 As a March 31, 2019 17.94
UltraTech Cement Limited NOTE 12 NON CURRENT PROVISIONS Particulars For Mines Restoration Expenditure NOTE 13 DEFERRED TAX LIABILITY (NET) Particulars Deferred Tax Assets: Provision allowed under tax on payment basis Deferred Tax Liabilities: Deferred Tax Liabilities: Dthers (Accumulated Depreciation) Net Deferred Tax Liability NOTE 14		% Holding 100% As at March 31, 2020 17.94 17.94 17.94 45.89 45.89	No. of Shares 23,38,780 As at March 31, 2020 1.30	% Holdin 1009 As a March 31, 201 1.3 As a March 31, 201 17.9 17.9 17.9 45.8 45.8
UltraTech Cement Limited NOTE 12 NON CURRENT PROVISIONS Particulars For Mines Restoration Expenditure		% Holding 100% As at March 31, 2020 17.94 17.94 17.94 45.89 45.89	No. of Shares 23,38,780 As at March 31, 2020 1.30	% Holdin 100% As a March 31, 2019 1.33 1.30 As a March 31, 2019 17,9%
UltraTech Cement Limited NOTE 12 NON CURRENT PROVISIONS Particulars For Mines Restoration Expenditure NOTE 13 DEFERRED TAX LIABILITY (NET) Particulars Deferred Tax Assets: Provision allowed under tax on payment basis Deferred Tax Liabilities: Others (Accumulated Depreciation) Net Deferred Tax Liability NOTE 14 TRADE PAYABLES Due to Others		% Holding           100%           As at           March 31, 2020           17.94           45.89           45.89           27.94	No. of Shares 23,38,780 As at March 31, 2020 1.30	% Holdin 100% As a March 31, 2019 1.33 1.34 As a March 31, 2019 17.9% 17.9% 17.9% 17.9% 17.9% 17.9% 17.9% 17.9%
UltraTech Cement Limited NOTE 12 NON CURRENT PROVISIONS Particulars For Mines Restoration Expenditure NOTE 13 DEFERRED TAX LIABILITY (NET) Particulars Deferred Tax Assets: Provision allowed under tax on payment basis Deferred Tax Liabilities: Others (Accumulated Depreciation) Net Deferred Tax Liability NOTE 14 TRADE PAYABLES Due to Others Total		% Holding           100%           As at           March 31, 2020           17.94           17.94           17.94           27.94           45.89           27.94           0.88	No. of Shares 23,38,780 As at March 31, 2020 1.30	% Holdin 100% As a March 31, 201 1.3 1.3 1.3 As a March 31, 201 17.9 17.9 17.9 27.9 45.8 27.9 27.9
UltraTech Cement Limited NOTE 12 NON CURRENT PROVISIONS Particulars For Mines Restoration Expenditure NOTE 13 DEFERRED TAX LIABILITY (NET) Particulars Deferred Tax Assets: Provision allowed under tax on payment basis Deferred Tax Liabilities: Others (Accumulated Depreciation) Net Deferred Tax Liability NOTE 14 TRADE PAYABLES		% Holding           100%           As at           March 31, 2020           17.94           17.94           17.94           27.94           45.89           27.94           0.88	No. of Shares 23,38,780 As at March 31, 2020 1.30	% Holdin 100% As a March 31, 2019 1.33 1.33 As a March 31, 2019 17.9 17.9 17.9 17.9 27.9 45.88 45.89 27.9 0.44
UltraTech Cement Limited NOTE 12 NON CURRENT PROVISIONS Particulars For Mines Restoration Expenditure NOTE 13 DEFERRED TAX LIABILITY (NET) Particulars Deferred Tax Assets: Provision allowed under tax on payment basis Deferred Tax Liabilities: Others (Accumulated Depreciation) Net Deferred Tax Liability NOTE 14 TRADE PAYABLES Due to Others Total NOTE 15		% Holding           100%           As at           March 31, 2020           17.94           17.94           17.94           27.94           45.89           27.94           0.88	No. of Shares 23,38,780 As at March 31, 2020 1.30	% Holdin 100% As a March 31, 2019 1.33 1.33 As a March 31, 2019 17.9 17.9 17.9 17.9 27.9 45.88 45.89 27.9 0.44

		₹#Ag#Ddfv
	Period ended	Period ended
	March 31, 2020	March 31, 2019
NOTE 16		
OTHER OPERATING REVENUES		
Provision no longer required	-	0.36
	-	0.36
NOTE 17		
OTHER INCOME		
Interest Income on		
Bank and Other Accounts	13.11	12.06
	13.11	12.06
Others (Other Misce receipts non-operating)	-	0.27
	13.11	12.33
NOTE 18		
CHANGES IN INVENTORIES OF FINISHED GOODS, WORK-IN-PROGRESS AND STOCK-IN-TRADE		
Closing Inventories		
Finished Goods	52.80	52.80
	52.80	52.80
Opening Inventories		
Finished Goods	52.80	52.80
	52.80	52.80
	-	-
		-
NOTE 19		
DEPRECIATION AND AMORTISATION EXPENSE		
Depreciation	40.14	40.14
Amortisation	14.10	14.10
	54.24	54.24
NOTE 20		
OTHER EXPENSES		
Rates and Taxes	-	0.04
Miscellaneous Expenses	0.45	0.69
	0.45	0.73

NOTE 21

The Supreme Court of India has allowed an appeal filed by the State of Rajasthan in a matter relating to transfer of mining lease in the name of the Company and has directed the State of Rajasthan to frame and notify its policy relating to transfer of mining lease within one month of receipt of the order and thereafter pass appropriate order in respect of the mining lease of the company. Till such a decision is taken, status quo is to be maintained.

#### Note 22 - Earning per Share (EPS):

		c lq Odfv
Particulars	As at March 31, 2020	As at March 31, 2019
(A) Basic EPS:		
(i) Net Profit attributable to Equity Shareholders	(42.00)	(42.76)
(ii) Weighted average number of Equity Shares outstanding (Nos.)	23,38,780	23,38,780
Basic EPS (c) (i)/(ii)	(1.80)	(1.83)

#### Note 23 – Auditors' remuneration (excluding GST) and expenses:

		c lq Odfv
Particulars	As at March 31, 2020	As at March 31, 2019
Statutory Auditors:		
Audit fees	0.40	0.40

#### Signatures to Notes `1' to '23 '

In terms of our report attached.

For G.P. Kapadia & Co. Chartered Accountants Firm Registration No: 104768W

Sd/-

ATUL B. DESAI Partner Membership No: 30850

Mumbai, May 4, 2020

Sd/-

M.B. AGARWAL Director DIN – 03416254 Sd/-

ATUL DAGA Director DIN – 06416619

For and on behalf of the Board of the Directors

## HARISH CEMENT LIMITED

G. P. KAPADIA & CO. CHARTERED ACCOUNTANTS

E-mail : gpkco@yahoo.com

Hamam House, Ambalal Doshi Marg, Mumbai - 400 001.

### INDEPENDENT AUDITORS' REPORT TO THE MEMBERS OF HARISH CEMENT LIMITED

Report on the Audit of the Ind AS Financial Statements

We have audited the Ind AS financial statements of Harish Cement Limited ("the Company"), which comprise the Balance Sheet as at 31 March 2020, and the Statement of Profit and Loss (including Other Comprehensive Income), the Statement of Changes in Equity and the Cash Flow Statement for the year then ended, and notes to the Ind AS financial statements, including a summary of the significant accounting policies and other explanatory information (herein after referred to as " Ind AS financial statements")

÷.

In our opinion and to the best of our info1mation and according to the explanations given to us, the aforesaid Ind AS financial statements give the information required by the Companies Act, 2013 ("the Act") in the manner so required and give a true and fair view in conformity with the accounting principles generally accepted in India, of the state of affairs of the Company as at 31 March 2020, its profit (including other comprehensive income), changes in equity and its cash flows for the year ended on that date.

#### **Basis for Opinion**

We conducted our audit in accordance with the Standards on Auditing (SAs) specified under Section 143(10) of the Act. Our responsibilities under those SAs are fm1her described in the Auditor's Responsibilities for the Audit of the Ind AS financial Statements section of our report. We are independent of the Company in accordance with the Code of Ethics issued by the Institute of Chartered Accountants of India together with the ethical requirements that are relevant to our audit of the Ind AS financial statements under the provisions of the Act and the Rules thereunder, and we have fulfilled our other ethical responsibilities in accordance with these requirements and the Code of Ethics. We believe that the audit evidence we have obtained is sufficient and appropriate to provide a basis for our opinion.

#### Key Audit Matters

Key audit matters are those matters that, in our professional judgment, were of most significance in our audit of the Ind AS financial statements of the current year. These matters were addressed in the context of our audit of the Ind AS financial statements as a whole, and in fanning our opinion thereon, and we do not provide a separate opinion on these matters.

#### **Other Information**

The Company's management and Board of Directors are responsible for the other information. The other information comprises the information included in the Company's annual report, but does not include the financial statements and our auditor's report thereon.

Our opinion on the Ind AS financial statements does not cover the other information and we do not express any form of assurance conclusion thereon.

In connection with our audit of the Ind AS financial statements, our responsibility is to read the other information and, in doing so, consider whether the other information is materially inconsistent with the Ind AS financial statements or our knowledge obtained in the audit or otherwise appears to be materially misstated. If, based on the work we have performed, we conclude that there is a material

misstatement of this other information; we are required to report that fact. We have nothing to report in this regard.

#### Management's Responsibility for the Ind AS Financial Statements

The Company's management and Board of Directors are responsible for the matters stated in Section 134(5) of the Act with respect to the preparation of these Ind AS financial statements that give a true and fair view of the state of affairs, profit and other comprehensive income, changes in equity and cash flows of the Company in accordance with the accounting principles generally accepted in India, including the Indian Accounting Standards (Ind AS) specified under Section 133 of the Act. This responsibility also includes maintenance of adequate accounting records in accordance with the provisions of the Act for safeguarding of the assets of the Company and for preventing and detecting frauds and other irregularities; selection and application of appropriate accounting policies; making judgments and estimates that are reasonable and prudent; and design, implementation and maintenance of adequate internal financial controls that were operating effectively for ensuring the accuracy and completeness of the accounting records, relevant to the preparation and presentation of the Ind AS financial statements that give a true and fair view and are free from material misstatement, whether due to fraud or error.

In preparing the Ind AS financial statements, management and Board of Directors are responsible for assessing the Company's ability to continue as a going concern, disclosing, as applicable, matters related to going concern and using the going concern basis of accounting unless management either intends to liquidate the Company or to cease operations, or has no realistic alternative but to do so.

The Board of Directors is also responsible for overseeing the Company's financial reporting process.

#### Auditor's Responsibilities for the Audit of the Ind AS Financial Statements

Our objectives are to obtain reasonable assurance about whether the Ind AS financial statements as a whole are free from material misstatement, whether due to fraud or error, and to issue an auditor's report that includes our opinion. Reasonable assurance is a high level of assurance, but is not a guarantee that an audit conducted in accordance with SAs will always detect a material misstatement when it exists. Misstatements can arise from fraud or error and are considered material if, individually or in the aggregate, they could reasonably be expected to influence the economic decisions of users taken on the basis of these Ind AS financial statements.

As part of an audit in accordance with SAs, we exercise professional judgment and maintain professional scepticism throughout the audit. We also:

• Identify and assess the risks of material misstatement of the Ind AS financial statements, whether due to fraud or error, design and perform audit procedures responsive to those risks, and obtain audit evidence that is sufficient and appropriate to provide a basis for our opinion. The risk of not detecting a material misstatement resulting from fraud is higher than for one resulting from error, as fraud may involve collusion, forgery, intentional omissions, misrepresentations, or the override of internal control.

• Obtain an understanding of internal control relevant to the audit in order to design audit procedures that are appropriate in the circumstances. Under Section 143(3)(i) of the Act, we are also responsible for expressing our opinion on whether the company has adequate internal financial controls with reference to financial statements in place and the operating effectiveness of such controls.

• Evaluate the appropriateness of accounting policies used and the reasonableness of accounting estimates and related disclosures made by management.

• Conclude on the appropriateness of management's use of the going concern basis of accounting and, based on the audit evidence obtained, whether a material uncertainty exists related to events or conditions that may cast significant doubt on the Company's ability to continue as a going concern. If we conclude that a material uncertainty exists, we are required to draw attention in our auditor's report to the related disclosures in the Ind AS financial statements or, if such disclosures are inadequate, to modify our opinion. Our conclusions are based on the audit evidence obtained up to the date of our auditor's report. However, future events or conditions may cause the Company to cease to continue as a going concern.

• Evaluate the overall presentation, structure and content of the Ind AS financial statements, including the disclosures, and whether the Ind AS financial statements represent the underlying transactions and events in a manner that achieves fair presentation.

We communicate with those charged with governance regarding, among other matters, the planned scope and timing of the audit and significant audit findings, including any significant deficiencies in internal control that we identify during our audit.

We also provide those charged with governance with a statement that we have complied with relevant ethical requirements regarding independence, and to communicate with them all relationships and other matters that may reasonably be thought to bear on our independence, and where applicable, related safeguards.

From the matters communicated with those charged with governance, we determine those matters that were of most significance in the audit of the Ind AS financial statements of the current period and are therefore the key audit matters. We describe these matters in our auditors' report unless law or regulation precludes public disclosure about the matter or when, in extremely rare circumstances, we determine that a matter should not be communicated in our report because the adverse consequences of doing so would reasonably be expected to outweigh the public interest benefits of such communication.

#### **Report on Other Legal and Regulatory Requirements**

- 1. As required by the Companies (Auditors' Report) Order, 2016 ("the Order") issued by the Central Government in terms of Section 143 (11) of the Act, we give in the "Annexure A" a statement on the matters specified in paragraphs 3 and 4 of the Order, to the extent applicable.
- (A) As required by Section 143(3) of the Act, we report that:
- a) We have sought and obtained all the information and explanations which to the best of our knowledge and belief were necessary for the purposes of our audit;
- b) In our opinion, proper books of account as required by law have been kept by the Company so far as it appears from our examination of those books;

- c) The Balance Sheet, the Statement of Profit and Loss (including Other Comprehensive Income), the Statement of Changes in Equity and the Cash Flow Statement dealt with by this Report are in agreement with the books of account;
- d) In our opinion, the aforesaid Ind AS financial statements comply with the Ind AS specified under Section 133 of the Act;
- e) On the basis of the written representations received from the directors as on 31 March 2020 taken on record by the Board of Directors, none of the directors is disqualified as on 31 March 2020 from being appointed as a director in terms of Section 164(2) of the Act;
- f) With respect to the adequacy of the internal financial controls with reference to financial statements of the Company and the operating effectiveness of such controls, refer to our separate Report in "Annexure B"; and
- (B) With respect to the other matters to be included in the Auditors' Report in accordance with Rule 11 of the Companies (Audit and Auditors) Rules, 2014, in our opinion and to the best of our information and according to the explanations given to us:
- i. The Company has disclosed the impact of pending litigations as at 31 March 2020 on its financial position in its Ind AS financial statements.
- ii. The Company has made provision, as required under the applicable law or accounting standards, for material foreseeable losses, if any, on long-term contracts including derivative contracts.
- iii. There has been no delay in transferring amounts, required to be transferred, to the investor Education and Protection Fund by the Company; and
- (C) With respect to the matter to be included in the Auditors' Report under Section 197(16) of the Act, in our opinion and according to the information and explanations given to us, the remuneration paid by the Company to its directors during the current year is in accordance with the provisions of Section 197 of the Act. The remuneration paid to any director is not in excess of the limit laid down under Section 197 of the Act. The Ministry of Corporate Affairs has not prescribed other details under Section 197(16) which are required to be commented upon by us.

For G.P Kapadia & Co. *Chartered Accountants* Firm Registration No: 104768W

Sd/-Atul B. Desai Partner Membership No: 030850 Mumbai Date: 04<sup>th</sup> May 2020. UDIN: 20030850AAAAGO9122

#### ANNEXURE 1 TO THE INDEPENDENT AUDITORS' REPORT

[Referred to in paragraph 1 under 'Report on Other Legal and Regulatory Requirements' in the Independent Auditor's Report of even date to the members of HARISH CEMENT LIMITED on the financial statements for the year ended March 31, 2020]

1) (a) The Company has maintained proper records showing full particulars, including quantitative details and situation of fixed assets;

(b) The Fixed Assets have been physically verified by the management in a phased manner, designed to cover all the items over a period of three years, which in our opinion, is reasonable having regard to the size of the company and nature of its business. Pursuant to the program, a portion of the fixed asset has been physically verified by the management during the year and no material discrepancies between the books records and the physical fixed assets have been noticed.

(c) The title deeds of immovable properties are held in the name of the company.

2) (a) The management has conducted the physical verification of inventory at reasonable intervals.

(b) The discrepancies noticed on physical verification of the inventory as compared to books records which has been properly dealt with in the books of account were not material.

- 3) The Company has not granted any loans, secured or unsecured to companies, firms, Limited Liability partnerships or other parties covered in the Register maintained under section 189 of the Act. Accordingly, the provisions of clause 3 (iii) (a) to (C) of the Order are not applicable to the Company and hence not commented upon.
- 4) ) In our opinion and according to the information and explanations given to us, the company has complied with the provisions of section 185 and 186 of the Companies Act, 2013 In respect of loans, investments, guarantees, and security.
- 5) The Company has not accepted any deposits from the public and hence the directives issued by the Reserve Bank of India and the provisions of Sections 73 to 76 or any other relevant provisions of the Act and the Companies (Acceptance of Deposit) Rules, 2015 with regard to the deposits accepted from the public are not applicable.
- 6) We have broadly reviewed the cost records maintained by the Company as prescribed by the Central Government under Sub Section (1) of Section 148 of the Companies Act, 2013, and are of the opinion that, prima facie, the prescribed cost records have been made and maintained. We have, however, not made a detailed examination of the cost records with a view to determine whether they are accurate or complete.

7) (a) According to information and explanations given to us and on the basis of our examination of the books of account, and records, the Company has been generally regular in depositing undisputed statutory dues including Provident Fund, Employees State Insurance, Income-Tax, Goods & Service Tax, Sales tax, Service Tax, Duty of Customs, Duty of Excise, Value added Tax, Cess and any other statutory dues with the appropriate authorities. According to the information and explanations given to us, no undisputed amounts payable in respect of the above were in arrears as at March 31, 2020 for a period of more than six months from the date on when they become payable.

(b) According to the information and explanation given to us, there are no dues of income tax, sales tax, service tax, duty of customs, duty of excise, value added tax outstanding on account of any dispute.

- 8) In our opinion and according to the information and explanations given to us, the Company has not defaulted in the repayment of dues to financial institutions, banks, government and debenture holders.
- 9) Based upon the audit procedures performed and the information and explanations given by the management, the company has not raised moneys by way of initial public offer or further public offer including debt instruments and term Loans. Accordingly, the provisions of clause 3 (ix) of the Order are not applicable to the Company and hence not commented upon.
- 10) Based upon the audit procedures performed and the information and explanations given by the management, we report that no fraud by the Company or on the company by its officers or employees has been noticed or reported during the year.
- 11) Based upon the audit procedures performed and the information and explanations given by the management, the managerial remuneration has been paid or provided in accordance with the requisite approvals mandated by the provisions of section 197 read with Schedule V to the Companies Act;
- 12) In our opinion, the Company is not a Nidhi Company. Therefore, the provisions of clause 4 (xii) of the Order are not applicable to the Company.
- 13) In our opinion, all transactions with the related parties are in compliance with section 177 and 188 of Companies Act, 2013 and the details have been disclosed in the Financial Statements as required by the applicable accounting standards.
- 14) Based upon the audit procedures performed and the information and explanations given by the management, the company has not made any preferential allotment or private placement of shares or fully or partly convertible debentures during the year under review. Accordingly, the provisions of clause 3 (xiv) of the Order are not applicable to the Company and hence not commented upon.

- 15) Based upon the audit procedures performed and the information and explanations given by the management, the company has not entered into any non-cash transactions with directors or persons connected with him. Accordingly, the provisions of clause 3 (xv) of the Order are not applicable to the Company and hence not commented upon.
- 16) In our opinion, the company is not required to be registered under section 45 IA of the Reserve Bank of India Act, 1934 and accordingly, the provisions of clause 3 (xvi) of the Order are not applicable to the Company and hence not commented upon.

For G. P. KAPADIA & Co. Chartered Accountants Firm Registration No.104768W

Sd/-Atul B. Desai Partner Membership No. : 030850 Place: Mumbai Date : 04<sup>th</sup> May 2020 UDIN:20030850AAAAGO9122

#### **ANNEXURE 2 TO THE INDEPENDENT AUDITOR'S REPORT**

[Referred to in paragraph 2 under 'Report on Other Legal and Regulatory Requirements' in the Independent Auditor's Report of even date to the members of HARISH CEMENT LIMITED on the financial statements for the year ended March 31, 2020]

#### Report on the Internal Financial Controls over Financial Reporting under Clause (i) of Subsection 3 of Section 143 of the Companies Act, 2013 ("the Act")

We have audited the internal financial controls over financial reporting of HARISH CEMENT LIMITED ("the Company") as of March 31, 2020 in conjunction with our audit of the financial statements of the Company for the year ended on that date.

#### Management's Responsibility for Internal Financial Controls

The Company's management is responsible for establishing and maintaining internal financial controls based on the essential components of internal control stated in the Guidance Note on Audit of Internal Financial Controls over Financial Reporting issued by The Institute of Chartered Accountants of India (ICAI). These responsibilities include the design, implementation and maintenance of adequate internal financial controls that were operating effectively for ensuring the orderly and efficient conduct of its business, including adherence to company's policies, the safeguarding of its assets, the prevention and detection of frauds and errors, the accuracy and completeness of the accounting records, and the timely preparation of reliable financial information, as required under the Companies Act, 2013.

#### Auditors' Responsibility

Our responsibility is to express an opinion on the Company's internal financial controls over financial reporting based on our audit. We conducted our audit in accordance with the Guidance Note on Audit of Internal Financial Controls over Financial Reporting (the "Guidance Note") and the Standards on Auditing, to the extent applicable to an audit of internal financial controls, both issued by the Institute of Chartered Accountants of India. Those Standards and the Guidance Note require that we comply with ethical requirements and plan and perform the audit to obtain reasonable assurance about whether adequate internal financial controls over financial reporting was established and maintained and if such controls operated effectively in all material respects.

Our audit involves performing procedures to obtain audit evidence about the adequacy of the internal financial controls system over financial reporting and their operating effectiveness. Our audit of internal financial controls over financial reporting included obtaining an understanding of internal financial controls over financial reporting, assessing the risk that a material weakness exists, and testing and evaluating the design and operating effectiveness of internal control based on the assessed risk. The procedures selected depend on the auditor's judgement, including the assessment of the risks of material misstatement of the financial statements, whether due to fraud or error.

We believe that the audit evidence we have obtained is sufficient and appropriate to provide a basis for our audit opinion on the Company's internal financial controls system over financial reporting.

#### Meaning of Internal Financial Controls over Financial Reporting

A company's internal financial control over financial reporting is a process designed to provide Reasonable assurance regarding the reliability of financial reporting and the preparation of financial statements for external purposes in accordance with generally accepted accounting principles. A company's internal financial control over financial reporting includes those policies and procedures that (1) pertain to the maintenance of records that, in reasonable detail, accurately and fairly reflect the transactions and dispositions of the assets of the company;(2)provide reasonable assurance that transactions are recorded as necessary to permit preparation of financial statements in accordance with generally accepted accounting principles, and that receipts and expenditures of the company are being made only in accordance with authorisations of management and directors of the company; and (3) provide reasonable assurance regarding prevention or timely detection of unauthorised acquisition, use, or disposition of the company's assets that could have a material effect on the financial statements.

#### Inherent Limitations of Internal Financial Controls over Financial Reporting

Because of the inherent limitations of internal financial controls over financial reporting, including the possibility of collusion or improper management override of controls, material misstatements due to error or fraud may occur and not be detected. Also, projections of any evaluation of the internal financial controls over financial reporting to future periods are subject to the risk that the internal financial control over financial reporting may become inadequate because of changes in conditions, or that the degree of compliance with the policies or procedures may deteriorate.

#### Opinion

In our opinion, the Company has, in all material respects, an adequate internal financial controls system over financial reporting and such internal financial controls over financial reporting were operating effectively as at March 31, 2020, based on the essential components of internal control stated in the Guidance Note on Audit of Internal Financial Controls over Financial Reporting issued by The Institute of Chartered Accountants of India (ICAI).

For G. P. KAPADIA & Co. Chartered Accountants FRN.104768W

Sd/-Atul B. Desai Partner Membership No. : 030850 Place: Mumbai Date: 4<sup>th</sup> May 2020 UDIN: 20030850AAAAGO9122

ParkedNote No.As as as ar and a set of a set	BALANCE SHEET AS AT MARCH 31, 2020					
<table-container>      Parkia     Note No.     As it so     As it so       Mar J. 20     Mar J. 20     Mar J. 20       Asserts     Mar J. 20     Mar J. 20       Property Parkin And Equipment     2     9361.35     3.03       Coptal work inder Equipment     2     9361.35     3.03       Inderspice assets under delogment     2     2888.50     2.03       Prinacial Assets     3.03     3.03     3.03       Other non-urrent assets     4     3318.53     3.318.53       Crast and cash equivalents     5     3.03     3.03     3.03       Crast and cash equivalents     6     0.00     -00       Other non-urrent assets     7     110.7     -00       Current assets     8     4     5       Equity State Capial     9     24.79     -00       Other fourier assets     9     15.50.9.75     15.50.9.7</table-container>						₹##a#Ddnkv
Mar 31, 2020         Mar 31, 2020         Mar 31, 2020           ASSETS         Mar 32, 202           Mon-current assets         9361.35         9,361.13           Capital work-in-progress         2         9361.35         2,869.1           Intrangble assets words development         Team 200         30.03         0.00           Others         3         0.03         0.03         0.00           Others         3         0.03         0.00         0.00           Current assets         5         20.63         4.00         3.00         0.00           Current assets         6         0.00 <th>Particulars</th> <th>Note No.</th> <th></th> <th></th> <th>As at</th> <th>As at</th>	Particulars	Note No.			As at	As at
Non-current assets         9361.35         9,361.35           Property, Plant and Equipment         2         2888.50         2,895.0           Capital work-in-progress         2         2888.50         2,895.0           Infranciple assets         3         0.30         0.30         0.0           Others         3         0.30         0.30         0.0         0.0           Others         3         0.30         0.30         0.0         <					Mar 31, 2020	Mar 31, 2019
Non-current assets         9361.35         9,361.35           Property, Plant and Equipment         2         2888.50         2,895.0           Capital work-in-progress         2         2888.50         2,895.0           Infranciple assets         3         0.30         0.30         0.0           Others         3         0.30         0.30         0.0         0.0           Others         3         0.30         0.30         0.0         <						
Progerty, Part and Equipment         2         9361.35         9,361.           Capital work-in-progress         2         2888.50         2,869.           Intragile assets         2         2888.50         2,869.           Others         3         0.30         0.0         0.0           Other some current assets         4         3318.53         3,318.           Carrent assets         4         3318.53         3,318.           Carrent assets         5         20.63         44.           Bank balance other than cash acah equivalents         6         0.00         00           Others         3         0.22         20.85         0.0           Others         11.07         1.5         1.5         1.5           Other current assets         8         88.46         83.         83.46         83.           Other Sciptishane Other Man cash Equivalents         9         24.7.9         24.         5.57.75         15.69.9.5           Equity	ASSETS					
Capital work-in-progress         2         2888.50         2,869.1           Intrargible assets under development         0         0         0           Phancial Assets         3         0.30         0.0         0.0           Others         3         0.30         0.0         0.0         0.0           Others         3         0.20         0.30         0.0         0.0           Others         3         0.20         0.30         0.0         0.0           Cast and cash equivalents         5         20.63         0.4         44           Bank balance other than cash & cash equivalents         6         0.00         0 </td <td>Non-current assets</td> <td></td> <td></td> <td></td> <td></td> <td></td>	Non-current assets					
Intangible assets under development         Imagible assets under development         Imagible assets         Imagi	Property, Plant and Equipment	2	9361.	.35		9,361.52
Financial Assets         Image: constraint of the co		2	2888./	.50		2,869.67
Others         3         0.30         0.30         0.00           Other non-current assets         3318.53         3,318.53	Intangible assets under development					
Other non-current assets         4         3318.53         3,318.53           Current assets         15,568.68         15,550.           Cash and cash equivalents         5         20.63         44.           Bank balance other than cash & cash equivalents         6         0.00         0           Others         3         0.22         20.85         0.0           Others         3         0.22         20.85         0.1           Other sets         3         0.22         20.85         0.1           Other sets         3         0.22         20.85         0.1           Other current assets         8         88.46         88.36         88.46           Other current assets         8         88.46         83.37.7         1.56           Equity Ano LiABILITES         11.07         15.440.18         15.37.7           Equity Share Capital         9         24.79         24.           Other faulty         15.440.18         15.440.18         15.400.2           ItABILITIES         15.440.18         15.440.18         15.400.2           Current labilities         10         4.04         32.           Trade payables         10         4.04         32. <td>Financial Assets</td> <td></td> <td></td> <td></td> <td></td> <td></td>	Financial Assets					
Current assets         15,568.68         15,550.00           Carh and cash equivalents         5         20.63         4.4           Bark balance other than cash & cash equivalents         6         0.00         0           Others         3         0.22         20.85         0.0           Others         3         0.22         20.85         0.1           Other Current Tax Assets (Net)         7         1.76         1.1           Other Current assets         8         88.46         88.36           Equity         111.07         111.07         111.07           Total Assets         15,679.75         15,639.9         15,679.75           Equity Share Capital         9         24.79         24.4           Other Equity         15415.9         15,400.18         15,402.1           ItABILITIES         15,440.18         15,402.1         15,402.1           Current liabilities         10         4.04         33.2         32.92         236.56         232.2           Total Payables         10         4.04         33.2         32.92         32.92         32.92         32.92         32.92         32.92         32.92         32.92         32.92         32.92         32.92 </td <td>Others</td> <td>3</td> <td>0.30</td> <td>0.30</td> <td></td> <td>0.30</td>	Others	3	0.30	0.30		0.30
Current assets         44           Cash and cash equivalents         6         0.00         0           Bank balance other than cash & cash equivalents         6         0.00         0           Others         3         0.22         20.85         0.0           Current Tax Assets (Net)         7         1.76         1.1           Other current assets         8         88.46         83.4           Total Assets         8         88.46         0.0           Equity AND LIABILITIES         11.07         15,679.75         15,639.7           Equity Share Capital         9         24.79         24.7           Other Guily         15415.39         15,40.18         15,40.20           Current faultifies         10         4.04         3.3           Other functional liabilities         11         23.9         236.96           Trade payables         10         4.04         3.3           Other runern liabilities         11         23.9         236.96           Total equity and Liabilities         12         2.61         0.0           Significant Accounting Policies         1         369.75         369.75	Other non-current assets	4		3318.53		3,318.53
Cash and cash equivalents       5       20.63       44         Bank balance other than cash & cash equivalents       6       0.00       0         Others       3       0.22       20.85       0.0         Current Tax Assets (Net)       7       1.76       1.1         Other current assets       8       8.46       83.3         Total Assets       11.07       11.07       11.07         Total Assets       15,679.75       15,639.1       15,639.1         Equity       24.79       24.79       24.79         Equity Share Capital       9       24.79       24.79         Other Equity       15415.39       15,377.5       15,391.75         LIABILITIES       15440.18       15,402.1       15,402.1         Equity       9       24.79       24.79       24.70         Utree Equity       15,440.18       15,402.1       15,402.1         LIABILITIES       15,440.18       15,402.1       15,402.1         Current liabilities       10       4.04       33.3         Other foundal liabilities       11       232.92       236.96       232.1         Other current liabilities       11       232.92       26.96       232.1					15,568.68	15,550.02
Bank balance other than cash & cash equivalents         6         0.00           Others         3         0.22         20.85         0.0           Others         7         1.76         1.76         1.76           Other current assets         8         88.46         83.4           Total Assets         111.07         15,679.75         15,639.1           Total Assets         15,679.75         15,639.1         15,639.1           Equity AND LABILITIES         15,679.75         24.79         24.79           Equity Share Capital         9         24.79         24.1           Other Equity         15,440.18         15,402.1           Other Equity         15,440.18         15,402.1           Current liabilities         10         4.04         3.1           Financial Liabilities         11         232.2         236.96         232.2           Other financial liabilities         12         2.61         0.0           Total Equity and Liabilities         12         2.61         0.0	Current assets					
Others         3         0.22         20.85         0.1           Current Tax Assets (Net)         7         1.76         1.1           Other current assets         8         88.46         0.83.46           Total Assets         8         88.46         0.83.46           Total Assets         111.07         0.0000         0.0000           EQUITY AND LIABILITIES         0.00000         0.00000         0.00000           Equity Share Capital         9         24.79         24.40000           Other Equity         15415.39         15,377.3         15,377.3           Equity Share Capital         9         24.79         24.40000         15,440.18         15,402.100000000000000000000000000000000000	Cash and cash equivalents	5	20.63			4.03
Current Tax Assets (Net)         7         1.76         1.76           Other current assets         8         88.46         68.33           Total Assets         111.07         111.07           Total Assets         15,679.75         15,639.35           EQUITY AND LIABILITIES         24.79         24.79           Equity         9         24.79         24.79           Other Equity         15,440.18         15,377.3           Other Equity         15,440.18         15,402.1           LIABILITIES         15,440.18         15,402.1           Current liabilities         10         4.04         3.1           Trade payables         11         232.92         236.96         232.21           Other current liabilities         12         2.61         0.0           Total Equity and Liabilities         12         2.61         0.0           Significant Accounting Policies         1         15,679.75         15,639.75	Bank balance other than cash & cash equivalents	6	0.00			0.00
Other current assets         8         88.46         83.45           Total Assets         111.07         15679.75         15,639.75 <td>Others</td> <td>3</td> <td>0.22</td> <td>20.85</td> <td></td> <td>0.18</td>	Others	3	0.22	20.85		0.18
Total Assets         111.07           Total Assets         15,679.75         15,639.05           EQUITY AND LIABILITIES         24.79         24.79           Equity         9         24.79         24.79           Other Equity         15415.39         15,377.3         15,377.3           ILABILITIES         15440.18         15,402.1         15,402.1           Current liabilities         15,440.18         15,402.1         15,402.1           Financial Liabilities         10         4.04         33.1           Other financial liabilities         11         232.92         236.96         232.2           Other current liabilities         12         2.61         0.0           17atel Equity and Liabilities         12         239.57         236.9           Significant Accounting Policies         1         15,679.75         15,639.15	Current Tax Assets (Net)	7				1.47
Total Assets         15,679.75         15,639.75           EQUITY AND LIABILITIES	Other current assets	8		88.46		83.88
EQUITY AND LIABILITIES           Equity         24.79         24.79           Quity Share Capital         9         24.79         24.79           Other Equity         15415.39         15,377.           Itabilities         15,440.18         15,402.           Current liabilities         10         4.04         3.1           Trade payables         10         4.04         3.1           Other financial liabilities         11         232.92         236.96         223.27           Other function liabilities         12         2.61         0.0           Total Equity and Liabilities         12         239.57         236.95           Significant Accounting Policies         1         15,679.75         15,679.75					111.07	
Equity         9         24.79         24.79           Other Equity         15415.39         15,377.           Image: Constraint of the second secon	Total Assets				15,679.75	15,639.58
Equity         9         24.79         24.79           Other Equity         15415.39         15,377.           Image: Constraint of the second secon						
Equity Share Capital       9       24.79       24.         Other Equity       15415.39       15,377.         Image: Comparison of the state of the sta	EQUITY AND LIABILITIES					
Other Equity         15415.39         15,377.9           International liabilities         15,440.18         15,402.1           Current liabilities         10         4.04         10           Trade payables         11         232.92         236.96         232.92           Other current liabilities         11         232.92         236.96         232.92           Other current liabilities         12         2.61         0.0           Total Equity and Liabilities         12         239.57         236.93           Total Equity and Liabilities         11         5679.75         15,639.75           Significant Accounting Policies         1         1         239.57         15,639.75	Equity					
Other Equity         15415.39         15,377.9           International liabilities         15,440.18         15,402.1           Current liabilities         10         4.04         10           Trade payables         11         232.92         236.96         232.92           Other current liabilities         11         232.92         236.96         232.92           Other current liabilities         12         2.61         0.0           Total Equity and Liabilities         12         239.57         236.93           Total Equity and Liabilities         11         5679.75         15,639.75           Significant Accounting Policies         1         1         239.57         15,639.75	Equity Share Capital	9		24.79		24.74
IABILITIES         15,440.18         15,402.1           Current liabilities              Financial Liabilities              Trade payables         10         4.04         3.3           Other financial liabilities         11         232.92         236.96         232.92           Other current liabilities         12         2.61         0.0           239.57         236.1         0.0           Significant Accounting Policies         1         1				15415.39		15,377.98
LIABILITIES  Current liabilities  Financial Liabilities  Trade payables  Other financial liabilities  Other current liabilities  10 4.04 3.4  Current liabilities  11 232.92 236.96 232.4  Current liabilities  12 239.57 236.1  Current liabilities  13 Current liabilities  14 Current liabilities  15,679.75 15,639.5  1 Current liabilities  1 Curre					15,440.18	15,402.72
Current liabilities     Current liabilities       Financial Liabilities     0       Trade payables     10     4.04       Other financial liabilities     11     232.92       Other current liabilities     11     232.92       Other current liabilities     12     2.61       Total Equity and Liabilities     0.04       Significant Accounting Policies     1						
Financial Liabilities         Image: model of the symbol         Imag	LIABILITIES					
Trade payables         10         4.04         3.1           Other financial liabilities         11         232.92         236.96         232.92           Other current liabilities         12         2.61         0.0           Total Equity and Liabilities           Significant Accounting Policies         1	Current liabilities					
Other financial liabilities         11         232.92         236.96         232.12           Other current liabilities         12         2.61         0.0           Total Equity and Liabilities           Total Equity and Liabilities           Significant Accounting Policies	Financial Liabilities					
Other financial liabilities         11         232.92         236.96         232.12           Other current liabilities         12         2.61         0.0           Total Equity and Liabilities           Total Equity and Liabilities           Significant Accounting Policies	Trade payables	10	4.04			3.94
Other current liabilities         12         2.61         0.1           239.57         239.57         236.1           Total Equity and Liabilities         15,679.75         15,639.5           Significant Accounting Policies         1		11	232.92	236.96		232.92
239.57         236.57           Total Equity and Liabilities         15,679.75         15,639.57           Significant Accounting Policies         1         1	Other current liabilities	12		2.61		0.00
Total Equity and Liabilities     15,679.75     15,639.1       Significant Accounting Policies     1					239.57	236.86
Significant Accounting Policies 1	Total Equity and Liabilities					15,639.58
		1				

For and on behalf of the Board

In terms of our report attached.

\*

For G.P. Kapadia & Co. Chartered Accountants Firm Registration No: 104768W

Sd/-Sd/-Sd/-Atul B. DesaiM.B. AgarwalArun DagaMembership No: 030850<br/>PartnerDirectorDirectorPlace : MumbaiHender State Sta

Date : May 04, 2020

#### Harish Cement Limited

			₹∰q#Ddnk
Particulars	Note No.	Year ended Mar 31, 2020	Year end Mar 31, 20
Revenue from Operations		-	-
Other Income	13	0.04	0.2
Total Income (I)		0.04	0.2
Expenses			
Other Expenses	14	0.11	0.
Total Expenses (II)		0.11	0
Profit/(loss) for the year		(0.07)	(0
Earnings Per Equity Share (Face Value##10 each)			
Basic (in c)		(0.03)	(0
Diluted (in c)		(0.03)	(0

#### In terms of our report attached.

For G.P. Kapadia & Co.	For and on behalf of the Board	
Chartered Accountants Firm Registration No: 104768W		
Sd/-	Sd/-	Sd/-
Atul B. Desai	M.B.Agarwal	Arun Daga
Membership No: 030850 Partner	Director	Director
Place : Mumbai		

Date : May 04, 2020

# Harish Cement Limited Statement of Changes in Equity for year ended March 31,2020

#### A . Equity Share Capital

For the year ended March 3	1, 202	20	₹#lq#Odnkr	v
Balance as at April 01, 2019		Changes in equity share capital during the year	Balance as at Mar 31,2020	
2	24.74	0.05	24.79	

#### For the year ended March 31, 2019

Balance as at April 01, 2018	Changes in equity share capital during the year	Balance as at Mar 31,2019
24.7	2 0.02	24.74

B. Other Equity

For the year ended March 31, 2020

₹#lq#Odnkv

			Reser	ves & Surplus				Effective	Other Items of Other	Total Equity
Particulars	Capital Reserve	Securities Premium Reserve	Debenture Redemption Reserve	General Reserve	Share option outstanding reserve	Ind AS Translation Reserve	Retained Earnings	portion of Cash Flow Hedges	Comprehensive Income (Remeasurement gains/(losses) on defined benefit plan	
Balance as at April 01, 2019	-	15378.16	-	-	-	-	(0.18)	-	-	15377.98
Profit & (Loss) for the year	-	-	-	-	-	-	(0.07)	-	-	(0.07)
Issue of Shares		37.48								37.48
Remeasurement gain/loss on defined benefit plan										
Other Comprehensive Income/(loss) for the year										
Total Comprehensive Income/(loss) for the year	-			-	-	-				
Balance as at Mar 31,2020	-	15415.64	-	-	-	-	(0.25)	-	-	15415.39

#### Statement of Changes in Equity for year ended March 31,2019

			Reser	ves & Surplus				Effective	Other Items of Other	Total Equity	
Particulars	Capital Reserve	Securities Premium Reserve	Debenture Redemption Reserve	General Reserve	Share option outstanding reserve	Ind AS Translation Reserve	Retained Earnings	portion of Cash Flow Hedges	Cash Flow (Remeasure Hedges gains/(losses) o	Comprehensive Income (Remeasurement gains/(losses) on defined benefit plan	
Balance as at April 01, 2018		15363.20					(0.17)			15363.0	
Profit & loss for the year							(0.01)			(0.01	
Issue of Shares		14.96								14.96	
Remeasurement gain/loss on defined benefit plan											
Other Comprehensive Income/(loss) for the year											
Total Comprehensive Income/(loss) for the year											
Balance as at Mar 31,2019	-	15378.16	-	-	-	-	(0.18)	-	-	15377.9	

#### HARISH CEMENT LIMITED

CASH FLOW STATEMENT FOR THE YEAR ENDED MARCH 31, 2020		
	₹##lq#Odnkv	₹##lq#Odnkv
A Cash Flow from Operating Activities:	Mar 31, 2020	Mar 31, 2019
Profit & (Loss) Before tax	(0.07)	(0.01)
Adjustments for: Depreciation & Amortisation		
(Increase)/Decrease in current Assets	(4.91)	(0.73)
Increase ((Decrease) in Trade Payable and other Liabilities	2.71	0.10
Net Cash Generated from Operating Activities (A)	(2.27)	(0.64)
B Cash Flow from Investing Activities:		
Purchase of Fixed Assets	-	-
Sale of Fixed Assets	-	-
Redemption of Bank FD	-	3.00
CWIP(Advances & project Dev.Expes)	(18.66)	(13.87)
Net Cash used in Investing Activities (B)	(18.66)	(10.87)
C Cash Flow from Financing Activities:		
Repayment of Short Term Borrowings	-	-
Borrowings taken/(Repaid of Holding Co.)	-	-
Shares Issued Amount (Including Premium)	37.53	14.98
Net Cash Generated / (Used) from Financing Activities (C)	37.53	14.98
Net Increase/(Decrease) in Cash and Cash Equivalents (A + B + C)	16.60	3.47
Cash and Cash Equivalents at the Beginning of the Year	4.03	0.56
Cash and Cash Equivalents at the End of the Year	20.63	4.03

Notes: 1. Cash flow statement has been prepared under the indirect method as set out in IndAS - 7 specified under Section 133 of the Companies Act, 2013.

The Accompanying notes are an integral part of Financial Statements

In terms of our report attached.

For G.P.Kapadia & Co. Chartered Accountants Firm Registration No: 104768W

For and on behalf of the Board

Sd/-Atul Desai Membership No:030850 Partner Mumbai, May 04, 2020

Sd/-M.B.Agarwal Director

Sd/-Arun Daga Director

## Notes to Financial Statements (Contd.)

#### Note-1: Accounting Policies

#### (i) Statement of Compliance

These standalone financial statements are prepared in accordance with the Indian Accounting Standards (Ind AS) as per the Companies (Indian Accounting Standards) Rules, 2015 notified under Section 133 of Companies Act, 2013 ("the Act"), other relevant provisions of the Act and guidelines issued by the Securities and Exchange Board of India (SEBI), as applicable.

The financial statements are authorized for issue by the Board of Directors of the Company at their meeting held on May 04, 2020.

#### (ii) Basis of Preparation & Presentation:

The financial statements have been prepared on a historical cost basis.

Historical cost is generally based on the fair value of the consideration given in exchange for goods and services.

The statement of financial position presents Assets and Liabilities as current and non-current . For this purpose, an asset is classified as current if:

(a) It is expected to be realised, or is intended to be sold or consumed, in the normal operating cycle; or

(b) It is held primarily for the purpose of trading; or It is expected to realise the asset within 12 months after the reporting period; or

(c) The asset is a cash or equivalent unless it is restricted from being exchanged or used to settle a liability for at least 12 months after the reporting period.

All other assets are classified as non-current.

Similarly, a liability is classified as current if:

(a) It is expected to be settled in the normal operating cycle; or It is held primarily for the purpose of trading; or

(b) It is due to be settled within 12 months after the reporting period; or

(c) The Company does not have an unconditional right to defer the settlement of the liability for at least 12 months after the reporting period. Terms of a liability that could result in its settlement by the issue of equity instruments at the option of the counterparty does not affect this classification.

All other liabilities are classified as non-current.

#### (iii) Use of Estimates:

The preparation of financial statements in conformity with the Ind AS requires estimates and assumptions to be made that affect the reported amounts of assets and liabilities on the date of the financial statements, the reported amounts of revenues and expenses during the reporting period and the disclosures relating to contingent liabilities as of the date of the financial statements. Although these estimates are based on the management's best knowledge of current events and actions, uncertainty about these assumptions and estimates could result in outcomes different from the estimates. Difference between actual results and estimates are recognized in the period in which the results are known or materialise.

Estimates and underlying assumptions are reviewed on an ongoing basis. Any revision to accounting estimates is recognised prospectively in the current and future periods.

#### Notes to Financial Statements (Contd.)

#### (iv) Property, Plant & Equipment (PPE):

The initial cost of PPE comprises its purchase price, including import duties and non-refundable purchase taxes, and any directly attributable costs of bringing an asset to working condition and location for its intended use, including relevant borrowing costs and any expected costs of decommissioning, less accumulated depreciation and accumulated impairment losses, if any. Expenditure incurred after the PPE have been put into operation, such as repairs and maintenance, are charged to the Statement of Profit and Loss in the period in which the costs are incurred.

If significant parts of an item of PPE have different useful lives, then they are accounted for as separate items (major components) of PPE.

Material items such as spare parts, stand-by equipment and service equipment are classified as PPE when they meet the definition of PPE as specified in Ind AS 16 – Property, Plant and Equipment.

Any gain or loss on disposal of an item of property, plant and equipment is recognised in the Statement of Profit and Loss.

#### (v) Depreciation:

Depreciation is the systematic allocation of the depreciable amount of property, plant & equipment over its useful life and is provided on a straight-line basis over the useful lives as prescribed in Schedule II to the Companies Act, 2013

Depreciable amount for property, plant & equipment is the cost of property, plant & equipment less its estimated residual value. The useful life of property, plant & equipment is the period over which property, plant & equipment is expected to be available for use by an entity, or the number of production or similar units expected to be obtained from the asset by the entity.

#### (vi) Provisions and contingent liabilities:

Provisions are recognised when the Company has a present obligation (legal or constructive) as a result c past event and it is probable that an outflow of resources, that can be reliably estimated, will be requirec settle such an obligation.

If the effect of the time value of money is material, provisions are determined by discounting the expec future cash flows to net present value using an appropriate pre-tax discount rate that reflects current mar assessments of the time value of money and, where appropriate, the risks specific to the liability. Unwind of the discount is recognised in the Statement of Profit and Loss as a finance cost. Provisions are reviewed each reporting date and are adjusted to reflect the current best estimate.

A present obligation that arises from past events where it is either not probable that an outflow of resour will be required to settle or a reliable estimate of the amount cannot be made, is disclosed as a conting liability. Contingent liabilities are also disclosed when there is a possible obligation arising from past even the existence of which will be confirmed only by the occurrence or non-occurrence of one or more uncerl future events not wholly within the control of the Company.

Claims against the Company where the possibility of any outflow of resources in settlement is remote, not disclosed as contingent liabilities.

Contingent assets are not recognised or disclosed in financial statements since this may result in recognition of income that may never be realised. However, when the realisation of income is virtually certa then the related asset is not a contingent asset and is recognised.

#### (vii) Cash and cash equivalents

Cash and cash equivalents in the statement of financial position comprise cash at bank and in hand short-term deposits with banks and short-term highly liquid investments that are readily convertible into cash which are subject to insignificant risk of changes in value and are held for the purpose meeting short-term cash commitments.

#### Notes to Financial Statements

Particulars		Gross	Block		D	Depreciation a	nd Amortisation		Net Block
	As at April 01, 2019	Additions	Deductions/ Adjustments	As at Mar 31, 2020	As at April 01, 2019	For the year	Deductions/ Adjustments	As at Mar 31, 2020	As at Mar 31, 2020
(A) Tangible Assets									
Land:									
Freehold Land	9,361.11	-	-	9,361.11	-	-	-	-	9,361.11
Office Equipment	0.49		-	0.49	0.27	-	-	0.27	0.22
Furniture and Fixtures	3.02	-	-	3.02	2.84	0.16	-	3.00	0.02
Vehicles	0.00	-	-	0.00				-	0.00
Total Tangible Assets	9,364.62	-	-	9,364.62	3.11	0.16	-	3.27	9,361.35
(B) Intangible Assets									
Software	0.00	-	-	0.00	-	-	-	-	0.00
Total Intangible Asset	-	-	-	-	-	-	-	-	-
Total Assets (A+B)	9,364.62	-	-	9,364.62	3.11	0.16	-	3.27	9,361.35
ADD: CAPITAL WORI	K-IN-PROGRESS	5							2,888.50
GRAND TOTAL :									12,249.85

₹ in Lakhs

2,888.50

2,869.67

Particulars		Gross	Block			Depreciation a	nd Amortisation	n	Net Block
	As at	Additions	Deductions/	As at	As at	For the	Deductions/	As at	As at
	April 01, 2018		Adjustments	Mar 31, 2019	April 01, 2018	year	Adjustments	Mar 31, 2019	Mar 31, 2019
(A) Tangible Assets									
Land:									
Freehold Land	9.361.11	-	-	9,361.11	_	-	-	-	9,361.11
Office Equipment	0.49	_	-	0.49	0.27	-	-	0.27	0.22
Furniture and Fixtures	3.02	-	-	3.02	2.18	0.65	-	2.83	0.19
Vehicles	0.00	-	-	0.00	-	-	-	-	0.00
Total Tangible Assets	9.364.62	-	_	9.364.62	2.45	0.65	_	3.10	9,361.52
(B) Intangible Assets	,			,					,
Software	0.00	-	-	0.00	-	-	-	-	0.00
Total Intangible Asset	0.00	-	-	0.00	-	-	-	-	0.00
Total Assets (A+B)	9,364.62	-	-	9,364.62	2.45	0.65	-	3.10	9,361.52
ADD: CAPITAL WORK	-IN-PROGRESS	5							2,869.67
GRAND TOTAL :									12,231.19
									,
								Mar 31, 2020	Mar 31, 2019
<b>Depreciation For The Ye</b>	ar							0.16	0.65
Less: Depreciation Trans	fered to Pre-ope	rative Exp						0.16	0.65
<b>Depreciation as per Profi</b>	it & Loss Accoun	t					-	-	-
Add: Capital Work in Pr	ogress includes :						-		
Pre-operative expenses p	ending allocation	1:						For the year	
								ended March	For the year ended
								31,2020	March 31,2019
Miscellaneous Expenses								18.67	13.87
Depreciation								0.16	0.65
<b>Total Pre-operative expension</b>	nses							18.83	14.52
Add: B/F from previous	year							2,869.67	2,855.15

Balance included in Capital work in Progress

₹##q#Ddnkv

				<##q#Jank
NOTE 3				
OTHER FINANCIAL ASSETS				
	Non-cur			Current
Particulars	As at	As at	As at	
	Mar 31, 2020	Mar 31, 2019	Mar 31, 2020	Mar 31, 201
Interest Accrued on Deposits			0.22	0.1
Fixed Deposits with Bank with maturity > 12 months	0.30	0.30	0.22	
Fixed Deposits with Bank with maturity > 12 months	0.30	0.30	0.22	0.1
	0.30	0.30	0.22	0.1
Porte la c			As at	As a
Particulars			Mar 31, 2020	Mar 31, 201
NOTE 4				
OTHER NON - CURRENT ASSETS				
Capital Advances			775.95	775.9
Balance with Government Authorities			2,542.58	2,542.5
			3,318.53	3,318.5
NOTE 5				4
CASH AND CASH EQUIVALENTS				4
Cash and Cash Equivalents				
Balance with banks (Current Account)			20.63	4.0
			20.63	4.0
NOTE 6				
BANK BALANCES OTHER THAN CASH AND CASH EQUIVALENTS				4
Other Bank Balances				
Fixed Deposits with Banks (Maturity more than 3 months and upto 12 months )			-	-
			-	-
NOTE 7				
CURRENT TAX ASSETS				
Advance Tax			1.76	1.4
			1.76	1.4
NOTE 8				
OTHER CURRENT ASSETS:			76.07	71
Balance with Government Authorities			76.97	71.
Prepaid Expenses			11.49	12
			88.46	83

Notes to Financial Statements				
				₹∰q#Ddnkv
		As at		As at
Particulars		As at Mar 31, 2020		As at Mar 31, 2019
NOTE 9	No. of Shares	Mar 31, 2020 ₹##lq#0dnkv	No. of Shares	Mar 31, 2019 ₹##kg#Ddnkv
EQUITY SHARE CAPITAL		, illing the summer .	10.0.0101.00	, June 11
Authorised				
Equity Shares of ₹ 10 each	500000	500.00	50,00,000	500.00
Issued, Subscribed and Fully Paid-up				
Equity Shares of ₹10 each fully paid-up	247601	24.76	247217	24.72
Issued, Subscribed and Partly Paid-up				
Equity Shares of ₹10 each partly paid-up ( ₹ 5 each partly paid up)	578	0.03	384.00	0.02
	248179	24.79	247601	24.74
(a) Reconciliation of the Shares Outstanding at the beginning and at the end of the year				
(a) Reconciliation of the Shares Outstanding at the beginning and at the end of the year	No. of Shares	₹##lq#Ddnkv	No. of Shares	₹##lq#Ddnks
Outstanding at the beginning of the year	247601	24.74	247217	24.72
Add: Shares issued to Ultratech Cement	578	0.05	384	0.02
Outstanding at the end of the year	248179	24.79	247601	24.74
(b) Shares held by Holding Company				
UltraTech Cement Limited	248179	24.79	2,47,601	24.7
(c) List of shareholders holding more than 5% of Paid-up Equity Share Capital	No. of Shares	% Holding	No. of Shares	% Holdin
UltraTech Cement Limited	248179	100.00%	2,47,601	100.00
NOTE 10				₹₩₽~#Ddat
TRADE PAYABLES				₹##lq#Ddnk
			Current	
Particulars		As at		As a
		Mar 31, 2020		Mar 31, 201
Due to Others		4.04		3.9
		4.04		3.5
NOTE 11				
OTHER FINANCIAL LIABILITIES				
Liability for Capital Goods		232.92		######################################
		232.92		232.9
NOTE 12				
OTHER CURRENT LIABILITIES				
		2.64		-

OTHER CURRENT LIABILITIES		
Liability for GST	2.61	-
	2.61	-

		₹∰q#Ddnkv
Particulars	Year ended	Year ended
Pal liculais	Mar 31, 2020	Mar 31, 2019
NOTE 13		
OTHER INCOME		
Interest Income on		
Interest Received on Others	0.04	0.25
	0.04	0.25

NOTE 14

OTHER EXPENSES		
Miscellaneous Expenses	0.11	0.26
	0.11	0.26

## Notes to Financial Statements (Contd.)

#### Note 14– Capital and Other Commitments:

- I. Estimated amount of contracts remaining to be executed on capital account, not provided for (net of advances) Rs.5965.65 Lacs (Previous Year'Rs.5965.65 Lacs).
- II. Certain land owners filed writ petitions challenging (1) acquisition of private lands by the State of Himachal Pradesh for setting up of cement plant and (2) environmental clearance granted to the project, before the High Court of Himachal Pradesh. The High Court of Himachal Pradesh quashed the notifications issued under Section 6 and 7 of the Land Acquisition Act, 1894 and also the environmental clearance granted for the project on procedural grounds. The Company had filed Special Leave Petitions before the Hon'ble Supreme Court of India challenging the order of the High court of Himachal Pradesh. The Special leave Petitions filed by the Company has been admitted and converted to Civil appeals Nos. 1636 1641 of 2013. The matter is now pending with supreme court.

#### Note 15 - Related party disclosures:

#### (A) List of Related Parties where control exists:

Name of the Related Party	Principal Place of	% Shareholding and Voting Power		
	Business	As at March 31, 2020	As at March 31, 2019	
(I) Holding Company: UltraTech Cement Limited	India	100%		

#### Disclosure of related party transactions:

Nature of Transactions	As at 31st Mar' 2020	As at 31st Mar' 2019
Share Application money received from UTCL	37.53	14.98
Shares issued to UTCL(Including premium amount)	37.53	14.98
Total	37.53	14.98

# Note 16 – Auditors' remuneration (excluding service tax) and expenses: Amount in $\pmb{\tau}$

#### I in Lakhs

**#**₹ in Lakhs

Particulars	Year Ended March 31, 2020	Year Ended March 31, 2019
(a) Statutory Auditors:		
Audit fees (including quarterly Limited Review)	0.10	0.10
Tax audit fees	0.00	0.00
Fees for other services	0.00	0.00

#### **Harish Cement Limited**

#### Notes to Financial Statements (Contd.)

#### Note 17

Previous year figures have been regrouped / reclassified wherever necessary to correspond with the current year classification / disclosure.

#### Note 18

In light of the COVID-19 outbreak being declared a pandemic by the World Health Organisation, the Company has been taking various precautionary measures to protect employees and workmen, their families, and the eco system in which they interact, while at the same time ensuring business continuity. The company expects to recover the carrying amount of all its assets including inventory, receivables and loans in the ordinary course of business based on information available on current economic conditions. The company will continue to monitor any material changes on future economic conditions.

Signatures to Notes '1' to 18

for and on behalf of the Board

In terms of our reports attached.

For G.P. Kapadia & Co. Chartered Accountants FRN No :- 104768W

Sd/-Atul B. Desai Membership No: 030850 Partner Mumbai, May 04 2020 Sd/-M B Agarwal Director Sd/-Arun Daga Director

# PT UltraTech Investment Indonesia

					Rs. in Crores
Particulars	Note	A	s at	Α	s at
		March	31, 2020	Mar 3	31, 2019
ASSETS					
Non-Current Assets					
Current Assets					
Cash and cash equivalents	2	0.10		0.10	
Loans	3	2.87		2.87	
Other financial assets	4	0.21	3.18	0.21	3.18
Total		-	3.18	-	3.18
EQUITY AND LIABILITIES					
Equity					
Equity Share Capital	5	9.68		9.68	
Other Equity	6	(6.47)	3.21	(6.47)	3.21
Minority Interest			(0.07)		(0.07)
LIABILITIES					
Current Liabilities					
Other Current Liabilities	7	-		-	
Current Tax Liabilities	8	0.04	0.04	0.04	0.04
Total		-	3.18	-	3.18
		-		-	

Accounting Policies Accompanying Notes are integral part of Consolidated Financial Statements 1

For and on behalf of the Board

Sd/-Mukesh Agarwal

Date: May 3, 2020 Mumbai Authorised Signatory

STATEMENT OF PROFIT AND LOSS FOR THE PERIOD ENDED March 31, 2020			
			Rs. in Crores
	Note	Apr 19 - Mar 20	Apr 18 - Mar 19
Revenue			
Other Income	9	-	0.19
Total Income (I)		-	0.19
Expenses			
Other Expenses	10	-	0.04
Total Expenses (II)		-	0.04
Profit / (Loss) before Interest, Depreciation and Tax (PBIDT) (I)-(II)		-	0.15
Depreciation and Amortization expenses		-	-
Profit / (Loss) before Tax		-	0.15
Tax Expenses		-	-
Profit / (Loss) After Tax		-	0.15
Minority Interest		-	-
Profit / (Loss) after Minority interest		-	0.15

For and on behalf of the Board

Sd/-Mukesh Agarwal

Date: May 3, 2020 Mumbai Authorised Signatory

Notes					Rs.in Crore
		As a	at	As at	KS.In Crore
		March 3		Mar 31, 20	019
NOTE 2					
CASH AND CASH EQUIVALENTS					
Balance with banks			0.10		0.10
			0.10		0.10
NOTE 3					
LOANS					
Loans to Related parties					
Intercoporate Deposits - Star Cement			2.87		2.8
Other advances			-		-
			2.87		2.87
NOTE 4					
OTHER FINANCIAL ASSETS					
Current					
Intrest Acrrued on ICD			0.21		0.21
			0.21		0.21
NOTE 5					
Equity Share Capital					
Paid up capital		8.90		8.90	
Paid in capital		0.78	9.68	0.78	9.68
NOTE 6					
RESERVES AND SURPLUS					
As at 31.03.2020		I			
	Currency	Retained			
Particulars	Translation Reserve	Earnings	Total		
Opening Balance as at 01.04.2019	0.26	(6.73)	(6.47)		
Addition during the period					
Closing Balance as at 31.03.2020	0.26	(6.73)	(6.47)		
NOTE 7					
Other Current Liabilities Others (provison for expenses)			-		_
outers (provisori for expenses)					

Notes		
		Rs. in Crores
	Apr 19 - March 20	Apr 18 - Mar 19
NOTE 8		
Current Tax Liabilities		
Provision for tax	0.04	0.04
	0.04	0.04
NOTE 9		
OTHER INCOME		
Interest Income on		
Bank and Other Accounts	-	0.10 0.09
Exchange Gain (net) Other income	-	-
	-	0.19
NOTE 10		
OTHER EXPENSES		
Rates and Taxes	<u> </u>	_
CWIP Write off		-
Miscellaneous Expenses		0.04
	-	0.04

#### Notes to financial statements for the year ended 31st March 2020

#### Note 1

## Significant Accounting Policies:

#### (a) **Basis of Accounting**:

The financial statements are prepared and presented under the historical cost convention on accrual basis of accounting in accordance with Financial Reporting Controls Manual of UltraTech Cement Limited.

#### (b) Use of estimates:

The preparation of financial statements in conformity with Financial Reporting Controls Manual of UltraTech Cement Limited requires estimates and assumptions to be made that affect the reported amounts of assets and liabilities on the date of the financial statements, the reported amounts of revenues and expenses during the reported period and the disclosures relating to contingent liabilities as of the date of the financial statements. Any revision to accounting estimates is recognized prospectively in the current and future periods. Difference between actual results and estimates are recognized in the period in which the results are known or materialise.

## (c) **Property, Plant and Equipments**

Fixed assets, whether tangible or intangible, are stated at cost less accumulated depreciation / impairment loss (if any), net of Modvat / Cenvat (wherever claimed). The cost of fixed assets includes taxes, duties, freight and other incidental expenses (including borrowing cost, if capitalisation criteria are met ) incurred in relation to their acquisition and bringing the assets for their intended use.

Advances paid towards the acquisition of fixed assets outstanding at each balance sheet date and the cost of fixed assets not ready for their intended use before such date are disclosed under capital work-in-progress.

Fixed Assets held for disposal are stated at lower of net book value and net realizable value.

Depreciation is recognized on a straight-line basis to write down the cost less estimated residual value of equipment. The estimated useful lives are as follows :

	Years
Buildings	30
Vehicles	5
Computer and Office equipment	3-4
Furniture and Fixtures	7

#### (d) Treatment of expenditure during construction period:

Expenditure / Income, during construction period is included under Capital-Work-in-Progress and the same is allocated to the respective Fixed Assets on the completion of their construction.

#### (e) Foreign Currency Transactions:

The assets and liabilities, both monetary and non-monetary, of the foreign entity should be translated at closing rate. Income and expense items of the foreign entity should be translated at exchange rates at the dates of the transactions (a rate that approximates the actual exchange rates,

## PT UltraTech Investments Indonesia – Consolidated Financial Statements

## Notes to financial statements for the year ended 31st March 2020

for example, an average rate for the period may also be used). All resulting exchange differences should be classified as equity until the disposal of the net investment.

## (f) Impairment of Assets:

The carrying amounts of assets are reviewed at each balance sheet date if there is an indication of impairment based on the internal and external factors.

An asset is treated as impaired when the carrying cost of the asset exceeds its recoverable amount. An impairment loss, if any, is charged to the Profit and Loss Account in the year in which the asset is identified as impaired. Reversal of impairment loss recognised in prior years is recorded when there is an indication that impairment loss recognised for the asset no longer exists or has been decreased.

#### (g) Revenue Recognition:

Interest income is recognized on accrual basis.

## (h) **Provisions**:

Provisions are recognised when there is a present obligation as a result of past events and it is probable that an outflow of resources will be required to settle the obligation, in respect of which a reliable estimate can be made. These are reviewed at each Balance Sheet date and adjusted to reflect the current best estimate.

## (i) Earnings Per Share:

The basic Earnings Per Share ("EPS") is computed by dividing the net profit after tax for the year attributable to the equity shareholders by the weighted average number of equity shares outstanding during the year.

## PT UltraTech Investments Indonesia – Consolidated Financial Statements

Notes to financial statements for the year ended 31st March 2020

## **11. Related Party Transaction**

		₹ in crores
Particulars	2019-20	2018-19
(a) Interest Income in ICD:		
Star Cement LLC, RAK	-	0.10
(b) Inter Corporate Deposit:		
Star Cement LLC, RAK	2.87	2.87
(C) Interest on ICD receivable:		
Star Cement LLC, RAK	0.21	0.21

## **12.** Auditors remuneration (excluding VAT) and expenses charged to the accounts:

	₹ in crores		
Particulars	2019-20 2018-19		
(a) Statutory Auditors:			
Audit fees	-	0.02	

For and on behalf of the board Sd/-Mukesh Agarwal

Mumbai, May 3, 2020

Authorised Signatory

# **PT UltraTech Mining Indonesia**

# PT UltraTech Mining Indonesia

# BALANCE SHEET AS AT March 31, 2020

					<b>Rs. in Crores</b>
Particulars	Note	As at		As at	
		March 31, 2020		Mar 31, 201	9
ASSETS					
Non-current assets					
Financial assets - Others	2		0.50		0.50
Current Assets					
Cash and cash equivalents	3	0.04		0.04	
Financial assets - Others	4	0.04	0.08	0.04	0.08
Total			0.58		0.58
EQUITY AND LIABILITIES					
Equity					
Equity Share Capital	5	5.32		5.32	
Other Equity	6	(5.05)	0.27	(5.05)	0.27
Share Application Money Pending Allotment	7		0.31		0.31
LIABILITIES					
Current Liabilities					
Other liabilities	8		-		-
Total			0.58		0.58

**Accounting Policies** Accompanying Notes are integral part of Financial Statements 1

For and on behalf of the Board

Sd/-Mukesh Agarwal

# PT UltraTech Mining Indonesia STATEMENT OF PROFIT AND LOSS FOR THE PERIOD ENDED March 31, 2020

			Rs. in Crores
	Note	Apr 19 - Mar 20	Apr 18 - Mar 19
Revenue			
Other Income	8	-	0.02
Total Income (I)		-	0.02
Expenses			
Other Expenses	9	-	0.02
Total Expenses (II)		-	0.02
Profit before Interest, Depreciation and Tax (PBIDT) (I)-(II)		-	-
Profit before Tax			-
Tax Expenses			-
Profit After Tax		-	-
Earnings Per Equity Share			
Basic (in II)		-	-

For and on behalf of the Board

Sd/-Mukesh Agarwal

Date : May 3, 2020 Mumbai

**Authorised Signatory** 

## PT UltraTech Mining Indonesia Notes

Notes		
		Rs. in Crores
	As at	As at
	March 31, 2020	Mar 31, 2019
NOTE 2		
FINANCIAL ASSESTS - OTHERS		
Fixed Deposits with Banks*		
Maturity more than 12 months	0.50	0.50
* Ladead as Casurity with Covernment departments	0.50	0.50
* Lodged as Security with Government departments.		
NOTE 3		
CASH AND CASH EQUIVELANTS		
Balance with banks	0.04	0.04
	0.04	0.04
NOTE 4		
FINANCIAL ASSETS - OTHERS		
Current		
Dues from Share holders		
- PT Bukit Sewu	0.04	0.04
	0.04	0.04
NOTE 5		
EQUITY SHARE CAPITAL Authorised		
3,750,000 Equity shares of IDR 8,923/- each	16.25	16.25
$3_1$ $30_1$ $000$ Equity shales of IDI( $0,323)^2$ cach	10.25	10.25
Issued, Subscribed and Paid-up		
Issued and subscribed and paid up 1,298,775 Equity shares of IDR 8,923/- each	5.32	5.32

NOTE 6 OTHER EQUITY As at 31.03.2020				
Particulars	Tran	rrency slation serve	Retained Earnings	Total
Opening Balance as at 01.04.2019		0.23	(5.28)	(5.05)
Addition during the year				
Closing Balance as at 31.03.2020		0.23	(5.28)	(5.05)

# PT UltraTech Mining Indonesia

Notes		
		Rs. in Crores
	As at	As at
	March 31, 2020	Mar 31, 2019
NOTE 7		
SHARE APPLICTION MONEY		
SHARE APPLICITON MONET		
PT Bukit Sewu	0.31	0.31
	0.31	0.31
NOTE 8		
Other Current liabilities		
Others	<u> </u>	-
	-	-
	Apr 19 - March 20	Apr 18 - Mar 19
NOTE 9		7.p02
OTHER INCOME		
Interest Income on		
Bank and Other Accounts		-
Exchange Gain (net)		0.02
	-	0.02
NOTE 10		
NOTE 10 OTHER EXPENSES		
CWIP Written off	<u>-</u>	<u> </u>
Miscellaneous Expenses	<u> </u>	0.02
···· • ···· • • • · · · ·	-	0.02

## Notes to financial statements for the year ended 31st March 2020

## Note 1

## **Significant Accounting Policies:**

## (a) Basis of Accounting:

The financial statements are prepared and presented under the historical cost convention on accrual basis of accounting in accordance with Financial Reporting Controls Manual of UltraTech Cement Limited.

## (b) Use of estimates:

The preparation of financial statements in conformity with Financial Reporting Controls Manual of UltraTech Cement Limited requires estimates and assumptions to be made that affect the reported amounts of assets and liabilities on the date of the financial statements, the reported amounts of revenues and expenses during the reported period and the disclosures relating to contingent liabilities as of the date of the financial statements. Any revision to accounting estimates is recognized prospectively in the current and future periods. Difference between actual results and estimates are recognized in the period in which the results are known or materialise.

## (c) Property, Plant & Equipment

Fixed assets, whether tangible or intangible, are stated at cost less accumulated depreciation/impairment loss (if any), net of Modvat/Cenvat (wherever claimed). The cost of fixed assets includes taxes, duties, freight and other incidental expenses (including borrowing cost, if capitalisation criteria are met) incurred in relation to their acquisition and bringing the assets for their intended use.

Advances paid towards the acquisition of fixed assets outstanding at each balance sheet date and the cost of fixed assets not ready for their intended use before such date are disclosed under capital work-in-progress.

Fixed Assets held for disposal are stated at lower of net book value and net realizable value.

Depreciation is recognized on a straight-line basis to write down the cost less estimated residual value of equipment. The estimated useful lives are as follows :

	Years
Buildings	30
Vehicles	5
Computer and Office equipment	3-4
Furniture and Fixtures	7

## (d) Treatment of expenditure during construction period:

Expenditure/Income, during construction period is included under Capital-Work-in-Progress and the same is allocated to the respective Fixed Assets on the completion of their construction.

## Notes to financial statements for the year ended 31st March 2020

## (e) Foreign Currency Transactions:

The assets and liabilities, both monetary and non-monetary, of the foreign entity should be translated at closing rate. Income and expense items of the foreign entity should be translated at exchange rates at the dates of the transactions (a rate that approximates the actual exchange rates, for example, an average rate for the period may also be used). All resulting exchange differences should be classified as equity until the disposal of the net investment.

## (f) Impairment of Assets:

The carrying amounts of assets are reviewed at each balance sheet date if there is an indication of impairment based on the internal and external factors.

An asset is treated as impaired when the carrying cost of the asset exceeds its recoverable amount. An impairment loss, if any, is charged to the Profit and Loss Account in the year in which the asset is identified as impaired. Reversal of impairment loss recognised in prior years is recorded when there is an indication that impairment loss recognised for the asset no longer exists or has been decreased.

## (g) Revenue Recognition:

Interest income is recognized on accrual basis.

## (h) **Provisions**:

Provisions are recognized when there is a present obligation as a result of past events and it is probable that an outflow of resources will be required to settle the obligation, in respect of which a reliable estimate can be made. These are reviewed at each Balance Sheet date and adjusted to reflect the current best estimate.

## (i) Mines Restoration Expenditure:

The Company provides for the estimated expenditure required to restore quarries and mines. The total estimate of restoration expenses is apportioned over the estimate of mineral reserves and a provision is made based on minerals extracted during the year.

The total estimate of restoration expenses is reviewed periodically, on the basis of technical estimates.

## (j) Earnings Per Share:

The basic Earnings Per Share ("EPS") is computed by dividing the net profit after tax for the year attributable to the equity shareholders by the weighted average number of equity shares outstanding during the year.

## (k) Operating lease:

Leases where significant portion of the risks and rewards of ownership are retained by the lessor are classified as operating leases and lease rentals thereon are charged to the Profit and Loss Account.

# PT UltraTech Mining Indonesia

# Notes to financial statements for the year ended 31st March 2020

# **10.** Earning per Share (EPS):

		₹ in Crores
Particulars	2019-20	2018-19
(A) Basic EPS:		
(i) Net Profit attributable to Equity Shareholders	-	-
(ii) Weighted average number of Equity Shares outstanding (Nos.)	1,298,775	1,298,775
Basic EPS (i)/(ii) (In Rupee per share)	-	-

# 11. Auditors remuneration (excluding service tax) and expenses charged to the accounts: *₹* in Crorec

	₹ in Crores			
	2019-20 2018-19			
(a) Statutory Auditors:				
Audit fees	-	0.02		

For and on behalf of the Board

Sd/-Mukesh Agarwal

Mumbai, May 3, 2020

**Authorized Signatory** 

#### ULTRATECH CEMENT LANKA (PRIVATE) LIMITED

FINANCIAL STATEMENTS FOR THE YEAR ENDED 31 MARCH 2020



KPMG (Chartered Accountants) 32A, Sir Mohamed Macan Markar Mawatha, P. 0. Box 186, Colombo 00300, Sri Lanka.

Tel	+94 - 11 542 6426
Fax	+94 - 11 244 5872
	+94 - 11 244 6058
Internet	www.kpmg.com/lk

#### AUDITORS' REPORT ON THE FINANCIAL STATEMENTS FOR GROUP REPORTING PURPOSES

#### TO THE BOARD OF DIRECTORS OF ULTRATECH CEMENT LANKA (PVT) LIMITED

#### Year end : 31 March 2020 Currency : INR

We have audited, the general purpose financial statements of UltraTech Cement Lanka (Pvt) Limited as of 31 March 2020 and for the year then ended, for the purpose of the audit of the group financial statements of UltraTech Cement Limited.

#### Board's Responsibility for the Financial Statements

The Board of Directors ("Board") is responsible for the preparation and presentation of the financial statements in accordance with policies and instructions contained in the Group Accounting Policies and principles followed by UltraTech Cement Limited. This responsibility includes the preparation of these financial statements that give a true and fair view in accordance with Group Accounting Policies, and for such internal control as Board determines is necessary to enable the preparation of financial statements that are free from material misstatement, whether due to fraud or error.

#### Auditor's Responsibility

Our responsibility is to express an opinion on these financial statements based on our audit. We conducted our audit in accordance with Sri Lanka Auditing Standards (which are in line with International Standards on Auditing). Sri Lanka Auditing require that we comply with ethical requirements and plan and perform the audit to obtain reasonable assurance whether the special purpose financial information is free from material misstatement.

An audit involves performing procedures to obtain audit evidence about the amounts and disclosures in the financial statements. The procedures selected depend on the auditors' judgment, including the assessment of the risks of material misstatement of the financial statements, whether due to fraud or error. In making those risk assessments, the auditor considers internal control relevant to the entity's preparation of the financial statements that give a true and fair view in order to design audit procedures that are appropriate in the circumstances, but not for the purpose of expressing an opinion on the effectiveness of the entity's internal control. An audit also includes evaluating the appropriateness of accounting policies used and the reasonableness of accounting estimates made by Board, as well as evaluating the overall presentation of the financial statements.

We believe that the audit evidence we have obtained is sufficient and appropriate to provide a basis for our audit opinion.

#### Opinion

In our opinion, the accompanying financial statements of UltraTech Cement Lanka (Private) Limited as of 31 March 2020, and for the year then ended has been prepared, in all material respects, in accordance with the Group Accounting Policies and principles followed by the parent company UltraTech Cement Limited.

KPMG, a Sri Lankan partnership and a member firm of the KPMG network of independent member firms affiliated with KPMG International Cooperative ("KPMG International"), a Swiss entity. M.R. Mihular FCA P.Y.S. Perer T.J.S. Rajakarier FCA W.V.J.C. Pe Ms. S.M.B. Jayasekara ACA G.A.U. Karunaratne FCA R.M.D.B. Ra R.H. Rajan FCA M.N.M. Shar A.M.R.P. Alahakoon ACA

P.Y.S. Perera FCA W.W.J.C. Perera FCA W.K.D.C AbeyrathneFCA R.M.D.B. Rajapakse FCA M.N.M. Shameel ACA C.P. Jayatilake FCA Ms. S. Joseph FCA S.T.D.L. Perera FCA Ms. B.K.D.T.N. Rodrigo FCA Ms. C.T.K.N. Perera ACA

Principals - S.R.I. Perera FCMA(UK), LLB, Attorney-at-Law, H.S. Goonewardene ACA



#### Restriction on use and distribution

These financial statements has been prepared for purpose of providing information to UltraTech Cement Limited to enable it to prepare the consolidated financial statements of the Group. This report is intended solely for your information and to be used in conjunction with the audit of the Group financial statements of UltraTech Cement Limited and should not be used by anyone for any other purpose.

KONP

CHARTERED ACCOUNTANTS Colombo 4 May 2020

		<u></u>	IR IN
Particulars	Note No.	As	<b>at</b> As a
ASSETS		March 31, 20	20 March 31, 201
Non-Current Assets			
Property, Plant and Equipments	2 3	186,817,613	219,379,54
ROU Assets Fotal Non-Current Assets	3	<u>713,274,162</u> 900,091,7	<b>76</b> 219,379,54
Deferred Tax Assets (Net)	9	59,790,13	<b>35</b> 9,590,73
urrent Assets			
Inventories	4	252,243,770	55,418,43
Financial Assets			
Investment others	5	-	16,363,63
Trade Receivable	6	879,904,700	792,794,27
Cash and cash equivalents	7	2,730,210	63,888,47
Other Current Assets	8	453,455,504	413,922,24
otal Current Assets		1,588,334,1	<b>84</b> 1,342,387,074
OTAL ASSETS		2,548,216,1	<b>45</b> 1,571,357,35
QUITY AND LIABILITIES			
QUITY			
hareholders' Funds			
Share Capital	10	200,000,000	197,628,45
Other Equity		173,633,186	407,519,55
		373,633,1	<b>86</b> 605,148,01
IABILITIES			
on-current liabilities			
Non-Current Provisions	11	17,146,308	15,218,04
Other Financial Liabilities	12	689,773,412	-
otal Non-Current Liabilities		706,919,7	<b>19</b> 15,218,04
<b>urrent Liabilities</b> Financial Liabilities			
Financial Liabilities Trade Payables	13	1,039,691,016	
Financial Liabilities Trade Payables Other Current Liabilities	14	194,677,607	154,064,27
Financial Liabilities Trade Payables Other Current Liabilities Short-term Provisions			154,064,27 1,812,41
Financial Liabilities Trade Payables Other Current Liabilities Short-term Provisions Current Tax Liabilities	14 11	194,677,607 3,003,376 -	154,064,27 1,812,41
Financial Liabilities Trade Payables Other Current Liabilities Short-term Provisions Current Tax Liabilities Other Financial Liabilities	14	194,677,607 3,003,376 - 230,291,241	154,064,27 1,812,41 9,908,98
Financial Liabilities Trade Payables Other Current Liabilities Short-term Provisions Current Tax Liabilities Other Financial Liabilities	14 11	194,677,607 3,003,376 -	154,064,27 1,812,41 9,908,98
Trade Payables Other Current Liabilities Short-term Provisions Current Tax Liabilities	14 11	194,677,607 3,003,376 - 230,291,241	

The accompanying Notes referred to integral part of the Financial Statements

In terms of our report attached.

For

george

Partner Chartered Accountants Date: 04.05.2020

Director

Director

# ULTRATECH CEMENT LANKA (PVT) LTD

## STATEMENT OF PROFIT AND LOSS FOR THE YEAR ENDED 31 MARCH 2020

STATEMENT OF PROFIL AND LOSS FOR THE TEAR END		INR	INR
	Notes	April 19 - March 20	April 18 - March 19
Revenue			
Sale of Products & Services (Gross)	15	6,479,447,359	6,561,620,420
Operating Income	16	9,863,436	24,932,300
Revenue from Operations (Net)		6,489,310,794	6,586,552,720
Other Income	17	2,317,201	2,479,565
Total Revenue (I)		6,491,627,995	6,589,032,285
Expenses			
Cost of Raw Materials Consumed	18	5,850,820,409	6,148,287,727
Change in Inventories of Finished Goods, Work-in-Progress and Stock-in-Tra	19	(34,412,006)	9,378,538
Employee Benefits Expenses	20	90,932,668	90,651,280
Power and Fuel Consumed		13,806,717	16,051,478
Freight & Forwarding Expenses	21	102,407,079	134,272,891
Other Expenses	22	425,582,981	361,440,409
Finance Cost	23	102,616,916	-
Depreciation and Amortisation Expenses	24	201,697,978	44,600,446
Total Expenses		6,753,452,742	6,804,682,769
(Loss)/Profit before Tax Expenses		(261,824,747)	(215,650,483)
Income Tax Expenses			
Deferred Tax (Reversal)/Expenses		<u>(42,879,401)</u>	(59,191,776
(Loss)/Profit for the period		(218,945,347)	(156,458,708)
Other Comprehensive Income			
A (i) Items that will not be reclassified to profit or loss		(774,660)	227,415
(ii) Income Tax Relating to Items that will not be reclassified to p	profit or loss	216,905	(63,676)
Other Comprehensive Income for the year		(557,755)	163,739
Total Comprehensive Income for the year		(219,503,102)	(156,294,969)
Earnings Per Equity Share (Face Value ` 10 each)			
Basic (in `)		(4.38)	(3.13)
Diluted (in `)		(4.38)	(3.13)
		(4.36)	(5.15)
Significant Accounting Policies	1		
Accompanying Notes are integral part of Financial Statements			
In terms of our report attached			

In terms of our report attached.

For

geone

Chartered Accountants Date: 04.05.2020





# ULTRATECH CEMENT LANKA (PVT) LTD

# Statement of Changes in Equity for the period ended March 31,2020

# A . Equity Share Capital

For the Period ended March 31, 2020	
-------------------------------------	--

Balance as at April 01, 2019	Changes in equity Balance as at Marc share capital during 31,2020 the period
197,62	8,458 2,371,542 200,000,000

# For the period ended March 31,2019

Balance as at April 01, 2018		Changes in equity share capital during the period	Balance as at March 31,2019
	209,205,021	(11,576,562)	197,628,458

# **B. Other Equity**

# For the Period ended March 31, 2020

	Exchange Variation		Total Equity
Particulars	Reserve	<b>Reserves &amp; Surplus</b>	
		<b>Retained Earnings</b>	
Balance as at April 01, 2019	(44,392,513)	451,912,064	407,519,552
Profit for the period	1,866,209	(218,945,347)	(217,079,137)
Remeasurement gain/loss on defined benefit plan	-	(557,755)	(557,755)
Total Comprehensive Income/(loss) for the period	1,866,209	(219,503,102)	(217,636,893)
Transfer to Retained Earnings	-	(16,249,474)	(16,249,474)
Balance as at March 31,2020	(42,526,304)	216,159,489	173,633,186

# For the period ended March 31, 2019

Particulars	Exchange Variation	<b>Reserves &amp; Surplus</b>	
	Reserve	<b>Retained Earnings</b>	Total Equity
Balance as at April 01,2018	(19,213,168)	608,207,033	588,993,866
Profit for the period	(25,179,346)	(156,458,708)	(181,638,053)
Remeasurement gain/loss on defined benefit plan	-	163,739	163,739
Total Comprehensive Income/(loss) for the year	(25,179,346)	(156,294,969)	(181,474,314)
Balance as at March 31,2019	(44,392,513)	451,912,064	407,519,552

# The Description of the nature and purpose of each reserve within equity is as follows:

# **Retained Earnings**

a) Retained Earnings : The profit after tax after Dividend payment transfers to retained earnings for appropriation

b) Exchange Variation Reserve : Foreign Exchange Translation Reserve has been created for Exchange variation in Opening Equity Share Capital and Reserves and Surplus

(RPr

Labor . . . . . . . .

Director

Director

Partner Chartered Accountants Date: 04.05.2020

INR

INR

INR

# ULTRATECH CEMENT LANKA (PVT) LTD.

ATEMENT OF CASH FLOWS FOR THE YEAR ENDED	INR	INR
A Cash Flows from Operating Activities:	March 31, 2020	March 31, 2019
Profit Before tax	(261,824,747)	(215,650,483)
Adjustments for:		
Depreciation and Obsolescence	201,697,978	44,600,446
Provision for Retirement Benefits	3,640,110	3,245,199
Interest Income	(2,317,201)	(2,479,565)
Impairment on trade receivable	3,266,155	2,291,044
Unrealised Foreign Exchange (Gain)/Loss	(7,056,479)	(23,292,873)
Unrealised Foreign Exchange (Gain)/Loss on lease liability	72,183,479	-
Payment for short term lease liabilities	349,849,923	-
Interest expense on Bank overdraft	745,094	-
(Profit)/Loss on Sale of Fixed Assets	(184,606)	270,050
Operating Profit before Working Capital Changes	359,999,705	(191,016,183)
Adjustments for:		(//
(Increase)/decrease in Inventories	(196,825,335)	116,663,255
(Increase)/decrease in Trade receivables	(90,376,577)	(194,973,996)
(Increase)/decrease in Other current asstes	(39,533,258)	(99,559,467
Increase/(decrease) in Trade Payables and Other Liabilities	295,098,716	323,150,974
Cash Generated from Operations	328,363,251	(45,735,417)
Retiring gratuity paid	(1,534,470)	(246,051)
Payment for short term lease liabilities	(349,849,923)	-
Net Cash Generated from Operating Activities (A)	(23,021,141)	(45,981,468)
Cash Flows from Investing Activities:		
Purchase of Fixed Assets	(1,271,498)	(18,710,380)
(Increase)/decrease in Current Investments	16,363,636	52,140,682
Proceeds on disposal of property, plant and equipment	1,539,226	2,676,236
Interest Received	2,317,201	2,479,565
Net Cash used in Investing Activities (B)	18,948,565	38,586,103
Cash Flows from Financing Activities:		
Interest paid on bank overdraft	(745,094)	_
Interest expense on lease liability	29,688,344	_
Payment for long term lease liabilities	<u>(199,433,134)</u>	-
Net Cash Generated / (Used) from Financing Activities (C)	(170,489,884)	-
nerosco /(Decresco) in Cach and Cach Equivalents (A + B + C)	(174 562 464)	(7 205 205
Increase/(Decrease) in Cash and Cash Equivalents (A+B+C)	(174,562,461)	(7,395,365)
		<u>71,283,84</u> 63,888,479
h and Cash Equivalents at the End of the Year h and Cash Equivalents at the End of the Year	(174,562,461) <u>63,888,479</u> (110,673,981)	71,2

Notes

 ${\bf 1}$  Cash and Cash equivalents represent cash and bank balances

# **Accounting Policies and Notes on Accounts**

1

Schedule referred above form an integral part of the Accounts. In terms of our report attached.

For

okpr

.....

....

..... . . . . . Director

Partner Chartered Accountants Date: 04.05.2020 Director

#### Note 1: Approval of Financial Statements:

The statutory financial statements prepared in Sri Lankan Rupees were authorized for issue in accordance with a resolution of the directors on 04<sup>th</sup> May, 2020. These financial statement have been prepared and authorized on 04<sup>th</sup> May 2020 for consolidation purposes.

## Note 1.1 - Employee Benefits: (Ind AS 19)

#### (A) Defined Benefit Plans:

#### Gratuity:

The gratuity payable to employees is based on the employee's service and last drawn salary at the time of leaving the service s of the Company and is in accordance with the Rules of the Company for payment of gratuity.

#### **Inherent Risk**

The plan is defined benefit in nature which is sponsored by the Company and hence it underwrites all the risks pertaining to the plan. In particular, this exposes the Company to actuarial risk such as adverse salary growth, change in demographic experience, inadequate return on underlying plan assets. This may result in an increase in cost of providing these benefits to employees in future. Since the benefits are lump sum in nature, the plan is not subject to any longevity risks.

#### **Defined Benefit Plans as per Actuarial Valuation as follows**

	Particulars		
		As at March 31, 2020	As at March 31, 2019
(i)	Change in defined benefit obligation		
(1)	Opening Balance of Present value of Defined Benefit Obligation	17,030,455	15,233,127
	Adjustment of:		
	Current Service Cost	1,719,075	1,658,994
	Interest Cost	1,921,035	1,586,205
	Re measurements due to:		
	Actuarial loss / (gain) arising from change in Financial Assumptions	738,399	(708,641)
	Actuarial loss / (gain) arising on account of Experience Changes	36,261	481,226
	Benefits Paid / Payable /Other	(1,295,541)	(1,220,456)
	Closing Balance of Present value of Defined Benefit Obligation	20,149,684	17,030,455
(ii)	Change in Fair Value of Assets		
	Opening Balance of Fair Value of Plan Assets	-	_
	Contribution / Paid by the employer	-	-
	Benefits Paid	-	-
	Closing Balance of Fair Value of Plan Assets	-	-
(iii)	Net Asset / (Liability) recognised in the Balance Sheet		
	Present value of Defined Benefit Obligation	(20,149,684)	(17,030,455)
	Net Asset / (Liability) in the Balance Sheet	(20,149,684)	(17,030,455)
(iv)	Expenses recognised in the Statement of Profit and Loss		
	Current Service Cost	1,719,075	1,658,994
	Interest Cost	1,921,035	1,586,205
	Total Expense	3,640,110	3,245,199
	Total expenses charged to the Statement of Profit and Loss	3,640,110	3,245,199

		7	` in INR
	Particulars	As at March 31, 2020	As at March 31, 2019
(v)	Re-measurements recognised in Other Comprehensive Income (OCI):		
	Changes in Financial Assumptions	738,399	(708,641)
	Experience Adjustments	36,261	481,226
	Gain recognised in Other Comprehensive Income (OCI):	774,660	(227,415)
(vi)	Maturity profile of defined benefit obligation:		
	Within the next 12 months	2,303,286	1,879,150
	Between 2 and 5 years	6,958,898	6,970,168
	Between 6 and 9 years	16,044,582	15,696,417
	10 Years and above	85,909,558	81,303,285
(vii)	Quantitative sensitivity analysis for significant assumptions as below: Increase/(Decrease) on present value of defined benefits obligation at the end of the year		
	One percentage point increase in discount rate	(946,848)	(786,172)
	One percentage point decrease in discount rate	1,057,671	876,180
	One percentage point increase in salary escalation rate	1,027,939	860,152
	One percentage point decrease in salary escalation rate	(937,812)	(785,902)
	One percentage point increase in employee turnover rate	(241,059)	(176,320)
	One percentage point decrease in employee turnover rate	228,292	167,701
(viii)	Actuarial Assumptions:		
. ,	Discount Rate (p.a.)	10.5%	11.28%
	Turnover Rate	Age: 20 25 30 35 Turnover: 10.0% 10.0% 10.0% 7.5%	40 45 50 5.0% 2.5% 1.0%
	Mortality tables	GA 1983 Mortality Table           Selected Age         20         25         30         35           Rate for Male         0.0377%         0.0464%         0.0607%         0.0860%           Rate for Female         0.0189%         0.0253%         0.0342%         0.0476%	
	Salary Escalation Rate (p.a.)	10%	10%
	Retirement age : Management - Non-Management-	55 55	55 55

\* The weighted average duration of the defined benefit plan obligation at the end of the reporting period is 5.6 years (March 19: 5.5 years)

\*\* These Sensitivities have been calculated to show the movement in defined benefit obligation in isolation and assuming there are no other changes in market conditions at the accounting date. There have been no changes from the previous periods in the methods and assumptions used in preparing the sensitivity analyses.

## **Discount Rate:**

The discount rate is based on the prevailing market rates of Sri Lanka government securities for the estimated term of obligations.

#### Salary Escalation Rate:

The estimates of future salary increases are considered taking into account inflation, seniority, promotion and other relevant factors.

The Company's expected contribution during next year is 0.42 Crores (March 31, 2020 0.36 Crores).

#### (B) Contribution to Provident Other Funds:

During the year company has contributed to Employee Provident Fund and Employee Trust Fund. Amount recognized as an expense and included in **Note 20** under the head "Contribution to Provident and Other Funds" of Statement of Profit and Loss ` 0.83 Crores (Previous Year ` 0.80 Crores).

#### Note 1.2 - Segment Reporting:

The Company is exclusively engaged in the business of cement. Accordingly, as per Ind AS 108 'Operating Segments', no disclosures related to segments are presented in these standalone financial statements.

#### Note 1.3 - Related party disclosures (Ind AS 24)

#### (A) List of Related Parties:

Name of the Related Party	Country of	% Shareholding and Voting Power	
	Incorporation		As at March 31, 2019
(I) Holding Company: UltraTech Cement Limited	India	80%	80%

#### (a) The following transactions were carried out with the related parties in the ordinary course of business:

	-	` in INR
Nature of Transaction/Relationship	Year Ended March 31, 2020	Year Ended March 31, 2019
Purchase of Goods:		
Holding Company:		
UltraTech Cement Limited	3,021,828,203	3,175,615,992
UTCL – Subsidiary:		
Star Cement Co. LLC	129,617,085	-
Total	3,151,445,288	3,175,615,992
Receiving of Services:		
Holding Company:		
UltraTech Cement Limited	638,373,584	653,316,925
Total	638,373,584	653,316,925

#### (b) Outstanding balances:

Nature of Transaction/Relationship	As at March 31, 2020	As at March 31, 2019
Trade Payables:		
Holding Company:		
UltraTech Cement Limited	893,852,440	656,620,171
Total	893,852,440	656,620,171

#### (c) Compensation of KMP of the Company:

		` in INR
Nature of transaction/relationship	Year Ended March 31, 2020	Year Ended March 31, 2019
Short-term employee benefits	7,317,260	8,514,045
Post-employment pension and medical benefits	177,747	53,265
Terminal benefits	-	-
Total compensation paid to KMP	7,495,007	8,567,310

The remuneration of directors and key executives is determined by the remuneration committee having regard to the performance of the individuals and market trends.

#### Terms and Conditions of transactions with Related Parties:

The sales to and purchases from related parties are made on terms equivalent to those that prevail in arm's length transactions. Outstanding balances at the year-end are unsecured and interest free and settlement occurs in cash. There have been no guarantees provided or received for any related party receivables or payables.

For the year ended March 31, 2020, the Company has not recorded any impairment of receivables relating to amounts owed by related parties. This assessment is undertaken each financial year through examining the financial position of the related party and the market in which the related party operates.

#### Note 1.4 – Income Taxes (Ind AS 12):

#### of Effoctive Tax Bat Reconciliatio

tion of Effective Tax Rate		
Particulars	Year ended	Year ended
	March 31, 2020	March 31, 2019
Accounting (loss)/profit before income tax	(261,824,747)	(215,650,483)
Applicable tax rate	28%	28%
Computed tax expenses	-	-
Effect of Non-Deductible expenses	-	-
Effect of Allowances for tax purpose	-	-
Effect of Previous year adjustments	-	-
Others (this is from deferred tax recognition on Assets and Liabilities)	(42,879,401)	(59,191,776)
Income tax expense (reversal)/charged to the statement of profit	(42,879,401)	(59,191,776)
and loss	_	

The accounting loss before income tax resulted in no taxable income for the Company. Accordingly, there is no current tax provision (1) during the year.

The Company not yet announced a proposed dividend and accordingly, the dividend distribution tax on account of the same is not **(ī**) applicable. Dividend tax will be recognized once the dividend is paid. (March 31, 2019 ` 0.00 Crores).

#### Note 1.5 - Earnings per Share (EPS):

		` in INR
Particulars	Year Ended March 31, 2020	Year Ended March 31, 2019
(A) Basic EPS:		
(i) Net (Loss)/Profit attributable to Equity Shareholders	(219,503,102)	(156,458,708)
(ii) Weighted average number of Equity Shares outstanding (Nos.)	50,000,000	50,000,000
Basic (Loss)/EPS (`) (i)/(ii)	(4.38)	(3.13)

#### Note 1.6 – Auditors' remuneration (excluding service tax) and expenses:

		` in INR
Particulars	Year Ended March 31, 2020	Year Ended March 31, 2019
(a) Statutory Auditors:		
Audit fees	345,850	331,950
Fees for other services	162,055	155,602

#### Note 1.7

The following expenses are included in the different heads of expenses in the Statement of Profit and Loss:

		-			ì	n INR
Year Ended March 31, 2020			Year E	inded March 31, 20	019	
Particulars	Raw	Power	Total	Raw Materials	Power	Total
Faiticulais	Materials	and Fuel		Consumed	and Fuel	
	Consumed	Consumed			Consumed	
Stores and Spares Consumed	218,822,048	13,806,717	232,628,765	228,360,197	16,051,478	244,411,675

#### Note 1.8

#### ACCOUNTING CLASSIFICATIONS AND FAIR VALUE MEASUREMENTS: IND AS 113

The fair values of the financial assets and liabilities are included at the amount at which the instrument could be exchanged in a current transaction between willing parties, other than in a forced or liquidation sale.

The Company uses the following hierarchy for determining and disclosing the fair value of financial instruments by valuation technique:

Level 1: quoted (unadjusted) prices in active markets for identical assets or liabilities

Level 2: other techniques for which all inputs which have a significant effect on the recorded fair value are observable, either directly or indirectly

Level 3: techniques which use inputs that have a significant effect on the recorded fair value that are not based on observable market data

				` in INR
	As at March 31, 2020		As at March 31, 2019	
Particulars	Carrying amount	Fair Value	Carrying amount	Fair Value
Financial Assets at Amortised cost				
Trade receivables	879,904,700	879,904,700	792,794,278	792,794,278
Cash and bank balances	2,730,210	2,730,210	63,888,479	63,888,479
Investments	-	-	16,363,636	16,363,636
Total	882,634,910	882,634,910	873,046,393	873,046,393
Financial liabilities at amortised cost				
Trade payables	1,039,691,016	1,039,691,016	785,205,637	785,205,637
Total	1,039,691,016	1,039,691,016	785,205,637	785,205,637

#### Note No. 1.9

#### Financial Risk Management Objectives (Ind AS 107):

The Company's principal financial liabilities, comprises of, trade and other payables. The main purpose of these financial liabilities is to finance the Company's operations. The Company's principal financial assets, include trade and other receivables, investments and cash and cash equivalents that derive directly from its operations.

The Company's activities exposes it to market risk, liquidity risk and credit risk. Company's overall risk management focuses on the unpredictability of financial markets and seeks to minimise potential adverse effects on the financial performance of the company.

Risk	Exposure Arising From	Measurement	Management
I) Market Risk			
A) Foreign Currency Risk	Committed commercial transaction Financial asset and Liabilities not denominated in INR	Cash Flow Forecasting Sensitivity Analysis	(a) Forward foreign exchange contracts
II) Credit Risk	Trade receivables, Investments	Aging analysis, Credit Rating	<ul> <li>(a) Credit limit &amp; credit worthiness monitoring,</li> <li>(b) Criteria based approval process</li> </ul>

#### Market Risk:

Market risk is the risk of loss of future earnings, fair values or future cash flows that may result from a change in the pri ce of a financial instrument. The value of a financial instrument may change as a result of changes in the interest rates, foreign currency exchange rates, equity prices and other market changes that affect market risk sensitive instruments. Market risk is attributable to all market ri sk sensitive financial instruments including investments and deposits, foreign currency receivables, payables and loans and borrowings.

# UltraTech Cement Lanka (Private) Limited

# Notes to Financial Statements (Contd.)

#### Foreign Currency Risk:

Foreign currency risk is the risk of impact related to fair value or future cash flows of an exposure in foreign currency, which fluctuate because of changes in foreign exchange rates. The company's exposure to the risk of changes in foreign exchange rates relates primarily to the foreign currency borrowings, import of cement, import of fuels & spare parts.

USD	Euro	JPY
12,514,744	-	-

Foreign currency exposure as at March 31, 2019	USD	Euro	JPY
Trade payables	10,420,622	-	-

#### Foreign currency sensitivity on unhedged exposure:

1% increase in foreign exchange rates will have the following impact on profit before tax.

` in I		
Particulars	As at March 31, 2020	As at March 31, 2019
USD	9,611,323	7,220,297

Note: If the rate is decreased by 100 bps profit will increase by an equal amount.

#### **Credit Risk Management:**

Credit risk is the risk that counterparty will not meet its obligations under a financial instrument or customer contract, le ading to a financial loss. The company is exposed to credit risk from its operating activities (primarily trade receivables) and from its financing activities, including deposits with banks, mutual fund investments with financial institutions, foreign exchange transactions and financial guarantees.

#### Trade receivables

Trade receivables are consisting of a large number of customers. The Company has credit evaluation policy for each customer and based on the evaluation credit limit of each customer is defined. Wherever the Company assess high risk, exposure is backed by either bank guarantee / letter of credit or even backed by security deposits also.

Total Trade receivable as on March 31, 2020 is 87.99 Crores (March 31, 2019 79.28 Crores)

The Company does not have higher concentration of credit risks to a single customer. A single largest customer has total exposure in sales 4.7% (March 31, 2019: 2.3%) and in receivables 9.8% (March 31, 2019: 8.6%).

As per simplified approach, the Company makes provision of expected credit losses on trade receivables using a provision matrix to mitigate the risk of default payments and makes appropriate provision at each reporting date wherever outstanding is for longer period and involves higher risk.

#### Movement of provision for doubtful debts:

Particulars	March 31, 2020	March 31, 2019
Opening provision	3,732,820	1,641,264
Add: Provided during the year	3,266,154	2,182,378
Effect of foreign currency conversion	83,989	(90,822)
Less: Utilised during the year	-	-
Closing Provision	7,082,963	3,732,820

#### Investments and Cash and Cash Equivalent and Bank Deposit

The credit risk on liquid investments with financial institutes and deposits with banks is limited as these parties are high credit rating and there is no equity exposure.

Total Non-current and current investments as on March 31, 2020 is 0.0 Crores (March 31, 2019 ` 1.6 Crores)

#### Liquidity risk:

Liquidity risk is defined as the risk that the Company will not be able to settle or meet its obligations on time or at reasonable price. Prudent liquidity risk management implies maintaining sufficient cash and marketable securities and the availability of funding through an adequate amount of credit facilities to meet obligations when due. The Company's treasury team is responsible for liquidity, funding as well as settlement management. In addition, processes and policies related to such risks are overseen by senior management. Management monitors the Company's I iquidity position through rolling forecasts on the basis of expected cash flows

The table below provides details regarding the remaining contractual maturities of financial liabilities at the reporting date based on contractual undiscounted payments.

. . ....

. . ....

			in INR
As at March 31, 2020	Less than	1 to 5	Total
	1 year	years	
Trade payables	1,039,691,016	-	1,039,691,016

			in INR
As at March 31, 2019	Less than	1 to 5	Total
	1 year	years	
Trade and other payables	785,205,637	-	785,205,637

#### Commodity price risk:

At present, in the Lanka market, there is a price cap of SLR 950/-bag for MRP of cement. This makes it difficult to pass on any escalation in cost/ taxes that we incur either in Lanka or India operations.

#### Note 1.10

#### Capital Management: (Ind AS 1)

The Capital management objective of the Company is to (a) maximise shareholder value and provide benefits to other stakeholders and (b) maintain an optimal capital structure to reduce the cost of capital.

For the purposes of the Company's capital management, capital includes issued equity share capital, share premium and all other equity.

The Company monitors capital using debt-equity ratio, which is total debt less liquid investments and bank deposits divided by total equity.

#### Note 1.11

Previous year figures have been regrouped / reclassified wherever necessary to correspond with the current year classification / disclosure.

#### Note 1.12

#### Capital expenditure commitments:

There are no capital expenditure commitment after the reporting date that require adjustments to or disclosures in the Financial Statements.

#### Note 1.13

#### Contingent liabilities:

#### Court of appeal case no CA/Writ/28/19

This case has been filed by the Company against the Director General of Customs and the inquiring officer appointed in terms of the Customs Ordinance for the customs case No PCAD/HQO/091/2016 initiated at the Sri Lanka customs, on the alleged basis that the Company has not declared the unloading charges (stevedoring charges) paid to the Sri Lanka Ports Authority in relation to imported cement.

This matter was scheduled for argument on 18th March 2020. However, Courts did not function on the said date on account of the outbreak of COVID 19. The next date of the case is yet to be notified by the court registry.

There were no other material contingent liabilities as at the reporting date which require adjustments or disclosure in the a ccounts, except for the matters stated above.

#### Note 1.14

#### Comparative information:

The previous year's figures have been reclassify where necessary to conform to current year's presentation

#### Note 1.15

#### Revenue (Ind AS 115)

The Company is primarily in the Business of import and sale of cement and cement. The product shelf life being short all sales are made at a point in time and revenue recognised upon satisfaction of the performance obligations. The Company has a credit eva luation policy based on which the credit limit for the trade receivables are made The Company does not give significant credit period resulting in no significant financing component.

#### (B) Reconciliation of revenue recognised from Contract liability:

		INR
Particulars	Year Ended March 31, 2020	Year Ended March 31, 2019
Opening Contract liability	67,386,964	53,033,468
Less: Payment during the year	(223,623,020)	(160,891,735)
Add: Recognized against revenue during the year	261,532,827	179,040,711
Add/(less): Impact on exchange rate conversion	1,263,561	(3,795,480)
Closing Contract liability	106,560,332	67,386,964

## (C) Reconciliation of revenue as per contract price and as recognised in statement of profit and loss:

		` INR
Particulars	Year Ended March 31, 2020	Year Ended March 31, 2019
Revenue as per Contract price	6,740,980,186	6,740,661,131
Less: Discounts and incentives	(261,532,827)	(179,040,711)
Revenue as per statement of profit and loss	6,479,447,359	6,561,620,420

#### Note 1.16

#### Impact from COVID-19

In light of the COVID-19 outbreak being declared a pandemic by the World Health Organization, the Company has been taking various precautionary measures to protect employees and workmen, their families, and the eco system in which they interact, while at the same time ensuring business continuity. The company expects to recover the carrying amount of all its assets including inventory, receivables and loans in the ordinary course of business based on information available on current economic conditions. The company will continue to monitor any material cha nges on future economic conditions.

As a step in this direction and taking into account the directives of Sri Lankan Governments, the Company had suspended operations on. 20/03/2020 and restarted our operation in limited manner on 12/04/2020 with skelton staff. The Company is regularly monitori ng the situation and operations are being increased upto full capacity level in a phased manner

Signatures to Note '1' to '1.16'

For and on behalf of the Board

` TNID

In terms of our reports attached.

Director Colombo, May 04, 2020

Net Block	(0) Depreciation					Gross Block						
As at	Up to	Deductions/	For the	Other	As at	As at	Deductions/	Additions	Other	As at	Particulars	
March 3 1 , 2 0 2	March 3 1 , 2 0 2 0	Adjustments	period	Adjustments	April 01, 2019	March 3 1 , 2 0 2 0	Adjustments		Adjustments	April 01, 2019		
											(A) Tangible Assets	
-	-	(1,708,509)			1,708,509	-	(6,578,947)			6,578,947	Land	
21,603,65	13,579,894	-	2,874,718	350,561	10,354,615	35,183,546	-		606,731	34,576,815	Buildings	
153,078,52	116,142,885	-	19,544,601	3,090,927	93,507,357	269,221,410	-	291,800	4,906,087	264,023,523	Plant and Machinery	
883,33	4,284,530	-	465,341	75,261	3,743,929	5,167,867	-	615,889	85,735	4,466,242	Office Equipment	
230,52	1,371,058	-	183,794	22,462	1,164,802	1,601,581	-	11,067	25,196	1,565,318	Furniture and Fixtures	
928,10	1,946,480	-	470,749	24,458	1,451,273	2,874,589	-	62,004	35,463	2,777,122	Lab Equipments	
5,049,88	14,014,790	(2,050,945)	3,392,513	163,885	12,509,337	19,064,678	(3,289,417)	-	223,765	22,130,330	Motor Vehicles	
391,18	1,602,061	(863,748)	377,344	14,713	2,073,753	1,993,243	(979,897)	128,458	19,351	2,825,330	Motor Cycles	
4,027,61	8,048,095	-	1,841,343	338,004	5,868,749	12,075,714	-		385,762	11,689,952	Electric Installation	
	112,412	-	26,418	5,535	80,458	112,412	-		5,535	106,877	HT Power Line	
624,77	2,996,267	-	646,784	52,552	2,296,931	3,621,047	-	162,279	59,960	3,398,808	Computers	
186,817,61	164,098,472	(4,623,202)	29,823,603	4,138,357	134,759,714	350,916,085	(10,848,260)	1,271,498	6,353,585	354,139,262	Sub Total	

Particulars			Gross Block					Depreciation			Net Block		
	As at	Other	Additions	Deductions/	As at	As at	Other	For the	Deductions/	Up to	As at		
	April 01, 2018	Adjustments		Adjustments	March 3 1 , 2 0 1 9	April 01, 2018	Adjustments	period	Adjustments	March 31, 2019	March 31,2019		
(A) Tangible Assets													
Leasehold land	7,480,686	(901,739)	-	-	6,578,947	1,706,262	(611,307)	613,554	-	1,708,509	4,870,438		
Buildings	37,538,541	(2,961,726)	-	-	34,576,815	8,854,356	(1,517,598)	3,017,857	-	10,354,615	24,222,200		
Plant and Machinery	260,758,345	(23,706,394)	27,425,141	(453,568)	264,023,523	74,965,040	(13,674,109)	32,249,586	(33,160)	93,507,357	170,516,166		
Office Equipment	4,849,522	(392,051)	231,409	(222,637)	4,466,242	3,566,443	(345,437)	666,215	(143,293)	3,743,929	722,313		
Furniture and Fixtures	1,686,922	(124,773)	3,239	(71)	1,565,318	872,410	(98,071)	390,501	(39)	1,164,802	400,515		
Lab Equipments	2,792,824	(183,170)	178,423	(10,955)	2,777,122	1,073,030	(102,881)	488,975	(7,851)	1,451,273	1,325,849		
Motor Vehicles	23,580,516	(1,290,435)	2,904,564	(3,064,315)	22,130,330	10,122,554	(699,697)	3,954,703	(868,223)	12,509,337	9,620,992		
Motor Cycles	2,982,793	(150,719)	134,855	(141,598)	2,825,330	1,726,114	(102,868)	502,425	(51,919)	2,073,753	751,577		
Electrical Installation	13,896,089	(1,890,952)	-	(315,185)	11,689,952	5,625,780	(1,532,466)	1,933,028	(157,592)	5,868,749	5,821,203		
HT Power Line	133,897	(27,020)	-	-	106,877	77,965	(25,240)	27,733	-	80,458	26,418		
Computers	3,528,101	(313,152)	183,891	(33)	3,398,808	1,784,883	(243,820)	755,868	-	2,296,931	1,101,877		
Sub Total	359,228,236	(31,942,132)	31,061,522	(4,208,363)	354,139,262	110,374,840	(18,953,496)	44,600,446	(1,262,077)	134,759,714	219,379,548		
Add: Capital Work-in-Progress	13,732,940	(1,381,798)	13,111,146	(25,462,288)	-	-	-	-	-	-	-		
Total Tangible Assets	372,961,176	(33,323,930)	44,172,668	(29,670,651)	354,139,262	110,374,840	(18,953,496)	44,600,446	(1,262,077)	134,759,714	219,379,548		

	March 31, 2020	March 31,2019
Notes:		
A) Depreciation for the period	201,697,978	44,600,446
Depreciation as per Profit and Loss Account	201,697,978	44,600,446
B) 3.Capital Work-in-progress includes:	March 31, 2020	March 31,2019
Equipment cost	-	11,729,348
Total Pre-operative expenses		11,729,348
Add: Brought forward from Previous period	-	13,732,940
Less: Capitalised / Charged during the period	-	(25,462,288)
Balance included in Capital Work-in-Progress	-	-

#### NOTE3 - ROU ASSETS

#### (I) As a lessee (Ind AS 116)

(a) The Company has implemented Indian Accounting Standard for Leases ("Ind AS 116") with effect from April 1, 2019 using the modified retrospective approach, under which the cumulative effect of Initial application is recognized in retained earnings as on April 1, 2019. The effect of Initial recognition as per Ind AS 116 is as follows:

	₹ in Crores
Particulars	As on April 01, 2019
Lease liability	88.42
Right of Use (ROU) asset	86.16
Deferred tax assets	0.63
Net Impact on Retained Earnings	(1.62)

(b) The difference between the future minimum lease rental commitments towards non-canceliable operating leases and finance leases reported as at March 31, 2019 compared to the lease liability as accounted as at April 1, 2019 is primarily due to contracts reassessed as lease contracts under Ind AS 116 education due to discounting of the lease liabilities as per the requirement of Ind AS 116 and exclusion of the commitments for the leases to which the Company leas chosen ta psych per proticel specifies as per the structure.

(c) Following are the carrying value of Right of Use Assets for the year ended March 31, 2020:

6578947

Particulars	Gross Block					Depreciation an	d Amortisation				Net Block
	As at April 01, 2019	Reclassified on account of Ind AS 116	Other Adjustment	Additions	As at March 31, 2020	As at April 01, 2019	Reclassified on account of Ind AS 116	Other Adjustment	For the year	As at March 31, 2020	As at March 31, 2020
Leasehold Land	-	6,578,947	184,728	-	6,763,674	-	1,708,509	133,296	584,452	2,426,257	4,337,417
Leasehold Building	-	-	-	-	-	-			-	-	-
Plant and Machinery	-	-	-	-	-	-			-	-	-
Ships	1,087,903,855	-	26,109,693	-	1,114,013,547	226,300,196		7,486,684	171,289,922	405,076,802	708,936,745
Total	1,087,903,855	6,578,947	26,294,420	-	1,120,777,222	226,300,196	1,708,509	7,619,980	171,874,375	407,503,060	713,274,162

(d) Impact of adoption of Ind AS 116 for the year ended March 31, 2020 is as follows:

	₹ in Crores
Impact on Statement of Profit and Loss for FY20	Year Ended March 31,2020
Lease Expenses	(19.94)
Increase in Finance cost by	10.19
Increase in Depreciation by	17.19
Net Impact on Statement of Profit and Loss	7.43

#### NOTE3 - ROU ASSETS

(e) Lease Expenses recognized in Statement of Profit and Loss, not included in the measurement of lease liabilities:

	₹ in Crores
Particulars	Year Ended March 31,2020
Variable lease payments	-
Expenses relating to short-term leases	34.98
Expenses relating to leases of low-value assets, excluding short-term leases of low value assets	-
(f) Maturity analysis of lease liabilities- contractual undiscounted cashflows:	
	₹ in Crores
Particulars	Year Ended March 31,2020
Less than one year	14.33
One to five years	60.48
More than five years	16.63
Total undiscounted lease liabilities at March 31, 2020	91.44
Discounted Lease liabilities included in the statement of financial position at March 31, 2020	
Current lease liability	11.69
Non-Current lease liability	68.98

(g) The Weighted average incremental borrowing rate of 3.5% has been applied for measuring the lease liability at the date of initial application.

(h) Amounts recognised in Statement of Cash Flows:

Particulars	Year Ended March 31,2019
Total cash outflow for leases	54.93

(i) Income from sub leasing of Right to use assets is ₹ 0.0 Crs

NOTE 4		As at March 31, 2020	Asat March 31, 2019
INVENTORIES: {Valued at lower of Cost or net realisable value (except Scrap)}		2020	2015
Finished Goods			
At Factory	72,320,353		37,050,793
In Transit	157,981,743		2,037,784
		230,302,096	39,088,577
Stores & Spares			
At Factory	18,127,644		13,149,345
		18,127,644	13,149,345
Packing Materials			
At Factory	3,814,030		3,180,513
		3,814,030	3,180,513
		252,243,770	55,418,435
NOTE 5			
INVESTMENTS-OTHERS			16 262 626
Investment in Government Securities		<u> </u>	16,363,636 16,363,636
			10,505,050
NOTE 6			
TRADE RECEIVABLES:			
Considered good, Secured	334,508,260		320,733,516
Considered good, Unsecured	545,396,440		472,060,762
Significant increase in Credit Risk	7,082,963		3,732,820
		886,987,663	796,527,098
Less: Allowances for credit losses		(7,082,963)	(3,732,820)
NOTE 7		879,904,700	792,794,278
CASH AND CASH EQUIVALENTS:			
Balance with banks	2,298,621		61,609,085
Cash on hand	431,589		2,279,394
		2,730,210	63,888,479
		2,730,210	63,888,479
NOTE 8 OTHER CURRENT ASSETS			
OTHER CORRENT ASSETS		As at March 31,	As atMarch
	_	2020	31,2019
Advances to suppliers		4 510 200	22 411 204
Balances with Government and other Authorities		4,519,299 442,912,392	23,411,204 383,712,598
Prepaid Expenses		442,912,392 4,689,740	383,712,598 4,288,661
Advances to Employees		20,240	33,202
Others		1,313,832	2,476,581
		453,455,504	413,922,246
			- <u></u>

#### NOTE 9 DEFERRED TAX LIABILITIES (Net)

Particulars	March 31, 2020	March 31, 2019
Deferred Tax Assets:		
Retirement benefit obligation	5,641,912	4,768,527
Carried forward tax losses	68,276,072	50,454,653
ROU Assets	27,362,641	-
Impairment provision on trade receivables	1,983,230	1,045,190
	103,263,854	56,268,370
Deferred Tax Liabilities:		
Payment allowed under tax not expensed in books	(43,473,669)	(46,677,636)
	(43,473,669)	(46,677,636)
Net Deferred Tax Assets/(Liability)	59,790,185	9,590,734
NOTE 10 SHARE CAPITAL Authorised	As at <u>March 31,2020</u>	As at March 31, 2019
100,000,000 Equity shares of ` 10 each (Previous year 100,000,000)	1,000,000,000	1,000,000,000
Issued, Subscribed and Paid-up 50,000,000 Equity shares of ` 10 each fully paid-up. (Previous Year 50,000,000)	200,000,000	197,628,458

NOTE 11 PROVISIONS

Non-Current         Current           As at March 31,         31,2019           For Employee Benefits         17,146,308         15,218,043         3,003,376         1,812,411           NOTE 12         As at March 31, 2020         3,003,376         1,812,411           OTHER FINANCIAL LIABILITY         As at March 31, 2020         Non-Current         Current           Lease Liability         689,773,412         116,887,049         -           borrowings-Overdraft         -         113,404,191         -           TRADE PAVABLES         -         1145,838,575         128,585,466           Due to Suppliers         145,838,575         128,585,466         -           OTHER CURENT LIABILITIES         -         -         -         -           Provident Fund         1,099,734         1,327,154         -         -           OTHER CURENT LIABILITIES         - </th <th>PROVISIONS</th> <th></th> <th></th> <th></th> <th></th>	PROVISIONS				
Content         Current         Current <t< th=""><th></th><th>Non-Curi</th><th>rent</th><th>Cur</th><th>rent</th></t<>		Non-Curi	rent	Cur	rent
For Employee Benefits         17,146,308         15,218,043         3,003,376         1,812,411           NOTE 12         As at March 31, 2020         3,003,376         1,812,411           OTHER FINANCIAL LIABILITY Lease Liability borrowings-Overdraft         As at March 31, 2020         Non-Current Current         Current           NOTE 13         689,773,412         116,887,049         -         113,404,191           Due to Suppliers Due to Related Parties         145,838,575         128,585,466         566,620,171           NOTE 14 OTHER CURRENT LIABILITIES Provident Fund         1,099,734         1,327,154         785,205,637           NOTE 14 OTHER Song Song Song Song Song Song Song Song		As at March 31,	As at March	As at	As at March
Interview         Ist 21         Ist 21 <thist 21<="" th=""> <thist 21<="" th=""> <thist 21<<="" th=""><th></th><th>2020</th><th>31, 2019</th><th>March 31,</th><th>31,2019</th></thist></thist></thist>		2020	31, 2019	March 31,	31,2019
Interview         Ist 21         Ist 21 <thist 21<="" th=""> <thist 21<="" th=""> <thist 21<<="" td=""><td>For Employee Benefits</td><td>17,146,308</td><td>15,218,043</td><td>3,003,376</td><td>1,812,411</td></thist></thist></thist>	For Employee Benefits	17,146,308	15,218,043	3,003,376	1,812,411
NOTE 12         As at March 31, 2020           OTHER FINANCIAL LIABILITY Lease Liability borrowings-Overdraft         Non-Current 689,773,412         116,887,049           NOTE 13         -         113,404,191           TRADE PAYABLES         -         113,404,191           Due to Suppliers         145,838,575         128,585,466           Due to Suppliers         893,852,440         656,620,171           TRADE PAYABLES         -         1,039,691,016         785,205,637           NOTE 14         -         -         1,039,691,016         785,205,637           OTHER CURRENT LIABILITIES         -         -         1,039,734         1,327,154           Other Taxes Payable         74,830         80,504         -         13,327,154           Uabilities For Other Expenses         30,238,932         41,323,767         29,532           Deposit from Dealers         1,034,345         1,458,647         049,532           Own Your Car Scheme         1,034,345         1,458,647         049,532           Own Your Car Scheme         1,034,345         1,458,647         0018,302         67,386,964           Advance from customers         30,238,932         47,328,738         21,318,694	· · · · · · · ·				
OTHER FINANCIAL LIABILITY         Non-Current         Current           Lease Liability         689,773,412         116,887,049           borrowings-Overdraft         -         113,404,191           689,773,412         230,291,241           NOTE 13         689,773,412         230,291,241           NOTE 13         -         113,404,191           Due to Suppliers         145,838,575         128,585,466           Due to Related Parties         893,852,440         656,620,171           NOTE 14         -         785,205,637           OTHER CURRENT LIABILITIES         785,205,637           Provident Fund         1,039,691,016         785,205,637           Other Taxes Payable         30,238,932         41,327,154           Uabilities For Other Expenses         30,238,932         41,323,767           Deposit from Dealers         17,704,752         13,495,532           Salaries, Wages & Bous Payable         32,770         40,899           Own Your Car Scheme         1,034,345         1,458,647           Obligation from customer contracts         106,560,332         67,386,964           Advance from customers         31,748,875         21,318,005           Other Taxes         1,313,755         21,318,005 </td <td>NOTE 12</td> <td></td> <td>/</td> <td>- , ,</td> <td>1- 1</td>	NOTE 12		/	- , ,	1- 1
Lease Liability         116,887,049           borrowings-Overdraft         -         113,404,191           689,773,412         230,291,241           NOTE 13         689,773,412         230,291,241           NOTE 13         689,773,412         230,291,241           Due to Suppliers         145,838,575         128,585,466           Due to Related Parties         893,852,440         656,620,171           NOTE 14         -         1.039,691,016         785,205,637           NOTE 14         -         74,830         80,504           Other Current Liabilities         74,830         80,504           Uabilities For Other Expenses         30,238,932         41,327,154           Objeation from Dealers         17,704,752         13,495,532           Salaries, Wages & Bonus Payable         32,770         40,899           Own Your Car Scheme         1,034,345         1,458,647           Obligation from customer contracts         31,748,875         21,318,065           Others         31,748,875         21,318,065		As at March	31, 2020		
borrowings-Overdraft         -         113,404,191           MOTE 13 TRADE PAYABLES         689,773,412         230,291,241           Due to Suppliers         145,838,575         128,585,466           Due to Related Parties         893,852,440         656,620,171           MOTE 14         1,039,691,016         785,205,637           NOTE 14         74,830         80,504           Other Current Liabilities         74,830         80,504           Uter Taxes Payable         74,830         80,504           Liabilities For Other Expenses         30,238,932         41,323,767           Deposit from Dealers         17,704,752         13,495,532           Salaries, Wages & Bonus Payable         32,770         40,899           Own Your Car Scheme         1,034,345         1,458,647           Obligation from customer contracts         106,560,332         67,386,964           Advance from customers         31,748,875         21,318,065           Others         6,183,037         7,632,738	OTHER FINANCIAL LIABILITY	Non-Current	Current		
Image: Section of the system of the	Lease Liability	689,773,412	116,887,049		
NOTE 13 TRADE PAYABLES         145,838,575         128,585,466           Due to Suppliers         145,838,575         128,585,466           Due to Related Parties         893,852,440         656,620,171           1.039,691.016         785,205,637           NOTE 14           OTHER CURRENT LIABILITIES           Provident Fund         1,099,734         1,327,154           Other Taxes Payable         30,238,932         41,323,767           Liabilities For Other Expenses         30,238,932         41,323,767           Deposit from Dealers         17,704,752         13,495,532           Salaries, Wages & Bonus Payable         32,770         40,899           Own Your Car Scheme         1,034,345         1,458,647           Obligation from customer contracts         106,560,332         67,386,964           Advance from customers         31,748,875         21,318,065           Others         6,183,037         7,632,738	borrowings-Overdraft	- · · · · -	113,404,191		
NOTE 13 TRADE PAYABLES         145,838,575         128,585,466           Due to Suppliers         145,838,575         128,585,466           Due to Related Parties         893,852,440         656,620,171           1.039,691.016         785,205,637           NOTE 14           OTHER CURRENT LIABILITIES           Provident Fund         1,099,734         1,327,154           Other Taxes Payable         30,238,932         41,323,767           Liabilities For Other Expenses         30,238,932         41,323,767           Deposit from Dealers         17,704,752         13,495,532           Salaries, Wages & Bonus Payable         32,770         40,899           Own Your Car Scheme         1,034,345         1,458,647           Obligation from customer contracts         106,560,332         67,386,964           Advance from customers         31,748,875         21,318,065           Others         6,183,037         7,632,738	-	689,773,412	230,291,241		
Due to Suppliers         145,838,575         128,585,466           Due to Related Parties         893,852,440         656,620,171           1,039,691,016         785,205,637           NOTE 14         785,205,637           OTHER CURRENT LIABILITIES         1,099,734         1,327,154           Provident Fund         74,830         80,504           Liabilities For Other Expenses         30,238,932         41,323,767           Deposit from Dealers         17,704,752         13,495,532           Salaries, Wages & Bonus Payable         32,770         40,899           Own Your Car Scheme         1,034,345         1,458,647           Obligation from customer contracts         106,560,332         67,386,964           Advance from customers         31,748,875         21,318,065           Others         6,183,037         7,632,738	NOTE 13				
Due to Related Parties         893,852,440         656,620,171           1,039,691,016         785,205,637           NOTE 14         785,205,637           OTHER CURRENT LIABILITIES         1,099,734         1,327,154           Provident Fund         74,830         80,504           Liabilities For Other Expenses         30,238,932         41,323,767           Deposit from Dealers         17,704,752         13,495,532           Salaries, Wages & Bonus Payable         32,770         40,899           Own Your Car Scheme         1,034,345         1,458,647           Obligation from customer contracts         106,560,332         67,386,964           Advance from customers         31,748,875         21,318,065           Others         6,183,037         7,632,738	TRADE PAYABLES				
Due to Related Parties         893,852,440         656,620,171           1,039,691,016         785,205,637           NOTE 14         785,205,637           OTHER CURRENT LIABILITIES         1,099,734         1,327,154           Provident Fund         74,830         80,504           Liabilities For Other Expenses         30,238,932         41,323,767           Deposit from Dealers         17,704,752         13,495,532           Salaries, Wages & Bonus Payable         32,770         40,899           Own Your Car Scheme         1,034,345         1,458,647           Obligation from customer contracts         106,560,332         67,386,964           Advance from customers         31,748,875         21,318,065           Others         6,183,037         7,632,738	Due to Suppliers		145,838,575		128,585,466
Initial         Initial         785,205,637           NOTE 14         0THER CURRENT LIABILITIES         1,099,734         1,327,154           Provident Fund         74,830         80,504           Liabilities For Other Expenses         30,238,932         41,323,767           Deposit from Dealers         17,704,752         13,495,532           Salaries, Wages & Bonus Payable         32,770         40,899           Own Your Car Scheme         1,034,345         1,458,647           Obligation from customer contracts         106,560,332         67,386,964           Advance from customers         31,748,875         21,318,065           Others					
NOTE 14         1,099,734         1,327,154           OTHER CURRENT LIABILITIES         1,099,734         1,327,154           Provident Fund         74,830         80,504           Liabilities For Other Expenses         30,238,932         41,323,767           Deposit from Dealers         17,704,752         13,495,532           Salaries, Wages & Bonus Payable         32,770         40,899           Own Your Car Scheme         1,034,345         1,458,647           Obligation from customer contracts         106,560,332         67,386,964           Advance from customers         31,748,875         21,318,065           Others         6,183,037         7,632,738			1 1	_	
OTHER CURRENT LIABILITIES         1,099,734         1,327,154           Provident Fund         74,830         80,504           Other Taxes Payable         30,238,932         41,323,767           Liabilities For Other Expenses         30,238,932         41,323,767           Deposit from Dealers         17,704,752         13,495,532           Salaries, Wages & Bonus Payable         32,770         40,899           Own Your Car Scheme         1,034,345         1,458,647           Obligation from customer contracts         106,560,332         67,386,964           Advance from customers         31,748,875         21,318,065           Others         6,183,037         7,632,738			-/	_	,,
Provident Fund         1,099,734         1,327,154           Other Taxes Payable         74,830         80,504           Liabilities For Other Expenses         30,238,932         41,323,767           Deposit from Dealers         30,238,932         41,323,767           Salaries, Wages & Bonus Payable         32,770         13,495,532           Salaries, Wages & Bonus Payable         32,770         45,647           Obligation from customer contracts         106,560,332         67,386,964           Advance from customers         31,748,875         21,318,065           Others         6,183,037         7,632,738	NOTE 14				
Other Taxes Payable         74,830         80,504           Liabilities For Other Expenses         30,238,932         41,323,767           Deposit from Dealers         17,704,752         13,495,532           Salaries, Wages & Bonus Payable         32,770         40,899           Own Your Car Scheme         1,034,345         1,458,647           Obligation from customer contracts         106,560,332         67,386,964           Advance from customers         31,748,875         21,318,065           Others         6,183,037         7,632,738	OTHER CURRENT LIABILITIES				
Liabilities For Other Expenses       30,238,932       41,323,767         Deposit from Dealers       17,704,752       13,495,532         Salaries, Wages & Bonus Payable       32,770       40,899         Own Your Car Scheme       1,034,345       1,458,647         Obligation from customer contracts       106,560,332       67,386,964         Advance from customers       31,748,875       21,318,065         Others       6,183,037       7,632,738					
Deposit from Dealers         17,704,752         13,495,532           Salaries, Wages & Bonus Payable         32,770         40,899           Own Your Car Scheme         1,034,345         1,458,647           Obligation from customer contracts         106,560,332         67,386,964           Advance from customers         31,748,875         21,318,065           Others         6,183,037         7,632,738					
Salaries, Wages & Bonus Payable     32,770     40,899       Own Your Car Scheme     1,034,345     1,458,647       Obligation from customer contracts     106,560,332     67,386,964       Advance from customers     31,748,875     21,318,065       Others     6,183,037     7,632,738					
Own Your Car Scheme         1,034,345         1,458,647           Obligation from customer contracts         106,560,332         67,386,964           Advance from customers         31,748,875         21,318,065           Others         6,183,037         7,632,738					
Obligation from customer contracts         106,560,332         67,386,964           Advance from customers         31,748,875         21,318,065           Others         6,183,037         7,632,738			,		'
Advance from customers         31,748,875         21,318,065           Others         6,183,037         7,632,738					
Others <u>6,183,037</u> 7,632,738					
<b>194,677,607</b> 154,064,270	Others	_			
			<u>194,677,607</u>		154,064,270

NOTE 15	April 19 - March 20	April 18 - March 19
Sale of Products & Services (Gross) Sale of Products	6,479,447,359 <u>6,479,447,359</u>	6,561,620,420 6,561,620,420
NOTE 16	0,479,447,339	0,301,020,420
OTHER OPERATING REVENUE Scrap Sales	98,564	336,500
Miscellaneous Income / Receipts, Others	9,764,872	24,595,800
NOTE 17	<u>9,863,436</u>	24,932,300
OTHER INCOME		
Interest Income on Government & Other Securities	1,586,073	1,361,156
Bank and Other Accounts	731,128	1,118,409
-	2,317,201 2,317,201	2,479,565 2,479,565
COST OF RAW MATERIALS CONSUMED:		
Purchase and Incidental Expenses	5,850,820,409	6,148,287,727
-	5,850,820,409 5,850,820,409	6,148,287,727 6,148,287,727
-	INR <u>April 19 - March 20</u>	INR April 18 - March 19
NOTE 19 CHANGE IN INVENTORIES OF FINISHED GOODS,WORK-IN-PROGRESS AND STOCK-IN-TRADE		
Closing Stock		
Finished Goods	72,320,353	37,050,793
Add / (Less) : Exchange rate fluctuation on account of average rate transferred to currency translation reserve	(857,554)	1,844,853
	71,462,799	38,895,646
Opening stock		
Finished Goods Add / (Less) : Exchange rate fluctuation on account of average rate	37,050,793	48,678,152
transferred to currency translation reserve	-	(403,968)
Add: Decrease / (Increase) in Stocks	37,050,793 (34,412,006)	48,274,184 9,378,538
NOTE 20 EMPLOYEE BENEFITS EXPENSES		
Salaries, Wages and Bonus	74,927,608	74,301,733
Contribution to Provident and Other Funds Contribution to Gratuity	8,352,980 3,640,110	8,034,313 3,245,199
Staff Welfare Expenses	4,011,969	5,070,035
NOTE 21	90,932,668	90,651,280
Freight & Forwarding Expenses		
On Finished Products	<u> </u>	134,272,891 134,272,891
		151,272,091
NOTE 22 OTHER EXPENSES		
Consumption of Stores, Spare Parts & Components	23,688,358	28,652,246
Consumption of Packing Materials Repairs to Plant and Machinery	195,133,690 1,414,394	199,707,950 293,361
Repairs to Buildings	1,077,059	-
Insurance	1,163,475	1,010,364
Rent (including Lease Rent) Rates and Taxes	2,947,584 792,207	2,749,378 1,263,808
Director Fees	47,431	99,585
Sales Promotion expenses	35,193,678	39,206,420
Exchange Loss	64,777,090	39,872,909
Loss on Sale of Fixed Assets Miscellaneous Expenses	- 99,348,016	270,050 48,314,340
-	425,582,981	361,440,409
NOTE 23		
FINANCE COST		
Finance Charges on bank overdraft Finance Charges on lease liability	745,094 <u>101,871,823</u>	-
· · · · · · · · · · · · · · · · · · ·	102,616,916	
NOTE 24		
DEPRECIATION AND AMORTISATION EXPENSES Depreciation	29,823,603	44,600,446
		<sup>-</sup>
Depreciation on ROU	171,874,375 201,697,978	- 44,600,446

# ULTRATECH CEMENT LANKA PVT LTD FROM APRIL 2019 - MARCH 2020 MONTHWISE RECEIPT AND DESPATCH DETAILS

YEAR 2019/2020						ALL FIGURES	IN MT
			RECEIPTS			CONSUMPTION	
MONTH		INDIA		OTHER SOURCES	G. TOTAL		STOCK
	GCW	RDCW	SAURASHTRA				-
OPENNING STOCK							7,308.77
April	77,013.64	-	-	-	77,013.64	78,641.17	
May	115,555.24	-	-	-	115,555.24	108,458.42	
June	86,640.48	-	-	19,916.09	106,556.57	108,997.92	
July	95,728.42	-	-	16,287.56	112,015.98	117,322.84	-
August	44,431.28	-	24,298.54	38,513.60	107,243.42	98,060.63	
September	72,814.58	-	7,828.32	18,738.98	99,381.88	88,237.29	
October	77,153.84	-	-	-	77,153.84	89,122.92	
November	77,650.34	-	-	-	77,650.34	71,165.32	
December	68,430.16	-	-	-	68,430.16	77,872.13	
January	108,476.62	-	-	-	108,476.62	101,283.72	
February	81,102.26	-	19,670.66	-	100,772.92	101,322.72	
March	57,087.02	-	-	-	57,087.02	61,500.83	
TOTAL	962,083.88	-	51,797.52	93,456.23	1,107,337.63	1,101,985.91	
CLOSING STOCK							12,660.49

#### Goods in transit from GCW as at 31st March 2020

Vessel	B/L date	BL No	Qty (Mt)
M.V.CHANYA NAREE	12.03.2020	KRI/CMB/CN-01	19,850
M.V.MAHANUWARA	17.03.2020	UTC/MW/08/20	5,500
M.V.MAHANUWARA	17.03.2020	UTC/MW/07/20	15,030

A Uscale Arabh.



#### UltraTech Cement Lanka (Pvt) Ltd. Period: 31st March 2020

#### Inter-company Transactions/Balances Details

								Q1 FY19							
о.			UTCL	UTO	CL's Parent	Company & Fe	low Subsidia	ries		UTC	L - Subsidi	ary		UTCL - Joi	nt Venture
	Particular			Gras	sim	Grasim	Sun God	Samruddhi	UltraTech	Star Cement	PT	Harish	Dakshin	Bhaskarpara	Madanpur
		Specify Unit	Amt	Specify Unit	Amt.	Bhiwani Textiles Ltd	Trading & Invt. Ltd.	Swastik Trading & Invt. Ltd.	Cement Lanka (P) Ltd	Co. LLC	UltraTEch Mining Indonesia	Cement Ltd	Cements Ltd	Coal Company Ltd	(North )Coa Company Pv Ltd
	Sales of Goods / Services														
a)	Raw materials														
	Gross Amount		-	-	-	-	-	-	-	-	-	-	-	-	-
	VAT		-	-	-	-	-	-	-	-	-	-	-	-	-
	Excise			-	-	-	-	-	-	-	-	-	-	-	-
	Net Amount		-	-	-	-	-	-	-	-	-	-	-	-	-
b)	Stores & Spares														
5)	Gross Amount		-	_	-	-	_	-	_	_	-	-	_	_	-
	VAT		-	_	-	_	_	_		_	-	-	-	_	-
	Excise			_			_		_	_		_	-		_
									-				-	-	
	Net Amount		-	-	-	-	-	-	-	-	-	-	-	-	-
c)	Finished Goods														
0)	Gross Amount		-	_	-		-		_	_	_	-	-	_	_
	VAT		-	-	-	-	-			-		-	-		-
	Excise		-	-		-	-	-	-	-	-	-	-	-	_
								-	-					-	
	Net Amount		-	-	-	-	-	-	-	-	-	-	-	-	-
d)	Services (pl specify)			-	-	-	-	-	-	-	-	-	-	-	-
	Interest														
	Income		-	-	-	-	-	-	-	-	-	-	-	-	-
	Expenditure		-	-	-	-	-	-	-	-	-	-	-	-	-
	Other Income														
	Rent		-	_	-	-	_		_	_	_	_	_	_	-
	Others (please specify)		-			_	-	-	-	-	_	-	-		
	Others (please specify)		-	_		-	_	_		_			_	-	-
	Purchase of Good														
a)	Raw materials														
	Gross Amount		-	-	-	-	-	-	-	-	-	-	-	-	-
	VAT		-	-	-	-	-	-	-	-	-	-	-	-	-
	Excise		-	-	-	-	-	-	-	-	-	-	-	-	-
	Net Amount		-	-	-	-	-	-	-	-	-	-	-	-	-
b)	Stores & Spares														
	Gross Amount		-	-	-	-	-	-	-	-	-	-	-	-	· ·
	VAT		-	-	-	-	-	-	-	-	-	-	-	-	
	Excise		-	-	-	-	-	-	-	-	-	-	-	-	
	Net Amount		-	-	-	-	-	-	-	-	-	-	-	-	
c)	Finished Goods-India -U.A.E		41,629,324							1,785,632					
						1				1,700,032					
0)	Finished Goods					1									
	Gross Amount			-	-	-	-	-	-	-	-	-	-	-	
	VAT		-	-	-	-	-	-	Cement Leo	-	-	-	-	-	
	Excise		-	-	-	-	-	-	19	- (3	1		1	1	
	Net Amount			-	-	-	-	-	E()	Pup	A. Usura	le Aratch.		//	
						1			B S	$\sim$				Char.	
d)	Services		9,157,417	-	-	-		- 1	N/		-	1 -	1 -	- 1	1

#### Inter-company Transactions/Balances Details

UltraTech Cement Lanka (Pvt) Ltd. Period: 31st March 2020

					US \$			Q1 FY19						Figures in US \$	
Sr.No.												UTCL - Joi	nt Venture		
	Particular	Specify Unit	Amt	Gra Specify Unit		Grasim Bhiwani Textiles Ltd	Sun God Trading & Invt. Ltd.	Samruddhi Swastik Trading & Invt. Ltd.	UltraTech Cement Lanka (P) Ltd	Star Cement Co. LLC	PT UltraTEch Mining Indonesia	Harish Cement Ltd	Dakshin Cements Ltd	Bhaskarpara Coal Company Ltd	Madanpur (North )Coal Company Pvt Ltd
	Power & Fuel (pl specify purchase / Sale)		-	-	-	-	-	-	-	-	-	-	-	-	-
6	Repairs & Maintenance (pl specify purchase / Sale)		-	-	-	-	-	-	-	-	-	-	-	-	-
7	Rent Paid		-	-	-	-	-	-	-	-	-	-	-	-	-
8	Investment in Subsidiaries		-	-	-	-	-	-	-	-	-	-	-	-	-
	Share application moneypending allotment			-	-	-	-	-	-	-	-	-	-	-	-
10	Loan Received		-	-	-	-	-	-	-	-	-	-	-	-	-
11	Loan payment		-	-	-	-	-	-	-	-	-	-	-	-	-
12	Dividend Received		-	-	-	-	-	-	-	-	-	-	-	-	-
13	Dividend Payment		-	-	-	-	-	-	-	-	-	-	-	-	-
14	Others (Please specify)		-	-	-	-	-	-	-	-	-	-	-	-	-

Please give the above details for Revenue items I.e. those which are charged in P&L account

Purchase of Fixed Assets	-	-	-	-	-	-	-	-	-	-	-	-	-
Sale of Fixed Assets	-	-	-	-	-	-	-	-	-	-	-	-	-

#### Balances as on 31st March 2020

Sr.No.	Particular		UTCL	Gra	sim	Grasim Bhiwani	Sun God Trading &	Samruddhi Swastik	UltraTech Cement	UltraTech Cement	PT UltraTEch			Bhaskarpara Coal Company	Madanpur (North )Coal
		Specify Unit	Amt	Specify Unit	Amt.	Textiles Ltd	Invt. Ltd.	Trading &		Middle East			Ltd	Ltd	Company Pvt
1	Other Receivables-India		-	-	-	-	-	-	-	-	-	-	-	-	-
2	Trade Payables-India		11,638,704	-	-	-	-	-	-	-	-	-	-	-	-
3	Trade Payables-U.A.E		-												1
4	Loans & Advances (Assets)		-	-	-	-	-	-	-	-	-	-	-	-	- 1
5	Advances (Liabilities)		-	-	-	-	-	-	-	-	-	-	-	-	-
	Total Net Payable/(Receivable)		11,638,704	-	-	-	-	-	-	-	-	-	-	-	-

officiat Lo.

A Uscratte Aratch. Anon

# ULTRATECH CEMENT MIDDLE EAST INVESTMENTS LIMITED

CONSOLIDATED FINANCIAL STATEMENTS

Year Ended 31 March 2020

P.O. Box 4421, Dubai, U.A.E. Tel. : (9714) 2227580 Fax : (9714) 2233715 email: masherdb@emirates.net.ae www.mahendraasherco.com www.jhi.com & www.taskinternational.org



ماهندرا اشتر وشتركناه محاسبون قانونيون

ص جب: ۲۱۱۱، دیسمی - ۲۰۱عم. تسلیمتون: ۲۲۲۲۷۵۸ - ۹۷۱۱ فساکسمی : ۲۲۲۲۷۱۵ - ۹۷۱۲ ایمیل : masherdb@emirates.net.ue www.mahendraasherco.com www.ihi.com & www.taskinternational.org

# To the Board of Directors of UltraTech Cement Middle East Investments Limited

# Report on the Audit of the Consolidated Financial Statements

# Opinion

We have audited the consolidated financial statements of UltraTech Cement Middle East Investments Limited ("the Holding Company") and its subsidiaries (hereinafter the Holding Company and its subsidiaries are collectively referred to as "the Group") which comprise the consolidated statement of financial position as at March 31, 2020, and the consolidated statement of comprehensive income, consolidated statement of changes in equity and consolidated statement of cash flows for the year then ended, and notes to the consolidated financial statements, including a summary of significant accounting policies.

In our opinion, the accompanying consolidated financial statements present fairly, in all material respects, the consolidated financial position of the Group as at March 31, 2020, and its consolidated financial performance and its consolidated cash flows for the year then ended in accordance with "Ind AS-110, Consolidated Financial Statements", and the accounting policies and principles followed by UltraTech Cement Limited ("Indian Holding Company"), as detailed in Notes 1 and 53.

As stated in schedule 1 (Note A (ii)), these financial statements are translated into Indian Rupees from the financial statements prepared in Dirham (AED) which is the functional currency of the Group

# **Basis for Opinion**

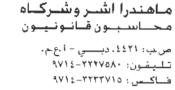
We conducted our audit in accordance with International Standards on Auditing (ISAs). Our responsibilities under those standards are further described in the Auditor's Responsibilities for the Audit of the Consolidated Financial Statements section of our report. We are independent of the Group in accordance with the International Ethics Standards Board for Accountants' Code of Ethics for Professional Accountants (IESBA Code), and we have fulfilled our other ethical responsibilities in accordance with the IESBA Code. We believe that the audit evidence we have obtained is sufficient and appropriate to provide a basis for our opinion.

# Other Matters

We did not audit the financial statements of 5 subsidiaries whose financial statements/information reflect total assets of INR 2,127.63 crores as at 31 March 2020 and total revenues of INR 1,123.27 crores for the year ended on that date as considered in these consolidated financial statements. The consolidated financial statements also include Group's share of net profit of INR 74.77 crores for the year ended 31 March 2020 as considered in these financial statements whose financial statements and the related financial information have not been audited by us. These financial statements and the related financial information have been audited by other auditors whose reports have been furnished to us and our opinion, in so far as it relates to the amounts included in respect of these subsidiaries, is based solely on the report of the other auditors.

P.O. Box 4421, Dubai, U.A.E. Tel. : (9714) 2227580 Fax : (9714) 2233715 email: masherdb@emirates.net.ac www.mahendraasherco.com www.jhi.com & www.taskinternational.org





المیل . masherdb@emirates.net.ae www.mahendraasherco.com www.jhi.com & www.taskinternational.org

With regard to the discontinued operations of 2 subsidiaries in Bangladesh from 5 December 2019 during the current year, the exceptional items – Profit on sale of investments of INR 8.96 crores and Loss before tax from discontinued operations of INR 5.34 crores - are based on unaudited accounts provided by the management and our opinion on the consolidated financial statements, in so far as it relates to the amounts and disclosures included in respect of these discontinued operations is based solely on such unaudited financial statements. In our opinion and according to the information and explanations given to us by the management, these financial statements are not material to the group.

# Responsibilities of Management and Those Charged with Governance for the Consolidated Financial Statements

Management is responsible for the preparation and fair presentation of the consolidated financial statements in accordance with "Ind AS-110, Consolidated Financial Statements", and the accounting policies and principles followed by UltraTech Cement Limited (" Indian Holding Company"), as detailed in Notes 1 and 53 and for such internal control as management determines is necessary to enable the preparation of consolidated financial statements that are free from material misstatement, whether due to fraud or error.

In preparing the consolidated financial statements, management is responsible for assessing the Group's ability to continue as a going concern, disclosing, as applicable, matters related to going concern and using the going concern basis of accounting unless management either intends to liquidate the Group or to cease operations, or has no realistic alternative but to do so.

Those charged with governance are responsible for overseeing the Group's financial reporting process.

# Auditor's Responsibilities for the Audit of the Consolidated Financial Statements

Our objectives are to obtain reasonable assurance about whether the consolidated financial statements as a whole are free from material misstatement, whether due to fraud or error, and to issue an auditor's report that includes our opinion. Reasonable assurance is a high level of assurance, but is not a guarantee that an audit conducted in accordance with ISAs will always detect a material misstatement when it exists. Misstatements can arise from fraud or error and are considered material if, individually or in the aggregate, they could reasonably be expected to influence the economic decisions of users taken on the basis of these consolidated financial statements.

P.O. Box 4421, Dubai, U.A.E. Tel. : (9714) 2227580 Fax : (9714) 2233715 email: masherdb@emirates.net.ac www.mahendraasherco.com www.jhi.com & www.taskinternational.org



ماهندرا اشتر وشركناه محــاسبون قانونيون ص.ب: ٤٤٢١، دينسي ~ ١،٤-م، تليفون: ۲۲۲۷۰۸۰–۲۷۱٤ فاكسن: ٩٧١٤-٢٢٣٢٧١٥ masherdb@emirates.net.ae . إبهيل www.mahendraasherco.com www.jhi.com & www.taskinternational.org

As part of an audit in accordance with ISAs, we exercise professional judgment and maintain professional skepticism throughout the audit. We also:

- Identify and assess the risks of material misstatement of the consolidated financial statements, whether due to fraud or error, design and perform audit procedures responsive to those risks, and obtain audit evidence that is sufficient and appropriate to provide a basis for our opinion. The risk of not detecting a material misstatement resulting from fraud is higher than for one resulting from error, as fraud may involve collusion, forgery, intentional omissions, misrepresentations, or the override of internal control.
- Obtain an understanding of internal control relevant to the audit in order to design audit procedures that are appropriate in the circumstances, but not for the purpose of expressing an opinion on the effectiveness of the Group's internal control.
- Evaluate the appropriateness of accounting policies used and the reasonableness of accounting estimates and related disclosures made by management.
- Conclude on the appropriateness of management's use of the going concern basis of accounting and, based on the audit evidence obtained, whether a material uncertainty exists related to events or conditions that may cast significant doubt on the Group's ability to continue as a going concern. If we conclude that a material uncertainty exists, we are required to draw attention in our auditor's report to the related disclosures in the financial statements or, if such disclosures are inadequate, to modify our opinion. Our conclusions are based on the audit evidence obtained up to the date of our auditor's report. However, future events or conditions may cause the Company to cease to continue as a going concern.
- Evaluate the overall presentation, structure and content of the consolidated financial statements, including the disclosures, and whether the consolidated financial statements represent the underlying transactions and events in a manner that achieves fair presentation.
- Obtain sufficient appropriate audit evidence regarding the financial information of the entities or business activities within the Group to express an opinion on the consolidated financial statements. Subject to our reliance on the audited financial statements of 8 subsidiaries audited by other auditors as mentioned in "other matter" above, we are responsible for the direction, supervision and performance of the group audit. We remain solely responsible for the audit opinion.

P.O. Box 4421, Dubai, U.A.E. Tel.: (9714) 2227580 Fax: (9714) 2233715 email: masherdb@emirates.net.ae www.mahendraasherco.com www.jhi.com & www.taskinternational.org





ص.ب: ۲۱۱، دبـــي – ۲۱۱عم. ۳ـليفون: ۲۲۲۷۵۸-۹۷۱٤ ۱۹۷۱۵-۲۲۲۲۷۱۵ masherdb@emirates.net.ae www.mahendraasherco.com www.taskinternational.org

We communicate with those charged with governance regarding, among other matters, the planned scope and timing of the audit and significant audit findings, including any significant deficiencies in internal control that we identify during our audit.

We also provide those charged with governance with a statement that we have complied with relevant ethical requirements regarding independence, and to communicate with them all relationships and other matters that may reasonably be thought to bear on our independence, and where applicable, related safeguards

# **Restriction on Use and Distribution**

The consolidated financial statements have been prepared for the purposes of providing information to UltraTech Cement Limited ("Indian Holding Company") to enable it to prepare its Group consolidated financial statements. The consolidated financial statements may, therefore, not be suitable for another purpose.

For MAHENDRA ASHER & CO. R N Shetty (Registration No. 77) Dubai Dated : 4 May 2020



CONSOLIDATED BALANCE SHEET AS AT MAR 31, 2020

<b>D</b> 41				Amount in INR Crores
Particulars	Note No.		As at MAR 31, 2020	As at MAR 31, 2019
ASSETS				
Non-current assets				
Property, Plant and Equipment	2		1,305.82	1,301.35
Capital work-in-progress	2		4.36	4,23
Goodwill	2		940.50	911.48
Other Intangible assets	2		40,29	47.35
Right to Use Asset- Lease	3		183,20	-
Financial Assets				
Investments	4	0.28		7.81
Loans	5	13.68		12.59
s−2	-		13.96	
Deferred tax Assets (Net)	6		-	11.10
Other Non-Current assets	7		1.56	16.34
Total Non Current Assets		-	2,489.69	2,312.25
Current assets				,
Inventories	8		173.41	164,24
Financial Assets				
Trade receivables	9	393.01		421.55
Cash and cash equivalents	10	3.22		3.89
Bank balances other than cash and cash		456.56		
equivalents	11	156.56		-
Other Financial Assets	12	0.00	552.79	49.73
Current Tax Assets (Net)	13		•	37,39
Other current assets	14		22.47	33.86
Asset held for disposal			1.22	1,12
Total Current Assets		-	749.89	711.78
TOTAL ASSETS			3,239.58	3,024.03
EQUITY AND LIABILITIES				
Equity				
Equity Share Capital	15	517.66		473.11
Other Equity	15	404.57		375.55
actor cloth			922.23	848.66
LIABILITIE5			<i>y</i>	0-10.00
Non-current liabilities				
Financial Liabilities				
Borrowings	16		567.48	1,919.00
Other Financial Liabilities	17		173.09	
Provisions	18		18.31	21.93
Other non-current liabilities	19		0.40	0.08
		-	759.28	1,941.01
Current liabilities				
Financial Liabilities				
Borrowings	20	17.13		81.58
Trade payables	20	172.54		110.18
Other financial liabilities	22	1,346.04	1 675 74	10.18
	-	1,340.04	1,535.71 10.75	21.22
Other current liabilities	23			
	23	-	<u>11.61</u>	11.36 234.36

Significant Accounting Policies 1 The accompanying Notes form an integral part of the Financial Statements.

In terms of our report attached. For Mahendra Asher & Co Chartered Accountants



Partner Dubai, May 04 2020 MAHENDRA ASHER & CO. CHARTERED ACCOUNTANTS Stamped for the Purpose

of identification only

For and on behalf of the Board



Director

Director

Particulars         Note No.         Year ended MAR         Year ended MAR           Sale of Products and Services (Net)         25         1,116.41         1,105.46           Other Operating Revenues         25         6.29         2.20           Revenue from Operations         1,122.70         1,108.08           Other Income         26         1.62         0.10           Total Income (1)         1,124.32         1,108.16         1.62.2           Cost of Raw Materials Consumed         27         1.65.60         166.37           Purchases of Stock in-Trade         28         112.83         13.22           Changes in Inventories of Finished Goods, Supervises         30         100.16         95.22           Finance Costs         31         45.38         39.04           Depreciation and Amotisation Expense         32         91.69         76.40           Prower and Fuel         358.70         43.70         27.20           Profit from before Exceptional items and Tax Expenses         57.22         80.22         30.92           Other Expenses (11)         1.067.10         1.027.96         73.62           Profit from before Exceptional items and Tax Expenses         57.22         80.22           Profit from before fax from disconti	CONSOLIDATED STATEMENT OF PROFI	T AND LOSS FOR THE YEAR E	NDED MAR 31, 2020	S. Swannes
Particularis         Note No.         31, 2020         Mar 31, 2019           Sale of Products and Services (Net)         25         1,116.41         1,105.46           Other Operating Revenues         25         6.29         2.62           Revenue from Operations         1,122.70         1,108.08           Other Income         26         1.62         0.10           Total Income (1)         1,124.32         1,108.18         1,124.32           Expenses         0         165.60         166.37           Cost of Raw Materials Consumed         27         165.60         166.37           Purchases of Stock-In-Trade         28         112.83         13.22           Changes in Inventories of Finished Goods, 29         (3.44)         (0.48)           Stock-In-Trade and Work-In-Progress         30         100.16         95.22           Finance Costs         31         45.38         39.04           Depreciation and Amortisation Expense         32         91.69         76.40           Other Expenses         34         153.86         17.333           Total Expenses (11)         1,067.10         1,007.96           Profit from Bore Exceptional items and Tax Expenses         57.722         80.22           Dis				Amount in INR Crores
31, 2020         Mar 31, 2010           31, 2020         Mar 31, 2010           Other Operating Revenues         25           Revenue from Operations         1,122,70           I,108,46         1,024,32           Revenue from Operations         1,122,70           Internationare         26           Internationare         1,124,32           Cost of Raw Materials Consumed         27           Internationare         28           Stock-in-Trade         28           Internationare         30           Stock-in-Trade         30           Depreciation and Amortisation Expenses         30           Profit on and Amortisation Expenses         31           Profit on sale of Investments         1,067,10           Profit on sale of Investments         1,047,96           Discontinued operations         (5,34)           Cost of Rating tark tark from discontinued operations         (5,34)	Particulars	Note No.		Year ended
Other Operating Revenues         25         6.29         7.262           Revenue from Operations         1,122.70         1,108.06           Other Income         26         1.62         0.10           Total Income (1)         1,124.32         1,108.06         0.10           Cost of Raw Materials Consumed         27         165.60         166.37           Purchases of Stock in-Trade         28         112.83         13.22           Cost of Raw Materials Consumed         27         165.60         166.37           Purchases of Stock in-Trade         28         112.83         13.22           Cost of Raw Materials Consumed         27         165.60         166.37           Employee Benefits Expenses         30         100.16         95.22           Finance Costs         31         45.38         39.04           Operecision and Amortisation Expense         32         91.69         76.40           Profit on Deverding Expenses         33         42.32         30.92         0.01           Profit on Deverding Expenses         37.22         80.22         80.22         80.22         80.22           Profit on Defore Exceptional items and Tax Expenses         57.22         80.22         80.22         80.22 <td< td=""><td></td><td></td><td>31, 2020</td><td>Mar 31, 2019</td></td<>			31, 2020	Mar 31, 2019
Revenue from Operations         1,122.70         1,108.06           Other Income         26         1.62         0.10           Cost of Raw Materials Consumed         27         165.60         166.37           Purchases of Stock in-Trade         28         112.83         13.22           Changes in Inventories of Finished Goods, 29         (3.44)         (0.64)           Employee Benefits Expense         30         100.16         95.22           Cockin-Trade and Work-in-Progress         31         45.38         39.04           Depreciation and Amortisation Expense         32         91.69         76.40           Ower and Fuel         33         42.32         30.92           Fridght and Forwarding Expense         33         42.32         30.92           Other Expenses         34         153.86         172.33           Total Expenses (11)         10.067.10         1,002.796           Profit from before Exceptional items and Tax Expenses         57.22         80.22           Discontinued operations         (6.5.15         80.22           Profit from before Exceptional items and Tax Expenses         14.17         -           Profit from before Exceptional items and Tax Expenses         57.22         80.22           Disconti		25	1,116.41	1,105.46
Other Income       26       1.62       0.10         Total Income (I)       1,124.32       1,108.16         Expenses       Cost of Raw Materials Consumed       27       165.60       166.37         Purchases of Stock-in-Trade       28       112.83       13.22         Cast of Raw Materials Consumed       27       165.60       166.37         Purchases of Stock-in-Trade       28       112.83       13.22         Charden Sin Inventories of Finished Goods, 29       (3.44)       (0.84)         Stock-in-Trade and Work-In-Progress       30       100.16       95.22         Finance Costs       31       45.38       39.04         Opereciation and Amortisation Expense       32       91.69       76.40         Power and Fuel       358.70       43.370       43.370         Profit and Forwarding Expense       33       42.32       30.92         Other Expenses       34       1.1067.10       1,027.96         Profit for the period (III)       65.15       80.22         Profit for the period (III)       65.15       80.22         Profit attributable to Owners of the Parent       65.15       80.22         Discontinued Operations       (5.34)       (6.60)         Profit		25		2.62
Total Income (I)         1,124.32         1,100.16           Expenses			1,122.70	1,108.08
Expenses         Cost of Raw Materials Consumed         27         165.60         166.37           Cost of Raw Materials Consumed         28         112.83         13.22           Changes in Inventories of Finished Goods, 29         (3.44)         (0.64)           Employee Benefits Expense         30         100.16         95.22           Finance Costs         31         45.38         39.04           Depreciation and Amortisation Expense         32         91.69         76.40           Prolet Constraint Expense         33         42.32         39.02           Other Expenses (II)         71.65.66         173.93         74.22         30.92           Other Expenses (II)         1,067.10         1,027.96         72.22         80.22           Profit for the Powerding Expense         34         153.86         173.93         74.22         80.22           Exceptional Items -Profit on sale of investments         14.17         -         20.22         Profit for the period (III)         -         Fordit attributable to Owners of the Parent         65.15         80.22           Profit of the period (III)         65.15         80.22         66.60)         -         73.62         -         73.62         -         73.62         -         73.62		26		0.10
Cast of Raw Materials Consumed         27         165.60         166.37           Purchases of Stock-in-Trade         28         112.83         13.22           Changes in Inventories of Finished Goods,         29         (3.44)         (0.64)           Employee Benefits Expense         30         100.16         95.22           Finance Costs         31         45.38         39.04           Depreciation and Amortisation Expense         32         91.69         76.40           Power and Fuel         358.70         433.70         433.70           Freight and Forwarding Expense         33         42.32         30.92           Other Expenses (11)         1,067.10         1,027.96         1,027.96           Profit from before Exceptional items and Tax Expenses         57.22         80.22           Exceptional items -Profit on sale of investments         14.17         -           Exceptional items -Impairment on Loan receivable         (6.24)         -           Profit for the period (111)         65.15         80.22           Profit for the period (111)         65.15         80.22           Profit of the pear (V = III + IV)         36.62         -           Profit diributable to Owners of the Parent         68.77         73.62	Total Income (I)		1,124.32	1,108.18
Purchases of Stock-in-Trade       28       112.83       13.22         Changes in Inventories of Finished Goods, 29       (3.44)       (0.84)         Employee Benefits Expense       30       100.16       95.22         Finance Costs       31       45.38       39.04         Deprediation and Amortisation Expense       32       91.69       76.40         Power and Fuel       358.70       43.370       43.32       30.92         Other Expenses       34       153.86       172.93       70.12       70.67.10       1.027.96         Profit from before Exceptional items and Tax Expenses       57.22       80.22       80.22       80.22       80.22       80.22         Profit from before Exceptional items and Tax Expenses       57.22       80.22       80.22       80.22         Profit for the period (III)       65.15       80.22       80.22       80.22       80.22         Profit attributable to Owners of the Parent       65.15       80.22       80.22       65.15       80.22         Profit of the period (III)       65.15       80.22       65.60        73.62        73.62        73.62        73.62         73.62         73	Expenses			
Changes in Inventories of Finished Goods, 29       (3.44)       (0.84)         Stock-in-Trade and Work-in-Progress       30       100.16       95.22         Finderce Costs       31       445.38       39.04         Depreciation and Amortisation Expense       32       91.69       76.40         Power and Fuel       358.70       433.70         Fridght and Forwarding Expense       33       42.32       30.92         Other Expenses       34       153.86       177.33         Total Expenses       34       153.86       17.23         Total Expenses       1.067.10       1.027.96         Profit from before Exceptional items and Tax Expenses       55.72       80.22         Profit from before Exceptional items and Tax Expenses       55.15       80.22         Profit for the period (III)       65.15       80.22         Profit for the period (III)       65.15       80.22         Discontinued Operations       (5.34)       (6.60)         (Loss)/Profit after tax from discontinued operations (IV)       3.66       -         Add: Gain on sale of investments       5.17       73.62         Profit (Loss) After tax from discontinued operations (IV)       3.62       (6.60)         Profit attributable to Owners of the Paren	Cost of Raw Materials Consumed	27	165.60	166.37
Stock-in-Trade and Work-in-Progress       25       (3.44)       (0.84)         Employee Benefits Expense       30       100.16       95.22         Finance Costs       31       45.38       39.04         Depreciation and Amortisation Expense       32       91.69       76.40         Power and Fuel       358.70       433.70       433.70         Fridght and Forwarding Expense       33       42.32       30.92         Other Expenses       34       1.067.10       1,027.96         Total Expenses (II)       1,067.10       1,027.96       80.22         Profit from before Exceptional items and Tax Expenses       57.22       80.22       80.22         Exceptional items - Impairment on Loan receivable       (6.24)       -       -         Profit for the period (III)       65.15       80.22       66.02         Profit attributable to Owners of the Parent       65.15       80.22       66.60       -         Profit / (Loss) after tax from discontinued operations       (5.34)       (6.60)       -         Profit / (Loss) after tax from discontinued operations (IV)       3.62       -       -         Other Comprehensive (Loss)       A       1.09       68.77       73.62         Other Comprehensive (Loss)	Purchases of Stock-in-Trade	28	112.83	13.22
Finance Costs       31       45.38       39.04         Depreciation and Amortisation Expense       32       91.69       76.40         Dewer and Fuel       358.70       433.70         Fricipht and Forwarding Expense       33       42.32       30.92         Other Expenses (11)       1,067.10       1,027.96         Profit from before Exceptional items and Tax Expenses       57.22       80.22         Exceptional items - Impairment on Loan receivable       (6.24)       -         Profit for the period (111)       65.15       80.22         Profit dittems - Impairment on Loan receivable       (6.24)       -         Profit dittems - Impairment on Loan receivable       (6.24)       -         Profit dittems - Impairment on Loan receivable       (6.24)       -         Profit dittems - Impairment on Loan receivable       (6.24)       -         Profit ditter tax from discontinued operations       (5.34)       (6.60)         Add: Gain on sale of discontinued operations (1V)       3.62       (6.60)         Profit ditter tax from discontinued operations (1V)       3.62       (6.60)         Profit ditter tax from discontinued operations (1V)       3.62       (6.60)         Profit ditter tax from discontinued operations (1V)       3.62       (6.50)		<sup>ods,</sup> 29	(3.44)	(0.84)
Depreciation and Amortisation Expense         32         91.69         76.40           Power and Fuel         338.70         433.70           Pricipit and Forwarding Expense         33         42.32         30.92           Other Expenses         34         153.86         173.93           Total Expenses (II)         1,067.10         1,027.96           Profit from before Exceptional items and Tax Expenses         57.22         80.22           Exceptional items -Profit on sale of investments         14.17         -           Exceptional items -Profit on sale of investments         14.17         -           Profit for the period (III)         65.15         80.22           Profit of the period (III)         65.15         80.22           Discontinued Operations         (5.34)         (6.60)           (Loss)/Profit after tax from discontinued operations (IV)         3.62         (6.60)           Profit for the year (Y = III + IV)         68.77         73.62           Other Comprehensive (Loss)         A         (10 tems that will not be reclassified to profit & Loss-Actuarial Gain on Empire (Loss) for the Year (V1)         (13.45)         (18.44)           Total Comprehensive (Loss) for the Year (V+VI)         55.32         55.18         55.18           Earnings Per Equity Share (Face Value AED	Employee Benefits Expense	30	100.16	95.22
Power and Fuel         358.70         433.70           Fridight and Forwarding Expense         33         42.32         30.92           Other Expenses         34         153.86         173.93           Total Expenses (II)         1,067.10         1,027.96           Profit from before Exceptional items and Tax Expenses         57.22         80.22           Exceptional items -Profit on sale of investments         14.17         -           Exceptional items -Impairment on Loan receivable         (6.24)         -           Profit for the period (III)         655.15         80.22           Profit attributable to Owners of the Parent         65.15         80.22           Discontinued Operations         (Loss)/Profit after tax from discontinued operations (IV)         3.62         -           Profit of the year (V = III + IV)         68.77         73.62         -           Profit of the year (V = III + IV)         68.77         73.62         -           Profit attributable to Owners of the Parent         68.77         73.62         -           Gain on Employeee Benefits         5.12         1.09         -           Gain on Employeee Benefits         5.12         1.09         -           Gain on Employeee Benefits         5.12         -         -		31	45.38	39.04
Freight and Forwarding Expense       33       42.32       30.92         Other Expenses       34       153.86       173.93         Total Expenses (II)       1,067.10       1,007.96         Profit from before Exceptional items and Tax Expenses       57.22       80.22         Exceptional items - Impairment on Loan receivable       (6.24)       -         Profit for the period (III)       65.15       80.22         Profit attributable to Owners of the Parent       65.15       80.22         Discontinued Operations       (5.34)       (6.60)         (Loss)/Profit after tax from discontinued operations       8.96       -         Profit for the year (V = III + IV)       68.77       73.62         Profit tor the year (V = III + IV)       68.77       73.62         Other Comprehensive (Loss)       Are III + IV)       68.77       73.62         Other Comprehensive (Loss)       Are III + IV)       68.77       73.62         Other Comprehensive (Loss)       Interns that will not be reclassified to profit & Loss-Actuarial       5.12       1.09         B (i) Items that will not be reclassified to profit & Loss-Cash flow hedge & FCTR       (18.57)       (19.53)         Other Comprehensive Income for the Year (V1)       55.32       55.18         Earnings Per Equity Shar		32	91.69	76.40
Other Expenses34153.86173.93Total Expenses (II)1,067.101,027.96Profit from before Exceptional items and Tax Expenses57.2280.22Exceptional items -Profit on sale of investments14.17-Exceptional items -Impairment on Loan receivable(6.24)-Profit for the period (III)65.1580.22Profit dafter tax from discontinued operations(5.34)(6.60)Add: Gain on sale of discontinued operations8.96-Profit of the year (V = III + IV)68.7773.62Profit dafter tax from discontinued operations (IV)3.62(6.60)Profit dather to Owners of the Parent68.7773.62Profit dather to Downers of the Parent68.7773.62Statistic of the year (V = III + IV)68.7773.62Profit dather tax from discontinued operations (IV)3.62(1.93)Other Comprehensive (Loss)A(1.93)(1.94)A (I) Items that will not be reclassified to profit & Loss-Actuarial5.121.09Gain on Employee Benefits5.12(1.93)(1.644)Other Comprehensive (Loss) for the Year (V)(13.45)(1.644)Other Comprehensive Income for the Year (V+VI)55.3255.18Earnings Per Equity Share (Face Value AED 10 each) – Discontinuing Operations31.92Basic (in INR)1.44(2.63)Diluted (in INR)1.44(2.63)Weighted Average Equity Shares (in Nos.)25,128,89025,128,890				
Total Expenses (II)1,067.101,027.96Profit from before Exceptional items and Tax Expenses57.2280.22Exceptional items - Impairment on Loan receivable(6.24)-Profit for the period (III)65.1580.22Profit attributable to Owners of the Parent65.1580.22Discontinued Operations(5.34)(6.60)Add: Gain on sale of discontinued operations(5.34)(6.60)Profit of the year (V = III + IV)68.7773.62Profit attributable to Owners of the Parent68.7773.62Other Comprehensive (Loss)A(i) ttems that will not be reclassified to profit & Loss-Actuarial Gain on Employee Benefits5.121.098 (i) Items that will be reclassified to profit & Loss-Actuarial Gain on Employee Benefits(13.45)(14.44)Total Comprehensive (Loss)10 cach) - Continuing Operations55.18Earnings Per Equity Share (Face Value AED 10 each) - Discontinuing Operations Basic (in INR)1.44(2.63)Diluted (in INR)1.44(2.63)Weighted Average Equity Shares (in Nos.)25,128,89025,128,890				
Profit from before Exceptional items and Tax Expenses57.2280.22Exceptional items -Profit on sale of investments14.17-Exceptional items -Impairment on Loan receivable(6.24)-Profit for the period (III)65.1580.22Profit attributable to Owners of the Parent65.1580.22Discontinued Operations(5.34)(6.60)(Loss)/Profit after tax from discontinued operations(5.34)(6.60)Add: Gain on sale of discontinued operations (IV)3.62(6.60)Profit for the year (V = III + IV)68.7773.62Profit attributable to Owners of the Parent68.7773.62Other Comprehensive (Loss)A(11.65)(11.64)A (i) Items that will not be reclassified to profit & Loss-Actuarial5.121.09B (i) Items that will be reclassified to profit & Loss-Actuarial5.12(19.53)Other Comprehensive (Loss)(13.45)(14.44)Total Comprehensive Income for the Year (V1)(13.45)(14.44)Total Comprehensive Income for the Year (V+VI)55.3255.18Earnings Per Equity Share (Face Value AED 10 each) – Discontinuing Operations31.92Basic (in INR)1.44(2.63)Diluted (in INR)1.44(2.63)Weighted Average Equity Share (in Nos.)25,128,89025,128,890	•	34		173.93
Exceptional items - Profit on sale of investments14.17Exceptional items - Impairment on Loan receivable(6.24)Profit for the period (III)65.15Profit for the period (III)65.15Profit attributable to Owners of the Parent65.15Discontinued Operations(5.34)(Loss)/Profit after tax from discontinued operations(5.34)Add: Gain on sale of discontinued operations(10)Profit for the year (V = III + IV)68.77Profit attributable to Owners of the Parent68.77Other Comprehensive (Loss)68.77A (I) Items that will be reclassified to profit & Loss-Actuarial Gain on Employee Benefits5.12Other Comprehensive (Loss)1.09B (I) Items that will be reclassified to Profit & Loss-Cash flow hedge & FCTR(18.57)Other Comprehensive Income for the Year (V+VI)55.32Discontinuing Operations25.93Basic (in INR)1.44Diluted (in INR)1.44Diluted (in INR)1.44Weighted Average Equity Shares (in Nos.)25,128,89025,128,89025,128,890			1,067.10	1,027.96
Exceptional items -Impairment on Loan receivable(6.24)Profit for the period (III)65.15Profit attributable to Owners of the Parent65.15Discontinued Operations(5.34)(Loss)/Profit after tax from discontinued operations(5.34)Add: Gain on sale of discontinued operations(5.34)Profit (Loss) after tax from discontinued operations (IV)3.62Profit (Loss) after tax from discontinued operations (IV)3.62Profit for the year (V = III + IV)68.77Profit attributable to Owners of the Parent68.77Other Comprehensive (Loss)73.62A (i) Items that will not be reclassified to profit & Loss-Actuarial5.12Gain on Employee Benefits5.12I) Other Comprehensive (Loss) for the Year (V1)(13.45)Other Comprehensive Income for the Year (V1)(13.45)Other Comprehensive Income for the Year (V1)(13.45)Total Comprehensive Income for the Year (V+VI)55.32S5.18Earnings Per Equity Share (Face Value AED 10 each) – Continuing Operations Basic (in INR)1.44Diluted (in INR)1.44Diluted (in INR)1.44Diluted (in INR)1.44Other Share (Face Value AED 10 each) – Discontinuing Operations Basic (in INR)25.128,890Diluted (in INR)1.44Other Share (Face Value AED 10 each) – Discontinuing OperationsBasic (in INR)1.44Diluted (in INR)1.44Other Share (Face Value AED 10 each) – Discontinuing OperationsBasic (in INR)1.44Diluted				80.22
Profit for the period (III)65.1580.22Profit attributable to Owners of the Parent65.1580.22Discontinued Operations(5.34)(6.60)Add: Gain on sale of discontinued operations8.96-Profit / (Loss) after tax from discontinued operations (IV)3.62(6.60)Profit for the year (V = III + IV)68.7773.62Profit attributable to Owners of the Parent68.7773.62Other Comprehensive (Loss)A (i) Items that will not be reclassified to profit & Loss-Actuarial Gain on Employee Benefits5.121.098 (i) Items that will be reclassified to Profit & Loss-Cash flow hedge & FCTR(18.57)(19.53)Other Comprehensive (Loss) for the Year (V1)(13.45)(18.44)Total Comprehensive Income for the Year (V+VI)55.3255.18Earnings Per Equity Share (Face Value AED 10 cach) – Continuing Operations Basic (in INR)1.44(2.63)Diluted (in INR)1.44(2.63)Diluted (in INR)1.44(2.63)Weighted Average Equity Shares (in Nos.)25,128,89025,128,890	•			-
Profit attributable to Owners of the Parent65.1580.22Discontinued Operations(Loss)/Profit after tax from discontinued operations8.96-Add: Gain on sale of discontinued operations8.96-Profit / (Loss) after tax from discontinued operations (IV)3.62(6.60)Profit for the year (V = III + IV)68.7773.62Profit attributable to Owners of the Parent68.7773.62Other Comprehensive (Loss)68.7773.62A (i) Items that will not be reclassified to profit & Loss-Actuarial5.121.09Gain on Employee Benefits1.09(13.45)(18.57)Other Comprehensive (Loss) for the Year (VI)(13.45)(18.44)Total Comprehensive Income for the Year (VI)55.3255.18Earnings Per Equity Share (Face Value AED 10 each) – Continuing Operations31.92Basic (in INR)1.44(2.63)Diluted (in INR)1.44(2.63)Weighted Average Equity Shares (in Nos.)25,128,89025,128,890		ivable		
Discontinued Operations       (5.34)       (6.60)         Add: Gain on sale of discontinued operations       8.96       -         Profit / (Loss) after tax from discontinued operations (IV)       3.62       (6.60)         Profit for the year (V = III + IV)       68.77       73.62         Profit dtributable to Owners of the Parent       68.77       73.62         Other Comprehensive (Loss)       A       (1) Items that will not be reclassified to profit & Loss-Actuarial       5.12       1.09         Gain on Employee Benefits       5.12       1.09       (19.53)       (19.53)         Other Comprehensive (Loss)       5.12       1.09       (19.53)         Other Comprehensive (Loss) for the Year (VI)       (13.45)       (19.53)         Other Comprehensive Income for the Year (VI)       (13.45)       (18.44)         Total Comprehensive Income for the Year (V+VI)       55.32       55.18         Earnings Per Equity Share (Face Value AED 10 cach) – Continuing Operations       Basic (in INR)       25.93       31.92         Diluted (in INR)       1.44       (2.63)       1.44       (2.63)         Weighted Average Equity Shares (in Nos.)       25,128,890       25,128,890       25,128,890				
(Loss)/Profit after tax from discontinued operations(5.34)(6.60)Add: Gain on sale of discontinued operations8.96-Profit / (Loss) after tax from discontinued operations (IV)3.62(6.60)Profit for the year (V = III + IV)68.7773.62Profit attributable to Owners of the Parent68.7773.62Other Comprehensive (Loss)68.7773.62A (i) Items that will not be reclassified to profit & Loss-Actuarial5.121.09Gain on Employee Benefits5.121.09B (i) Items that will be reclassified to Profit & Loss-Cash flow hedge & FCTR(18.57)(19.53)Other Comprehensive (Loss) for the Year (VI)(13.45)(18.44)Total Comprehensive Income for the Year (V+VI)55.3255.18Earnings Per Equity Share (Face Value AED 10 each) – Continuing Operations Basic (in INR)1.44(2.63)Diluted (in INR)1.44(2.63)Diluted (in INR)1.44(2.63)Weighted Average Equity Shares (in Nos.)25,128,89025,128,890	Profit attributable to Owners of the Parent		65.15	80.22
Add: Gain on sale of discontinued operations       8.96       -         Profit / (Loss) after tax from discontinued operations (IV)       3.62       (6.60)         Profit for the year (V = III + IV)       68.77       73.62         Profit for the year (V = III + IV)       68.77       73.62         Profit attributable to Owners of the Parent       68.77       73.62         Other Comprehensive (Loss)       68.77       73.62         A (i) Items that will not be reclassified to profit & Loss-Actuarial       5.12       1.09         Gain on Employee Benefits       5.12       1.09         B (i) Items that will be reclassified to Profit & Loss-Cash flow hedge & FCTR       (18.57)       (19.53)         Other Comprehensive (Loss) for the Year (VI)       (13.45)       (18.44)         Total Comprehensive Income for the Year (V+VI)       55.32       55.18         Earnings Per Equity Share (Face Value AED 10 each) – Continuing Operations       8asic (in INR)       31.92         Diluted (in INR)       25.93       31.92         Basic (in INR)       1.44       (2.63)         Diluted (in INR)       1.44       (2.63)         Weighted Average Equity Shares (in Nos.)       25,128,890       25,128,890	Discontinued Operations			
Profit / (Loss) after tax from discontinued operations (IV)3.62(6.60)Profit for the year (V = III + IV)68.7773.62Profit attributable to Owners of the Parent68.7773.62Other Comprehensive (Loss)68.7773.62A (i) Items that will not be reclassified to profit & Loss-Actuarial5.121.09Gain on Employee Benefits5.121.09B (i) Items that will be reclassified to Profit & Loss-Actuarial5.121.09Other Comprehensive (Loss) for the Year (VI)(13.45)(18.44)Total Comprehensive Income for the Year (V+VI)55.3255.18Earnings Per Equity Share (Face Value AED 10 cach) – Continuing Operations31.92Basic (in INR)25.9331.92Diluted (in INR)1.44(2.63)Diluted (in INR)1.44(2.63)Diluted (in INR)1.44(2.63)Diluted Average Equity Shares (in Nos.)25,128,89025,128,890	(Loss)/Profit after tax from discontinued o	perations	(5.34)	(6.60)
Profit for the year (V = III + IV)68.7773.62Profit attributable to Owners of the Parent68.7773.62Other Comprehensive (Loss)68.7773.62A (i) Items that will not be reclassified to profit & Loss-Actuarial Gain on Employee Benefits5.121.09B (i) Items that will be reclassified to Profit & Loss-Cash flow hedge & FCTR(18.57)(19.53)Other Comprehensive (Loss) for the Year (VI)(13.45)(18.44)Total Comprehensive Income for the Year (V+VI)55.3255.18Earnings Per Equity Share (Face Value AED 10 cach) - Continuing Operations Basic (in INR)25.9331.92Diluted (in INR)1.44(2.63)Diluted (in INR)1.44(2.63)Weighted Average Equity Shares (in Nos.)25,128,89025,128,890	Add: Gain on sale of discontinued operation	I I S	8.96	-
Profit for the year (V = III + IV)68.7773.62Profit attributable to Owners of the Parent68.7773.62Other Comprehensive (Loss)68.7773.62A (i) Items that will not be reclassified to profit & Loss-Actuarial Gain on Employee Benefits5.121.09B (i) Items that will be reclassified to Profit & Loss-Cash flow hedge & FCTR(18.57)(19.53)Other Comprehensive (Loss) for the Year (VI)(13.45)(18.44)Total Comprehensive Income for the Year (V+VI)55.3255.18Earnings Per Equity Share (Face Value AED 10 cach) - Continuing Operations Basic (in INR)25.9331.92Diluted (in INR)1.44(2.63)Diluted (in INR)1.44(2.63)Weighted Average Equity Shares (in Nos.)25,128,89025,128,890	•		3.62	(6.60)
Profit attributable to Owners of the Parent68.7773.62Other Comprehensive (Loss)A (i) Items that will not be reclassified to profit & Loss-Actuarial5.121.09Gain on Employee Benefits5.121.09B (i) Items that will be reclassified to Profit & Loss-Cash flow hedge & FCTR(18.57)(19.53)Other Comprehensive (Loss) for the Year (VI)(13.45)(18.44)Total Comprehensive Income for the Year (V+VI)55.3255.18Earnings Per Equity Share (Face Value AED 10 cach) – Continuing Operations Basic (in INR)25.9331.92Diluted (in INR)25.9331.92Earnings Per Equity Share (Face Value AED 10 each) – Discontinuing Operations Basic (in INR)1.44(2.63)Diluted (in INR)1.44(2.63)Diluted (in INR)25,128,89025,128,890		,		* <u>*</u>
A (i) Items that will not be reclassified to profit & Loss-Actuarial5.121.09Gain on Employee Benefits5.121.09B (i) Items that will be reclassified to Profit & Loss-Cash flow hedge & FCTR(18.57)(19.53)Other Comprehensive (Loss) for the Year (VI)(13.45)(18.44)Total Comprehensive Income for the Year (V+VI)55.3255.18Earnings Per Equity Share (Face Value AED 10 cach) - Continuing Operations Basic (in INR)25.9331.92Diluted (in INR)25.9331.92Diluted (in INR)1.44(2.63)Diluted (in INR)1.44(2.63)Weighted Average Equity Shares (in Nos.)25,128,89025,128,890	Profit attributable to Owners of the Parent		68.77	
Gain on Employee Benefits5.121.09B (i) Items that will be reclassified to Profit & Loss-Cash flow hedge & FCTR(18.57)(19.53)Other Comprehensive (Loss) for the Year (VI)(13.45)(18.44)Total Comprehensive Income for the Year (V+VI)55.3255.18Earnings Per Equity Share (Face Value AED 10 cach) – Continuing Operations Basic (in INR)25.9331.92Diluted (in INR)25.9331.92Earnings Per Equity Share (Face Value AED 10 each) – Discontinuing Operations Basic (in INR)1.44(2.63)Diluted (in INR)1.44(2.63)Weighted Average Equity Shares (in Nos.)25,128,89025,128,890	Other Comprehensive (Loss)			
B (i) Items that will be reclassified to Profit & Loss-Cash flow hedge & FCTR       (18.57)       (19.53)         Other Comprehensive (Loss) for the Year (VI)       (13.45)       (18.44)         Total Comprehensive Income for the Year (V+VI)       55.32       55.18         Earnings Per Equity Share (Face Value AED 10 cach) – Continuing Operations       31.92         Basic (in INR)       25.93       31.92         Diluted (in INR)       25.93       31.92         Earnings Per Equity Share (Face Value AED 10 each) – Discontinuing Operations       8asic (in INR)       (2.63)         Diluted (in INR)       1.44       (2.63)         Weighted Average Equity Shares (in Nos.)       25,128,890       25,128,890		ofit & Loss-Actuarial	5.12	1.09
Other Comprehensive (Loss) for the Year (VI)       (13.45)         Total Comprehensive Income for the Year (V+VI)       55.32         Earnings Per Equity Share (Face Value AED 10 cach) – Continuing Operations       31.92         Basic (in INR)       25.93         Diluted (in INR)       25.93         Basic (in INR)       1.44         Diluted (in INR)       1.44         Diluted (in INR)       1.44         Diluted (in INR)       1.44         Diluted (in INR)       25.93         Diluted (in INR)       25.128,890         Weighted Average Equity Shares (in Nos.)       25.128,890		k Loss-Cash flow hedge & FCTR	(18.57)	(19.53)
Total Comprehensive Income for the Year (V+VI)         55.32       55.18         Earnings Per Equity Share (Face Value AED 10 cach) – Continuing Operations         Basic (in INR)       25.93       31.92         Diluted (in INR)         Earnings Per Equity Share (Face Value AED 10 each) – Discontinuing Operations         Basic (in INR)       1.44       (2.63)         Diluted (in INR)       1.44       (2.63)         Weighted Average Equity Shares (in Nos.)       25,128,890       25,128,890		5		
Earnings Per Equity Share (Face Value AED 10 cach) – Continuing Operations         Basic (in INR)       25.93       31.92         Diluted (in INR)       25.93       31.92         Earnings Per Equity Share (Face Value AED 10 each) – Discontinuing Operations       8asic (in INR)       1.44         Diluted (in INR)       1.44       (2.63)         Diluted (in INR)       1.44       (2.63)         Weighted Average Equity Shares (in Nos.)       25,128,890       25,128,890				
Basic         (in INR)         25.93         31.92           Diluted (in INR)         25.93         31.92           Earnings Per Equity Share (Face Value AED 10 each) – Discontinuing Operations         1.44         (2.63)           Basic (in INR)         1.44         (2.63)           Diluted (in INR)         1.44         (2.63)           Weighted Average Equity Shares (in Nos.)         25,128,890         25,128,890				
Diluted (in INR)25.9331.92Earnings Per Equity Share (Face Value AED 10 each) – Discontinuing Operations Basic (in INR)1.44(2.63)Diluted (in INR)1.44(2.63)Weighted Average Equity Shares (in Nos.)25,128,89025,128,890		AED 10 each) – Continuing Op		
Earnings Per Equity Share (Face Value AED 10 each) – Discontinuing Operations         Basic (in INR)       1.44 (2.63)         Diluted (in INR)       1.44 (2.63)         Weighted Average Equity Shares (in Nos.)       25,128,890				
Basic (in INR)         1.44 (2.63)           Diluted (in INR)         1.44 (2.63)           Weighted Average Equity Shares (in Nos.)         25,128,890 25,128,890	Diluted (in INR)		25.93	31.92
Diluted (in INR)         1.44         (2.63)           Weighted Average Equity Shares (in Nos.)         25,128,890         25,128,890		AED 10 each) — Discontinuing	-	
Weighted Average Equity Shares (in Nos.)         25,128,890         25,128,890				(2.63)
	Diluted (in INR)		1.44	(2.63)
	Weighted Average Equity Shares (in Nos.)		25.128.890	25 128 890
		Shares (in Nos.)	25,128,890	25,128,890

The accompanying Notes form an integral part of the Financial Statements.

#### In terms of our report attached.

For Mahendra Asher & Co Chartered Accountants

XU

Partner Dubai, May 04 2020



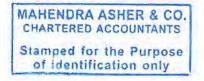
÷.

For and on behalf of the Board

Director

Director

\_ \_ \_ \_



CONSOLIDATED STATEMENT OF CHANGES IN EQUITY FOR THE PERIOD ENDED MAR 31, 2020

Amount in INR Crores

#### A. EQUITY SHARE CAPITAL

As at APR 01, 2018	445.28
Changes in equity share capital	27.83
As at Mar 31, 2019	473.11
Changes in equity share capital	44.55
As at MAR 31, 2020	517.66

B. OTHER EQUITY			Total				
For the Year ended MAR 31, 2020	Rese	rves & Su	rplus	Other Com	prehensiv	e Income	Attributable
	Securities	General	Retained	Exchange	Effective	Remeasurem	to Owners
	Premium	Reserve	Earnings	differences on	potion of	ent of	of the
	Reserve			translating the	cash flow	defined	company
				financial	hedges	benefit plan	
				statements of			
				foreign			
				operations			
Balance as at APR 01, 2019	5.29	2.05	318.72	1.52	46.01	1.96	375.55
Impact due to Adoption of IND AS 116			(18.18)				(18.18)
Adjusted bal as at APR 01, 2019	5.29	2.05	300.54	1.52	46.01	1.96	357.37
Profit for the Year (1)	-		68.77		-	-	68.77
Remeasurement gain on defined benefit plan (2)	-	-	-	-	-	5.12	5.12
Other Comprehensive (Loss) (3)				34.03	(52.60)	-	(18.57)
Total Comprehensive Gain (1+2+3)	-	-	68.77	34.03	(52.60)	5.12	55.32
Deconsolidation of a subsidiary			(0.53)	(7.97)	† ——	0.38	(8.12)
Balance as at MAR 31, 2020	5.29	2.05	368.78	27.58	(6.59)	7.46	404.57

For the Year ended MAR 31, 2019		Total					
	Res	erves & Su	rplus	Other Corr	prehensive		
	Securities Premium Reserve	General Reserve	Retained Earnings	Exchange differences on translating the	Effective potion of cash flow	Remeasurem ent of defined	
				financial statements of foreign	hedges	benefit plan	
				operations			
Balance as at APR 01, 2018	5.29	2.05	245.10	(18.32)	85.38	0.87	320.37
Profit for the Year (1)	-	-	73.62				73.62
Remeasurement gain on defined benefit plan (2)						1.09	1.09
Other Comprehensive Loss (3)				19.84	(39.37)	-	(19.53)
Total Comprehensive gain (1+2+3)	-	-	73.62	19.84	(39.37)	1.09	55.18
Balance as at MAR 31, 2019	5.29	2.05	318.72	1.52	46.01	1.96	375.55

Significant Accounting Policies

1

The accompanying Notes form an integral part of the Financial Statements.

In terms of our report attached. For Mahendra Asher & Co

XLE -----

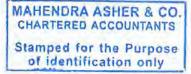
Partner Dubai, May 04 2020

## For and on behalf of the Board

Director

-----

Director



Consolidated Cash Flow Statement as on 31/03/2020		And the second second
		t in INR Crores
	MAR 31, 2020	MAR 31, 2019
A. Cash Flow from Operating Activities:		
Profit before tax		
From Continuing operations	65.15	75.16
From Discontinuing operations	- 3.62	
Adjustments for:		
Depreciation & Amortisation	91.69	81.88
Profit on sale of investment in subsidiaries	(23.31)	-
Provision for Retirement benefits	3.73	4.69
Interest and Finance Charges	35.98	44.78
Borrowing Cost (Lease Liability)	9,40	-
Operating Profit Before Working Capital Changes	186.26	206.53
Movement in working capital		
(Increase) in Inventories	(15.09)	(3.74
Decrease in Trade Receivables	31.99	98.39
Decrease in Loans and Advances	14.07	6.84
Increase/(Decrease) in Trade Payables and other Liabilities	59.30	(54.05
Cash Generated From Operations	276.53	253.97
Payment for Employee Benefits	(8.93)	(2.31
Tax Paid	-	(2.34
Net Cash Generated from Operating Activities (A)	267.60	249.32
B. Cash Flow from Investing Activities:		
Purchase of Fixed Assets	(28.09)	(15.35
Receipt from sale of Investment in Subisidiaries	180.21	,
Net Cash used in Investing Activities (B)	152.12	(15.24
C. Cash Flow from Financing Activities:		
Repayment of Long Term Borrowings	(208.08)	(190.17
Proceeds from Short Term Borrowings (Net)	3.11	1.24
Payment of Principal towards Lease Liability	(12.40)	_
Interest paid on Lease Liability	(9.40)	-
Interest and Finance Charges paid	(49.56)	(45.00
Net Cash Used in Financing Activities (C)	(276.33)	(233.93
Net Decrease in cash and cash equivalents (A+B+C)	143.39	0.15
Opening Cash and Cash Equivalents	3.89	S.48
Effect of exchange rate on consolidation of Foreign Subsidiary	12,50	(1.74
Cash and Bank balance as per Note 10 & Note 11	159.78	3.89

#### Notes :

1. Cash Flow Statement has been prepared under Indirect method.

2. Purchase of fixed assets includes movements of capital work in progress & Capital Advances.

3. Cash and cash equivalents represent cash and bank balances.

4. Cashflow from Operating Activities includes INR 1.98 Crs towards short-term lease payments, payments for leases of low-value assets and variable lease payments not included in the measurment of the lease liability.

Particulars	Non Current	Current		
	Borrowing	Borrowing		
As at Mar 31,2019	1,919.00	81,58		
Cash flows	(208.08)	(72.12)		
Non Cash changes :		······		
Others (Transfer to current maturities & Exchange variation)	(1,143.44)	7.67		
Non Cash changes :	567.48	17.13		

#### Significant Accounting Policies

The Accompanying Notes form an integral part of the Consolidated Financial Statements

#### In terms of our report attached

For Mahendra Asher & Co

Chartered Accountants

XIL.

Partner Dubai, May 04 2020



1

#### For and on behalf of the Board

Director

Director



#### Notes to Consolidated Financial Statements NOTE: 2- PROPERTY, PLANT AND EQUIPMENT

										Amount in	INR Crores	
Particulars		Gross Block						Depreciatio	n		Net Block	
	As at APR	Additions	Deductions/	Translation	As at MAR	As at APR	For the	Deductions/	Translation	As at	As at MAR	
	01, 2019		Adjustments	Reserve	31, 2020	01, 2019	period	Adjustments	Reserve	MAR 31, 2020	31, 2020	
(A) Tangible Assets						<b></b>			·			
Freehold Land	8,69	-	(4.73)	0.81	4.77	-	-	-	-	-	4.77	
Buildings	151.32	0.45	(9.17)	14.24	156.84	21.20	6.82	(1.83)	2.44	28,63	128,21	
Plant and Machinery	1,409.81	27.17	(81.43)	132.73	1,488.28	253.68	65.12	(25.68)	28.22	321.34	1,166.94	
Furniture and Fixtures	11.20	1,03	(2.73)	1.05	10.55	6.62	1.31	(2.44)	0.71	6.20	4.35	
Vehicles	5,82	0,47	(0.94)	0.54	5.89	3.99	0.62	(0.68)	0.41	4.34	1.55	
Total (A)	1,586.84	29.12	(99.00)	149.37	1,666.33	285.49	73.87	(30.63)	31.78	360.51	1,305.82	
(B) Intangible Assets												
Other Intangible Assets	64.88	-	(10.73)	5.10	59.25	17.53	3.55	(3.68)	1.56	18.96	40.29	
Total (B)	64.88		(10.73)	5.10	59.25	17.53	3.55	(3.68)	1.56	18.96	40.29	
Total Assets (A+B)	1,651.72	29.12	(109.73)	154.47	1,725.58	303.02	77.42	(34.31)	33.34	379.47	1,346.11	
Capital Work-in-Progre	s 4,23				_						4.36	
											1,350.47	

#### Notes:

Depreciation for the period

Less: Related to disposed units

Depreciation as per Profit and Loss Account

Intangiable assets include assets costing INR 49.20 Cr (Previous year-49.20 Cr) comprising non-refundable connection fees to electricity supplier with finite life not owned by the company

	_									Amount	in INR Crores
Particulars		Gross Block				Depreciation					Net Block
	As at APR	Additions	Deductions/	Translation	As at MAR	As at APR	For the	Deductions/	Translation	As at MAR	As at MAR
	01, 2018		Adjustments	Reserve	31, 2019	01, 2018	period	Adjustments	Reserve	31, 2019	31, 2019
(A) Tangible Assets											
Freehold Land	8.18	-	-	0.51	8.69	-	-	-	-		8.69
Buildings	134.87	8.05	(0.01)	8.41	151.32	13.63	6.79		0.78	21.20	130.12
Plant and Machinery	1,319.44	8.08	(0.01)	82.30	1,409.81	175.19	68.32	-	10.17	253.68	1,156.13
Furniture and Fixtures	9.32	1.40	(0.10)	0.58	11.20	5.09	1.32	(0.09)	0.30	6.62	4.58
Vehicles	5.26	0.41	(0.18)	0.33	5.82	2.89	1.02	(0.09)	0.17	3.99 (	1.83
Total Tangible Assets	1,477.07	17.94	(0.30)	92.13	1,586.84	196.80	77.45	(0.18)	11.42	285.49	1,301.35
(B) Intangible Assets											
Intangible Asset	61.06	-	-	3.82	64.88	12.37	4.43	-	0.73	17.53	47.35
Total Assets (A+B)	1,538.13	17.94	(0.30)	95.95	1,651.72	209.17	81.88	(0.18)	12.15	303.02	1,348.70
Capital Work-in-Progress	7,48								_		4.23
											1.352.93

Notes :

Depreciation for the period Less: Related to disposed units

Depreciation as per Profit and Loss Account

# Movement in Goodwill:

Particulars	As at MAR 31, 2020	As at MAR 31, 2019
Opening Balance	911.48	857.73
Less: Impairment of Goodwill on deconsolidation	(57.99)	-
Add: Exchange difference recognised in FCTR	87.01	53.75
Closing Balance as per Balance Sheet	940.50	911.48



(2.72) 74.70

1,352.93 81.88 (5.48) 76.40

77.42

#### Note 3 - Leases:

(I) As a lessee (Ind AS 116)

(a) The Company has implemented Indian Accounting Standard for Leases ("Ind AS 116") with effect from April 1, 2019 using the modified retrospective approach, under which the Amount in INR Crores

	Automit in this Ororea
Particulars	Year Ended MAR 31, 2019
Lease liability	(181.97)
Right of Use (ROU) asset	163.69
Net Impact on Retained Earnings- on Continuing operations	(18.18)
Net Impact on Retained Earnings - on discontinued operations	(0.10)
Reclassified due to IndAs 116 (ROU) asset	21.48

(b) The difference between the future minimum lease rental commitments towards non-cancellable operating leases and finance leases reported as at March 31, 2019 compared to the lease (c) Following are the carrying value of Right of Use Assets for the year ended MAR 31, 2020

_		Gross Bloc	:K		Depreciation and Amortisation				Net Block		
		Deductions	Translation reserve	As at MAR 31, 2020	As al APR 01, 2019	Reclassified due to Ind AS 116	For the year	Deductions	Translation reserve	As at MAR 31, 2020	As at MAR 31, 2020
57.36		*	5.40	62.76	8.97		2.40		1.00	12.37	50.39
121.21	41.48		15.33	178.02	64.03	20.00	10,53		8.61	103.17	74.85
59.74			5.62	65 36	2.81		4.06	-	0.53	7.40	57.96
238.31	41.48	1	26.35	306.14	75.81	20.00	16.99	-	10.14	122.94	183.20
1.93		(1.93)	-		0.74		0.19	(0.93)		-	
240.24	41.48	(1.93)	26.35	306.14	76.55	20.00	17.18	(0.93)	10.14	122.94	183.20
	01, 2019 57.36 121.21 59.74 238.31 15 : 1.93	AS 116 57.36 121.21 41.48 59.74 238.31 41.48 is : 1.93	As at APR Reclassified Deductions 01, 2019 due to Ind AS 116 57.36 121.21 41.48 - 59.74 238.31 41.48 - 15 : 1.93 - (1.93)	01, 2019 due to Ind AS 116 57.36 - 5.40 121.21 41.48 - 15.33 59.74 - 5.62 238.31 41.48 - 26.35 is : 1.93 - (1.93) -	As at APR Reclassified due to Ind AS 116         Deductions Translation reserve         As at MAR 31, 2020           57.36         -         5.40         62.76           121.21         41.48         -         15.33         178.02           59.74         -         -         5.62         65.36           238.31         41.48         -         26.35         306.14           is :         1.93         -         (1.93)         -	As at APR Reclassified Deductions Translation         As at MAR         As at MAR	As at APR Reclassified Deductions Translation 01, 2019         As at NAR due to Ind AS 116         As at MAR reserve         As at MAR 31, 2020         As at MAR APR 01, due to Ind 2019         APR 01, due to Ind 2019         AS 116           57.36         -         -         5.40         62.76         8.97         -           121.21         41.48         -         15.33         178.02         64.03         20.00           59.74         -         -         5.62         65.36         2.81         -           238.31         41.48         -         26.35         306.14         75.81         20.00           is:         -         -         -         0.74         -	As at APR Reclassified Deductions Translation 01, 2019 due to Ind AS 116         As at MAR 31, 2020         As at MAR APR 01, due to Ind 2019         As at MAR	As at APR Reclassified Deductions Translation 01, 2019         As at Inc         As at MAR 31, 2020         As at MAR APR 01, due to Ind 2019         As at MAR AS 116         As at MAR APR 01, due to Ind 2019         As at MAR APR 01, due to Ind 2010         As at MAR APR 01,	As at APR Reclassified Deductions Translation 01, 2019         As at Information due to Ind AS 116         As at MAR reserve         As at MAR 31, 2020         As at MAR APR 01, due to Ind 2019         As at MAR APR 01, due to Ind 2019         For the Deductions Translation year         Translation reserve           57.36         -         -         5.40         62.76         8.97         -         2.40         -         1.00           121.21         41.48         -         15.33         178.02         64.03         20.00         10.53         -         8.61           59.74         -         -         5.62         65.36         2.81         -         4.06         -         0.53           238.31         41.48         -         26.35         306.14         75.81         20.00         16.99         -         10.14           is :         -         -         -         -         0.74         -         0.19         (0.93)         -	As at APR Reclassified Deductions Translation 01, 2019         As at APR Reclassified due to Ind AS 116         Deductions Translation reserve         As at MAR 31, 2020         As at MAR 2019         As at MAR due to Ind 2019         Reclassified due to Ind 2019         For the Deductions Translation year         As at reserve         As at MAR 31, 2020           57.36         -         -         5.40         62.76         8.97         -         2.40         -         1.00         12.37           121.21         41.48         -         15.33         178.02         64.03         20.00         10.53         -         8.61         103.17           59.74         -         -         5.62         65.36         2.81         -         4.06         0.53         7.40           238.31         41.48         -         26.35         306.14         75.81         20.00         16.99         -         10.14         122.94           is:         -         -         0.74         -         0.19         (0.93)         -         -

(u) impact of adoption of mit no into is as	Amount in INR Crores		
Impact on Statement of Profit and Loss for FY20	MAR 31, 2020		
Decrease in other expenses and cost of materials consumed	23.31		
Increase in Finance cost by	(9.40)		
Increase in Depreciation by	(16.99)		
Net Impact on Statement of Profit and Loss	(3.08)		

(e) Lease Expenses recognized in Statement of Profit and Loss, not included in the measurement of lease liabilities:

Particulars	MAR 31, 2020
Expenses relating to short-term leases	1.77
(f) Maturity analysis of lease liabilities- contractual undisc	ounted cash flows:

Particulars	MAR 31, 2020
Less than one year	21.74
One to five years	88.39
More than five years	168.03
Total undiscounted lease liabilities	278.16
Discounted Lease liabilities included in the statement of financial position	
Current lease liability	(12.83)
Non-Current lease liability	(173.09)
Total Discounted Lease liabilities	(185.92)

(g) The Weighted average incremental borrowing rate 5.61% has been applied for measuring the lease liability at the date of initial application.

(h) Amounts recognised in Statement of Cash Flows: Particulars	MAR 31, 2020
On account of short term leases	1.88
Lease repaid	12.40
Interest repaid	9.40
Total cash outflow for leases	23.68

(II) As a lessee (Ind AS 17)

(a) Future minimum rentals payable under non-cancellable operating lease		
MAR 31, 2019		
14.19		
57,46		
91.95		
163.60		

(b) Operating lease payment recognised in the Statement of Profit and Loss - Amt in INR Cr. 18.04 for the year ended 31st MAR 2019

(c) General Description of leasing agreements:

- Leased Assets: Land, Godowns, Offices, Flats, Machinery and Others.

- Future Lease rentals are determined on the basis of agreed terms.

 At the expiry of lease terms, the Company has an option to return the assets or extend the term by giving notice in writing.

- Lease agreements are generally cancellable and are renewable by mutual consent on mutually agreed terms,

# MAHENDRA ASHER & CO. CHARTERED ACCOUNTANTS

Stamped for the Purpose of identification only

.

				Amourt	In TND Crock
Particulars			As at	ΑΠΟΟΝ	in INR Crores As a
NOTE :4			31/03/2020		31/03/2019
NON-CURRENT INVESTMENTS		Nos.	Amount	Nos.	Amoun
Unquoted:		NUS.	Amount	NUS.	Antour
Investments measured at amortised cos	r				
Equity Instruments:					
Indonesian Rupiah 8,923 each fully					
PT UltraTech Mining Indonesia		F1 0F1	0.00	E1 0E1	
		51,951	0.36	51,951	0.3
Indonesian Rupiah 9,163 each fully pai	10:				
PT UltraTech Investment Indonesia		100,000	0.76	100,000	0.6
Omani Riyal 1 each fully paid:					
AWAM Minerals LLC		NIL _	-	168,035	48.8
			1.12		4 <b>9</b> .9
Less: Provision for Diminution in value of Inve	stments	_	(0.84)		(42.0
		_	0.28		7.8
NOTE :5					
LOANS NON CURRENT					
Unsecured, Considered good:					
Security Deposit			13.68		12.5
Security Deposit		-	13.68		12.5
		-	10.00		
NOTE :6					
DEFERRED TAX ASSETS (Net)					
	As at	Recognised	Recognised in	Discontinued	As at
Particulars	01/04/2019	in P&L	001	operations	31/03/2020
				related	
Deferred Tax Assets:					
Provision allowed under tax on payment basis	0.84	-	-	(0.81)	-
Others	2.73	-	-	(2.73)	
Unabsorbed depreciation / losses	22.32	-	-	(22.32)	-
outranspired achteciation ( 10220					
	25.89	-	-	(25.89)	-
Unabsorbed depreciation / losses Deferred Tax Liabilities:		-	-	• •	-
Deferred Tax Liabilities: Depreciation and Amortisation differences	(14.79)	-	-	(25.89)	-
Deferred Tax Liabilities: Depreciation and Amortisation differences		-	-	• •	
Deferred Tax Liabilities: Depreciation and Amortisation differences Net Deferred Tax Liability	(14.79)		- 	14.79	-
Deferred Tax Liabilities: Depreciation and Amortisation differences Net Deferred Tax Liability NOTE :7	(14.79)			14.79	-
Deferred Tax Liabilities: Depreciation and Amortisation differences Net Deferred Tax Liability NOTE :7 OTHER NON - CURRENT ASSETS	(14.79)			14.79	
Deferred Tax Liabilities: Depreciation and Amortisation differences Net Deferred Tax Liability NOTE :7 OTHER NON - CURRENT ASSETS Capital Advances	(14.79)		1.43	14.79	
Deferred Tax Liabilities: Depreciation and Amortisation differences Net Deferred Tax Liability NOTE :7 OTHER NON - CURRENT ASSETS	(14.79)		1.43 0.13	14.79	2.02
Deferred Tax Liabilities: Depreciation and Amortisation differences Net Deferred Tax Liability NOTE :7 OTHER NON - CURRENT ASSETS Capital Advances	(14.79)		1.43	14.79	- - - 2.0: 14.3: 16.3*
Deferred Tax Liabilities: Depreciation and Amortisation differences Net Deferred Tax Liability NOTE :7 OTHER NON - CURRENT ASSETS Capital Advances	(14.79)		1.43 0.13	14.79	2.02
Deferred Tax Liabilities: Depreciation and Amortisation differences Net Deferred Tax Liability NOTE :7 OTHER NON - CURRENT ASSETS Capital Advances Prepayments NOTE :8	(14.79) 11.10		1.43 0.13	14.79	2.0
Deferred Tax Liabilities: Depreciation and Amortisation differences Net Deferred Tax Liability NOTE :7 OTHER NON - CURRENT ASSETS Capital Advances Prepayments NOTE :8 INVENTORIES: (Valued at lower of Cost an	(14.79) 11.10		1.43 0.13	14.79	2.0
Deferred Tax Liabilities: Depreciation and Amortisation differences Net Deferred Tax Liability NOTE :7 OTHER NON - CURRENT ASSETS Capital Advances Prepayments NOTE :8 INVENTORIES: (Valued at lower of Cost an unless otherwise stated)	(14.79) 11.10		1.43 0.13 1.56	14.79	2.0 14.3 16.3
Deferred Tax Liabilities: Depreciation and Amortisation differences Net Deferred Tax Liability NOTE :7 OTHER NON - CURRENT ASSETS Capital Advances Prepayments NOTE :8 INVENTORIES: (Valued at lower of Cost an unless otherwise stated) Raw Material at factory	(14.79) 11.10		1.43 0.13 1.56 35.74	14.79	- - - - - - - - - - - - - - - - - - -
Deferred Tax Liabilities: Depreciation and Amortisation differences Net Deferred Tax Liability NOTE :7 OTHER NON - CURRENT ASSETS Capital Advances Prepayments NOTE :8 INVENTORIES: (Valued at lower of Cost an unless otherwise stated) Raw Material at factory Work-in-progress	(14.79) 11.10		1.43 0.13 1.56 35.74 24.73	14.79	2.0 14.3 16.3 46.7 18.9
Deferred Tax Liabilities: Depreciation and Amortisation differences Net Deferred Tax Liability NOTE :7 OTHER NON - CURRENT ASSETS Capital Advances Prepayments NOTE :8 INVENTORIES: (Valued at lower of Cost an unless otherwise stated) Raw Material at factory Work-in-progress Finished Goods at factory	(14.79) 11.10		1.43 0.13 1.56 35.74 24.73 13.73	14.79	2.0 14.3 16.3 46.7 18.9 14.8
Deferred Tax Liabilities: Depreciation and Amortisation differences Net Deferred Tax Liability NOTE :7 OTHER NON - CURRENT ASSETS Capital Advances Prepayments NOTE :8 INVENTORIES: (Valued at lower of Cost an unless otherwise stated) Raw Material at factory Work-in-progress Finished Goods at factory Stores & Spares at Factory	(14.79) 11.10		1.43 0.13 1.56 35.74 24.73 13.73 74.66	14.79	2.0 14.3 16.3 46.7 18.9 14.8 72.9
Deferred Tax Liabilities: Depreciation and Amortisation differences Net Deferred Tax Liability NOTE :7 OTHER NON - CURRENT ASSETS Capital Advances Prepayments NOTE :8 INVENTORIES: (Valued at lower of Cost an unless otherwise stated) Raw Material at factory Work-in-progress Finished Goods at factory Stores & Spares at Factory Fuel at Factory	(14.79) 11.10		1.43 0.13 1.56 35.74 24.73 13.73 74.66 21.80	14.79	2.0 14.3 16.3 46.7 18.9 14.8 72.9 7.9
Deferred Tax Liabilities: Depreciation and Amortisation differences Net Deferred Tax Liability NOTE :7 OTHER NON - CURRENT ASSETS Capital Advances Prepayments NOTE :8 INVENTORIES: (Valued at lower of Cost an unless otherwise stated) Raw Material at factory Work-in-progress Finished Goods at factory Stores & Spares at Factory Fuel at Factory Packing Materials at Factory	(14.79) 11.10		1.43 0.13 1.56 35.74 24.73 13.73 74.66 21.80 2.74	14.79	2.0 14.3 16.3 46.7 18.9 14.8 72.9 7.9 2.6
Deferred Tax Liabilities: Depreciation and Amortisation differences Net Deferred Tax Liability NOTE :7 OTHER NON - CURRENT ASSETS Capital Advances Prepayments NOTE :8 INVENTORIES: (Valued at lower of Cost an unless otherwise stated) Raw Material at factory Work-in-progress Finished Goods at factory Stores & Spares at Factory Fuel at Factory	(14.79) 11.10		1.43 0.13 1.56 35.74 24.73 13.73 74.66 21.80	14.79	2.0 14.3 16.3

NOTE :9		
TRADE RECEIVABLES		
Considered good, Secured	205.60	195.75
Considered good, Unsecured	182.45	224.00
Trade Receivables from Related Party	4.96	1.80
Significant increase in Credit Risk	1.68	7.79
	394. <del>69</del>	429.34
Less: Allowances for credit losses	(1.68)	(7.79)
	393.01	421.55

MAHENDRA ASHER & CO. CHARTERED ACCOUNTANTS Stamped for the Purpose of identification only

			Amount i	n INR Crores
Particulars		As at 31/03/2020		As at 31/03/2019
NOTE :10				
CASH AND CASH EQUIVALENTS				
Balance with banks (Current Account)		3.13		3.74
Cash on hand		0.09		0.15
		3.22		3.89
NOTE :11				
BANK BALANCES OTHER THAN CASH AND CASH EQU) Fixed Deposits with Banks (Maturity more than 3 months and		156.56		
ixeo beposits with banks (Hatoriky hore than 5 months and		156.56		
NOTE :12	-	130.30		
OTHER FINANCIAL ASSETS				
Derivative Assets	_	-		49.73
	_	-		49.73
NOTE :13				
CURRENT TAX ASSETS Advance Tax				27.20
Auvalice Tax	-		-	<u> </u>
	-		-	
NOTE :14				
OTHER CURRENT ASSETS:				
Security Deposit		0.77		0.93
Advances to Employees		0.87		1.84
Balance with Government Authorities		•		6.24
Advances to suppliers		13.79		14.77
Prepaid Expenses		5.97		10.08
Others (including Insurance Claim receivable, Accrued Inte	rest, etc.)	1.07	-	
	-	22.47		33.86
NOTE :15	No. of Shares	Amount	No. of Shares	Amount
A. EQUITY SHARE CAPITAL				
Authorised Equity shares of AED 10 each	75 179 900	547.66	75 120 000	473.14
issued, Subscribed and Fully Paid-up	25,128,890	517.66	25,128,890	473.11
Equity shares of AED 10 each	25,128,890	517.66	25,128,890	473.11
			20,120,050 "	475.11
3. OTHER EQUITY				
Securities Premium Reserve		5.29		5.29
General Reserve		2.05		2.05
Retained Earnings		368.78		318.72
Effective Portion of Cash Flow Hedges		(6.59)		46.01
Exchange differences on translating the		27.58		1.52
financial statements of a foreign				
Remeasurement of defined benefit plan	_	7.46	-	1.96
Total Other Equity	_	404.57		375.55

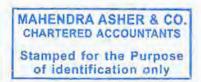
## The Description of the nature and purpose of each reserve within equity is as follows:

a) Securities Premium Reserve: Securities premium reserve is credited when shares are issued at premium. It is utilised in accordance with the provisions of the Act, to issue bonus shares, to provide for premium on redemption of shares or debentures, write-off equity related expenses like underwriting costs, etc.

b) General reserve: The general reserve is used from time to time to transfer profits from retained earnings for appropriation purposes.

c) Foreign Exchange Translation Reserve has been created for Exchange variation in Opening Equity Share Capital and Reserves and Surplus of Ultratech Cement Bahrain Co. WLL, Emirates Cement Bangladesh Ltd. and Emirates Power Company Ltd.

d) Effective Portion of Cashflow Hedges: The company has designated its hedging instruments obtained after April 01, 2015 as cash flow hedges and any effective portion of cashflow hedge is maintained in the said reserve. In case the hedging becomes ineffective the amount is recognised to the Statement of Profit and Loss.



Non-current VONE 1:5 VON CURRENT BORROWINGS       Non-current Current Maturities of Long Term debts *         Non-current Strong Source       Current Maturities of Long Term debts *         As at Strong Source       As at Strong Source       As at Strong Source       Source       Current Maturities of Long Term debts *         Jinscurred:       Term Loars from Banks:       567.48       1,919.00       1,324.12       -         Total       567.48       1,919.00       1,324.12       -       -         Jose Current       567.48       1,919.00       1,324.12       -         Jose Current       567.48       1,919.00       1,324.12       -         Jose Current Portion of Foreign Currency       Jose Current Portion of Foreign Currency       567.48       622.3         Jose Current Portion of Foreign Currency Loans shown under Other Current       1,691.60       1,919.00         Jose Current Portion of Foreign Currency Loans shown under Other Current       1,691.60       1,919.00         JTTLB V       173.09       -       -         Total       173.09       -       -         Total       173.09       -       -         OTE 1:3       173.09       -       -         Trent Banks       17.13       21.9         There Non CU		·			n INR Crores	
NOTE :15 NON CURRENT BORROWINGS Non-current Current Maturities of Long Term debts * As at As As at	Particulars				As at 31/03/2019	
Non-current         Current Numities of Long Term debts *           31/03/2020         31/03/2020         31/03/2020         31/03/2020         31/03/2020           Image: Current         State         As at As at 31/03/2020         As at As at 31/03/2020         As at As at As at 31/03/2020         As at As	NOTE :16		<b>i</b> i			
Term debis *           As at:         As:         As:         As:         As:         As:         As:         As:         A:          A: <th co<="" td=""><td>NON CURRENT BORROWINGS</td><td>No</td><td>n-current</td><td>Current Matur</td><td>ities of Long</td></th>	<td>NON CURRENT BORROWINGS</td> <td>No</td> <td>n-current</td> <td>Current Matur</td> <td>ities of Long</td>	NON CURRENT BORROWINGS	No	n-current	Current Matur	ities of Long
31/03/2020         31/03/2020         31/03/2020         31/03/2020           ONG-TERM BORROWINGS         Jasecured:         31/03/2010         31/03/2020         31/03/2						
CMC-TERM BORROWINGS         Term Loans from Banks:         Term Loans from Banks:         Term Loans from Banks:         Total         3) Term Loans from Banks in Foreign Currency         Jasecured:         Spot Development Canada       2 equal yearly instalments         Spot Development Canada       1,324.12         Jased Development Canada       1,324.12         Spot Development Canada       1,324.12         Jased Development Canada       1,324.12         Spot Development Canada       1,324.12         Spot Development Canada       1,329.00         Spot Development Canada					As a	
Term Loans from Banks:         567.48         1,919.00         1,324.12         -           Total         567.48         1,919.00         1,324.12         -           Total         567.48         1,919.00         1,324.12         -           Jorent Loans from Banks in Foreign Currency         Maturity         -         -           Jasecured:         Maturity         -         -         -           Stort Development Canada         2 equal yearly instalments         567.48         622.3           Stort Development Canada         2 equal yearly instalments         567.48         622.3           Stort Development Canada         2 equal yearly instalments         567.48         622.3           Stort Development Canada         2 equal yearly instalments         567.48         622.3           Stort Development Canada         2 equal yearly instalments         567.48         622.3           Stort Development Canada         2 equal yearly instalments         567.48         622.3           Stort Development Canada         2 equal yearly instalments         567.48         1,919.0           Labilitics         1,324.12         1,296.6         1,919.0           Stort Stort Development Canada         1,324.12         1,319.0         1,324.12	LONG-TERM BORROWINGS	51/03/2020		31/03/2020	31/03/2019	
Term Loans from Banks - In Foreign Currency         567.48         1,919.00         1,324.12           Total         567.48         1,919.00         1,324.12           Total         567.48         1,919.00         1,324.12           a) Term Loans from Banks in Foreign Currency         Maturity         567.48         622.3           Descured:         Maturity         567.48         622.3           Sport Development Canada         2 equal yearly instalments         567.48         622.3           Sport Development Canada         2 equal yearly instalments         567.48         622.3           Sport Development Canada         2 equal yearly instalments         567.48         622.3           Sport Development Canada         2 equal yearly instalments         567.48         622.3           Sport Development Canada         2 equal yearly instalments         567.48         622.3           Sport Development Canada         2 equal yearly instalments         567.48         622.3           Sport Development Canada         2 equal yearly instalments         567.48         622.3           Sport Development Canada         1,324.12         1,324.12         1,324.12         1,324.12         1,324.12         1,324.12         1,324.12         1,324.12         1,324.12         1,324.12						
Note (a)         S67,48         1,919.00         1,924.12         -           Total         3 Tern Loans from Banks in Foreign Currency         Maturity         -		V				
a) Term Loans from Banks in Foreign Currency       Maturity         Jinsecured:       Maturity         ispont Development Canada       2 equal yearly instalments       567.48         JSD 75 Mn Mar20 (USD 90 Mn Mar19)       remaining starting on 30th       1,324.12         Jistandard Chartered Bank       Single repayment on 9th       1,324.12       1,296.60         JSD 175 Mn Mar20 (USD 90 Mn Mar19)       Julr20       1,891.60       1,919.00         Jastandard Chartered Bank       Single repayment on 9th       1,324.12       1,296.61         JSD 175 Mn Mar20 (USD 187.5 Mn Mar19)       Julr20       1,891.60       1,919.00         Jastandard Chartered Bank       Single repayment on 9th       1,324.12       1,296.61         JSD 175 Mn Mar20 (USD 187.5 Mn Mar19)       Julr20       1,891.60       1,919.00         Jastandard Chartered Bank       Single repayment on 9th       1,324.12)       -         JSD 175 Mn Mar20 (USD Non Currency Loans shown under Other Current       1,391.60       1,919.00         JIHER NON CURRENT FINANCIAL LIABILITY       173.09       -       -         FOT Enjboyee Benefits       18.31       21.91       21.91         OTE : 13       18.31       21.91       0.40       0.00         JURRENT BOROWINGS       -       68.71 <td>- Note (a)</td> <td>567.48</td> <td></td> <td></td> <td>_</td>	- Note (a)	567.48			_	
Jnsecured:         Maturity           xyort Development Canada         2 equal yearly instalments         567.48         622.31           JSD 75 Mn Mar 20 (USD 90 Mn Mar 19)         remaining starting on 30th         Jur 21         1,296.62           Single repayment on 9th         1,324.12         1,296.62         1,919.00           Jaccurent Portion of Foreign Currency Loans shown under Other Current         1,891.60         1,919.00           Jaccurent Portion of Foreign Currency Loans shown under Other Current         1,324.12)         -           Jottet         173.09         -         -           YOTE : 13         1,219.00         -         -           YOTE : 13         1,313.00         -         -           YOTE : 14         173.09         -         -           YOTE : 15         18.31         21.91         -           YOTE : 16         18.31         21.91         -           YOTE : 17         18.31         21.91         -           YOTE : 18         -         -         -      <	Total	567.48	1,919.00	1,324.12		
Scort Development Canada         2 equal yearly instalments         567.48         622.3           SD 75 Mn Mar 20 (USD 90 Mn Mar'19)         remaining starting on 30th Jun/21         1,324.12         1,296.6           SD 175 Mn Mar 20 (USD 187.5 Mn Mar'19)         Jul/20         1,391.60         1,919.00           ess: Current Portion of Foreign Currency Loans shown under Other Current Isbillities         1,691.60         1,919.00           Total         567.48         1,919.00         1,691.60         1,919.00           NOTE :17         567.48         1,919.00         -           Total         567.48         1,919.00         -           NOTE :17         567.48         1,919.00         -           STHER NON CURRENT FINANCIAL LIABILITY         567.48         1,919.00         -           ROUXISIONS NON CURRENT         18.31         21.97         -           For Employee Benefits         18.31         21.97         -           OTE :19         0.40         0.40         0.00         0.00           DTHER NON CURRENT LIABILITIES         0.40         0.40         0.00           DTHER NON CURRENT EINS         17.13         12.85         -           From Banks         17.13         12.81         -         -		•				
JSD 75 Mn Mar/20 (USD 90 Mn Mar/19)       remaining starting on 30th Jun/21         itandard Chartered Bank       Single repayment on 9th Jul/20       1,324.12       1,296.6         ISD 175 Mn Mar/20 (USD 187.5 Mn Mar/19)       Jul/20       1,891.60       1,919.00         ess: Current Portion of Foreign Currency Loans shown under Other Current Labilities       1,891.60       1,919.00         OTE 17       567.48       1,919.00         OTE 17       567.48       1,919.00         OTE 18       773.09       -         ROVISIONS NON CURRENT For Employee Benefits       18.31       21.97         OTE 19       18.31       21.97         OTE 19       0.40       0.00         OTE 20       0.40       0.00         URRENT FLABILITIES       17.13       12.87         Ibters (Employee Share based payment)       0.40       0.00         OTE 20       0.40       0.00         URRENT FORROWINGS       -       68.7/1         Socured:       17.13       12.8         Trom Banks       17.13       12.8         OTE 21       17.13       12.8         Trom Banks       17.13       12.8         OTE 22       17.13       10.13         Dre to Others -		-	567 48		622.30	
Standard Chartered Bank     Single repayment on 9th Jul/20     1,324.12     1,296.63       JSD 175 Mn Mar'20 (USD 187.5 Mn Mar'19)     Jul/20     1,891.60     1,919.00       Labilities     1,324.12     .     .       Total     567.48     1,919.00       Idbilities     567.48     1,919.00       NOTE : 17     567.48     1,919.00       OTHER NON CURRENT FINANCIAL LIABILITY     173.09     -       ROVISIONS NON CURRENT     173.09     -       For Employee Benefits     18.31     21.92       NOTE : 19     178.31     21.92       OTHER NON CURRENT LIABILITIES     0.40     0.00       NOTE : 20     0.40     0.00       URRENT EOROWINGS     -     66.70       Socured:     177.13     12.86       From Banks     177.13     12.86       NOTE : 21     177.13     12.86       ROVE : 21     177.13     12.86       TRADE PAYABLES     177.13     12.86       Trade Payables     139.39     110.13       NOTE : 22     177.13     10.13       DTHER NON CURRENT FINANCIAL LIABILITIES     172.54     110.13       Core : 22     177.13     12.86       Trade Payables     139.39     110.13       Current Matur	JSD 75 Mn Mar'20 (USD 90 Mn Mar'19)		507.10		022.30	
JSD 175 Mn Mar 20 (USD 187.5 Mn Mar'19)     Jul'20     1,891.60     1,919.00       Liabilities     1,891.60     1,919.00     1,919.00       Liabilities     567.48     1,919.00     1,919.00       NOTE :17     567.48     1,919.00     -       Total     567.48     1,919.00     -       NOTE :17     567.48     1,919.00     -       NOTE :18     173.09     -     -       Provisions Non CURRENT     18.31     21.92     -       NOTE :19     173.09     -     -       DTHER NON CURRENT LIABILITIES     18.31     21.92       VOTE :19     18.31     21.92       DTHER NON CURRENT LIABILITIES     0.40     0.00       DURRENT BORROWINGS     -     68.71       Scoured:     17.13     12.83       Prom Banks     17.13     12.83       NOTE :20     0.40     0.00       Durkent BorROWINGS     -     68.74       Trade Payables     139.39     110.18       Note :22     17.13     12.83       NOTE :22     172.54     110.18       Driker Rinancing arrangement under which vendor     33.15     -       Ias discounted bill from Bank     172.54     110.18       OTE :22     172.54	Standard Chartered Bank					
ass: Current Portion of Foreign Currency Loans shown under Other Current Labilities     1,891.60     1,919.00       Total     567.48     1,919.00       NOTE :17     567.48     1,919.00       NOTE :17     567.48     1,919.00       NOTE :18     173.09     -       ROVISIONS NON CURRENT     173.09     -       For Employee Benefits     18.31     21.92       NOTE :19     18.31     21.92       OTHER NON CURRENT LIABILITIES     0.40     0.00       NOTE :20     0.40     0.00       Secured:     0.40     0.00       Jonse curred:     0.40     0.00       Soars repayable on demand:     -     68.70       From Banks     17.13     12.83       NOTE :21     17.13     12.85       NOTE :22     139.39     110.10       OUTE :22     172.54     110.10       OTE :23     172.54     110.10 <t< td=""><td></td><td></td><td>1,324,12</td><td></td><td>1,296.62</td></t<>			1,324,12		1,296.62	
ass: Current Portion of Foreign Currency Loans shown under Other Current     (1,324.12)       Total     567.48     1,919.00       NOTE :17     DTHER NON CURRENT FINANCIAL LIABILITY     173.09     -       NOTE :13     173.09     -       ROVISIONS NON CURRENT     18.31     21.92       NOTE :19     18.31     21.92       NOTE :19     0.40     0.00       DTHER NON CURRENT LIABILITIES     0.40     0.00       NOTE :20     0.40     0.00       CURRENT BORROWINGS     -     68.71       From Banks - Cash Credits / Working Capital Borrowings     -     68.71       Trade Payables     17.13     12.82       NOTE :21     17.13     12.82       Trade Payables     139.39     110.14       Due to Others - Relates to supplier financing arrangement under which vendor as discounted bill from Bank     -       NOTE :22     17.254     110.18       DTHER FINANCIAL LIABILITIES     17.254     110.18       OTE :22     17.254     110.18       DTHER CAULES Trade Payables     139.39     110.16       Trade Payables     139.39     110.16       DTHER FINANCIAL LIABILITIES     17.254     110.18       DTHER FINANCIAL LIABILITIES     17.254     110.18       DTHER FINANCIAL LIABILIT				-		
Jabilities     (1,324.12)     -       Total     567.48     1,919.00       NOTE : 17	ess: Current Portion of Foreign Currency Loan	s shown under Other Current	-		1,919.00	
NOTE ::17         DITHER NON CURRENT FINANCIAL LIABILITY         ease liability         173.09	iabilities			-	-	
DTHER NON CURRENT FINANCIAL LIABILITY         ease liability       173.09         IT3.09         IT3.00         IT3.00         IT3.00         IT3.00         IT3.00         IT3.00         IT3.00         IT3.00         IT4.00         IT5.00         IT5.00      <	Total		567.48	-	1,919.00	
Interest Pablity         173.09	NOTE :17					
173.09       -         PROVISIONS NON CURRENT       For Employee Benefits       18.31       21.93         For Employee Benefits       18.31       21.93         NOTE :19       18.31       21.93         DTHER NON CURRENT LIABILITIES       0.40       0.00         DTHER NON CURRENT LIABILITIES       0.40       0.00         DTHER NON CURRENT BORROWINGS       0.40       0.00         Secured:       0.40       0.00         Juscured:       -       68.74         Josecured:       -       68.74         Josecured:       -       68.74         Josecured:       -       68.74         Josecured:       -       -         From Banks - Cash Credits / Working Capital Borrowings       -       -         Josecured:       -       -       -         From Banks       17.13       12.83       -         NOTE :21       -       -       -       -         TRADE PAYABLES       139.39       110.18       -       -         Due to Others - Relates to supplier financing arrangement under which vendor as discounted bill from Bank       -       -       -         NOTE :22       -       -       -       -		LITY				
NOTE :18         PROVISIONS NON CURRENT         For Employee Benefits       18.31       21.92         18.31       21.92         NOTE :19       18.31       21.92         DTHER NON CURRENT LIABILITIES       0.40       0.00         DTHER NON CURRENT LIABILITIES       0.40       0.00         NOTE :20       0.40       0.00         CURRENT BORROWINGS       -       68.70         Secured:       -       68.71         Josecured:       -       68.71         Trade Payables       17.13       12.81         Date to Others - Relates to supplier financing arrangement under which vendor as discounted bill from Bank       33.15       -         NOTE :22       172.54       110.18       110.18         DTHER FINANCIAL LIABILITIES       3.87       4.50         Current Maturities Of Long-Term Debts (Refer Note :16)       1,324.12       -         Interest Accruee	Léase (lability			-		
PROVISIONS NON CURRENT       For Employee Benefits     18.31     21.93       NOTE :19     18.31     21.93       NOTE :19     18.31     21.93       OTHER NON CURRENT LIABILITIES     0.40     0.00       DURENT BORROWINGS     0.40     0.00       Secured:     0.40     0.00       URRENT BORROWINGS     -     68.74       Secured:     -     68.74       Jnsecured:     -     68.74       From Banks - Cash Credits / Working Capital Borrowings     -     68.74       From Banks - Cash Credits / Working Capital Borrowings     -     68.74       Trace Fayables     17.13     12.83       Trace Fayables     17.13     81.55       OUTE : 21     -     110.13       RADE PAYABLES     139.39     110.13       Due to Others - Relates to supplier financing arrangement under which vendor as discounted bill from Bank     33.15     -       NOTE : 22     -     110.13     -       D'HER FINANCIAL LIABILITIES     -     -     -       Current Maturities Of Long-Term Debts (Refer Note :16)     1,324.12     -       Interest Accrued but not due on Borrowings     3.867     4.50       Der Nelated Parties     3.40     3.30       Due to Related Parties     3.40	NOTE -19			-		
18.31       21.91         NOTE :19       0.40       0.00         DTHER NON CURRENT LIABILITIES       0.40       0.00         NOTE :20       0.40       0.00         CURRENT BORROWINGS       0.40       0.00         Secured:       0.303 repayable on demand:       0.303         From Banks - Cash Credits / Working Capital Borrowings       -       68.70         Jnsecured:       17.13       12.83         From Banks       17.13       12.83         NOTE : 21       17.13       81.50         TRADE PAYABLES       172.54       110.18         Up to Others - Relates to supplier financing arrangement under which vendor ias discounted bill from Bank       172.54       110.18         NOTE : 22       172.54       110.18       110.18         OTHE F FINANCIAL LIABILITIES       1.72.54       110.18         Current Maturities Of Long-Term Debts (Refer Note :16)       1.72.54       110.18         Der to Related Parties       3.40       3.09       1.71         Liability       1.71       -       1.233       0.01	PROVISIONS NON CURRENT					
NOTE :19       0.40       0.00         DTHER NON CURRENT LIABILITIES       0.40       0.00         DUTE :20       0.40       0.00         CURRENT BOROWINGS       0.40       0.00         Secured:       0.40       0.00         .oans repayable on demand:       From Banks - Cash Credits / Working Capital Borrowings       -       68.70         Jnsecured:       17.13       12.83       12.83         From Banks       17.13       12.83       10.18         NOTE :21       17.13       81.55       10.18         IRADE PAYABLES       139.39       110.18       110.18         Due to Others - Relates to supplier financing arrangement under which vendor as discounted bill from Bank       33.15       -         OTE :22       172.54       110.18       110.18         D'HER FINANCIAL LIABILITIES       Current Maturities Of Long-Term Debts (Refer Note :16)       1,324.12       -         Interest Accrued but not due on Borrowings       3.87       4.59         Derivative Liability       1.71       -       -         Due to Related Parties       3.40       3.00       -         Due to Related Parties       3.40       3.00       -	For Employee Benefits			_	21.93	
DTHER NON CURRENT LIABILITIES         Others (Employee Share based payment)       0.40       0.00         NOTE :20       0.40       0.00         CURRENT BORROWINGS       0.40       0.00         Secured:       0.40       0.00         Jasecured:       -       68.74         From Banks - Cash Credits / Working Capital Borrowings       -       68.74         Jnsecured:       -       17.13       12.83         From Banks       17.13       81.54       15.54         NOTE :21       17.13       81.54       10.18         RADE PAYABLES       139.39       110.18       110.18         Due to Others - Relates to supplier financing arrangement under which vendor       33.15       -         Tasde Payables       139.39       110.18       110.18         OUTE :22       -       172.54       110.18         OTHER FINANCIAL LIABILITIES       -       -       -         Current Maturities Of Long-Term Debts (Refer Note :16)       1,324.12       -       -         Interest Accrued but not due on Borrowings       3.87       4.50       -         Det to Related Parties       3.40       3.00       -         Lease Liability       12.83       -			18.31	-	21.93	
Others (Employee Share based payment)       0.40       0.00         NOTE : 20       0.40       0.00         CURRENT BORROWINGS       0.60       0.00         Secured:       .000       0.00         Jonsecured:       -       68.70         From Banks - Cash Credits / Working Capital Borrowings       -       68.70         Jnsecured:       -       68.70         From Banks       17.13       12.83         NOTE : 21       17.13       81.50         Trade Payables       139.39       110.18         Due to Others - Relates to supplier financing arrangement under which vendor as discounted bill from Bank       -       -         NOTE : 22       172.54       110.18       -         DrHER FINANCIAL LIABILITIES       1,324.12       -       -         Current Maturities Of Long-Term Debts (Refer Note :16)       1,324.12       -       -         Interest Accrued but not due on Borrowings       3.887       4.50       -         Derivative Liability       1.71       -       -       -         Liability for Capital Goods       0.11       2.33       -         Due to Related Parties       3.40       3.00       -         Liability       12.83       <	NOTE :19					
0.40       0.00         CURRENT BORROWINGS       0.00         Secured:       .oans repayable on demand:         From Banks - Cash Credits / Working Capital Borrowings       -         Jnsecured:       -         From Banks       17.13         Insecured:       177.13         From Banks       17.13         NOTE :21       17.13         Trade Payables       139.39         Due to Others - Relates to supplier financing arrangement under which vendor as discounted bill from Bank       -         NOTE :22       172.54         DTHER FINANCIAL LIABILITIES       172.54         Current Maturities Of Long-Term Debts (Refer Note :16)       1,324.12         Interest Accrued but not due on Borrowings       3.87         Derivative Liability       1.71         Liability for Capital Goods       0.11       2.33         Due to Related Parties       3.40       3.05			0.40		0.00	
CURRENT BORROWINGS       -       68.7(         Secured:       -       68.7(         Insecured:       -       7.13       12.8(         From Banks - Cash Credits / Working Capital Borrowings       -       68.7(         Insecured:       -       7.13       12.8(         From Banks       17.13       12.8(       81.5(         NOTE :21       -       17.13       81.5(         Trade Payables       -       139.39       110.1(         Due to Others - Relates to supplier financing arrangement under which vendor las discounted bill from Bank       -       -         NOTE :22       -       172.54       110.1(         Due to Others - Relates Of Long-Term Debts (Refer Note :16)       1,324.12       -         NOTE :22       -       -       -         DTHER FINANCIAL LIABILITIES       -       -       -         Current Maturities Of Long-Term Debts (Refer Note :16)       1,324.12       -       -         Derivative Liability       1.71       -       -       -         Liability for Capital Goods       0.11       2.3:       -       -         Due to Related Parties       3.40       3.0:       -       -				-	0.08	
Secured:       .oans repayable on demand:       68.76         From Banks - Cash Credits / Working Capital Borrowings       -       68.76         Jnsecured:       17.13       12.83         From Banks       17.13       12.83         NOTE : 21       17.13       81.54         TRADE PAYABLES       17.13       110.16         Due to Others - Relates to supplier financing arrangement under which vendor       33.15       -         nas discounted bill from Bank       172.54       110.16         NOTE : 22       172.54       110.16         Derivative Liability       3.87       4.56         Derivative Liability       1.71       -         Liability for Capital Goods       0.11       2.37         Due to Related Parties       3.40       3.05				_		
From Banks - Cash Credits / Working Capital Borrowings       -       68.7(         Jnsecured:       17.13       12.8(         From Banks       17.13       81.5(         NOTE :21       17.13       81.5(         IRADE PAYABLES       139.39       110.1(         Due to Others - Relates to supplier financing arrangement under which vendor las discounted bill from Bank       33.15       -         NOTE :22       172.54       110.1(       110.1()         NOTE :22       110.1()       172.54       110.1()         OTHER FINANCIAL LIABILITIES       172.54       110.1()         Current Maturities Of Long-Term Debts (Refer Note :16)       1,324.12       -         Interest Accrued but not due on Borrowings       3.87       4.50()         Derivative Liability       1.71       -         Liability for Capital Goods       0.11       2.39()         Due to Related Parties       3.40()       3.09()         Lease Liability       12.83       -	Secured:					
Jnsecured:       17.13       12.87         From Banks       17.13       81.58         IRADE PAYABLES       17.13       81.58         Trade Payables       139.39       110.18         Due to Others - Relates to supplier financing arrangement under which vendor las discounted bill from Bank       33.15       -         NOTE :22       172.54       110.18       110.18         OTHER FINANCIAL LIABILITIES       1,324.12       -         Current Maturities Of Long-Term Debts (Refer Note :16)       1,72.54       -         Interest Accrued but not due on Borrowings       3.87       4.58         Derivative Liability       1.71       -         Liability for Capital Goods       0.11       2.39         Due to Related Parties       3.40       3.09         Lease Liability       12.83       -		Borrowings	_		69.76	
IT.13       81.50         ITADE PAYABLES       17.13       81.50         ITade Payables       139.39       110.18         Due to Others - Relates to supplier financing arrangement under which vendor has discounted bill from Bank       33.15       -         NOTE :22       172.54       110.18         Driver Maturities Of Long-Term Debts (Refer Note :16)       1,324.12       -         Interest Accrued but not due on Borrowings       3.87       4.58         Derivative Liability       1.71       -         Liability for Capital Goods       0.11       2.35         Due to Related Parties       3.40       3.09	Insecured:	Dottomings			00.70	
NOTE :21         ITADE PAYABLES         Trade Payables       139.39         Due to Others - Relates to supplier financing arrangement under which vendor has discounted bill from Bank       33.15         172.54         172.54         NOTE :22         DTHER FINANCIAL LIABILITIES         Current Maturities Of Long-Term Debts (Refer Note :16)         1,324.12       -         Interest Accrued but not due on Borrowings       3.87       4.58         Derivative Liability       1.71       -         Liability for Capital Goods       0.11       2.35         Due to Related Parties       3.40       3.09         Lease Liability       12.83       -	From Banks			-	12.82	
Trade Payables139.39110.18Due to Others - Relates to supplier financing arrangement under which vendor has discounted bill from Bank33.15-172.54110.18NOTE :22DTHER FINANCIAL LIABILITIES Current Maturities Of Long-Term Debts (Refer Note :16)1,324.12-Interest Accrued but not due on Borrowings3.874.58Derivative Liability1.71-Liability for Capital Goods0.112.33Due to Related Parties3.403.09Lease Liability12.83-	NOTE :21		1/.13_	-		
Due to Others - Relates to supplier financing arrangement under which vendor has discounted bill from Bank       33.15         172.54       110.18         NOTE :22       110.18         DTHER FINANCIAL LIABILITIES       1,324.12         Current Maturities Of Long-Term Debts (Refer Note :16)       1,324.12         Interest Accrued but not due on Borrowings       3.87         Derivative Liability       1.71         Liability for Capital Goods       0.11       2.39         Due to Related Parties       3.40       3.09         Lease Liability       12.83       -			170 70		110.19	
172.54       110.18         NOTE :22       110.18         DTHER FINANCIAL LIABILITIES       -         Current Maturities Of Long-Term Debts (Refer Note :16)       1,324.12       -         Interest Accrued but not due on Borrowings       3.87       4.58         Derivative Liability       1.71       -         Liability for Capital Goods       0.11       2.39         Due to Related Parties       3.40       3.09         Lease Liability       12.83       -	-	rangement under which vendor			110.10	
NOTE :221,324.12OTHER FINANCIAL LIABILITIES-Current Maturities Of Long-Term Debts (Refer Note :16)1,324.12Interest Accrued but not due on Borrowings3.87Derivative Liability1.71Liability for Capital Goods0.11Due to Related Parties3.40Lease Liability12.83	nas discounted bill from Bank			_	-	
THER FINANCIAL LIABILITIES1,324.12Current Maturities Of Long-Term Debts (Refer Note :16)1,324.12Interest Accrued but not due on Borrowings3.87Derivative Liability1.71Liability for Capital Goods0.11Due to Related Parties3.40Lease Liability12.83	10TE :22		172,54	-	110.18	
Interest Accrued but not due on Borrowings3.874.58Derivative Liability1.71-Liability for Capital Goods0.112.33Due to Related Parties3.403.03Lease Liability12.83-	OTHER FINANCIAL LIABILITIES					
Derivative Liability1.71Liability for Capital Goods0.11Due to Related Parties3.40Lease Liability12.83		r Note :16)	-			
Liability for Capital Goods         0.11         2.33           Due to Related Parties         3.40         3.09           Lease Liability         12.83         -						
Lease Liability 12.83 -	Liability for Capital Goods				2.35	
					3.05	
	LEASE LIQUILY			-	10.02	

MAHENDRA ASHER & CO. CHARTERED ACCOUNTANTS Stamped for the Purpose of identification only

		Amount in INR Crores
Particulars	As at 31/03/2020	As a 31/03/201
UDTE - 32		
NDTE :23 DTHER CURRENT LIABILITIES		
Advance from Customers	1.01	2.2
Advance from Cascomers Others (including Security and other Deposits, Provision for Expenses etc.)	9.74	
where (including becancy and other beposits, Provision for Expenses etc.)	10.75	<u> </u>
NOTE :24	10.75	- 21.2
PROVISIONS		
for Employee Benefits	11.61	11 3
or Employee benefits	11.61	<u> </u>
	11.01	
	Year ended	Yaar anda
		Year ende
OTE :25	31/03/2020	31/03/201
REVENUE FROM OPERATIONS		
ALE OF PRODUCTS AND SERVICES (GROSS)		
Sate of Products	1,116.41	1 105 4
Sale of Floducts	1,110.41	1,105.4
OTHER OPERATING REVENUES		
Scrap Sales	0.69	1.0
Miscellaneous Income / Receipts	5.60	
The contract of the contract o	6.29	
		2.6
NOTE :26	1,122.70	1,108.0
THER INCOME		
Interest Income on		
Jank and Other Accounts	1.33	
ixchange Gain (net)	1.22 0.39	0.1
Profit on Sale of Fixed Assets (net)		-
Tone on Sale of Fixed Assets (net)	0.01	
	1.62	0.10
OTE :27		
COST OF RAW MATERIALS CONSUMED		
Opening Stock	46 70	
	46.78	41.1
Add: Exchange rate fluctuation on acccount of average rate	0.85	2.8
transferred to currecny translation reserve		2.0
Less : Opening stock adjustment for deconsolidation of Bangladesh units	(8.74)	(2.4
Purchase and Incidental Expenses	160.21	163.1
	199.10	204.7
Less: Exchange rate fluctuation on acccount of average	10 0 4	
rate transferred to currecny translation reserve	(2.24)	0.4
Less: Closing Stock	35.74	37.9
	165.60	166.3
IOTE :28		+
URCHASES OF STOCK-IN-TRADE		
Others (Clinker)	113.03	17.7
	<u>112.83</u> 112.83	13.2
	112.83	13.2
IOTE :29		
HANGES IN INVENTORIES OF FINISHED GDODS, WORK-IN-		
ROGRESS AND STOCK-IN-TRADE		
Closing Inventories	<b>.</b>	
Work-in-progress Finished Goods	24.73	18.9
	13.73	12.8
Add / (Less): Exchange rate fluctuation on acccount of	(2.41)	0.3
average rate transferred to currency translation reserve	(2.72)	0.5
	36.05	32.1
Opening Inventories		
Work-in-progress	18.99	19.1
Finished Goods	14.84	11.0
Less : Opening stock adjustment for deconsolidation of Bangladesh units	(2.01)	(1.0
Add / (Less): Exchange rate fluctuation on acccount of		
average rate transferred to currency translation reserve	0.79	2.1
G CONTRACTOR CONTRACTOR -	32.61	31.3
	(3.44)	

MAHENDRA ASHER & CO. CHARTERED ACCOUNTANTS Stamped for the Purpose of identification only

	Λ.	mount in INR Crores
Particulars	Year ended	Year ender
	31/03/2020	31/03/2019
	01/01/010	51/03/2015
NOTE :30		
EMPLOYEE BENEFITS EXPENSE		
Salaries, Wages and Bonus	92.48	86.74
Contribution to Gratuity Fund	3.73	3.68
Expenses on Employees Stock Options Scheme	0.39	0.12
Staff Welfare Expenses	3.56	4.68
	100.16	95.22
NOTE :31		
FINANCE COSTS		
Interest Expense:		
On Borrowings	30.37	31.80
Others (Including LC discounting)	1.49	2.32
	31.86	34.12
Other Borrowing Cost (Upfront fee amortisation)	4.12	4.92
Other Borrowing Cost (Lease Liability)	9.40	-
	45.38	39.04
NOTE :32		
DEPRECIATION AND AMORTISATION EXPENSE		
Depreciation	71.15	71.97
Amortisation	3.55	4.43
Depreciation on ROU asset	16.99	-
	91.69	76.40
NOTE :33		
FREIGHT AND FORWAROING EXPENSE		
On Finished Products	42.32	30.92
	42.32	30.92
NOTE :34		
OTHER EXPENSES		
Consumption of Stores, Spare Parts and Components	33.69	27.38
Consumption of Packing Materials	14.83	18.83
Repairs to Plant and Machinery, Building and Others	27.44	29.64
Insurance	5.58	5.46
Rent (including Lease Rent)	1.77	18.04
Rates and Taxes	22.03	22.64
Advertisement	0.66	0.34
Sales Promotion and Other Selling Expenses	0.37	
Exchange Loss (net)	0.57	0.15
Miscellaneous Expenses		0.39
	47.49	51.06
	153.86	173.93

MAHENDRA ASHER & CO. CHARTERED ACCOUNTANTS
Stamped for the Purpose of identification only

# Accounting Policies and Notes to Consolidated Financial Statements

# Note 1(A) Company Overview and Significant Accounting Policies:

## Company Overview

UltraTech Cement Middle East Investments Limited (the company) was formed in Jebel Ali Free Zone pursuant to Jebel Ali Free Zone Authority Offshore Companies Regulations 2003 with limited liability on 20-October-2009 under Registration No 132239. The Holding Company, its subsidiaries, associate together referred as "the Company".

The Company is engaged in the manufacturing and selling of Cement and Cement related products. The company's holding company is UltraTech Cement Limited, India.

#### Significant Accounting Policies

## (a) Statement of Compliance & Basis of Preparation and Presentation:

These consolidated financial statements (hereinafter referred to as "financial statements") are prepared in accordance with the Indian Accounting Standards ("Ind AS") as per the Companies (Indian Accounting Standards) Rules, 2015 notified under Section 133 of Companies Act, 2013 ("the Act") and amendments thereto.

The financial statements are authorized for issue by the Board of Directors of the Company at their meeting held on May 4, 2020.

## (b) Basis of Preparation

The financial statements have been prepared on a historical cost basis, except for the following assets and liabilities:

(i) Derivative Financial Instruments measured at fair value

(ii) Certain financial assets and liabilities measured at fair value (refer accounting policy regarding financial instruments)

(iii) Assets held for disposal - measured at the lower of its carrying amount and fair value less costs to sell

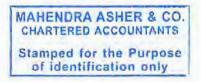
- (iv) Employee's Defined Benefit Plan as per actuarial valuation.
- (v) Employee share based payment measured at fair value

Fair value is the price that would be received to sell an asset or paid to transfer a liability in an orderly transaction between market participants at the measurement date under current market conditions, regardless of whether that price is directly observable or estimated using another valuation technique. In determining the fair value of an asset or a liability, the Company takes into account the characteristics of the asset or liability if market participants would take those characteristics into account when pricing the asset or liability at the measurement date.

#### Functional and Presentation Currency

The Financial statements are presented in INR (Rounded off to crores), however UAE dirhams is the functional currency of the Company and the currency of the primary economic environment in which the Company operates.

Exchange rates adopted	31 <sup>st</sup> March 2020	31 <sup>st</sup> March 2019
Closing Rate	1  AED = 20.60  INR	1 AED = 18.8275 INR
Average Rate	01/04/2019-31/03/2020	01/04/2018-31/03/2019
	1 AED = 19.3068 INR	1 AED = 19.0377 INR



#### Classification of Assets and Liabilities into Current/Non-Current

The Company has ascertained its operating cycle as twelve months for the purpose of Current / Non-Current classification of its Assets and Liabilities.

For the purpose of Balance Sheet, an asset is classified as current if:

- (i) It is expected to be realised, or is intended to be sold or consumed, in the normal operating cycle; or
- (ii) It is held primarily for the purpose of trading; or
- (iii) It is expected to realise the asset within twelve months after the reporting period; or

(iv) The asset is a cash or cash equivalent unless it is restricted from being exchanged or used to settle a liability for at least twelve months after the reporting period.

All other assets are classified as non-current.

Similarly, a liability is classified as current if:

- (i) It is expected to be settled in the normal operating cycle; or
- (ii) It is held primarily for the purpose of trading; or
- (iii) It is due to be settled within twelve months after the reporting period; or

(iv) The Company does not have an unconditional right to defer the settlement of the liability for at least twelve months after the reporting period. Terms of a liability that could result in its settlement by the issue of equity instruments at the option of the counterparty does not affect this classification.

All other liabilities are classified as non-current.

#### (c) Property, Plant and Equipment (PPE):

The initial cost of PPE comprises its purchase price, including import duties and non-refundable purchase taxes, and any directly attributable costs of bringing an asset to working condition and location for its intended use, including relevant borrowing costs and any expected costs of decommissioning less accumulated depreciation and accumulated impairment losses, if any. Expenditure incurred after the PPE have been put into operation, such as repairs and maintenance, are charged to the Statement of Profit and Loss in the period in which the costs are incurred.

Subsequent costs are included in the asset's carrying amount or recognized as a separate asset, as appropriate, only when it is probable that future economic benefits associated with the item will flow to the Company and the cost of the item can be measured reliably. All other repairs and maintenance cost are charged to the Statement of Profit and Loss during the period in which they were incurred.

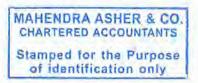
If significant parts of an item of PPE have different useful lives, then they are accounted for as separate items (major components) of PPE.

Material items such as spare parts, stand-by equipment and service equipment are classified as PPE when they meet the definition of PPE as specified in Ind AS 16 – Property, Plant and Equipment.

Any gain or loss on disposal of an item of property, plant and equipment is recognised in the Statement of Profit and Loss.

#### (d) Expenditure during construction period:

Expenditure/ Income during construction period (including financing cost related to borrowed funds for construction or acquisition of qualifying PPE) is included under Capital Work-in-Progress and the same is allocated to the respective PPE on the completion of their construction. Advances given towards acquisition or construction of PPE outstanding at each reporting date are disclosed as Capital Advances under "Other non-current Assets".



#### (e) Depreciation:

Depreciation is the systematic allocation of the depreciable amount of PPE over its useful life and is provided on a straight-line basis over the useful lives as prescribed in Schedule II to the Act or as per technical assessment. Freehold Land with indefinite life is not depreciated.

Depreciable amount for PPE is the cost of PPE less its estimated residual value. The useful life of PPE is the period over which PPE is expected to be available for use by the Company.

In case of certain classes of PPE, the Company uses different useful lives than those prescribed in Schedule II to the Act. The useful lives have been assessed based on technical advice, taking into account the nature of the PPE and the estimated usage of the asset on the basis of management's best estimation of obtaining economic benefits from those classes of assets.

Such classes of assets and their estimated useful lives are as under:

No	Nature of property, plant & equipment	Useful life / basis of amortisation
1,	Buildings	3-60 Years
2.	Plant & machinery	8-30 Years
3.	Furniture and Fixtures	7 Years
4.	Company Vehicles (other than those provided to the employees)	5 Years
5.	Motor Cars given to the employees as per the Company's Scheme	4-5 Years
6.	Computers, Servers and Networks	3 Years
7.	Stores and Spares in the nature of PPE	10-30 Years
8.	Assets individually costing less than or equal to ₹10,000	Fully Depreciated in the year of purchase

Depreciation on additions is provided on a pro-rata basis from the month of installation or acquisition and in case of Projects from the date of commencement of commercial production. Depreciation on deductions/disposals is provided on a pro-rata basis up to the month preceding the month of deduction/disposal.

#### (f) Intangible Assets and Amortisation:

#### Intangible Assets acquired separately:

Intangible assets with finite useful lives that are acquired separately are carried at cost less accumulated amortisation and accumulated impairment, if any. The Company determines the amortisation period as the period over which the future economic benefits will flow to the Company after taking into account all relevant facts and circumstances. The estimated useful life and amortisation method are reviewed periodically, with the effect of any changes in estimate being accounted for on a prospective basis.

#### Class of intangible assets and their estimated useful lives / basis of amortisation are as under:

No Nature Useful life / basis of amortisation		Useful life / basis of amortisation
1.	Asset not owned by the Company	As per period specified in the agreement
2.	Software	3 Years

#### (g) Non-current assets (or disposal groups) classified as held for sale:

To classify any Asset or disposal groups (comprising assets and liabilities) as "Asset / Disposal groups held for sale" they must be available for immediate sale and its sale must be highly probable. Such assets or group of

assets / liabilities are presented separately in the Balance Sheet, in the line "Assets / Disposal groups held for sale" and "Liabilities included in disposal group held for sale" respectively. Once classified as held for sale, intangible assets and PPE are no longer amortised or depreciated.

Such assets or disposal groups held for sale are stated at the lower of carrying amount and fair value less costs to sell.

#### (h) Impairment of Non-Financial Assets

At the end of each reporting period, the Company reviews the carrying amounts of non-financial assets to determine whether there is any indication that those assets have suffered an impairment loss. If any such indication exists, the recoverable amount of the asset is estimated in order to determine the extent of the impairment loss (if any). When it is not possible to estimate the recoverable amount of an individual asset, the Company estimates the recoverable amount of the cash-generating unit to which the asset belongs. When a reasonable and consistent basis of allocation can be identified, corporate assets are also allocated to individual cash-generating units, or otherwise they are allocated to the smallest group of cash-generating units for which a reasonable and consistent allocation basis can be identified.

Intangible assets with indefinite useful lives and intangible assets not yet available for use are tested for impairment at least annually, and whenever there is an indication that the asset may be impaired.

Recoverable amount is the higher of fair value less costs of disposal and value in use. In assessing value in use, the estimated future cash flows are discounted to their present value using a pre-tax discount rate that reflects current market assessments of the time value of money and the risks specific to the asset for which the estimates of future cash flows have not been adjusted.

If the recoverable amount of an asset (or cash-generating unit) is estimated to be less than its carrying amount, the carrying amount of the asset (or cash-generating unit) is reduced to its recoverable amount. An impairment loss is recognised immediately in Statement of Profit and Loss.

When an impairment loss subsequently reverses, the carrying amount of the asset (or a cash-generating unit) is increased to the revised estimate of its recoverable amount, but so that the increased carrying amount does not exceed the carrying amount that would have been determined had no impairment loss been recognised for the asset (or cash-generating unit) in prior years. A reversal of an impairment loss is recognised immediately in the Statement of Profit and Loss.

#### (i) Inventories:

Inventories are valued as follows:

#### Raw materials, fuel, stores & spare parts and packing materials:

Valued at lower of cost and net realisable value (NRV). However, these items are considered to be realisable at cost, if the finished products, in which they will be used, are expected to be sold at or above cost. Cost is determined on weighted average basis which includes expenditure incurred for acquiring inventories like purchase price, import duties, taxes (net of tax credit) and other costs incurred in bringing the inventories to their present location and condition.

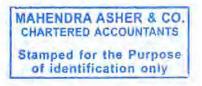
#### Work-in- progress (WIP), finished goods, stock-in-trade and trial run inventories:

Valued at lower of cost and NRV. Cost of Finished goods and WIP includes cost of raw materials, cost of conversion and other costs incurred in bringing the inventories to their present location and condition. Cost of inventories is computed on weighted average basis.

#### Waste / Scrap:

Waste / Scrap inventory is valued at NRV.

Net realisable value is the estimated selling price in the ordinary course of business, less the estimated costs of completion and the estimated costs necessary to make the sale.



#### (j) Employee Share based payments:

Stock Appreciation Rights ("SARs") are cash-settled share-based payments, the fair value of liability is recognised for the services acquired over the period that the employees unconditionally become entitled to the payment. At the end of each reporting period until the liability is settled, and at the date of settlement, the liability is re-measured based on fair value of the SAR's and any changes in fair value of the liability are recognised in the Statement of Profit and Loss.

#### (k) Borrowing Costs:

General and specific borrowing costs that are attributable to the acquisition, construction or production of a qualifying asset are capitalised as part of the cost of such asset till such time the asset is ready for its intended use and borrowing costs are being incurred. A qualifying asset is an asset that necessarily takes a substantial period of time to get ready for its intended use. All other borrowing costs are recognised as an expense in the period in which they are incurred.

Borrowing cost includes interest expense, amortization of discounts, hedge related cost incurred in connection with foreign currency borrowings, ancillary costs incurred in connection with borrowing of funds and exchange difference arising from foreign currency borrowings to the extent they are regarded as an adjustment to the Interest cost,

#### (I) Provisions, Contingent Liabilities and Contingent Assets:

Provisions are recognised when the Company has a present obligation (legal or constructive) as a result of a past event and it is probable that an outflow of resources, that can be reliably estimated, will be required to settle such an obligation.

If the effect of the time value of money is material, provisions are determined by discounting the expected future cash flows to net present value using an appropriate discount rate that reflects current market assessments of the time value of money and, where appropriate, the risks specific to the liability. Unwinding of the discount is recognised in the Statement of Profit and Loss as a finance cost. Provisions are reviewed at each reporting date and are adjusted to reflect the current best estimate.

A present obligation that arises from past events where it is either not probable that an outflow of resources will be required to settle or a reliable estimate of the amount cannot be made, is disclosed as a contingent liability. Contingent liabilities are also disclosed when there is a possible obligation arising from past events, the existence of which will be confirmed only by the occurrence or non-occurrence of one or more uncertain future events not wholly within the control of the Company.

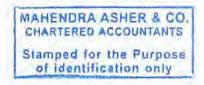
Claims against the Company where the possibility of any outflow of resources in settlement is remote, are not disclosed as contingent liabilities.

Contingent assets are not recognized or disclosed in financial statements since this may result in the recognition of income that may never be realised. However, when the realisation of income is virtually certain, then the related asset is not a contingent asset and is recognised.

#### (m) Revenue Recognition:

• Revenue from Contracts with Customers-Revenue is recognized on the basis of approved contracts regarding the transfer of goods or services to a customer for an amount that reflects the consideration to which the entity expects to be entitled in exchange for those goods or services.

• Revenue is measured at the fair value of consideration received or receivable taking into account the amount of discounts, incentives, volume rebates, and outgoing taxes on sales. Any amounts receivable from



the customer are recognised as revenue after the control over the goods sold are transferred to the customer which is generally on dispatch / delivery of goods.

• Variable consideration - This includes incentives, volume rebates, discounts etc. It is estimated at contract inception considering the terms of various schemes with customers and constrained until it is highly probable that a significant revenue reversal in the amount of cumulative revenue recognised will not occur when the associated uncertainty with the variable consideration is subsequently resolved. It is reassessed at end of each period.

Significant financing component - Generally, the Company receives short-term advances from its customers. Using the practical expedient in Ind AS 115, the Company does not adjust the promised amount of consideration for the effects of a significant financing component if it expects, at contract inception, that the period between the transfer of the promised good or service to the customer and when the customer pays for that good or service will be one year or less.

- Dividend income is accounted for when the right to receive the income is established.
- Interest income is recognised using the Effective Interest Method.

#### (n) Lease :

Effective 1<sup>st</sup> April, 2019, the company has applied Ind AS 116 using the modified retrospective approach and therefore the comparative information has not been restated and continues to be reported under Ind AS 17.

#### As a lessee

The Company recognizes a right-of-use asset ("ROU") and a lease liability at the lease commencement date. The ROU is initially measured at cost, which comprises the initial amount of the lease liability adjusted for any lease payments made at or before the commencement date, plus any initial direct costs incurred and an estimate of costs to dismantle and remove the underlying asset or to restore the underlying asset or the site on which it is located, less any lease incentives received.

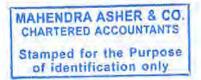
The ROU is subsequently depreciated using the straight-line method from the commencement date to the end of the lease term.

**The lease liability** is initially measured at the present value of the lease payments that are not paid at the commencement date, discounted using the interest rate implicit in the lease or, if that rate cannot be readily determined, and company's incremental borrowing rate. Generally, the company uses its incremental borrowing rate as the discount rate.

The lease liability is measured at amortised cost using the effective interest method, except those which is payable other than functional currency which is measured at fair value through P&L. It is remeasured when there is a change in future lease payments arising from a change in an index or rate, if there is a change in the company's estimate of the amount expected to be payable under a residual value guarantee, or if company changes its assessment of whether it will exercise a purchase, extension or termination option.

When the lease liability is remeasured in this way, a corresponding adjustment is made to the carrying amount of the ROU, or is recorded in Statement of Profit or Loss if the carrying amount of the right-of-use asset has been reduced to zero.

The company presents ROU separately and lease liabilities in 'Financial Liabilities' in the Balance Sheet.



#### Short-term leases and leases of low-value assets

The Company has elected not to recognise ROU and lease liabilities for short term leases that have a lease term of 12 months or lower. The Company recognises the lease payments associated with these leases as an expense over the lease term.

#### Under Ind AS 17

In the comparative period, Leases were classified as finance leases whenever the terms of the lease transfer substantially all the risks and rewards of ownership to the lessee. All other leases are classified as Operating Leases.

**Operating Lease:** Lease rentals are charged or recognised in the Statement of Profit and Loss on a straightline basis over the lease term, except where the payment are structured to increase in line with expected general inflation to compensate for the expected inflationary cost increase.

**Finance Lease:** Assets held under finance leases are recognised as assets of the Company at their fair value at the inception of the lease or, if lower, at the present value of the minimum lease payments. The corresponding liability to the lessor is included in the Balance Sheet as a finance lease obligation. Lease payments are apportioned between finance charges and reduction of the lease obligation so as to achieve a constant rate of interest on the remaining balance of the liability. Finance charges are charged to the Statement of Profit and Loss, unless they are directly attributable to qualifying assets, in which case they are capitalised in accordance with the Company's policy on borrowing costs.

#### (o) Employee benefits:

#### Gratuity

The gratuity, a defined benefit plan, payable to the employees is based on the Employees' service and last drawn salary at the time of the leaving of the services of the Company and is in accordance with the Rules of the Company for payment of Gratuity. Liability with regards to gratuity plan is determined using the projected unit credit method, with actuarial valuations being carried out by a qualified independent actuary at the end of each annual reporting period. Re-measurement, comprising actuarial gains and losses, the effect of the changes to the asset ceiling (if applicable) and the return on plan assets (excluding net interest), is reflected immediately in the Balance Sheet with a charge or credit recognised in Other Comprehensive Income (OCI) in the period in which they occur. Re-measurement recognised in OCI is reflected immediately in retained earnings and will not be reclassified to Statement of Profit and Loss. Past service cost is recognised in the Statement of Profit and Loss. Defined benefit costs are categorised as follows:

 service cost (including current service cost, past service cost, as well as gains and losses on curtailments and settlements);

- net interest expense or income; and
- re-measurement

The present value of the defined benefit plan liability is calculated using a discount rate which is determined by reference to market yields at the end of the reporting period on government bonds.

The defined benefit obligation recognised in the Balance Sheet represents the actual deficit or surplus in the Company's defined benefit plans. Any surplus resulting from this calculation is limited to the present value of any economic benefits available in the form of refunds from the plans or reductions in future contributions to the plans.

#### **Provident Fund**

The eligible employees of the Company are entitled to receive benefits in respect of provident fund, which is a defined benefit plan, for which both the employees and the Company make monthly contributions at a specified percentage of the covered employees' salary. The contributions as specified under the law are made to the approved provident fund which is set up by the Company. The Company is liable for annual contributions and any shortfall in the fund assets based on the government specified minimum rates of return and recognises such contributions and shortfall, if any, as an expense in the year incurred.

#### Other employee benefits

A liability is recognised for benefits accruing to employees in respect of wages and salaries, annual leave and sick leave in the period the related service is rendered.

Liabilities recognised in respect of short-term employee benefits are measured at the undiscounted amount of the benefits expected to be paid in exchange for the related service.

Liabilities recognised in respect of other long-term employee benefits are measured using the projected unit credit method by a qualified independent actuary at the end of each annual reporting period, at the present value of the estimated future cash outflows expected to be made by the Company in respect of services provided by employees up to the reporting date. Re-measurement gains / losses are recognised in the Statement of Profit and Loss in the period in which they arise.

#### (p) Income Taxes:

In UAE and Bahrain there is no corporate taxation. Income Tax expenses comprise current tax and deferred tax charge or credit.

Current income tax relates to Bangladesh as under:


#### **Current Tax**

As per the applicable tax law, the Company has to pay tax at the rate applicable to it subject to a minimum tax which is higher of (a) regular tax calculated on the income from regular sources or (b) at the rate of 0.6% of total gross receipts or (c) tax deducted at export stage for cement export and at the time of sale u/s 52 and 53BBBB (as covered u/s 82C). As regular tax calculated on the income from regular sources is higher, we have considered the regular tax calculated on the income from regular sources as tax expenses during the income year.

Emirates Power Company Limited has been exempted from tax on its profits and gain from business for fifteen years with effect from the commencement of commercial production vide SRO no. 113-Ain/99 dated 26 May 1999 issued by Bangladesh Government under Private Sector Power Generation Policy of Bangladesh. By virtue of this facility the Company will enjoy exemption from income tax up to 31 May 2020.

#### Deferred Tax

Deferred Tax is recognised, on all temporary differences at the reporting date between the tax base of assets and liabilities and their carrying amounts for financial reporting purposes. Deferred tax assets and liabilities are measured at the tax rates that are expected to be applied to the temporary differences when they reverse, based on the laws that have been enacted or substantively enacted at the reporting date. Tax relating to items recognised directly in equity or OCI is recognised in equity or OCI and not in the Statement of Profit and Loss. MAT Credits are in the form of unused tax credits that are carried forward by the Company for a specified period of time, hence it is grouped with Deferred Tax Asset. MAT is recognised as an asset



only when and to the extent there is convincing evidence that the Company will pay normal income tax during the specified period,

Current tax assets and current tax liabilities are offset when there is a legally enforceable right to set off the recognised amounts and there is an intention to settle the asset and the liability on a net basis. Deferred tax assets and deferred tax liabilities are offset when there is a legally enforceable right to set off current tax assets against current tax liabilities; and the deferred tax assets and the deferred tax liabilities relate to income taxes levied by the same taxation authority.

A deferred tax asset is recognised to the extent that it is probable that future taxable profits will be available against which the temporary difference can be utilised. Deferred tax assets are reviewed at each reporting date and are recognised / reduced to the extent that it is probable / no longer probable respectively that the related tax benefit will be realised.

#### (q) Earnings Per Share:

Basic Earnings Per Share ("EPS") is computed by dividing the net profit / (loss) after tax for the year attributable to the equity shareholders by the weighted average number of equity shares outstanding during the year.

For the purpose of calculating diluted earnings per share, net profit/(loss) after tax for the year attributable to the equity shareholders and the weighted average number of equity shares outstanding during the year are adjusted for the effects of all dilutive potential equity shares.

#### (r) Foreign Currency transactions:

Transactions in currencies other than the Company's functional currency (i.e. foreign currencies) are recognised at the rates of exchange prevailing at the dates of the transactions. At the end of each reporting period, monetary items denominated in foreign currencies are translated at the rates prevailing at that date. Non-monetary items carried at fair value that are denominated in foreign currencies are translated at the rates prevailing at the date when the fair value was determined. Non-monetary items that are measured in terms of historical cost in a foreign currency are translated using the exchange rate as at the date of initial transactions.

Exchange differences on monetary items are recognised in the Statement of Profit and Loss in the period in which they arise except for:

• exchange differences on foreign currency borrowings relating to assets under construction for future productive use, which are included in the cost of those assets when they are regarded as an adjustment to interest costs on those foreign currency borrowings;

• Exchange differences relating to qualifying effective cash flow hedges and qualifying net investment hedges in foreign operations which are recognised in OCI.

#### (s) Foreign operations:

The assets and liabilities of foreign operations including goodwill and fair value adjustments arising on acquisition are translated into AED, the functional currency of the Company, at the exchange rates at the reporting date. The income and expenses of foreign operations are translated into INR at the exchange rates at the dates of the transactions or an average rate if the average rate approximates the actual rate at the date of the transaction. Exchange differences are recognized in OCI and accumulated in equity (as exchange differences on translating the financial statements of a foreign operation), except to the extent that the exchange differences are allocated to NCI.

When a foreign operation is disposed of in its entirety or partially such that control, significant influence or joint control is lost, the cumulative amount of exchange differences related to that foreign operation recognized in OCI is reclassified to Statement of Profit and Loss as part of the gain or loss on disposal. If the

Group disposes of part of its interest in a subsidiary but retains control, then the relevant proportion of the cumulative amount is re-allocated to NCI. When the Group disposes of only a part of its interest in an associate or a joint venture while retaining significant influence or joint control, the relevant proportion of the cumulative amount is reclassified to Statement of Profit and Loss.

#### (t) Financial Instruments:

Financial assets and financial liabilities are recognised when a Company becomes a party to the contractual provisions of the instruments.

#### Initial Recognition:

Financial assets and financial liabilities are initially measured at fair value. Transaction costs that are directly attributable to the acquisition or issue of financial assets and financial liabilities (other than financial assets and financial liabilities at fair value through profit or loss and ancillary costs related to borrowings) are added to or deducted from the fair value of the financial assets or financial liabilities, as appropriate, on initial recognition. Transaction costs directly attributable to the acquisition of financial liabilities at fair value through profit or loss are charged to the Statement of Profit and Loss over the tenure of the financial assets or financial liabilities.

#### **Classification and Subsequent Measurement: Financial Assets**

The Company classifies financial assets as subsequently measured at amortised cost, Fair Value through Other Comprehensive Income ("FVOCI") or Fair Value through Profit or Loss ("FVTPL") on the basis of following:

- the entity's business model for managing the financial assets and
- the contractual cash flow characteristics of the financial asset.

#### Amortised Cost:

A financial asset shall be classified and measured at amortised cost if both of the following conditions are met:

• the financial asset is held within a business model whose objective is to hold financial assets in order to collect contractual cash flows and

• the contractual terms of the financial asset give rise on specified dates to cash flows that are solely payments of principal and interest on the principal amount outstanding.

In case of financial assets classified and measured at amortised cost, any interest income, foreign exchange gains or losses and impairment are recognised in the Statement of Profit and Loss.

#### Fair Value through OCI:

A financial asset shall be classified and measured at fair value through OCI if both of the following conditions are met:

 the financial asset is held within a business model whose objective is achieved by both collecting contractual cash flows and selling financial assets and

• the contractual terms of the financial asset give rise on specified dates to cash flows that are solely payments of principal and interest on the principal amount outstanding.

MAHENDRA ASHER & CO. CHARTERED ACCOUNTANTS Stamped for the Purpose of identification only

#### Fair Value through Profit or Loss:

A financial asset shall be classified and measured at fair value through profit or loss unless it is measured at amortised cost or at fair value through OCI.

All recognised financial assets are subsequently measured in their entirety at either amortised cost or fair value, depending on the classification of the financial assets.

For financial assets at FVTPL, net gains or losses, including any interest or dividend income, are recognised in the Statement of Profit and Loss.

#### **Classification and Subsequent Measurement: Financial liabilities**

Financial liabilities are classified as either financial liabilities at FVTPL or 'other financial liabilities'.

#### Financial Liabilities at FVTPL:

Financial liabilities are classified as at FVTPL when the financial liability is held for trading or is a derivative (except for effective hedge) or are designated upon initial recognition as FVTPL.

Gains or Losses, including any interest expense on liabilities held for trading are recognised in the Statement of Profit and Loss.

#### Other Financial Liabilities:

Other financial liabilities (including borrowings and trade and other payables) are subsequently measured at amortised cost using the effective interest method.

The effective interest rate is the rate that exactly discounts estimated future cash payments (including all fees and points paid or received that form an integral part of the effective interest rate, transaction costs and other premiums or discounts) through the expected life of the financial liability, or (where appropriate) a shorter period, to the amortised cost on initial recognition.


Interest expense (based on the effective interest method), foreign exchange gains and losses, and any gain or loss on de-recognition is recognised in the Statement of Profit and Loss.

#### Impairment of financial assets:

Expected credit losses are recognized for all financial assets subsequent to initial recognition other than financials assets in FVTPL category. For financial assets other than trade receivables, as per Ind AS 109, the Company recognises 12 month expected credit losses for all originated or acquired financial assets if at the reporting date the credit risk of the financial asset has not increased significantly since its initial recognition. The expected credit losses are measured as lifetime expected credit losses if the credit risk on financial asset increases significantly since its initial recognition.

The Company's trade receivables do not contain significant financing component and as per simplified approach, loss allowances on trade receivables are measured using provision matrix at an amount equal to life time expected losses i.e. expected cash shortfall.

The impairment losses and reversals are recognised in Statement of Profit and Loss.



#### De-recognition of financial assets and financial liabilities:

The Company derecognises a financial asset when the contractual rights to the cash flows from the asset expire, or when it transfers the financial asset and substantially all the risks and rewards of ownership of the asset to another party. If the Company neither transfers nor retains substantially all the risks and rewards of ownership and continues to control the transferred asset, the Company recognises its retained interest in the asset and an associated liability for amounts it may have to pay. If the Company retains substantially all the risks and rewards of ownership of a transferred financial asset, the Company continues to recognise the financial asset and also recognises an associated liability for amounts it has to pay.

On derecognition of a financial asset, the difference between the asset's carrying amount and the sum of the consideration received and receivable and the cumulative gain or loss that had been recognised in OCI and accumulated in equity is recognised in the Statement of Profit and Loss.

The Company de-recognises financial liabilities when and only when, the Company's obligations are discharged, cancelled or have expired. The difference between the carrying amount of the financial liability de-recognised and the consideration paid and payable is recognised in the Statement of Profit and Loss.

#### Financial Guarantee Contract Liabilities

Financial Guarantee Contract Liabilities are disclosed in financial statements in accordance with Ind AS 37 - Provisions, Contingent Liabilities and Contingent Assets.

#### (u) Cash and cash equivalents:

Cash and cash equivalents in the Balance Sheet comprise cash at bank and in hand and short-term deposits with banks that are readily convertible into cash which are subject to insignificant risk of changes in value and are held for the purpose of meeting short-term cash commitments.

#### (v) Financial liabilities and equity instruments:

#### Classification as debt or equity

Debt and equity instruments issued by the Company are classified as either financial liabilities or as equity in accordance with the substance of the contractual arrangements and the definitions of a financial liability and an equity instrument.

#### Equity instruments

An equity instrument is any contract that evidences a residual interest in the assets of an entity after deducting all of its liabilities. Equity instruments issued by a Company are recognised at the proceeds received.

#### (w) Derivative financial instruments:

The Company enters into derivative financial instruments viz. foreign exchange forward contracts, interest rate swaps and cross currency swaps to manage its exposure to interest rate, foreign exchange rate risks and commodity prices. The Company does not hold derivative financial instruments for speculative purposes.

Derivatives are initially recognised at fair value at the date the derivative contracts are entered into and are subsequently re-measured to their fair value at the end of each reporting period. The resulting gain or loss is recognised in profit or loss immediately excluding derivatives designated as cash flow hedge.

MAHENDRA ASHER & CO. CHARTERED ACCOUNTANTS Stamped for the Purpose of identification only

#### (x) Hedge accounting:

The Company designates certain hedging instruments in respect of foreign currency risk, interest rate risk and commodity price risk as cash flow hedges. At the inception of the hedge relationship, the entity documents the relationship between the hedging instrument and the hedged item, along with its risk management objectives and its strategy for undertaking various hedge transactions. Furthermore, at the inception of the hedge and on an ongoing basis, the Company documents whether the hedging instrument is highly effective in offsetting changes in fair values or cash flows of the hedged item attributable to the hedged risk.

The effective portion of changes in the fair value of the designated portion of derivatives that qualify as cash flow hedges is recognised in OCI and accumulated under equity. The gain or loss relating to the ineffective portion is recognised immediately in profit or loss.

Amounts previously recognised in OCI and accumulated in equity relating to effective portion as described above are reclassified to Statement of Profit or Loss in the periods when the hedged item affects the Statement of Profit or Loss, in the same line as the recognised hedged item. However, when the hedged forecast transaction results in the recognition of a non-financial asset or a non-financial liability, such gains and losses are transferred from equity and included in the initial measurement of the cost of the non-financial asset or non-financial liability.

Hedge accounting is discontinued prospectively when the hedging instrument expires or is sold, terminated, or exercised, or when it no longer qualifies for hedge accounting. Any gain or loss recognised in OCI and accumulated in equity at that time remains in equity and is recognised when the forecast transaction is ultimately recognised in the Statement of Profit and Loss. When a forecast transaction is no longer expected to occur, the gain or loss accumulated in equity is recognised immediately in the Statement of Profit and Loss.

#### (y) Segment Reporting: Identification of Segments:

An operating segment is a component of the Company that engages in business activities from which it may earn revenues and incur expenses, whose operating results are regularly reviewed by the company's Chief Operating Decision Maker ('CODM") to make decisions for which discrete financial information is available. Based on the management approach as defined in Ind AS 108, the CODM evaluates the Company's performance and allocates resources based on an analysis of various performance indicators by business segments and geographic segments.

#### (z) Goodwill:

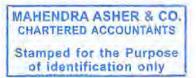
Goodwill arising out of Consolidation of financial statements of subsidiaries are tested for impairment at each reporting date.

#### (aa) Discontinued Operations:

A discontinued operation is a component of the Group's business, the operations and cashflows of which can be clearly distinguished from those of the rest of the Group and which represents a separate major line of business or geographical area of operations and

- Is a part of single coordinated plan to dispose of a separate major line of business or geographical area of operations; or

Is a subsidiary acquired exclusively with a view to re-sale.



Classification as a discontinued operation occurs upon disposal or when the operation meets the criteria to be classified as held for sale, if earlier.

When an operation is classified as a discontinued operation, the comparative Statement of Profit and Loss is represented as if the operation had been discontinued from the start of the comparative period.

#### Note 1(B) Critical accounting judgments and key sources of estimation uncertainty:

The preparation of the Company's financial statements requires management to make judgments, estimates and assumptions that affect the reported amounts of revenues, expenses, assets and liabilities, and the accompanying disclosures, and the disclosure of contingent liabilities. Uncertainty about these assumptions and estimates could result in outcomes that require a material adjustment to the carrying amount of assets or liabilities affected in future periods.

#### (a) Critical judgments in applying accounting policies:

In the process of applying the Company's accounting policies, management has made the following judgments, which have the most significant effect on the amounts recognised in the consolidated financial statements.

#### (i) Classification of Lease Ind AS 116:


The Company evaluates if an arrangement qualifies to be a lease as per the requirements of Ind AS 116. Identification of a lease requires significant judgment. The Company uses significant judgment in arriving at the applicable discount rate. The Company determines the lease term as the non-cancellable period of a lease, together with both periods covered by an option to extend the lease if the Company is reasonably certain to exercise that option; and periods covered by an option to terminate the lease if the Company is reasonably certain not to exercise that option. In assessing whether the Company is reasonably certain to exercise an option to extend a lease, or not to exercise an option to terminate a lease, it considers all relevant facts and circumstances that create an economic incentive for the Company to exercise the option to extend the lease. The discount rate is generally based on the incremental borrowing rate specific to the lease being evaluated or for a group of leases with similar characteristics.

#### (b) Key assumptions:

The key assumptions concerning the future and other key sources of estimation uncertainty at the reporting date, that have a significant risk of causing a material adjustment to the carrying amounts of assets and liabilities within the next financial year, are described below. The Company based its assumptions and estimates on parameters available when the financial statements were prepared. Existing circumstances and assumptions about future developments, however, may change due to market changes or circumstances arising that are beyond the control of the Company. Such changes are reflected in the assumptions when they occur.

#### (i) Useful Lives of Property, Plant & Equipment and Intangible Assets:

The Company uses its technical expertise along with historical and industry trends for determining the economic life of an asset/component of an asset. The useful lives are reviewed by management periodically and revised, if appropriate. In case of a revision, the unamortised depreciable amount is charged over the remaining useful life of the assets.



#### (ii) Fair value measurement of financial instruments:

When the fair values of financial assets and financial liabilities recorded in the balance sheet cannot be measured based on quoted prices in active markets, their fair value is measured using valuation techniques including the Discounted Cash Flow model. The inputs to these models are taken from observable markets where possible, but where this is not feasible, a degree of judgment is required in establishing fair values. Judgments include considerations of inputs such as liquidity risk, credit risk and volatility.

#### (iii) Defined benefit plans:

The cost of the defined benefit gratuity plan and the present value of the gratuity obligation are determined using actuarial valuations. An actuarial valuation involves making various assumptions that may differ from actual developments in the future. These include the determination of the discount rate, future salary increases and mortality rates. Due to the complexities involved in the valuation and its long-term nature, a defined benefit obligation is highly sensitive to changes in these assumptions. All assumptions are reviewed at each reporting date.

#### (iv) Share-based payments:

The Company measures the cost of cash-settled transactions with employees using Binomial tree model to determine the fair value of the liability incurred on the grant date. Estimating fair value for share-based payment transactions requires determination of the most appropriate valuation model, which is dependent on the terms and conditions of the grant.

This estimate also requires determination of the most appropriate inputs to the valuation model including the expected life of the share option, volatility and dividend yield and making assumptions about them.

The assumptions and models used for estimating fair value for share-based payment transactions are disclosed in Note 45.

#### 35) Principles of Consolidation:

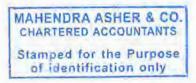
These Consolidated Financial Statements (CFS) are prepared on the following basis in accordance with Ind AS on "Consolidated Financial Statements" (Ind AS – 110), and "Disclosure of interests in other entities" (Ind AS – 112), specified under Section 133 of the Companies Act, 2013.

#### (i) Subsidiaries

Subsidiaries are entities controlled by the company. The company controls an entity when it is exposed to, or has rights to, variable returns from its involvement with the entity and has the ability to affect those returns through its power over the entity. The financial statements of subsidiaries are included in the consolidated financial statements from the date on which controls commences until the date on which control ceases.

#### (ii) Non-controlling interest (NCI)

NCI are measured at their proportionate share of the acquiree's net identifiable assets at the date of acquisition. Changes in the company's equity interest in a subsidiary that do not result in a loss of control are accounted for as equity transactions.



#### (iii) Loss of control

When the company loses control over a subsidiary, it derecognizes the assets and liabilities of the subsidiary, and any related NCI and other components of equity. Any interest retained in the former subsidiary is measured at fair value at the date the control is lost. Any resulting gain or loss is recognized in profit or loss.

#### (iv) Transactions eliminated on consolidation

The financial statements of the Company, its Subsidiaries and Associates used in the consolidation procedure are drawn upto the same reporting date i.e. March 31, 2020.

The financial statements of the Company and its subsidiary companies are combined on a line-by-line basis by adding together the book values of like items of assets, liabilities, income and expenses. Intra- company balances and transactions, and any unrealized income and expenses arising from intra-group transactions, are eliminated. Unrealized losses are eliminated in the same way as unrealized gains, but only to the extent that there is no evidence of impairment. The Company follows uniform accounting policies for like transactions and other events in similar circumstances.

The Consolidated Financial Statements are comprised of the financial statements of the members of the Group as under:

Name of the Company	Principal Place of Business	% Shareholding and Voting Power	
		As at 31 Mar 20	As at 31 Mar 19
(A) Subsidiary Companies:			
i) Arabian Cement Industry L.L.C.@	U.A.E	100%	100%
ii) Star Cement Co. L.L.C., RAK @	U.A.E	100%	100%
iii) Star Cement Co. L.L.C., Dubai @	U.A.E	100%	100%
iv) Al Nakhla Crusher Co. L.L.C. @	U.A.E	100%	100%
<ul> <li>v) UltraTech Cement Bahrain Co. WLL (Formerly known as Arabian Gulf Cement Co. WLL)#</li> </ul>	Bahrain	100%	100%
vi) Emirates Cement Bangladesh Ltd (upto 5 Dec 2019)*	Bangladesh	-	100%
vii) Emirates Power Company Ltd (upto 5 Dec 2019)*	Bangladesh	-	100%
viii) Awam Minerals LLC, Oman (upto 1 Dec 2019)	Oman	-	37%

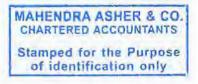
@ 51% held by nominee as required by local law for beneficial interest of the company

# 1 shares held by nominee for the beneficial interest of the company (to comply with minimum no. of shareholders)

\*Previous year, 10 shares held by nominee or the beneficial interest of the company (to comply with minimum no. of shareholders).

Notes on Accounts of the financial statements of the Company and its Subsidiaries are set out in their respective financial statements.

**36) Goodwill on Consolidation:** Goodwill represents the cost of acquired business as at the date of acquisition of the business in excess of the Group's interest in the net fair value of the identifiable assets, liabilities and contingent liabilities of the acquiree. When the net fair value of the identifiable assets, liabilities and contingent liabilities acquired exceeds the cost of the business acquisition, the bargain purchase excess is recognised, after reassessing the fair value of net assets acquired, in the capital reserve, Goodwill is measured at cost less accumulated impairment losses. Goodwill is tested for impairment annually or when the events or circumstances indicate that the implied fair value goodwill is less than its carrying amount.



#### UltraTech Cement Middle East Investments Limited And Its Subsidiaries

#### Accounting Policies and Notes to Consolidated Financial Statements

#### 37) Deconsolidation of ECBL, EPCL & AWAM Minerals

During the year, the Company divested its entire shareholding in Emirates Cement Bangladesh Limited ("ECBL") and Emirates Power Company Limited ("EPCL") to Heidelberg Cement Bangladesh Limited at a final Enterprise Value equivalent to USD 30.2 Million (INR 214 crores) and included the gain on divestment of INR 8.96 crores shown under gain on sale of discontinued operations in Statement of Profit or loss.

The Company also sold its 37% stake in Awam Minerals LLC on December 1, 2019 for INR 22 crores at a profit of INR 14.17 crores.

#### 38) Contingent Liabilities (to the extent not provided for) (Ind AS 37):

There are no contingent liabilities as on 31<sup>st</sup> Mar 2020.

#### 39) Capital and other commitments:

Estimated amount of contracts remaining to be executed on capital account, not provided for (net of advances) INR 4.06 crores (previous year INR 20.78 crores).

#### 40) Employee Benefits (Ind AS 19):

#### (A) Defined Benefit Plans:

#### (a) Gratuity:

The gratuity payable to employees is based on the employee's service and last drawn salary at the time of leaving the services of the Group and is in accordance with the Rules of the Group for payment of gratuity.

#### **Inherent Risk**

The plan is defined benefit in nature which is sponsored by the Group and hence it underwrites all the risks pertaining to the plan. In particular, this exposes the Group to actuarial risk such as adverse salary growth, change in demographic experience, inadequate return on underlying plan assets. This may result in an increase in cost of providing these benefits to employee in future. Since the benefits are lump sum in nature the plan is not subject to any longevity risks.

SL	Particulars	As at March 31, 2020	₹ in Crores INI As at March 31, 2019	
		Gratuity (Others)	Gratuity (Others)	
	Change in defined benefit obligation			
(i)	Balance at the beginning of the year	25.12	21.44	
	Related to discontinued operations	(2.71)	-	
	Adjustment of:	-	-	
	Current Service Cost	2.55	3,13	

Stamped for the Purpose of identification only

- 4 S -

		······	
		As at	As at
SL	Particulars	March 31, 2020	March 31, 2019
		Gratuity (Others)	Gratuity (Others)
	Past Service cost		0.67
	Interest Cost	1.17	0.89
	Actuarial (gains) losses recognised in Other	_	-
	Comprehensive Income:		
	- Change in Financial Assumptions	(5.13)	(1.82)
	- Change in Demographic Assumptions	(0.03)	-
	- Experience Changes	0.04	0.66
	Exchange rate variance	2.05	1.31
	Benefits Paid	(0.54)	(1.16)
	Balance at the end of the year	22.52	25.12
(ii)	Net Asset / (Liability) recognised in the Balance Sheet		
	Present value of Defined Benefit Obligation	(22.52)	(25.12)
	Net Asset / (Liability) in the Balance Sheet	(22.52)	(25.12)
(iii)	Expenses recognised in the Consolidated Statement of Profit and Loss		
	Current Service Cost	2.55	3.13
	Past Service cost	-	0.67
	Interest Cost	1.17	0.89
	Related to discontinued operations	-	(1.01)
	Total Expense	3.72	3.68
	Less: Trf to Pre-operative Expenses		
(iv)	Re-measurements recognised in Other Comprehensive Income (OCI):		
	Changes in Financial Assumptions	(5.13)	(1.87)
	Change in Demographic Assumptions	(0.03)	-
	Experience Adjustments	0.04	0.47
	Related to discontinued operations	-	0.23
	Amount recognised in Other Comprehensive Income (OCI):	(5.12)	(1.17)
(v)	Maturity profile of defined benefit obligation:		
	Within the next 12 months	4.22	3.19
	Between 1 and 5 years	5.41	5.78
	Between 5 and 10 years	6.23	7.89
	10 Years and above	21.35	28.17
	Sensitivity analysis for significant assumptions:*		
	Increase/(Decrease) on present value of defined benefits obligation at the end of the	1	
	year		
	1% increase in discount rate	(1.68)	(2.13)
	1% decrease in discount rate	1.95	2.48
	1% increase in salary escalation rate	1.98	2.45
	1% decrease in salary escalation rate	(1.74)	(2.14)
	1% increase in employee turnover rate	0,42	0.05
	1% decrease in employee turnover rate	(0.47)	(0.07)
(vi)	The major categories of plan assets as a percentage of total plan		

MAHENDRA ASHER & CO. CHARTERED ACCOUNTANTS Stamped for the Purpose of identification only ų.

SL	Particulars	As at March 31, 2020	As at March 31, 2019
		Gratuity (Others)	Gratuity (Others)
	Insurer Managed Funds		NA
	Total		
(vii)	Actuarial Assumptions:		
	Discount Rate (p.a.)	5.00%-6.75%	5.00%-7.63%
	Turnover Rate	2.85%-3.15%	3.30%-12.00%
	Mortality tables	UK Mortality Table AM92 [UK]	UK Mortality Table AM92 [UK] & Indian Assured Lives Mortality (2006-08)
	Salary Escalation Rate (p.a.)	3.00%	5.50%-8.50%
	Retirement age :		
	Management -	60-60	60-60
	Non-Management-	58-58	58-60
(viii)	Weighted Average duration of Defined benefit obligation	6.45-10.14	6.52-11.86

\* These Sensitivities have been calculated to show the movement in defined benefit obligation in isolation and assuming there are no other changes in market conditions at the accounting date. There have been no changes from the previous periods in the methods and assumptions used in preparing the sensitivity analyses.

#### (xi) Salary Escalation Rate:

The estimates of future salary increases are considered taking into account inflation, seniority, promotion and other relevant factors.

(A) Amount recognised as an expense in respect of Compensated Absences is **INR 2.06 crores**. (Previous Year INR 0.97 Crores.)

(B) Amount recognised as expense for other long term employee benefits is **INR 3.73 Crores**. (Previous Year INR 3.68 Crores)

#### 41) Segment Reporting (Ind AS 108):

The Company is exclusively engaged in the business of cement and cement related products. As per Ind AS 108 "Operating Segments", specified under Section 133 of the Companies Act, 2013, there are no reportable operating segments applicable to the company. The Company's revenue from continuing operations from external customers by location of operations and information about its non-current assets by location of assets are detailed below.

			Amount in	INR Crores
	Revenue from Custor		Non-Current	Assets
Particulars	Year Ended	Year Ended	As at	As at
	31-March-20	31-Mar-19	31-Mar-20	31-Mar-19
UAE (Country of Domicile)	791.31	747.54	2,224.98	2,021.17
Others	325.10	357.92	264.71	291.08
Total	1115.41	1105.46	2,489.69	2,312.25

MAHENDRA ASHER & CO. CHARTERED ACCOUNTANTS Stamped for the Purpose of identification only

#### 42) Related party disclosures (Ind AS 24):

#### Names of Related Parties with whom transactions were carried out during the year:

Name of Related Party	Relationship	
Ultra Tech Cement Limited	Holding Company	
PT UltraTech Mining Indonesia	Fellow Subsidiary	
Star Super Cement Industries LLC(Formerly Binani Cement Factory LLC)	Holding Company's Subsidiary's Subsidiary	
AWAM Minerals	Associate Company(until 1 <sup>st</sup> Dec 2019)	
UltraTech Cement Lanka (Pvt.) Ltd.	Holding Company`s Subsidiary`s Subsidiary	
Mr. Pramod Rajgaria	Key Management Personnel (KMP)	
Mr. Vinod Kumar Damani	Key Management Personnel (KMP)	

### a) The following transactions were carried out with the related parties in the ordinary course of business:

		Amount in Crores INR
Nature of Transactions/ Relationship	Year Ended	Year Ended
	March 31, 2020	March 31, 2019
Sale of Goods:		
Star Super Cement Industries LLC	42.08	1.80
UltraTech Cement Lanka (Pvt.) Ltd.	12.66	-
Purchase of Goods:		
Star Super Cement Industries LLC	10.82	-
Recharge of Expenses:		
Ultra Tech Cement Limited	0.02	-
Interest Expense:		
PT UltraTech Cement Indonesia	-	0.10
Rendering of Services:		
Star Super Cement Industries LLC	3.58	-
Receiving of Services:		
КМР	3.29	3.14

#### b) Outstanding balances:

Nature of Transactions/ Relationship	As at	As at
	March 31, 2020	March 31, 2019
Trade Receivable:		
Holding Company's Subsidiary (Star Super Cement Industries LLC)	4.96	1.80
Other Financial Liabilities:		
UltraTech Cement Ltd	0.02	-
Fellow Subsidiary (PT UltraTech Cement Indonesia)	3.38	3.09

#### c) Compensation of key management personnel of the Company:

# Amount in INR Crores Year Ended Nature of Transactions/ Relationship March 31, 2020 March 31, 2019 Short-term employee benefits 1.03 0.60

ψ.

#### Terms and Conditions of transactions with Related Parties:

The sales to and purchases from related parties are made in the normal course of business and on terms equivalent to those that prevail in arm's length transactions. Outstanding balances at the year-end are unsecured and interest free and settlement occurs in cash. There have been no guarantees provided or received for any related party receivables or payables.

For the year ended March 31 2020, the Company has recorded impairment of receivables amounting to **INR 6.24 crores** relating to amounts owed by Awam minerals LLC. This assessment is undertaken each financial year through examining the financial position of the related party and the market in which the related party operates.

13) Earnings per Share (EPS) (Ind AS 33):	Amount in INR Crores		
D-Manlear	Year Ended		
Particulars	March 31, 2020	March 31, 2019	
(A) Basic EPS:			
(i) Net Profit attributable to Equity Shareholders	65.15	80.22	
(ii) Weighted average number of Equity Shares outstanding (Nos.)	25,128,890	25,128,890	
Basic EPS (in INR) (i)/(ii)	25.93	31.92	
(B) Diluted EPS:			
(i) Weighted average number of Equity Shares Outstanding(Nos.)	25,128,890	25,128,890	
(ii) Weighted average number of Equity Shares Outstanding for calculation of Dilutive EPS (i+ii) (Nos,)	25,128,890	25,128,890	
Diluted EPS (in INR) {(A) (i)} / (iii)	25.93	31.92	

### 44) Auditors' remuneration including remuneration for Subsidiaries' Auditors (excluding VAT) and expenses:

	Amo	ount in INR Crores	
	Year Ended		
Particulars	March 31, 2020	March 31, 2019	
(a) Statutory Auditors:			
Audit fees (including quarterly Limited Review)	0.97	0.95	
Fees for other services	0.03	0.01	
Tax audit fees	0.07	0.07	

#### 45) Employee Share based payment

(A) Employee Stock Option Scheme (ESOS 2018) including Stock options, Restricted Stock Units (RSU) and Stock Appreciation Rights Scheme–2018 (SAR 2018) including Stock options and RSU

De etievie ve	Tranche I (SAR, 2018)		
Particulars	RSU	Stock Options	
Nos. of Options	1,084	3,924	
Vesting Plan	100% on 18.12.2021	Graded Vesting - 25% every year after 1 year from date of grant, subject to achieving performance targets	
Exercise Period	3 Years from the date of Vesting	3 Years from the date of Vesting	
Grant Date	18.12.2018	18.12.2018	

#### UltraTech Cement Middle East Investments Limited And Its Subsidiaries

#### Accounting Policies and Notes to Consolidated Financial Statements

Particulars	Tranche I (SAR, 2018)		
Paruculars	RSU	Stock Options	
Exercise Price (in INR per share)	10	4,009.30	
Fair Value on the date of Grant of Option (in INR per share)	3,946	1,539	
Method of Settlement	Cash	Cash	

### (B) Movement of Options Granted including RSU along with weighted average exercise price (WAEP):

The Company has granted 4,722 SAR to its employees during the previous year with a weighted average exercise price of INR 4,009 per share and weighted average fair value of INR 1,539 per share. The weighted average remaining contractual life for SAR is 5.33 years.

#### (c) Fair Valuation:

The fair value of options has been done by an independent firm of Chartered Accountants on the date of grant using the Black-Scholes Model.

The Key assumptions in the Binomial Tree Model for calculating fair value as on the date of grant:

	(a) for mode prace		
1.	Risk Free Rate	7.47% (Tranche I)	
2.	Option Life	<ul> <li>(a) For Options - Vesting period (1 Year) + Average of exercise period</li> <li>(b) For RSU - Vesting period (3 Years) + Average of exercise period</li> </ul>	
3.	Expected Volatility*	Tranche-I: 0.24,	
4.	Dividend Yield	Tranche -I: 0.46%	

#### (a) For ESOS - SAR - 2018:


\*Expected volatility on the Company's stock price on National Stock Exchange based on the data commensurate with the expected life of the options/RSU's up to the date of grant.

#### (D) Details of Liabilities arising from Company's cash settled share based payment transactions:

	Am	ount in Crores INR
Particulars	March 31, 2020	March 31, 2019
Other non-current liabilities	0.40	0.08
Other current liabilities	0.15	0.04
Total carrying amount of liabilities	0.55	0.12

#### 46) A) Classification of Financial Assets and Liabilities (Ind AS – 107):

		Amount in I	NR Crores
As at		As at	
March 31	March 31, 2019		
Carrying	Fair	Carrying	Fair
Value	Value	Value	Value
0.28	0.28	7.81	7.81
393.01	393.01	421.55	421.55
13.68	13.68	12.59	12.59
159.78	159.78	3.89	3.89
		49.73	49.73
566.75	566.75	495.57	495.57
	March 3:           Carrying Value           0.28           393.01           13.68           159.78	March 31, 2020           Carrying Value         Fair Value           0.28         0.28           393.01         393.01           13.68         13.68           159.78         159.78	March 31, 2020         March 31           Carrying Value         Fair Value         Carrying Value           0.28         0.28         7.81           393.01         393.01         421.55           13.68         13.68         12.59           159.78         159.78         3.89           -         -         -           -         -         -



#### UltraTech Cement Middle East Investments Limited And Its Subsidiaries

Financial liabilities at amortised cost				
Foreign Currency Borrowings	567.48	567.48	1,919.00	1,919.00
Cash Credits/Working Capital Borrowing	17,13	17.13	81.58	81.58
Trade payables	172.54	172.54	110.18	110.18
Other financial liabilities	1517,42	1517.42	10.02	10.02
Fair Value Hedging Instruments:				
Derivative Liability	1.71	1.71		~
Total	2,276.28	2,276.28	2,120.78	2,120.78

#### Accounting Policies and Notes to Consolidated Financial Statements

#### B) Fair Value Measurements (Ind AS 113):

The fair values of the financial assets and liabilities are included at the amount at which the instrument could be exchanged in an orderly transaction in the principal (or most advantageous) market at measurement date under the current market condition regardless of whether that price is directly observable or estimated using other valuation techniques.

The company has established the following fair value hierarchy that categorises the values into 3 levels. The inputs to valuation techniques used to measure fair value of financial instruments are:

Level 1: This hierarchy uses quoted (unadjusted) prices in active markets for identical assets or liabilities.

Level 2: The fair value of financial instruments that are not traded in an active market (For example traded bonds, over the counter derivatives) is determined using valuation techniques which maximize the use of observable market data and rely as little as possible on company specific estimates. The mutual fund units are valued using the closing Net Asset Value. If all significant inputs required to fair value an instrument are observable, the instrument is included in Level 2.

Level 3: If one or more of the significant inputs is not based on observable market data, the instrument is included in Level 3.

		III WIVIGO AITIN	
	Fair Value		
Particulars	As at	As at	
	March 31, 2020	March 31, 2019	
Fair value Hedge Instruments			
Derivative assets – Level 2		49.73	
Fair value Hedge Instruments			
Derivative liability – Level 2	1.71		

The management assessed that cash and bank balances, trade receivables, loans, trade payables, cash credits, commercial papers and other financial assets and liabilities approximate their carrying amounts largely due to the short-term maturities of these instruments.

The following methods and assumptions were used to estimate the fair values:

(a) The fair value of interest rate swaps is calculated as the present value of the estimated future cash flows based on observable yield curves and an appropriate discount factor.

(b) The fair value of the remaining financial instruments is determined using discounted cash flow analysis. The discount rates used is based on management estimates.

#### Financial Risk Management Objectives (Ind AS 107):

The company's principal financial liabilities, other than derivatives, comprises of borrowings, trade and other payables. The main purpose of these financial liabilities is to finance the company's operations. The company's principal financial assets other than derivatives include trade and other receivables, investments and cash and cash equivalents that derive directly from its operations.

in Crores INR

The company's activities expose it to market risk, liquidity risk and credit risk. Company's overall risk management focuses on the unpredictability of financial markets and seeks to minimise potential adverse effects on the financial performance of the company. The company uses derivative financial instruments that are entered to hedge foreign currency risk exposure, interest rate swaps to hedge variable interest rate exposure and commodity fixed price swaps to hedge commodity price risks. Derivatives are used exclusively for hedging purposes and not as trading or speculative instruments.

Ţ

### The several sources of risks which the company is exposed to and their management are given below:

Risk	Exposure Arising From	Measurement	Management
Foreign Currency Risk	Committed commercial transaction Financial asset and Liabilities not denominated in INR &USD	Cash Flow Forecasting Sensitivity Analysis	(a)Forward foreign exchange contracts (b)Foreign currency options (c)Principal only/Currency swaps
Interest Rate Risk	Long Term Borrowings at variable rates	Sensitivity Analysis, Interest rate movements	(a)Interest Rate swaps
Credit Risk	Trade receivables, Investments, Derivative financial instruments, Loans and Bank balances	Aging analysis, Credit Rating	<ul> <li>(a)Credit limit &amp; credit</li> <li>worthiness monitoring,</li> <li>(b)Criteria based approval</li> <li>process</li> </ul>
Liquidity Risks	Borrowings and Other Liabilities	Rolling cash flow forecasts Broker Quotes	(a)Adequate unused credit lines and borrowing facilities
Commodity Price Risk	Movement in prices of commodities mainly Imported Thermal Coal and pet coke	Sensitivity Analysis, Commodity price tracking	(a)Commodity Fixed Prices (b)Swaps/Options

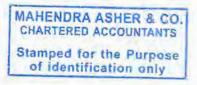
#### I) Market Risk:

Market risk is the risk of loss of future earnings, fair values or future cash flows that may result from a change in the price of a financial instrument. The value of a financial instrument may change as a result of changes in the interest rates, foreign currency exchange rates, commodity prices, equity prices and other market changes that affect market risk sensitive instruments. Market risk is attributable to all market risk sensitive financial instruments including investments and deposits, foreign currency receivables, payables and borrowings.

#### A) Foreign Currency Risk:

Foreign currency risk is the risk of impact related to fair value or future cash flows of an exposure in foreign currency, which fluctuate due to changes in foreign exchange rates. The Company's exposure to the risk of changes in foreign exchange rates relates primarily to the foreign currency borrowings, import of fuels, raw materials & spare parts, capital expenditure, exports of cement and the Company's net investments in foreign subsidiaries.

When a derivative is entered into for the purpose of being a hedge, the Company negotiates the terms of those derivatives to match the terms of the hedged exposure.



#### UltraTech Cement Middle East Investments Limited And Its Subsidiaries

#### Accounting Policies and Notes to Consolidated Financial Statements

The Company evaluates exchange rate exposure arising from foreign currency transactions. The Company follows established risk management policies and standard operating procedures. It uses derivative instruments like foreign currency swaps and forwards to hedge exposure to foreign currency risk.

		Amount in INR Crores
	As at	As at
Particulars	March 31, 2020	March 31, 2019
Outstanding foreign currency exposure as at		
Borrowings		
USD	Nil	42.47

#### Foreign currency sensitivity on unhedged exposure:

100 bps increase or decrease in foreign exchange rates will have the following impact on profit before tax.

Particulars	As at March 31, 2020	As at March 31, 2019
USD	Nil	0.42

Note: If the rate is decreased by 100 bps profit will increase by an equal amount.

The foreign currency exposure is considered only for Emirates Cement Bangladesh Limited as for all the other subsidiaries the currency is pegged to USD.

#### Interest rate risk:

Interest rate risk is the risk that the fair value or future cash flows of a financial instrument will fluctuate because of changes in market interest rates. The Company's exposure to the risk of changes in market interest rates relates primarily to the company's short term borrowing (excluding commercial paper) with floating interest rates. For all long-term borrowings with floating rates, the risk of variation in the interest rates is mitigated through interest rate swaps. The company constantly monitors the credit markets and rebalances its financing strategies to achieve an optimal maturity profile and financing cost.

#### Interest rate exposure:

			Am	ount in INR Crores
Particulars	Total borrowings	Floating rate borrowings	Fixed rate borrowings	Non-Interest bearing borrowings
AED	17.13	17.13		-
USD	1,891.60		1,891.60	-
Total as at March 31, 2020	1,908.72	17.13	1,891.60	-
AED	12.29	12.29		-
USD	1.961.47	42.47	1,919.00	-
BHD	0.53	0.53		-
BDT	26.29	26.29		-
Total as at March 31, 2019	2,000.58	81.58	1,919.00	-

Note: Interest rate risk hedged for FCY borrowings has been shown under Fixed Rate borrowings.

#### Interest rate sensitivities for unhedged exposure (impact of increase in 100 bps):

		Amount in INR Crores
Particulars	As at	As at
	March 31, 2020	March 31, 2019
AED	(0.17)	(0.12)
USD	-	(0.42)
BHD	-	(0.01)
BDT		(0.26)

MAHENDRA ASHER & CO. CHARTERED ACCOUNTANTS Stamped for the Purpose of identification only

Note: If the rate is decreased by 100 bps profit will increase by an equal amount.

Interest rate sensitivity has been calculated assuming the borrowings outstanding at reporting date have been outstanding for the entire reporting period. Further, the calculations for the unhedged floating rate borrowing have been done on the notional value of the foreign currency (excluding the revaluation).

#### Forward Exchange and Interest Rates Swaps Contracts:

#### (A) Derivatives for hedging interest rates, outstanding are as under:

_						
F	Particulars	Purpose	Currency	As at March 31, 2020	As at March 31, 2019	Cross Currency
	Other Derivatives:					
I	interest Rate Swap (IRS)	ECB*	USD	1,891.60	1,919.00	AED

\*External Commercial Borrowings

Interest rates outstanding receive fixed and pay floating contracts:

Particulars	As at	Average contracted fixed interest rates	Nominal Amount	o <u>unt in INR Crores</u> Fair Value Assets (Liabilities)
Less than 1 year	March 31, 2020	0.8963%	1,324.12	3.44
1 to 2 years	March 31, 2020	1.0404%	283./4	(2.58)
2 to 5 years	March 31, 2020	1.0404%	283.74	(2.58)
1 to 2 years	March 31, 2019	0.8971%	1,296.62	30,32
2 to 5 years	March 31, 2019	1.0392%	622.38	19.41

### Recognition of gains / (losses) under forward exchange & interest rates swaps contracts designated under cash flows hedges:

#### Amount in INR Crores

Particulars	As at Marc	As at March 31,2020		h 31,2019
	Effective Hedge (OCI)	Hedde ( Brotit		Ineffective Hedge (Profit and Loss)
(Loss)/Gain	(52.60)		(39.37)	-

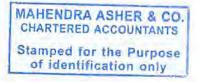
#### **II) Credit Risk Management:**

Credit risk arises when counterparty does not meet its obligations under a financial instrument or customer contract, leading to a financial loss. The company is exposed to credit risk from its operating activities (primarily trade receivables) and from its financing activities, including deposits with banks, mutual fund investments, and investments in debt securities, foreign exchange transactions and financial guarantees. The company has no significant concentration of credit risk with any counterparty.

#### Trade receivables

Trade receivables are consisting of a large number of customers. The Company has credit evaluation policy for each customer and based on the evaluation credit limit of each customer is defined. Wherever the Company assesses the credit risk as high, the exposure is backed by either bank guarantee / letter of credit or security deposits.

Total Trade receivables as on March 31, 2020 is INR 393.01 Crores (March 31, 2019 INR 421.55 Crores)



#### UltraTech Cement Middle East Investments Limited And Its Subsidiaries

#### Accounting Policies and Notes to Consolidated Financial Statements

The Company does not have higher concentration of credit risks to a single customer. Single largest customer has total exposure in sales **18.35%** (Previous Year 16.73%) and in receivables **15.85%** (Previous Year 19.57%).

The Company follows global provisioning policy to mitigate the risk of default payments and makes appropriate provision at each reporting date wherever outstanding is for longer period and involves higher risk.

Company's revenue from continuing operations from external customers by location of operations and information about its non-current assets by location of assets are detailed below.

	Amol	INT IN INK Crores
Particulars	March 31, 2020	March 31, 2019
Opening provision	7.79	7.34
Add: Provided during the year	1.68	-
Less: Utilised/trf related to discontinued operations	(7.79)	-
Add/(Less): FCTR		0.45
Closing Provision	1.68	7.79

#### Investments, Derivative Instruments, Cash and Cash Equivalent and Bank Deposit

Credit Risk on cash and cash equivalent, deposits with the banks/financial institutions is generally low as the said deposits have been made with the banks/financial institutions who have been assigned high credit rating by international and domestic rating agencies.

Credit Risk on Derivative Instruments is generally low as Group enters into the Derivative Contracts with the reputed Banks and Financial Institutions.

Investments of surplus funds are made only with approved Financial Institutions/ Counterparty,

Total Non-current and current investments as on March 31, 2020 is **INR 0.28 Crores**. (March 31, 2019 INR 7.81 Crores.)

#### Financial Guarantees:

In addition to above the Company is also exposed to financial guarantees / corporate guarantee given to the banks/financial institution. Total exposure is INR **80.20** Crores, (Previous Year INR **73.30** Crores) which represents corporate guarantee (USD 10.60 Million) given to bank for availing the loans by our wholly owned subsidiary; liability against that has already been accounted for in the subsidiary financials which will be part of consolidated financial statements.

Therefore, the Company has net exposure of INR **80.20** Crores, (Previous Year INR **73.30** Crores) which could be payable if guarantee is called off.

#### Liquidity risk management:

Liquidity risk is defined as the risk that the company will not be able to settle or meet its obligations on time or at reasonable price. Prudent liquidity risk management implies maintaining sufficient cash and marketable securities and the availability of funding through an adequate amount of credit facilities to meet obligations when due. The company's treasury department is responsible for liquidity, funding as well as settlement management. In addition, processes and policies related to such risks are overseen by senior management. Management monitors the company's liquidity position through rolling forecasts on the basis of expected cash flows.

The table below provides details regarding the remaining contractual maturities of financial liabilities at the reporting date based on contractual undiscounted payments.

			Amount i	n INR Crores
As at March 31, 2020	Less than 1 year	1 to 5 Years	More than 5years	Total
Borrowings (including current maturities of long-term debts)	1341.25	567.48		1,908.73
Trade payables	172.54			172.54
Interest accrued but not due on borrowings	3.87			3.87
Other financial liabilities	16.34	88.39	168.03	272.76
Derivative Liability	1.71			1.71

			Amount is	n INR Crores
As at March 31, 2019	Less than 1 year	1 to 5 Years	More than 5years	Total
Borrowings (including current maturities of long-term debts)	81.58	1,919.00	-	2,000.58
Trade payables	110.18		-	110.18
Interest accrued but not due on borrowings	4.58		-	4.58
Other financial liabilities	5.44		-	5.44

#### 47) Capital Management (Ind AS 1):

Company's objectives when managing capital are to (a) maximise shareholder value and provide benefits for other stakeholders and (b) maintain an optimal capital structure to reduce the cost of capital

- For the purposes of the Company's capital management, capital includes issued capital, share premium and all other equity reserves attributable to the equity holdersmonitors capital using debt-equity ratio, which is total debt less related fixed deposits divided by total equity.

Amount in IN		
Particulars	As at	As at
	March 31, 2020	March 31, 2019
Total Debt	1,908.73	2,000.58
Equity	922.23	848.66
Liquid Investments and Bank Deposits	156.56	F
Debt to Equity (Net)	1.90	2.36

#### 48) Assets held for Disposal (Ind AS 105):

The company has identified one of the assets "Waste Heat Recovery System" (WHRS) which is not useful anymore as it is not productive and not giving the desired result. Thus the same has being impaired and disclosed under "Exceptional items – Impairment of Assets". The realizable value after considering the scrap and dismantling cost is reclassified as assets for disposal. The company is in the process of discussion with vendors and contractor and expects the same to be disposed off within next 12 months.

**49)** Figures pertaining to the subsidiary companies have been reclassified wherever necessary to bring them in line with the Holding Company's financial statements.

**50)** The Company is primarily in the Business of manufacture and sale of cement and cement related products. The product shelf life being short all sales are made at a point in time and revenue recognised upon satisfaction of the performance obligations which are typically upon dispatch / delivery. The Company has a credit evaluation policy based on which the credit limits for the trade receivables are established. The Company does not give significant credit period resulting in no significant financing component. The Company, however, has a policy for replacement of the damaged goods.

#### (A) Reconciliation of revenue recognised from Contract liability:

	Amount in INR Crore		
	Year Ended	Year Ended	
Particulars	March 31, 2020	March 31, 2019	
Opening Contract liability	2.21	2.49	
Less: Recognised as revenue during the year	(2.21)	(2.49)	
Add: Addition to contract liability during the year	1.01	2.21	
Closing Contract liability	1.01	2.21	



(B) Reconciliation of revenue as per contract price and as recognised in statement of profit and loss:

Amount in INR Cro		
Particulars	Year Ended	Year Ended
	March 31, 2020	March 31, 2019
Revenue as per Contract price	1,127.89	1,140.20
Less: Discounts and incentives	(11.48)	(34.74)
Revenue as per statement of profit and loss	1,116.41	1,105.46

**51)** Ministry of Corporate Affairs ("MCA") has notified following amendments to Ind AS which is effective for the annual period beginning on or after April 01, 2020.

Standards issued but not effective (based on Exposure drafts available as on date). The amendments are proposed to be effective for reporting periods beginning on or after 1 April 2020.

#### Amendments to existing Standards

Ministry of Corporate Affairs has carried out amendments of the following accounting standards:

1. Ind AS 103 - Business Combination

2. Ind AS 1, Presentation of Financial Statements and Ind AS 8, Accounting Policies, Changes in Accounting Estimates and Errors

3. Ind AS 40 - Investment Property

The Company is in the process of evaluating the impact of the new amendments issued but not yet effective.

Based on preliminary assessment, the Company does not expect any significant impact on its financial statements on account of above amendments.

**52)** Previous year figures have been regrouped / reclassified wherever necessary to correspond with current year classification / disclosure. Previous year figures include subsidiaries ECBL and EPCL which is discontinued in the current year. Thus the current year figures pertaining to Balance sheet/cash flow statement are not comparable to previous figures.

**53)** In light of the COVID-19 outbreak being declared a pandemic by the World Health Organisation, the Company has been taking various precautionary measures to protect employees and workmen, their families, and the eco system in which they interact, while at the same time ensuring business continuity. The company expects to recover the carrying amount of all its assets including inventory, receivables and loans in the ordinary course of business based on information available on current economic conditions. The company will continue to monitor any material changes on future economic conditions.

Signatures to Note '1' to '53'

In terms of our reports attached.

### For and on behalf of the Board

Director

Director

Dubai, May 4, 2020

CHARTERED ACCOUNTANTS Stamped for the Purpose of identification only

MAHENDRA ASHER & CO.

## UltraTech Nathdwara Cement Limited



Floor 3, Enterprise Centre Nehru Road, Near Domestic Airport Vile Parle (E), Mumbai 400099, INDIA Tel: +91 22 3358 9800

#### INDEPENDENT AUDITOR'S REPORT

#### To the Members of UltraTech Nathdwara Cement Limited

#### Report on the Audit of the Consolidated Ind AS financial statements

#### Opinion

We have audited the accompanying consolidated Ind AS financial statements of UltraTech Nathdwara Cement Limited (hereinafter referred to as "the Company") and its subsidiaries (the Company and its subsidiaries together referred to as "the Group"), which comprise the Consolidated Balance Sheet as at March 31, 2020, and the Consolidated Statement of Profit and Loss (including Other Comprehensive Income), the Consolidated Statement of Changes in Equity and the Consolidated Statement of Cash Flows for the year then ended, and notes to the Consolidated Ind AS financial statements, including a summary of significant accounting policies and other explanatory information (hereinafter referred to as "the consolidated Ind AS financial statements").

In our opinion and to the best of our information and according to the explanations given to us, and based on consideration of reports of other auditors on the financial information of subsidiaries, the aforesaid consolidated Ind AS financial statements give the information required by the Companies Act, 2013 ("the Act") in the manner so required and give a true and fair view in conformity with the accounting principles generally accepted in India, of the consolidated state of affairs of the Group, as at March 31, 2020, of consolidated profit (including other comprehensive income), consolidated changes in equity and its consolidated cash flows for the year then ended.

#### **Basis for Opinion**

We conducted our audit in accordance with the Standards on Auditing (SAs) specified under section 143(10) of the Act. Our responsibilities under those Standards are further described in the Auditor's Responsibilities for the Audit of the Consolidated Ind AS financial statements section of our report. We are independent of the Group, in accordance with the ethical requirements that are relevant to our audit of the consolidated Ind AS financial statements in India in terms of the Code of Ethics issued by Institute of Chartered Accountant of India ("ICAI"), and the relevant provisions of the Act and we have fulfilled our other ethical responsibilities in accordance with these requirements. We believe that the audit evidence we have obtained is sufficient and appropriate to provide a basis for our opinion.

#### **Emphasis of Matter**

We draw attention to Note 32 to the Consolidated Ind AS financial statements which describes the following matter under litigation as follows:

The Company had filed an appeal before the Competition Appellate Tribunal (COMPAT) against the Order of the Competition Commission of India (CCI) dated August 31, 2016. Consequent to reconstitution of Tribunals by the Government, this matter was transferred to the National Company Law Appellate Tribunal (NCLAT). NCLAT completed its hearing on the matter and disallowed the appeal filed by the Company against the CCI order. Aggrieved by the order of NCLAT, the Company has filed an appeal before the Honourable Supreme Court of India, which has granted a stay vide its order dated January 18, 2019 against the NCLAT order. Consequently, the Company has deposited an amount of Rs. 16.73 crores equivalent to 10% of the penalty amount. Based on the legal opinion taken by Holding Company on similar matter, the Company believes that it has a good case in this matter.



Considering the uncertainty relating to the outcome of this matter, no provision has been considered in the books of account.

Our opinion is not modified in respect of this matter.

#### Information Other than the Consolidated Ind AS financial statements and Auditor's Report Thereon

The Company's Board of Directors is responsible for the other information. The other information comprises the information included in the Director's report and Annexures thereof but does not include the consolidated Ind AS financial statements and our auditor's report thereon.

Our opinion on the consolidated Ind AS financial statements does not cover the other information and we do not express any form of assurance conclusion thereon.

In connection with our audit of the consolidated Ind AS financial statements, our responsibility is to read the other information and, in doing so, consider whether the other information is materially inconsistent with the consolidated Ind AS financial statements or our knowledge obtained in the audit or otherwise appears to be materially misstated. If, based on the work we have performed, we conclude that there is a material misstatement of this other information, we are required to report that fact. We have nothing to report in this regard.

### Responsibilities of Management and Those Charged with Governance for the Consolidated Ind AS financial statements

The Company's Board of Directors is responsible for the preparation and presentation of these consolidated Ind AS financial statements in term of the requirements of the Act that give a true and fair view of the consolidated financial position, consolidated financial performance and consolidated cash flows of the Group in accordance with the accounting principles generally accepted in India, including the Accounting Standards specified under section 133 of the Act. The respective Board of Directors of the companies included in the Group are responsible for maintenance of adequate accounting records in accordance with the provisions of the Act for safeguarding the assets of the Group and for preventing and detecting frauds and other irregularities; the selection and application of appropriate accounting policies; making judgments and estimates that are reasonable and prudent; and the design, implementation and maintenance of adequate internal financial controls, that were operating effectively for ensuring accuracy and completeness of the accounting records, relevant to the preparation and presentation of the consolidated Ind AS financial statements that give a true and fair view and are free from material misstatement, whether due to fraud or error, which have been used for the purpose of preparation of the consolidated Ind AS financial statements by the Directors of the Company, as aforesaid.

In preparing the consolidated Ind AS financial statements, the respective Board of Directors of the companies included in the Group are responsible for assessing the ability of the Group to continue as a going concern, disclosing, as applicable, matters related to going concern and using the going concern basis of accounting unless the Board of Directors either intends to liquidate the Group or to cease operations or has no realistic alternative but to do so.

The respective Board of Directors of the companies included in the Group are responsible for overseeing the financial reporting process of the Group.



#### Auditor's Responsibilities for the Audit of the Consolidated Ind AS financial statements

Our objectives are to obtain reasonable assurance about whether the consolidated Ind AS financial statements as a whole are free from material misstatement, whether due to fraud or error, and to issue an auditor's report that includes our opinion. Reasonable assurance is a high level of assurance but is not a guarantee that an audit conducted in accordance with Standards on Auditing ("SAs") will always detect a material misstatement when it exists. Misstatements can arise from fraud or error and are considered material if, individually or in the aggregate, they could reasonably be expected to influence the economic decisions of users taken on the basis of these consolidated Ind AS financial statements.

We give in "Annexure A" a detailed description of Auditor's responsibilities for Audit of the Consolidated Ind AS financial statements.

#### Other Matters

- 1. The Consolidated Ind AS Financial Statements include the audited financial information of 2 foreign subsidiaries, whose financial information reflects total assets of Rs. 1,144.08 crores as at March 31, 2020, total revenue of Rs. 930.97 crores, net profit after tax of Rs. 53.06 crores and total comprehensive income of Rs. 53.61 crores and net cash outflow of Rs. 18.96 crores for the financial year ended March 31,2020, as considered in the Consolidated Ind AS Financial Statements, which have been audited by their respective independent auditors. The independent auditors' reports on the financial information of these entities have been furnished to us by the Management and our opinion on the Consolidated Ind AS Financial Statements, in so far as it relates to the amounts and disclosures included in respect of these subsidiaries, and our report in terms of sub-section (3) of Section 143 of the Act, in so far as it relates to the aforesaid subsidiaries, is based solely on the report of such other auditors.
- 2. The Consolidated Ind AS Financial Statements includes the audited financial information of 4 Indian subsidiaries, whose financial information reflects total assets of Rs. 106.59 crores as at March 31, 2020, total revenue of Rs. Nil, net profit after tax of Rs. 3.72 crores and total comprehensive income of Rs. 3.72 crores and net cash inflow of Rs. 0.02 crores for the financial year ended March 31, 2020, as considered in the Consolidated Ind AS Financial Statements. This audited financial information has been furnished to us by the Management and our opinion on the Consolidated Ind AS Financial Statements, in so far as it relates to the amounts and disclosures included in respect of these subsidiaries, and our report in terms of sub-section (3) of Section 143 of the Act, in so far as it relates to the aforesaid subsidiaries is based solely on such audited financial information. In our opinion and according to the information and explanations given to us by the Management, this financial information is not material to the Group.
- 3. The Consolidated Ind AS Financial Statements includes the unaudited financial information of 8 foreign subsidiaries, whose financial information reflects total assets of Rs. 2,071.00 crores as at March 31, 2020, total revenues of Rs. 6.99 crores, net profit after tax of Rs. 8.34 crores and total comprehensive income of Rs. 8.34 crores and net cash inflow of Rs. 14.58 crores for the financial year ended March 31, 2020, as considered in the Consolidated Ind AS Financial Statements.



This unaudited financial information has been furnished to us by the Management and our opinion on the Consolidated Ind AS Financial Statements, in so far as it relates to the amounts and disclosures included in respect of these subsidiaries, and our report in terms of sub-section (3) of Section 143 of the Act, in so far as it relates to the aforesaid subsidiaries, is based solely on such unaudited financial information. In our opinion and according to the information and explanations given to us by the Management, this financial information is not material to the Group.

Our opinion on the consolidated Ind AS financial statements, and our report on Other Legal and Regulatory Requirements below, is not modified in respect of the above matters with respect to our reliance on the work done and the reports of the other auditors and financial information certified by the Management.

#### Report on Other Legal and Regulatory Requirements

- 1. As required by Section 143(3) of the Act, we report, to the extent applicable, that:
- a. We have sought and obtained all the information and explanations which to the best of our knowledge and belief were necessary for the purposes of our audit of the aforesaid consolidated Ind AS financial statements.
- b. In our opinion, proper books of account as required by law relating to preparation of the aforesaid consolidated Ind AS financial statements have been kept so far as it appears from our examination of those books and the reports of the other auditors.
- c. The Consolidated Balance Sheet, the Consolidated Statement of Profit and Loss (including Other Comprehensive Income), the Consolidated Statement of Changes in Equity and the Consolidated Statement of Cash Flow dealt with by this Report are in agreement with the relevant books of account maintained for the purpose of preparation of the consolidated Ind AS financial statements.
- d. In our opinion, the aforesaid consolidated Ind AS financial statements comply with the Accounting Standards specified under Section 133 of the Act read with Rule 7 of the Companies (Accounts) Rules, 2014.
- e. On the basis of the written representations received from the directors of the Company as on March 31, 2020 taken on record by the Board of Directors of the Company and the reports of the statutory auditors of its subsidiary companies incorporated in India, none of the directors of the Group companies, incorporated in India is disqualified as on March 31, 2020 from being appointed as a director in terms of Section 164 (2) of the Act.
- f. With respect to the adequacy of internal financial controls over financial reporting of the Group and the operating effectiveness of such controls, refer to our separate report in "Annexure B".
- g. With respect to the other matters to be included in the Auditor's Report in accordance with Rule 11 of the Companies (Audit and Auditor's) Rules, 2014, in our opinion and to the best of our information and according to the explanations given to us:



- i. The consolidated Ind AS financial statements disclose the impact of pending litigations on the consolidated financial position of the Group Refer Note 32 to the consolidated Ind AS financial statements.
- ii. Provision has been made in the consolidated Ind AS financial statements, as required under the applicable law or accounting standards, for material foreseeable losses, if any, on long-term contracts including derivative contracts Refer Note 40 to the consolidated Ind AS financial statements in respect of such items as it relates to the Group.
- iii. There were no amounts which were required to be transferred to the Investor Education and Protection Fund by the Company, and its subsidiary companies, incorporated in India.
- 2. As required by The Companies (Amendment) Act, 2017, in our opinion, according to information, explanations given to us, the remuneration paid by the Company and its subsidiary companies incorporated in India, to its directors is within the limits laid prescribed under Section 197 of the Act and the rules thereunder.

For MSKA & Associates Chartered Accountants ICAI Firm Registration No. 105047W

sd/-Anita Somani Partner Membership No. 124118 UDIN: 20124118AAAACJ1386 Place: Mumbai Date: May 12, 2020



### ANNEXURE A TO THE INDEPENDENT AUDITOR'S REPORT ON EVEN DATE ON THE CONSOLIDATED IND AS FINANCIAL STATEMENTS OF ULTRATECH NATHDWARA CEMENT LIMITED

#### Auditor's Responsibilities for the Audit of the Consolidated Ind AS financial statements

As part of an audit in accordance with SAs, we exercise professional judgment and maintain professional skepticism throughout the audit. We also:

- Identify and assess the risks of material misstatement of the consolidated Ind AS financial statements, whether due to fraud or error, design and perform audit procedures responsive to those risks, and obtain audit evidence that is sufficient and appropriate to provide a basis for our opinion. The risk of not detecting a material misstatement resulting from fraud is higher than for one resulting from error, as fraud may involve collusion, forgery, intentional omissions, misrepresentations, or the override of internal control.
- Obtain an understanding of internal control relevant to the audit in order to design audit procedures that are appropriate in the circumstances. Under section 143(3)(i) of the Act, we are also responsible for expressing our opinion on whether the company has internal financial controls with reference to financial statements in place and the operating effectiveness of such controls.
- Evaluate the appropriateness of accounting policies used and the reasonableness of accounting estimates and related disclosures made by management.
- Conclude on the appropriateness of management's use of the going concern basis of accounting and, based on the audit evidence obtained, whether a material uncertainty exists related to events or conditions that may cast significant doubt on the ability of the Group to continue as a going concern. If we conclude that a material uncertainty exists, we are required to draw attention in our auditor's report to the related disclosures in the consolidated Ind AS financial statements or, if such disclosures are inadequate, to modify our opinion. Our conclusions are based on the audit evidence obtained up to the date of our auditor's report. However, future events or conditions may cause the Group to cease to continue as a going concern.
- Evaluate the overall presentation, structure and content of the consolidated Ind AS financial statements, including the disclosures, and whether the consolidated Ind AS financial statements represent the underlying transactions and events in a manner that achieves fair presentation.
- Obtain sufficient appropriate audit evidence regarding the financial information of the entities or business activities within the Group to express an opinion on the consolidated Ind AS financial statements. We are responsible for the direction, supervision and performance of the audit of the financial statements of such entities included in the consolidated Ind AS financial statements of which we are the independent auditors. For the other entities included in the consolidated Ind AS financial statements, which have been audited by other auditors, such other auditors remain responsible for the direction, supervision and performance of the audit opinion.



We communicate with those charged with governance of the Company regarding, among other matters, the planned scope and timing of the audit and significant audit findings, including any significant deficiencies in internal control that we identify during our audit.

We also provide those charged with governance with a statement that we have complied with relevant ethical requirements regarding independence, and to communicate with them all relationships and other matters that may reasonably be thought to bear on our independence, and where applicable, related safeguards.

For MSKA & Associates Chartered Accountants ICAI Firm Registration No. 105047W

sd/-Anita Somani Partner Membership No. 124118 UDIN: 20124118AAAACJ1386 Place: Mumbai Date: May 12, 2020



# ANNEXURE B TO THE INDEPENDENT AUDITOR'S REPORT OF EVEN DATE ON THE CONSOLIDATED IND AS FINANCIAL STATEMENTS OF ULTRATECH NATHDWARA CEMENT LIMITED

[Referred to in paragraph 1(f) under 'Report on Other Legal and Regulatory Requirements' in the Independent Auditors' Report of even date to the Members of UltraTech Nathdwara Cement Limited on the consolidated Ind AS financial statements for the year ended March 31, 2020]

# Report on the Internal Financial Controls under Clause (i) of Sub-section 3 of Section 143 of the Companies Act, 2013 ("the Act")

In conjunction with our audit of the consolidated Ind AS financial statements of the Company as of and for the year ended March 31, 2020, we have audited the internal financial controls with reference to consolidated Ind AS financial statements of UltraTech Nathdwara Cement Limited (hereinafter referred to as "the Company") and its subsidiary companies, which are companies incorporated in India, as of that date.

## Management's Responsibility for Internal Financial Controls

The respective Board of Directors of the Company, and its subsidiary companies, which are companies incorporated in India, are responsible for establishing and maintaining internal financial controls based on the internal control with reference to consolidated Ind AS financial statements criteria established by the respective companies considering the essential components of internal control stated in the Guidance Note on Audit of Internal Financial Controls Over Financial Reporting issued by the Institute of Chartered Accountants of India ("the ICAI"). These responsibilities include the design, implementation and maintenance of adequate internal financial controls that were operating effectively for ensuring the orderly and efficient conduct of its business, including adherence to the respective company's policies, the safeguarding of its assets, the prevention and detection of frauds and errors, the accuracy and completeness of the accounting records, and the timely preparation of reliable financial information, as required under the Act.

## Auditor's Responsibility

Our responsibility is to express an opinion on the internal financial controls with reference to consolidated Ind AS financial statements of the Company and its subsidiary companies, which are companies incorporated in India, based on our audit. We conducted our audit in accordance with the Guidance Note on Audit of Internal Financial Controls Over Financial Reporting (the "Guidance Note") issued by the ICAI and the Standards on Auditing prescribed under section 143(10) of the Act, to the extent applicable to an audit of internal financial controls. Those Standards and the Guidance Note require that we comply with ethical requirements and plan and perform the audit to obtain reasonable assurance about whether internal financial controls with reference to consolidated Ind AS financial statements was established and maintained and if such controls operated effectively in all material respects.



Our audit involves performing procedures to obtain audit evidence about the internal financial controls with reference to consolidated Ind AS financial statements and their operating effectiveness. Our audit of internal financial controls with reference to consolidated Ind AS financial statements included obtaining an understanding of internal financial controls with reference to consolidated Ind AS financial statements, assessing the risk that a material weakness exists, and testing and evaluating the design and operating effectiveness of internal control based on the assessed risk. The procedures selected depend on the auditor's judgement, including the assessment of the risks of material misstatement of the consolidated Ind AS financial statements, whether due to fraud or error.

We believe that the audit evidence we have obtained and the audit evidence obtained by the other auditors in terms of their reports referred to in the Other Matters paragraph below, is sufficient and appropriate to provide a basis for our audit opinion on the internal financial controls with reference to consolidated Ind AS financial statements of the Company and its subsidiary companies, which are companies incorporated in India.

## Meaning of Internal Financial Controls with Reference to Consolidated Ind AS financial statements

A Company's internal financial control with reference to consolidated Ind AS financial statements is a process designed to provide reasonable assurance regarding the reliability of financial reporting and the preparation of consolidated Ind AS financial statements for external purposes in accordance with generally accepted accounting principles. A Company's internal financial control with reference to consolidated Ind AS financial statements includes those policies and procedures that (1) pertain to the maintenance of records that, in reasonable detail, accurately and fairly reflect the transactions and dispositions of the assets of the Company; (2) provide reasonable assurance that transactions are recorded as necessary to permit preparation of consolidated Ind AS financial statements in accordance with generally accepted accounting principles, and that receipts and expenditures of the Company are being made only in accordance with authorizations of management and directors of the Company; and (3) provide reasonable assurance regarding prevention or timely detection of unauthorized acquisition, use, or disposition of the Company's assets that could have a material effect on the consolidated Ind AS financial statements.

## Inherent Limitations of Internal Financial Controls with Reference to Consolidated Ind AS financial statements

Because of the inherent limitations of internal financial controls with reference to consolidated Ind AS financial statements, including the possibility of collusion or improper management override of controls, material misstatements due to error or fraud may occur and not be detected. Also, projections of any evaluation of the internal financial controls with reference to consolidated Ind AS financial statements to future periods are subject to the risk that the internal financial control with reference to consolidated Ind AS financial statements may become inadequate because of changes in conditions, or that the degree of compliance with the policies or procedures may deteriorate.



## Opinion

In our opinion, and to the best of our information and according to the explanations given to us, the Company and its subsidiary companies, which are companies incorporated in India, have, in all material respects, internal financial controls with reference to consolidated Ind AS financial statements and such internal financial controls with reference to consolidated Ind AS financial statements were operating effectively as at March 31, 2020, based on the internal control with reference to consolidated Ind AS financial statements criteria established by the respective companies considering the essential components of internal control stated in the Guidance Note issued by the ICAI.

## **Other Matters**

Our aforesaid reports under Section 143(3)(i) of the Act on the adequacy and operating effectiveness of the internal financial controls with reference to consolidated Ind AS financial statements insofar as it relates to 4 subsidiary companies, which are companies incorporated in India, is based on the corresponding reports of the auditors of such companies incorporated in India.

For MSKA & Associates Chartered Accountants ICAI Firm Registration No. 105047W

sd/-Anita Somani Partner Membership No. 124118 UDIN: 20124118AAAACJ1386 Place: Mumbai Date: May 12, 2020

#### UltraTech Nathdwara Cement Limited

(formerly known as Binani Cement Limited) (A wholly owned subsidiary of UltraTech Cement Limited)

#### Consolidated Balance Sheet as at 31st March, 2020

			(Rs. in Lakhs)
Particulars	Note No.	As at 31st March, 2020	As at 31st March, 2019
ASSETS			
Non-current assets			
Property, Plant and Equipment	2	1,65,122.92	1,67,281.09
Capital work-in-progress	2	1,632.68	958.27
Other Intangible assets	2	387.51	397.50
Right of Use Assets (ROU Assets)	2	1,105.08	-
Financial Assets			
Loans	3	1,07,605.29	1,00,085.56
Other Financial Assets	4	32.25	16.79
Tax Assets (Net) - (net of provision of doubtful recovery Rs. 2,080.05 Lakhs (Previous Year Rs. 2,080.05 Lakhs))		160.28	39.24
Other non-current assets	5	2,691.59	713.19
		2,78,737.60	2,69,491.64
Current assets			
Inventories	6	11,999.59	14,213.41
Financial Assets			
Trade receivables	7	-	497.65
Cash and cash equivalents	8	250.11	722.30
Bank balances other than Cash and cash equivalents	9	6,566.47	6,516.29
Loans	10	8,339.93	6,405.34
Other Financial Assets Other current assets	11 12	276.26	3,129.28
Assets classified as held for sale	43	1,103.61 1,03,719.56	1,517.80 1,03,719.56
Assets classified as field for sale	43	1,32,255.53	1,36,721.63
Total Assets		4,10,993.13	4,06,213.27
<b>EQUITY</b> Equity Share Capital Other Equity	13 14	3,40,000.00	3,40,000.00
		(4.58.960.41)	(4.64.157.75)
other Equity	14	(4,58,960.41) (1,18,960.41)	
	14	(4,58,960.41) (1,18,960.41)	
LIABILITIES	14		
LIABILITIES	14		
LIABILITIES Non-current liabilities	14		
LIABILITIES Non-current liabilities Financial Liabilities Borrowings Provisions		(1,18,960.41) 2,65,241.14 858.76	(1,24,157.75) 2,69,288.10 705.91
LIABILITIES Non-current liabilities Financial Liabilities Borrowings	15	(1,18,960.41) 2,65,241.14 858.76 56.17	705.91 87.87
LIABILITIES Non-current liabilities Financial Liabilities Borrowings Provisions Deferred tax liabilities (Net) Current liabilities	15	(1,18,960.41) 2,65,241.14 858.76	(1,24,157.75) 2,69,288.10 705.91
LIABILITIES Non-current liabilities Financial Liabilities Borrowings Provisions Deferred tax liabilities (Net) Current liabilities Financial Liabilities	15 16	(1,18,960.41) 2,65,241.14 858.76 56.17 2,66,156.07	(1,24,157.75) 2,69,288.10 705.91 87.87 2,70,081.88
LIABILITIES Non-current liabilities Financial Liabilities Borrowings Provisions Deferred tax liabilities (Net) Current liabilities Financial Liabilities Borrowings	15	(1,18,960.41) 2,65,241.14 858.76 56.17	(1,24,157.75) 2,69,288.10 705.91 87.87
LIABILITIES Non-current liabilities Financial Liabilities Borrowings Provisions Deferred tax liabilities (Net) Current liabilities Financial Liabilities	15 16	(1,18,960.41) 2,65,241.14 858.76 56.17 2,66,156.07	(1,24,157.75 2,69,288.10 705.91 87.87 2,70,081.88
LIABILITIES Non-current liabilities Financial Liabilities Borrowings Provisions Deferred tax liabilities (Net) Current liabilities Financial Liabilities Borrowings Trade payables Total Outstanding Dues of Micro Enterprises and Small	15 16 17	(1,18,960.41) 2,65,241.14 858.76 56.17 2,66,156.07 1,79,260.90	(1,24,157.75) 2,69,288.10 705.91 87.87 2,70,081.88 1,79,975.00
LIABILITIES Non-current liabilities Financial Liabilities Borrowings Provisions Deferred tax liabilities (Net) Current liabilities Financial Liabilities Borrowings Trade payables Total Outstanding Dues of Micro Enterprises and Small Enterprises Total Outstanding Dues of Creditors other than Micro Enterprises and Small Enterprises	15 16 17 45 18	(1,18,960.41) 2,65,241.14 858.76 56.17 2,66,156.07 1,79,260.90 317.60 6,191.83	(1,24,157.75 2,69,288.10 705.91 87.87 2,70,081.88 1,79,975.00 54.13 7,110.86
LIABILITIES Non-current liabilities Financial Liabilities Borrowings Provisions Deferred tax liabilities (Net) Current liabilities Financial Liabilities Borrowings Trade payables Total Outstanding Dues of Micro Enterprises and Small Enterprises Total Outstanding Dues of Creditors other than Micro Enterprises and Small Enterprises Other Financial Liabilities	15 16 17 45 18 19	(1,18,960.41) 2,65,241.14 858.76 56.17 2,66,156.07 1,79,260.90 317.60 6,191.83 17,626.13	(1,24,157.75 2,69,288.10 705.91 87.87 2,70,081.88 1,79,975.00 54.13 7,110.86 8,621.42
LIABILITIES Non-current liabilities Financial Liabilities Borrowings Provisions Deferred tax liabilities (Net) Current liabilities Financial Liabilities Borrowings Trade payables Total Outstanding Dues of Micro Enterprises and Small Enterprises Total Outstanding Dues of Creditors other than Micro Enterprises and Small Enterprises Other Financial Liabilities	15 16 17 45 18 19 20	(1,18,960.41) 2,65,241.14 858.76 56.17 2,66,156.07 1,79,260.90 317.60 6,191.83 17,626.13 11,337.30	(1,24,157.75 2,69,288.10 705.91 87.87 2,70,081.88 1,79,975.00 54.13 7,110.86 8,621.42 15,592.55
LIABILITIES Non-current liabilities Financial Liabilities Borrowings Provisions Deferred tax liabilities (Net) Current liabilities Financial Liabilities Borrowings Trade payables Total Outstanding Dues of Micro Enterprises and Small Enterprises Total Outstanding Dues of Creditors other than Micro Enterprises and Small Enterprises Other Financial Liabilities Other current liabilities Provisions	15 16 17 45 18 19	(1,18,960.41) 2,65,241.14 858.76 56.17 2,66,156.07 1,79,260.90 317.60 6,191.83 17,626.13 11,337.30 163.64	(1,24,157.75 2,69,288.10 705.91 87.87 2,70,081.88 1,79,975.00 54.13 7,110.86 8,621.42 15,592.55 35.02
LIABILITIES Non-current liabilities Financial Liabilities Borrowings Provisions Deferred tax liabilities (Net) Current liabilities Borrowings Trade payables Total Outstanding Dues of Micro Enterprises and Small Enterprises Total Outstanding Dues of Creditors other than Micro Enterprises and Small Enterprises Other Financial Liabilities Other Financial Liabilities Provisions Current Tax Liabilities (Net)	15 16 17 45 18 19 20 21	(1,18,960.41) 2,65,241.14 858.76 56.17 2,66,156.07 1,79,260.90 317.60 6,191.83 17,626.13 11,337.30 163.64 0.51	(1,24,157.75) 2,69,288.10 705.91 87.87 2,70,081.88 1,79,975.00 54.13 7,110.86 8,621.42 15,592.55 35.02 0.60
LIABILITIES Non-current liabilities Financial Liabilities Borrowings Provisions Deferred tax liabilities (Net) Current liabilities Financial Liabilities Borrowings Trade payables Total Outstanding Dues of Micro Enterprises and Small Enterprises Total Outstanding Dues of Creditors other than Micro Enterprises and Small Enterprises Other Financial Liabilities Other current liabilities Provisions	15 16 17 45 18 19 20	(1,18,960.41) 2,65,241.14 858.76 56.17 2,66,156.07 1,79,260.90 317.60 6,191.83 17,626.13 11,337.30 163.64 0.51 48,899.56	(1,24,157.75) 2,69,288.10 705.91 87.87 2,70,081.88 1,79,975.00 54.13 7,110.86 8,621.42 15,592.55 35.02 0.60 48,899.56
LIABILITIES Non-current liabilities Financial Liabilities Borrowings Provisions Deferred tax liabilities (Net) Current liabilities Borrowings Trade payables Total Outstanding Dues of Micro Enterprises and Small Enterprises Total Outstanding Dues of Creditors other than Micro Enterprises and Small Enterprises Other Financial Liabilities Other Financial Liabilities Provisions Current Tax Liabilities (Net)	15 16 17 45 18 19 20 21	(1,18,960.41) 2,65,241.14 858.76 56.17 2,66,156.07 1,79,260.90 317.60 6,191.83 17,626.13 11,337.30 163.64 0.51	(1,24,157.75) 2,69,288.10 705.91 87.87 2,70,081.88 1,79,975.00 54.13 7,110.86 8,621.42 15,592.55 35.02 0.60

As per our attached report of even date

#### For MSKA & Associates

Chartered Accountants ICAI Firm Registration No. 105047W

Sd/-Anita Somani Partner Membership No. 124118 For and on behalf of the Board of Directors

Sd/-K. C. Jhanwar Whole-time Director DIN: 01743559

Sd/-Alka Bharucha Director DIN: 00114067

sd/-Kamal Rathi

Company Secretary

sd/-Rajendra Vijay Chief Financial Officer

Place : Mumbai Date: May 7,2020

Place : Mumbai Date: May 7,2020

#### UltraTech Nathdwara Cement Limited

(formerly known as Binani Cement Limited) (A wholly owned subsidiary of UltraTech Cement Limited)

#### Statement of Consolidated Profit and Loss for the year ended 31st March, 2020

Particulars	Note No.	For the year ended 31st March, 2020	For the period 20.11.2018 to 31.03.2019
		Warch, 2020	51.05.2015
Revenue from operations	22	1,36,687.03	43,010.34
Other Income	23	5,554.10	5,533.73
Total Revenue		1,42,241.13	48,544.07
Expenses :			,
Cost of Materials Consumed	24	26,794.95	9,943.58
Changes in inventories of finished goods, work-in-progress and Stock-in-Trade	25	692.44	(1,394.04
Employee Benefit Expense	26	5,892.73	1,757.67
Finance Costs	27	36,834.63	16,928.44
Depreciation and Amortization Expense	30	7,466.46	2,438.66
Power and Fuel		40,005.25	16,327.02
Freight and Forwarding Expenses	28	3,759.17	1,447.74
Other Expenses	29	15,874.39	7,068.72
Total Expenses	-	1,37,320.02	54,517.78
Profit/ (Loss) before exceptional items and tax	-	4,921.11	(5,973.71)
Exceptional Items	-	-	(5.070.74)
Profit/ (Loss) Before Tax	-	4,921.11	(5,973.71)
Tax expense:			4.00
Current Tax		0.89	1.08
Deferred tax (net)		(31.71)	(38.76)
Excess Provision of earlier year written back Profit/ (Loss) for the year from continuing operations	-	4,951.93	(5,936.03)
From (Loss) for the year nom continuing operations	-	4,551.55	(5,550.05)
Profit/(Loss) from discontinuing operations after Exceptional items		9,003.32	5,494.44
Tax expense of discounting operations		3,663.24	1,531.59
Less : (Impairment of assets)/Revaluation surplus classified as held for sale		(5,340.08)	3,962.85
Profit/(Loss) from Discontinuing operations		-	-
Profit/(Loss) for the year		4,951.93	(5,936.03)
Other comprehensive income			
Items that will not be reclassified to profit or loss:			
(i) Remeasurements of post-employment benefit obligations		(68.49)	(16.64)
(ii) Income tax relating to these items		-	(10.57)
tems that will be reclassified To profit or loss:			
Exchange Difference arising on translation of foreign operations	_		
Other comprehensive income for the year, net of tax	-	(68.49)	(27.21)
Total comprehensive income for the year		4,883.44	(5,963.24)
Profit/ (Loss) from continuing operations attributable to:			
Owners of UltraTech Nathdwara Cement Limited	-	4,951.93	(5,936.03)
Total		4,951.93	(5,936.03)
Other comprehensive income is attributable to:		(60.40)	(27.24)
Owners of UltraTech Nathdwara Cement Limited Total	-	(68.49)	(27.21)
Total comprehensive income is attributable to:	=	(68.49)	(27.21) (5,963.24)
Owners of UltraTech Nathdwara Cement Limited		4,883.44	(3,503.24)
Total	-	4,883.44	(5,963.24)
Earning Per Equity Share (in Rs.) : (face value of Rs. 10 each)	37	1,000111	(0)000121
Basic - Continuing operations		0.15	(0.24)
Diluted - Continuing operations		0.15	(0.24)
Basic - Discontinued operations		-	-
Diluted - Discontinued operations		-	-
Basic - Continuing & discontinued operations		0.15	(0.24)
Diluted - Continuing & discontinued operations		0.15	(0.24)
Circuificant Accounting Delicion	-		
Significant Accounting Policies	1 statement		

As per our attached report of even date For MSKA & Associates Chartered Accountants ICAI Firm Registration No. 105047W

**Sd/-Anita Somani** Partner Membership No. 124118

Place : Mumbai Date: May 7,2020

### For and on behalf of the Board of Directors

Sd/-K. C. Jhanwar Whole-time Director DIN: 01743559

Sd/-Alka Bharucha Director DIN: 00114067

sd/-Rajendra Vijay Chief Financial Officer Place : Mumbai Date: May 7,2020 sd/-Kamal Rathi Company Secretary

#### UltraTech Nathdwara Cement Limited (formerly known as Binani Cement Limited) (A wholly owned subsidiary of UltraTech Cement Limited)

#### Consolidated Statement of changes in equity

#### A. Equity Share Capital (Refer note no. 13)

Particulars	(Rs. in Lakhs)
Balance as at 1st April, 2019 Changes in equity share capital	3,40,000.00
Balance as at 31 March,2020	3,40,000.00

#### B. Other Equity (Refer note no. 14)

		· · ·			
	Capital Redemption Reserve	General Reserve	ves and Surplus Retained Earnings	Equity component of compound financial	
Particulars				instruments	Total
Balance as at 1st April, 2018	1,450.00	7,843.00	(5,02,186.01)	3,518.55	(4,89,374.46
Profit/ (Loss) for the year	-	-	(5,936.03)	-	(5,936.03
Other Comprehensive Income for the year	-	-	(27.21)	-	(27.21
Total Comprehensive Income for the year	-	-	(5,963.24)	-	(5,963.24
Cancellation of equity & preference shares	-	-	23,318.94	(3,518.55)	19,800.39
Transaction cost towards issue of equity shares	-	(150.00)	-	-	(150.00
Interest waiver on preference shares by the Holding Company	-	2,920.27	-	-	2,920.27
Foreign subsidiaries reclassified as held for sale			8,609.29		8,609.29
Balance as at 1st April, 2019	1,450.00	10,613.27	(4,76,221.02)	-	(4,64,157.75
Profit/ (Loss) for the year	-	-	4,951.93	-	4,951.93
Less: Impact on adoption of Ind AS- 116 'Leases' [Refer Note 49]	-	-	313.90		313.90
Other Comprehensive Income for the year	-	-	(68.49)	-	(68.49
Total Comprehensive Income for the year	-	-	5,197.34	-	5,197.34
Balance as at 31stMarch,2020	1,450.00	10,613.27	(4,71,023.68)	-	(4,58,960.41

The accompanying notes form an integral part of the consolidated financial statements.

As per our attached report of even date For MSKA & Associates Chartered Accountants ICAI Firm Registration No. 105047W

Sd/-

Anita Somani Partner Membership No. 124118

Place : Mumbai Date: May 7,2020

#### For and on behalf of the Board of Directors

Sd/-K. C. Jhanwar Whole-time Director DIN: 01743559

Sd/-Alka Bharucha Director DIN: 00114067

sd/-Rajendra Vijay

sd/-Kamal Rathi Chief Financial Officer Company Secretary

Place : Mumbai Date: May 7,2020 (Rs in Lakhs)

#### UltraTech Nathdwara Cement Limited

(formerly known as Binani Cement Limited) (A wholly owned subsidiary of UltraTech Cement Limited)

#### Consolidated Cash Flow Statement for the period ended 31st March,2020

PARTICULARS	For the year ended 31st March2020	For the year ended 3 March, 2019
A. CASH FLOW FROM OPERATING ACTIVITIES OF CONTINUING OPERATIONS	4 021 11	(1.25.501
Profit/ (Loss) before tax	4,921.11	(1,25,591
Adjustments for :	7 466 46	6 705
Depreciation/Amortisation	7,466.46	6,785
Interest and Finance Charges	36,769.60	46,242
Unrealised Exchange Rate Fluctuation (net)	(4,185.93)	(415.
(Profit)/ Loss on Sale/Discard of Property, Plant and Equipment (PPE) Assets/ pre-operative expenses written off	(3.00)	2,459
Realised gain on Derivative asset	(535.82)	2,439
Provision for doubtful debts/ Receivables		117
Fair Value gain on Forward Contracts	-	(2,917
Profit on sale of Investment	-	(1,315
Provision for Mines Restoration	33.95	31
Interest on lease liability	30.83	
Provision/ Liabilities written back (Net)	(7,437.96)	
Interest Income	(690.07)	(548
Provision for slow/ non-moving Inventory	-	1,014
Exceptional Items		84,062
Operating Profit before working capital changes	36,369.24	9,923
Adjustments for :		
Inventories	2,213.82	(8,311
Trade and Other Receivables	752.21	904
Trade and Other Payables	2,798.16	(54,917
Cash Generated from Operations	42,133.43	(52,401
Direct Taxes Paid / Refunds	(121.98)	(104
Net Cash flow from / (used in) Operating Activities	42,011.45	(52,506
3. CASH FLOW FROM INVESTING ACTIVITIES OF CONTINUING OPERATIONS		(* )***
Purchase of Property, Plant and Equipment	(7,701.11)	(864
Sale of Property, Plant and Equipment	5.50	3
Received on maturity of derivative assets	3,459.24	5
Interest Income Received	715.80	555
Profit on sale of Investment	-	1,315
Payments made towards Corporate Guarantees		(2,58,450
Redemption/ (Investment) in Other Bank Deposits	(65.31)	(4,564
Net Cash flow from / (used in) Investing Activities	(3,585.88)	(2,62,004
C. CASH FLOW FROM FINANCING ACTIVITIES OF CONTINUING OPERATIONS		
Proceeds from Long Term Borrowings	-	2,74,199
Repayment of Long Term Borrowings	(675.00)	(2,99,808
Proceeds from Short Term Borrowings	340.90	
Short Term Advance / Inter Corporate Deposit (net)	(1,055.00)	1,79,275
Payment of Interest of Lease	(30.83)	
Payment of Lease Liability	(391.33)	
Interest and Finance Charges Paid	(37,086.50)	(1,81,825
Proceeds from Issue of Equity Share Capital (net)	_	3,39,850
Net Cash flow from / (used in) Financing Activities	(38,897.76	3,11,690
NET INCREASE/(DECREASE) IN CASH AND CASH EQUIVALENTS (A+B+C)	(472.19)	(2,819
		( )
. CASH AND CASH EQUIVALENTS AS AT BEGINNING OF THE PERIOD	722.30	6,928
	722.50	0,520
EFFECT ON EXCHANGE RATE ON CONSOLIDATION OF FOREIGN SUBSIDIARIES	_	(992
		(552
6. RECLASSIFIED TO ASSETS HELD FOR SALE	-	(2,393
I. CASH AND CASH EQUIVALENTS AS AT END OF THE PERIOD FROM CONTINUING OPERATIONS	250.11	722
6. CASH FLOW FROM DISCONTINUING OPERATIONS		
Opening Cash & Cash Equivalents	2,746.24	2,393
Cash flows from Operating activities of discontinuing operations	3,479.13	5,754
Cash flows from Investing activities of discontinuing operations	(880.22)	(5,494
Cash flows from Financing activities of discontinuing operations	(3,033.38)	(5,454
Net cash inflows	(434.47)	352
Closing Cash & Cash Equivalents	2,311.77	2,746
Reclassified to asset held for sale	(2,311.77)	(2,746
H. CASH AND CASH EQUIVALENTS AS AT END OF THE PERIOD FROM CONTINUING OPERATIONS	250.11	722
		,,,,,,,,,,,,,,,,,,,,,,,,,,,,,,,,,,,,,,,
Cash and Cash Equivalents as per above comprises of the following:		
Cash and Cash Equivalents	250.11	. 72
Balances as per statement of Cash Flows	250.11	722
Significant Accounting Policies	Note 1	

Note: 1 Cash Flow Statement has been prepared under the indirect method as set out in the Indian Accounting Standard (Ind AS) 7 "Statement of Cash Flows" specified under Section 133 of the Companies Act, 2013.

2 Purchase of Property, Plant and Equipment includes movement in capital work-in-progress (including capital advances) during the year.

3 Previous year figures have been recast / regrouped whereever considered necessary.

4 Change in liabilities arising from financing activitie

4	change in habilities arising from infancing activities:										
	Particulars	As at March 31,2019	Cashflows	Non Cash changes	As at March 31,2020						
	Non Current Borrowing (including Current Maturities of Non current										
	Borrowings)	2,69,963.10	(675.00)	3.04	2,69,291.14						
	Current Borrowing	1,79,975.00	(714.10)	-	1,79,260.90						
	Total	4,49,938.10	(1,389.10)	3.04	4,48,552.04						

As per our attached report of even date For MSKA & Associates Chartered Accountants ICAI Firm Registration No. 105047W

**Sd/-**Anita Somani Partner Membership No. 124118

Place : Mumbai Date: May 7,2020

#### For and on behalf of the Board of Directors

Sd/-	Sd/-				
K. C. Jhanwar	Alka Bharucha				
Whole-time Director	Director				
DIN: 01743559	DIN: 00114067				

sd/-**Rajendra Vijay** Chief Financial Officer Place : Mumbai Date: May 7,2020 sd/-**Kamal Rathi** Company Secretary

#### ULTRATECH NATHDWARA CEMENT LIMITED

(FORMERLY KNOWN AS BINANI CEMENT LIMITED)

### NOTES TO CONSOLIDATED FINANCIAL STATEMENTS FOR THE YEAR ENDED 31ST MARCH, 2020

#### Note 1 (A) Company Overview and Significant Accounting Policies

#### **Company Overview**

UltraTech Nathdwara Cement Limited (the Holding Company) is a Public Limited Company incorporated in India having its registered office at Kolkata, India. The Holding Company and its subsidiaries are engaged in the manufacturing and selling of Cement and Cement related products. The Holding Company and its subsidiaries together referred as "the Company" or "the Group".

The name of the Company has been changed to 'UltraTech Nathdwara Cement Limited' (UNCL) from 'Binani Cement Limited' w.e.f. 13th December, 2018.

#### SIGNIFICANT ACCOUNTING POLICIES

#### (a) Statement of Compliance:

These consolidated financial statements (hereinafter referred to as "financial statements") are prepared in accordance with the Indian Accounting Standards ("Ind AS") as per the Companies (Indian Accounting Standards) Rules, 2015 notified under Section 133 of Companies Act, 2013 ("the Act") and amendments thereto as applicable.

The financial statements were authorised for issue by the Board of Directors of the Company at their meeting held on May 7, 2020.

#### (b) Basis of Preparation and presentation Basis of Preparation

The financial statements have been prepared on a historical cost basis, except for the following assets and liabilities:

(i) Derivative Financial Instruments measured at fair value

(ii) Certain financial assets and liabilities measured at fair value (refer accounting policy regarding financial instruments)

(iii) Assets held for disposal - measured at the lower of its carrying amount and fair value less costs to sell

(iv) Employee's Defined Benefit Plan as per actuarial valuation

Fair value is the price that would be received to sell an asset or paid to transfer a liability in an orderly transaction between market participants at the measurement date under current market conditions, regardless of whether that price is directly observable or estimated using another valuation technique. In determining the fair value of an asset or a liability, the Company takes into account the characteristics of the asset or liability if market participants would take those characteristics into account when pricing the asset or liability at the measurement date.

#### Functional and Presentation Currency

(i) The financial statements are presented in Indian Rupees, which is the functional currency of the Company and the currency of the primary economic environment in which the Company operates.

(ii) Figures less than ₹ 50,000 have been shown at actual, wherever statutorily required to be disclosed, all other figures have been rounded off to the nearest ₹ in lakhs, unless otherwise stated.

#### Classification of Assets and Liabilities into Current/Non-Current

The Company has ascertained its operating cycle as twelve months for the purpose of Current / Non-Current classification of its Assets and Liabilities.

For the purpose of Balance Sheet, an asset is classified as current if:

(i) It is expected to be realised, or is intended to be sold or consumed, in the normal operating cycle; or

(ii) It is held primarily for the purpose of trading; or

(iii) It is expected to realise the asset within twelve months after the reporting period; or

(iv) The asset is a cash or cash equivalent unless it is restricted from being exchanged or used to settle a liability for at least twelve months after the reporting period.

All other assets are classified as non-current.

Similarly, a liability is classified as current if:

(i) It is expected to be settled in the normal operating cycle; or

(ii) It is held primarily for the purpose of trading; or

(iii) It is due to be settled within twelve months after the reporting period; or

(iv) The Company does not have an unconditional right to defer the settlement of the liability for at least twelve months after the reporting period. Terms of a liability that could result in its settlement by the issue of equity instruments at the option of the counterparty does not affect this classification.

All other liabilities are classified as non-current.

#### (c) Property, Plant and Equipment (PPE):

The initial cost of PPE comprises its purchase price, including import duties and non-refundable purchase taxes, and any directly attributable costs of bringing an asset to working condition and location for its intended use, including relevant borrowing costs and any expected costs of decommissioning.

Subsequent costs are included in the asset's carrying amount or recognized as a separate asset, as appropriate, only when it is probable that future economic benefits associated with the item will flow to the Company and the cost of the item can be measured reliably. All other repairs and maintenance cost are charged to the Statement of Profit and Loss during the period in which they were incurred.

If significant parts of an item of PPE have different useful lives, then they are accounted for as separate items (major components) of PPE.

Material items such as spare parts, stand-by equipment and service equipment are classified as PPE when they meet the definition of PPE as specified in Ind AS 16 – Property, Plant and Equipment.

Any gain or loss on disposal of an item of property, plant and equipment is recognised in the Statement of Profit and Loss.

#### (d) Expenditure during construction period:

Expenditure/ Income during construction period (including financing cost related to borrowed funds for construction or acquisition of qualifying PPE) is included under Capital Work-in-Progress and the same is allocated to the respective PPE on the completion of their construction. Advances given towards acquisition or construction of PPE outstanding at each reporting date are disclosed as Capital Advances under "Other non-current Assets".

#### (e) Depreciation:

Depreciation is the systematic allocation of the depreciable amount of PPE over its useful life and is provided on a straight-line basis over the useful lives as prescribed in Schedule II to the Act or as per technical assessment. Freehold Land with indefinite life is not depreciated.

Depreciable amount for PPE is the cost of PPE less its estimated residual value. The useful life of PPE is the period over which PPE is expected to be available for use by the Company, or the number of production or similar units expected to be obtained from the asset by the Company.

In case of certain classes of PPE, the Company uses different useful lives than those prescribed in Schedule II to the Act. The useful lives have been assessed based on technical advice, taking into account the nature of the PPE and the estimated usage of the asset on the basis of management's best estimation of obtaining economic benefits from those classes of assets. The property, plant and equipments also includes the assets constructed on land not owned by the Company.

Such classes of assets and their estimated useful lives are as under:

No	Nature	Estimated Useful life			
1	Buildings	3-60 Years			
2	Leasehold land	Over the lease agreement			
3	Plant & machinery	8-30 Years			
4	Office Equipment	4-7 Years			
5	Furniture and Fixtures	4-7 Years			
6	Mobile Phones	Charged to revenue in year of purchase			
7	Company Vehicles (other than those provided to the employees)	5 Years			
8	Motor Cars given to the employees as per the Company's Scheme	4-5 Years			
9	Servers and Networks	3 Years			
10	Stores and Spares in the nature of PPE	2-30 Years			
11	Assets individually costing less than or equal to ₹ 10.000	Fully Depreciated in the year purchase			

Depreciation on additions is provided on a pro-rata basis from the month of installation or acquisition and in case of Projects from the date of commencement of commercial production. Depreciation on deductions/disposals is provided on a pro-rata basis up to the month preceding the month of deduction/disposal.

In case of SBRCC, PT Anggana Energy Resources and subsidiaries of Star Super Cement Industries LLC (SSCILLC), the depreciation on fixed assets and intangible assets is provided for on SLM basis over the estimated useful life at rates permissible under applicable local laws. In Case of SSCILLC, cost of each assets is depreciated over the estimated useful lives on straight line basis except in respect of Plant and Machinery (Main) where the method of depreciation is unit of production method.

#### (f) Intangible Assets and Amortisation

#### (i) Internally generated Intangible Assets:

Expenditure pertaining to research is expensed out as and when incurred. Expenditure incurred on development is capitalised if such expenditure leads to creation of an asset, otherwise such expenditure is charged to the Statement of Profit and Loss.

#### (ii) Intangible Assets acquired separately:

Intangible assets with finite useful lives that are acquired separately are carried at cost less accumulated amortisation and accumulated impairment, if any. The Company determines the amortisation period as the period over which the future economic benefits will flow to the Company after taking into account all relevant facts and circumstances. The estimated useful life and amortisation method are reviewed periodically, with the effect of any changes in estimate being accounted for on a prospective basis.

#### (iii) Class of intangible assets and their estimated useful lives / basis of amortisation are as under:

No	Nature	Estimated Useful life / Basis of amortisation
1	Mining Reserve (Mines Exploration and Development)	On the basis of mineral material extraction (proportion of mineral material extracted per annum to total estimated mining reserve)
2	Software	5 Years

#### (g) Non-current assets (or disposal groups) classified as held for sale:

To classify any Asset or disposal groups (comprising assets and liabilities) as "Asset / Disposal groups held for sale" they must be available for immediate sale and its sale must be highly probable. Such assets or group of assets / liabilities are presented separately in the Balance Sheet, in the line "Assets / Disposal groups held for sale" and "Liabilities included in disposal group held for sale" respectively. Once classified as held for sale, intangible assets and PPE are no longer amortised or depreciated.

Such assets or disposal groups held for sale are stated at the lower of carrying amount and fair value less costs to sell.

Non-current assets classified as held for sale and the assets and liabilities of a disposal group classified as held for sale are presented separately from the other assets and liabilities in the Balance Sheet.

A discontinued operation is a component of the Group's business, the operations and cashflows of which can be clearly distinguished from those of the rest of the Group and which represents a separate major line of business or geographical area of operations and

- Is a part of single coordinated plan to dispose of a separate major line of business or geographical area of operations; or

- Is a subsidiary acquired exclusively with a view to re-sale.

Classification as a discontinued operation occurs upon disposal or when the operation meets the criteria to be classified as held for sale, if earlier.

When an operation is classified as a discontinued operation, the comparative Statement of Profit and Loss is represented as if the operation had been discontinued from the start of the comparative period.

#### (h) Impairment of Non-Financial Assets

At the end of each reporting period, the Company reviews the carrying amounts of non-financial assets to determine whether there is any indication that those assets have suffered an impairment loss. If any such indication exists, the recoverable amount of the asset is estimated in order to determine the extent of the impairment loss (if any). When it is not possible to estimate the recoverable amount of an individual asset, the Company estimates the recoverable amount of the cash-generating unit to which the asset belongs. When a reasonable and consistent basis of allocation can be identified, corporate assets are also allocated to individual cash-generating units, or otherwise they are allocated to the smallest group of cash-generating units for which a reasonable and consistent allocation basis can be identified.

Intangible assets with indefinite useful lives and intangible assets not yet available for use are tested for impairment at least annually, and whenever there is an indication that the asset may be impaired.

Recoverable amount is the higher of fair value less costs of disposal and value in use. In assessing value in use, the estimated future cash flows are discounted to their present value using a pre-tax discount rate that reflects current market assessments of the time value of money and the risks specific to the asset for which the estimates of future cash flows have not been adjusted.

If the recoverable amount of an asset (or cash-generating unit) is estimated to be less than its carrying amount, the carrying amount of the asset (or cashgenerating unit) is reduced to its recoverable amount. An impairment loss is recognised immediately in Statement of Profit and Loss.

When an impairment loss subsequently reverses, the carrying amount of the asset (or a cash-generating unit) is increased to the revised estimate of its recoverable amount, but so that the increased carrying amount does not exceed the carrying amount that would have been determined had no impairment loss been recognised for the asset (or cash-generating unit) in prior years. A reversal of an impairment loss is recognised immediately in the Statement of Profit and Loss.

#### (i) Inventories:

#### Inventories are valued as follows:

#### (i) Raw materials, fuel, stores & spare parts and packing materials:

Raw Material, Fuel (except for coal lying at Port), Packing materials, Stores & Spares are valued at lower of moving weighted average cost (net of input tax credit) and net realisable value. Coal lying at Port is valued at lower of cost on specific consignment basis plus custom duty and net realisable value. However, materials held for use in the production of inventories are not written down below cost if the finished products in which they are used and expected to be sold at or above cost.

#### (ii) Work-in- progress (WIP), finished goods, stock-in-trade and trial run inventories:

Valued at lower of cost and NRV. Cost of Finished goods and WIP includes cost of raw materials, cost of conversion and other costs incurred in bringing the inventories to their present location and condition. Cost of inventories is computed on weighted average basis.

#### (iii) Waste / Scrap:

#### Waste / Scrap inventory is valued at NRV.

Net realisable value is the estimated selling price in the ordinary course of business, less the estimated costs of completion and the estimated costs necessary to make the sale.

#### (j) Borrowing Costs:

General and specific borrowing costs that are attributable to the acquisition, construction or production of a qualifying asset are capitalised as part of the cost of such asset till such time the asset is ready for its intended use and borrowing costs are being incurred. A qualifying asset is an asset that necessarily takes a substantial period of time to get ready for its intended use. All other borrowing costs are recognised as an expense in the period in which they are incurred.

Borrowing cost includes interest expense, amortization of discounts, hedge related cost incurred in connection with foreign currency borrowings, ancillary costs incurred in connection with borrowing of funds and exchange difference arising from foreign currency borrowings to the extent they are regarded as an adjustment to the Interest cost.

#### (k) Provisions, Contingent Liabilities and Contingent Assets:

Provisions are recognised when the Company has a present obligation (legal or constructive) as a result of a past event and it is probable that an outflow of resources, that can be reliably estimated, will be required to settle such an obligation.

If the effect of the time value of money is material, provisions are determined by discounting the expected future cash flows to net present value using an appropriate pre-tax discount rate that reflects current market assessments of the time value of money and, where appropriate, the risks specific to the liability. Unwinding of the discount is recognised in the Statement of Profit and Loss as a finance cost. Provisions are reviewed at each reporting date and are adjusted to reflect the current best estimate.

A present obligation that arises from past events where it is either not probable that an outflow of resources will be required to settle or a reliable estimate of the amount cannot be made, is disclosed as a contingent liability. Contingent liabilities are also disclosed when there is a possible obligation arising from past events, the existence of which will be confirmed only by the occurrence or non-occurrence of one or more uncertain future events not wholly within the control of the Company.

Claims against the Company where the possibility of any outflow of resources in settlement is remote, are not disclosed as contingent liabilities.

Contingent assets are not recognised or disclosed in financial statements since this may result in the recognition of income that may never be realised. However, when the realisation of income is virtually certain, then the related asset is not a contingent asset and is recognised.

#### (I) Mines Restoration Provision:

An obligation for restoration, rehabilitation and environmental costs arises when environmental disturbance is caused by the development or ongoing extraction from mines. Costs arising from restoration at closure of the mines and other site preparation work are provided for based on their discounted net present value, with a corresponding amount being capitalised at the start of each project. The amount provided for is recognised, as soon as the obligation to incur such costs arises. These costs are charged to the Statement of Profit and Loss over the life of the operation through the depreciation of the asset and the unwinding of the discount on the provision. The cost are reviewed periodically and are adjusted to reflect known developments which may have an impact on the cost or life of operations. The cost of the related asset is adjusted for changes in the provision due to factors such as updated cost estimates, new disturbance and revisions to discount rates. The adjusted cost of the asset is depreciated prospectively over the lives of the assets to which they relate. The unwinding of the discount is shown as a finance cost in the Statement of Profit and Loss.

#### **Revenue Recognition:** (m)

#### (i) Revenue from Contracts with Customers

(a) Revenue is recognized on the basis of approved contracts regarding the transfer of goods or services to a customer for an amount that reflects the consideration to which the entity expects to be entitled in exchange for those goods or services. Company is having offtake agreement with the holding company to take the material on ex works basis accordingly revenue has been recognised on ex works basis.

(b) Revenue is measured at the fair value of consideration received or receivable taking into account the amount of discounts, incentives, volume rebates, outgoing taxes on sales. Any amounts receivable from the customer are recognised as revenue after the control over the goods sold are transferred to the customer which is generally on dispatch of goods.

(ii) Dividend income is accounted for when the right to receive the income is established.

(iii) Interest income is recognised using the Effective Interest Method.

#### (n) Lease:

Effective 1st April, 2019, the company has applied Ind AS 116 using the modified retrospective approach and therefore the comparative information has not been restated and continues to be reported under Ind AS 17.

The Company has adopted Indian Accounting Standard (Ind AS) 116 - 'Leases' ('the 'Standard''), with effective from April 1, 2019 using the modified retrospective method under the transitional provisions of Ind AS 116 and has taken the cumulative adjustment to retained earnings of ₹ 313.90 lakhs as on April 1, 2019, which is the date of the first application of the standard.

#### As a lessee

The Company recognizes a right-of-use asset ("ROU") and a lease liability at the lease commencement date. The ROU is initially measured at cost, which comprises the initial amount of the lease liability adjusted for any lease payments made at or before the commencement date, plus any initial direct costs incurred and an estimate of costs to dismantle and remove the underlying asset or to restore the underlying asset or the site on which it is located, less any lease incentives received.

The ROU is subsequently depreciated using the straight-line method from the commencement date to the end of the lease term.

The lease liability is initially measured at the present value of the lease payments that are not paid at the commencement date, discounted using the interest rate implicit in the lease or, if that rate cannot be readily determined, and company's incremental borrowing rate. Generally, the company uses its incremental borrowing rate as the discount rate.

The lease liability is measured at amortised cost using the effective interest method, except those which is payable other than functional currency which is measured at fair value through P&L. It is remeasured when there is a change in future lease payments arising from a change in an index or rate, if there is a change in the company's estimate of the amount expected to be payable under a residual value guarantee, or if company changes its assessment of whether it will exercise a purchase, extension or termination option.

When the lease liability is remeasured in this way, a corresponding adjustment is made to the carrying amount of the ROU, or is recorded in Statement of Profit or Loss if the carrying amount of the ROU has been reduced to zero.

The company presents ROU separately and lease liabilities in 'Financial Liabilities' in the Balance Sheet.

#### Short-term leases and leases of low-value assets

The Company has elected not to recognise ROU and lease liabilities for

- short term leases that have a lease term of 12 months or lower and
  - Leases of low value assets.

The Company recognises the lease payments associated with these leases as an expense over the lease term.

#### Under Ind AS 17

In the comparative period, Leases were classified as finance leases whenever the terms of the lease transfer substantially all the risks and rewards of ownership to the lessee. All other leases are classified as Operating Leases.

Operating Lease: Lease rentals are charged or recognised in the Statement of Profit and Loss on a straight-line basis over the lease term, except where the payment are structured to increase in line with expected general inflation to compensate for the expected inflationary cost increase.

Finance Lease: Assets held under finance leases are recognised as assets of the Company at their fair value at the inception of the lease or, if lower, at the present value of the minimum lease payments. The corresponding liability to the lessor is included in the Balance Sheet as a finance lease obligation. Lease payments are apportioned between finance charges and reduction of the lease obligation so as to achieve a constant rate of interest on the remaining balance of the liability. Finance charges are charged to the Statement of Profit and Loss, unless they are directly attributable to qualifying assets, in which case they are capitalised in accordance with the Company's policy on borrowing costs.

#### As a lessor

Lease income from operating leases where the Company is a lessor is recognised in income over the lease term. The respective leased assets are included in the balance sheet based on their nature.

#### (o) **Employee benefits:**

#### Gratuitv

The gratuity, a defined benefit plan, payable to the employees is the based on the Employees' service and last drawn salary at the time of the leaving of the services of the Company and is in accordance with the Rules of the Company for payment of Gratuity. Liability with regards to gratuity plan is determined using the projected unit credit method, with actuarial valuations being carried out by a qualified independent actuary at the end of each annual reporting period. Remeasurement, comprising actuarial gains and losses, the effect of the changes to the asset ceiling (if applicable) and the return on plan assets (excluding net interest), is reflected immediately in the Balance Sheet with a charge or credit recognised in Other Comprehensive Income (OCI) in the period in which they occur. Re-measurement recognised in OCI is reflected immediately in retained earnings and will not be reclassified to Statement of Profit and Loss. Past service cost is recognised in the Statement of Profit and Loss in the period of a plan amendment. Interest is calculated by applying the discount rate at the beginning of the period to the net defined benefit liability or asset and is recognised in the Statement of Profit and Loss. Defined benefit costs are categorised as follows:

(i) service cost (including current service cost, past service cost, as well as gains and losses on curtailments and settlements); (ii) net interest expense or income; and (iii)re-measurement

The present value of the defined benefit plan liability is calculated using a discount rate which is determined by reference to market yields at the end of the reporting period on government bonds.

The defined benefit obligation recognised in the Balance Sheet represents the actual deficit or surplus in the Company's defined benefit plans. Any surplus resulting from this calculation is limited to the present value of any economic benefits available in the form of refunds from the plans or reductions in future contributions to the plans.

#### **Provident Fund**

The eligible employees of the Company are entitled to receive benefits in respect of provident fund, which is a defined benefit plan, for which both the employees and the Company make monthly contributions at a specified percentage of the covered employees' salary.

#### Superannuation

Certain employees of the Company are eligible for participation in defined contribution plans such superannuation and national pension fund. Contributions towards these funds are recognized as an expense periodically based on the contribution by the Company, since Company has no further obligation beyond its periodic contribution.

#### Other employee benefits

A liability is recognised for benefits accruing to employees in respect of wages and salaries, annual leave and sick leave in the period the related service is rendered.

Liabilities recognised in respect of short-term employee benefits are measured at the undiscounted amount of the benefits expected to be paid in exchange for the related service.

Liabilities recognised in respect of other long-term employee benefits are measured using the projected unit credit method by a qualified independent actuary at the end of each annual reporting period, at the present value of the estimated future cash outflows expected to be made by the Company in respect of services provided by employees up to the reporting date. Remeasurement gains / losses are recognised in the Statement of Profit and Loss in the period in which they arise.

#### (p) Income Taxes:

Income Tax expenses comprise current tax and deferred tax charge or credit.

Current Tax is measured on the basis of estimated taxable income for the current accounting period in accordance with the applicable tax rates and the provisions of the Income-tax Act, 1961 and other applicable tax laws.

Deferred tax is recognised, on all temporary differences at the reporting date between the tax base of assets and liabilities and their carrying amounts for financial reporting purposes. Deferred tax assets and liabilities are measured at the tax rates that are expected to be applied to the temporary differences when they reverse, based on the laws that have been enacted or substantively enacted at the reporting date. Tax relating to items recognised directly in equity or OCI is recognised in equity or OCI and not in the Statement of Profit and Loss. MAT Credits are in the form of unused tax credits that are carried forward by the Company for a specified period of time, hence it is grouped with Deferred Tax Asset. MAT is recognised as an asset only when and to the extent there is convincing evidence that the Company will pay normal income tax during the specified period.

Current tax assets and current tax liabilities are offset when there is a legally enforceable right to set off the recognised amounts and there is an intention to settle the asset and the liability on a net basis. Deferred tax assets and deferred tax liabilities are offset when there is a legally enforceable right to set off current tax assets against current tax liabilities; and the deferred tax assets and the deferred tax liabilities relate to income taxes levied by the same taxation authority.

A deferred tax asset is recognised to the extent that it is probable that future taxable profits will be available against which the temporary difference can be utilised. Deferred tax assets are reviewed at each reporting date and are recognised / reduced to the extent that it is probable / no longer probable respectively that the related tax benefit will be realised.

In case of foreign subsidiary & step down subsidiary companies Income Tax / Deferred Tax have been provided in accordance with laws of country in which the Company is operating.

#### (q) Earnings Per Share:

Basic Earnings Per Share ("EPS") is computed by dividing the net profit / (loss) after tax for the year attributable to the equity shareholders by the weighted average number of equity shares outstanding during the year. The weighted average number of equity shares outstanding during the year is adjusted for treasury shares.

For the purpose of calculating diluted earnings per share, net profit / (loss) after tax for the year attributable to the equity shareholders is divided by the weighted average number of equity shares which could have been issued on the conversion of all dilutive potential equity shares and is adjusted for the treasury shares held by the Company to satisfy the exercise of the share options by the employees.

#### (r) Foreign Currency transactions:

Transactions in currencies other than the Company's functional currency (i.e. foreign currencies) are recognised at the rates of exchange prevailing at the dates of the transactions. At the end of each reporting period, monetary items denominated in foreign currencies are translated at the rates prevailing at that date. Non-monetary items carried at fair value that are denominated in foreign currencies are translated at the rates prevailing at the date when the fair value was determined. Non-monetary items that are measured in terms of historical cost in a foreign currency are translated using the exchange rate as at the date of initial transactions.

Exchange differences on monetary items are recognised in the Statement of Profit and Loss in the period in which they arise except for:

(i) exchange differences on foreign currency borrowings relating to assets under construction for future productive use, which are included in the cost of those assets when they are regarded as an adjustment to interest costs on those foreign currency borrowings;

(ii) exchange differences relating to qualifying effective cash flow hedges and qualifying net investment hedges in foreign operations which are recognised in OCI.

#### (s) Financial Instruments:

Financial assets and financial liabilities are recognised when a Company becomes a party to the contractual provisions of the instruments.

#### **Initial Recognition:**

Financial assets and financial liabilities are initially measured at fair value. Transaction costs that are directly attributable to the acquisition or issue of financial assets and financial liabilities (other than financial assets and financial liabilities at fair value through profit or loss and ancillary costs related to borrowings) are added to or deducted from the fair value of the financial assets or financial liabilities, as appropriate, on initial recognition. Transaction costs directly attributable to the acquisition of financial assets or financial liabilities at fair value through profit or loss are charged to the Statement of Profit and Loss over the tenure of the financial assets or financial liabilities.

#### **Classification and Subsequent Measurement: Financial Assets**

The Company classifies financial assets as subsequently measured at amortised cost, Fair Value through Other Comprehensive Income ("FVOCI") or Fair Value through Profit or Loss ("FVTPL") on the basis of following:

(i) the entity's business model for managing the financial assets and

(ii)the contractual cash flow characteristics of the financial asset.

#### Amortised Cost:

A financial asset shall be classified and measured at amortised cost if both of the following conditions are met:

(i) the financial asset is held within a business model whose objective is to hold financial assets in order to collect contractual cash flows and

(ii) the contractual terms of the financial asset give rise on specified dates to cash flows that are solely payments of principal and interest on the principal amount outstanding.

In case of financial assets classified and measured at amortised cost, any interest income, foreign exchange gains or losses and impairment are recognised in the Statement of Profit and Loss.

#### Fair Value through OCI:

A financial asset shall be classified and measured at fair value through OCI if both of the following conditions are met:

(i) the financial asset is held within a business model whose objective is achieved by both collecting contractual cash flows and selling financial assets and

(ii) the contractual terms of the financial asset give rise on specified dates to cash flows that are solely payments of principal and interest on the principal amount outstanding.

#### Fair Value through Profit or Loss:

A financial asset shall be classified and measured at fair value through profit or loss unless it is measured at amortised cost or at fair value through OCI.

All recognised financial assets are subsequently measured in their entirety at either amortised cost or fair value, depending on the classification of the financial assets.

For financial assets at FVTPL, net gains or losses, including any interest or dividend income, are recognised in the Statement of Profit and Loss.

#### Classification and Subsequent Measurement: Financial liabilities

Financial liabilities are classified as either financial liabilities at FVTPL or 'other financial liabilities'.

#### **Financial Liabilities at FVTPL:**

Financial liabilities are classified as at FVTPL when the financial liability is held for trading or is a derivative (except for effective hedge) or are designated upon initial recognition as FVTPL.

Gains or Losses, including any interest expense on liabilities held for trading are recognised in the Statement of Profit and Loss.

#### **Other Financial Liabilities:**

Other financial liabilities (including borrowings and trade and other payables) are subsequently measured at amortised cost using the effective interest method.

The effective interest rate is the rate that exactly discounts estimated future cash payments (including all fees and points paid or received that form an integral part of the effective interest rate, transaction costs and other premiums or discounts) through the expected life of the financial liability, or (where appropriate) a shorter period, to the amortised cost on initial recognition.

Interest expense (based on the effective interest method), foreign exchange gains and losses, and any gain or loss on derecognition is recognised in the Statement of Profit and Loss.

#### Impairment of financial assets:

Expected credit losses are recognized for all financial assets subsequent to initial recognition other than financials assets in FVTPL category. For financial assets other than trade receivables, as per Ind AS 109, the Company recognises 12 month expected credit losses for all originated or acquired financial assets if at the reporting date the credit risk of the financial asset has not increased significantly since its initial recognition. The expected credit losses are measured as lifetime expected credit losses if the credit risk on financial asset increases significantly since its initial recognition.

The Company's trade receivables do not contain significant financing component and as per simplified approach, loss allowances on trade receivables are measured using provision matrix at an amount equal to life time expected losses i.e. expected cash shortfall.

The impairment losses and reversals are recognised in Statement of Profit and Loss.

#### Derecognition of financial assets and financial liabilities:

The Company derecognises a financial asset when the contractual rights to the cash flows from the asset expire, or when it transfers the financial asset and substantially all the risks and rewards of ownership of the asset to another party. If the Company neither transfers nor retains substantially all the risks and rewards of ownership and continues to control the transferred asset, the Company recognises its retained interest in the asset and an associated liability for amounts it may have to pay. If the Company retains substantially all the risks and rewards of ownership of a transferred financial asset, the Company continues to recognise the financial asset and also recognises an associated liability for amounts it has to pay.

On derecognition of a financial asset, the difference between the asset's carrying amount and the sum of the consideration received and receivable and the cumulative gain or loss that had been recognised in OCI and accumulated in equity is recognised in the Statement of Profit and Loss.

The Company de-recognises financial liabilities when and only when, the Company's obligations are discharged, cancelled or have expired. The difference between the carrying amount of the financial liability de-recognised and the consideration paid and payable is recognised in the Statement of Profit and Loss.

#### **Financial Guarantee Contract Liabilities**

Financial Guarantee Contract Liabilities are disclosed in financial statements in accordance with Ind AS 37 - Provisions, Contingent Liabilities and Contingent Assets.

#### (t) Cash and cash equivalents:

Cash and cash equivalents in the Balance Sheet comprise cash at bank and in hand and short-term deposits with banks that are readily convertible into cash which are subject to insignificant risk of changes in value and are held for the purpose of meeting short-term cash commitments.

#### (u) Financial liabilities and equity instruments:

#### (i) Classification as debt or equity

Debt and equity instruments issued by the Company are classified as either financial liabilities or as equity in accordance with the substance of the contractual arrangements and the definitions of a financial liability and an equity instrument.

#### (ii) Equity instruments

An equity instrument is any contract that evidences a residual interest in the assets of an entity after deducting all of its liabilities. Equity instruments issued by a Company are recognised at the proceeds received.

#### (v) Derivative financial instruments:

The Company enters into derivative financial instruments viz. foreign exchange forward contracts, interest rate swaps and cross currency swaps to manage its exposure to interest rate, foreign exchange rate risks and commodity prices. The Company does not hold derivative financial instruments for speculative purposes.

Derivatives are initially recognised at fair value at the date the derivative contracts are entered into and are subsequently remeasured to their fair value at the end of each reporting period. The resulting gain or loss is recognised in profit or loss immediately excluding derivatives designated as cashflow hedge.

#### (w) Segment Reporting: Identification of Segments:

An operating segment is a component of the Company that engages in business activities from which it may earn revenues and incur expenses, whose operating results are regularly reviewed by the company's Chief Operating Decision Maker ("CODM") to make decisions for which discrete financial information is available. Based on the management approach as defined in Ind AS 108, the CODM evaluates the Company's performance and allocates resources based on an analysis of various performance indicators by business segments and geographic segments.

#### (x) Cash flow statement

Cash flows are reported using the indirect method, whereby profit before tax is adjusted for the effects of transactions of non-cash nature and any deferrals or accruals of past or future cash receipts or payments. The cash flows from operating, investing and financing activities of the Company are segregated based on the available information.

#### Note 1 (B) Critical accounting judgements and key sources of estimation uncertainty:

The preparation of the Company's financial statements requires management to make judgements, estimates and assumptions that affect the reported amounts of revenues, expenses, assets and liabilities, and the accompanying disclosures, and the disclosure of contingent liabilities. Uncertainty about these assumptions and estimates could result in outcomes that require a material adjustment to the carrying amount of assets or liabilities affected in future periods.

#### Key assumptions:

The key assumptions concerning the future and other key sources of estimation uncertainty at the reporting date, that have a significant risk of causing a material adjustment to the carrying amounts of assets and liabilities within the next financial year, are described below. The Company based its assumptions and estimates on parameters available when the financial statements were prepared. Existing circumstances and assumptions about future developments, however, may change due to market changes or circumstances arising that are beyond the control of the Company. Such changes are reflected in the assumptions when they occur.

#### (i) Useful Lives of Property, Plant & Equipment and Intangible Assets:

The Company uses its technical expertise along with historical and industry trends for determining the economic life of an asset/component of an asset. The useful lives are reviewed by management periodically and revised, if appropriate. In case of a revision, the unamortised depreciable amount is charged over the remaining useful life of the assets. In case of certain mining rights the amortisation is based on the extracted quantity to the total mineral reserve.

#### (ii) Fair value measurement of financial instruments:

When the fair values of financial assets and financial liabilities recorded in the balance sheet cannot be measured based on quoted prices in active markets, their fair value is measured using valuation techniques including the Discounted Cash Flow model. The inputs to these models are taken from observable markets where possible, but where this is not feasible, a degree of judgement is required in establishing fair values. Judgements include considerations of inputs such as liquidity risk, credit risk and volatility.

### (iii) Defined benefit plans:

The cost of the defined benefit gratuity plan and the present value of the gratuity obligation are determined using actuarial valuations. An actuarial valuation involves making various assumptions that may differ from actual developments in the future. These include the determination of the discount rate, future salary increases and mortality rates. Due to the complexities involved in the valuation and its long-term nature, a defined benefit obligation is highly sensitive to changes in these assumptions. All assumptions are reviewed at each reporting date.

#### (iv) Mines Restoration Obligation:

In determining the fair value of the Mines Restoration Obligation, assumptions and estimates are made in relation to discount rates, the expected cost of mines restoration and the expected timing of those costs.

#### (v) Disposal Groups:

During the Previous year, the fair value of net assets held for sale for operations located at China and Dubai through subsidiaries are determined by an independent valuer based on the 'Enterprise Value (EV)' of these Companies using Comparable Company Multiple (CCM) method. However, during the current year, the management is under discussion with prospective buyers and have received quotes which under evaluation. The management has used such quotes obtained from prospective buyers to arrive at fair value of the net assets held for sale.

Date: May 7,2020

#### Notes to Consolidated financial statements for the year ended 31st March, 2020

#### Note no. - 2

#### Property, Plant and Equipment, Capital work-in-progress and Other Intangible Assets

Property, Plant and Equipment, Capital work-in-progress and Other Intangible Assets										(Rs. in Lakhs)			
	Property, Plant and Equipment									Other Intangible Assets			
Particulars	Freehold Land	Leasehold Land	Building (Including Roads)	Plant and Machinery	Railway Sidings	Furniture & Fixtures	Vehicles	Office and Other Equipments	Total	Mines Exploration & Development Expenses	Computer Software	Total	Grand Total
Gross Block													
As at 1st April, 2018	25,536.71	67,993.90	8,810.95	1,87,498.46	2,980.18	297.19	331.61	613.38	2,94,062.38	1,127.41	818.06	1,945.47	2,96,007.85
Additions during the year	-	1,892.96	-	669.31	-	2.41	13.51	44.02	2,622.21	-	-	-	2,622.21
Sales/ Transfers/ Adjustments	2,640.00	(2,640.00)	-	1,082.29	-	-	7.38	-	1,089.67	-	-	-	1,089.67
Total as at 31st March, 2019	22,896.71	72,526.86	8,810.95	1,87,085.48	2,980.18	299.60	337.74	657.40	2,95,594.92	1,127.41	818.06	1,945.47	2,97,540.39
Depreciation/Amortisation													
As at 1st April, 2018	-	2,530.78	6,149.23	1,11,027.91	1,759.77	281.28	296.96	584.77	1,22,630.70	717.33	814.47	1,531.80	1,24,162.50
Additions during the year	-	1,105.27	140.50	5,246.94	201.98	12.32	31.08	27.51	6,765.60	12.57	3.59	16.16	6,781.76
Sales/ Transfers/ Adjustments	-	-	-	1,082.29	-	-	0.18	-	1,082.47	-	-	-	1,082.47
Total as at 31st March, 2019	-	3,636.05	6,289.73	1,15,192.56	1,961.75	293.60	327.86	612.28	1,28,313.83	729.90	818.06	1,547.96	1,29,861.79
Net Depreciated Block													
Total as at 31st March, 2019	22,896.71	68,890.81	2,521.22	71,892.92	1,018.43	6.00	9.88	45.12	1,67,281.09	397.51	-	397.51	1,67,678.60
Capital Work-in-Progress													
Total as at 31st March, 2019													958.27

Gross Block													
As at 1st April, 2019	22.896.71	72,526.86	8.810.95	1,87,085.48	2,980.18	299.60	337.74	657.40	2,95,594.92	1,127.41	818.06	1.945.47	2,97,540.39
Additions during the year		-	679.02	4,137.72	-,	12.95	110.18	108.42	5,048.29	_,	-	-	5,048.29
Sales/ Retirement /Adjustment	-	-		1,183.28			13.84		1,197.12	-	20.34	20.34	1,217.46
Transfers			(30.54)	149.59	21.53	(22.23)		(87.32)	31.03	-	(31.03)	(31.03)	-
Total as at 31st March, 2020	22,896.71	72,526.86	9,520.51	1,89,890.33	2,958.65	334.78	434.08	853.14	2,99,415.06	1,127.41	828.75	1,956.16	3,01,371.22
Depreciation/Amortisation													
As at 1st April, 2019	-	3,636.05	6,289.73	1,15,192.56	1,961.75	293.60	327.86	612.28	1,28,313.83	729.90	818.06	1,547.96	1,29,861.79
Additions during the year	-	1,105.61	122.43	5,434.34	201.05	2.86	16.68	28.18	6,911.15	10.00	-	10.00	6,921.15
Sales/ Retirement /Adjustment	-	-		890.47			11.34		901.81	-	20.34	20.34	922.15
Transfers			(22.62)	144.54	18.69	(21.12)		(88.46)	31.03		(31.03)	(31.03)	-
Total as at 31st March, 2020	-	4,741.66	6,434.78	1,19,591.89	2,144.11	317.58	333.20	728.92	1,34,292.14	739.90	828.75	1,568.65	1,35,860.79
Net Depreciated Block													
Total as at 31st March, 2020	22,896.71	67,785.20	3,085.73	70,298.44	814.54	17.20	100.88	124.22	1,65,122.92	387.51	-	387.51	1,65,510.43
Capital Work-in-Progress													
Total as at 31st March, 2020													1,632.68
Gross Block - Right of Use Assets													
As at 1st April, 2019		-		2,019.90					2,019.90		-	-	2,019.90
Additions during the year	-	-	-	_,	-	-		-	_,	-	-	-	_,
Sales/ Transfers/ Adjustments	-	-	-	-	-	-	-	-	-	-	-	-	-
Total as at 31st March, 2020	-	-	-	2,019.90	-	-	-	-	2,019.90	-	-	-	2,019.90
Depreciation/Amortisation													
As at 1st April, 2019	-	-	-	662.33	-	-	-	-	662.33	-	-	-	662.33
Additions during the year	-	-	-	252.49	-	-	-	-	252.49	-	-	-	252.49
Sales/ Transfers/ Adjustments	-	-	-	-	-	-	-	-	-	-	-	-	-
Total as at 31st March, 2020	-	-	-	914.82	-	-	-	-	914.82	-	-	-	914.82
	-												
Total as at 31st March, 2020	-	-	-	1,105.08	-	-	-	-	1,105.08	-	-	-	1,105.08
Net Depreciated Block													
Total as at 31st March, 2020	22,896.71	67,785.20	3,085.73	71,403.52	814.54	17.20	100.88	124.22	1,66,228.00	387.51	-	387.51	1,66,615.51
Capital Work-in-Progress													1 633 69
Total as at 31st March, 2020													1,632.68

Notes :

1. Buildings includes assets built on land not owned by the Company Rs. 398.02 Lakhs (Previous year Rs. 398.02 Lakhs).

2. Plant and Machinery includes assets built on land not owned by the Company Rs. 226.34 Lakhs (Previous year Rs. 226.34 Lakhs).

3. Freehold Land include assets for which ownership is not in the name of the Company - Gross Block of Rs. 10,150 Lakhs (Previous Year Rs. 10,150 Lakhs).

4. The Company has revalued its freehold land and leasehold land on 01.04.2015 resulting in increase in gross block by Rs. 5,247.37 Lakhs and Rs. 68,442.57 Lakhs respectively.

#### UltraTech Nathdwara Cement Limited

(formerly known as Binani Cement Limited)

(a wholly owned subsidiary of UltraTech Cement Limited)

#### Notes to Consolidated financial statements for the year ended 31st March, 2020

<u>Note no 3</u> Loans (Non-Current)				(Rs. in Lakhs)			
PARTICULARS     As at 31st March, 2020     As at 31st March, 2019							
Unsecured considered good Security Deposits Loans to others (secured)		967.81		1,412.64			
Loans to Others - receivable on discharge of corporate guarantee (contractual amount Rs. 170,945.92 Lakhs)	1,70,945.92		1,57,448.44				
Less : Provision for expected credit loss	64,308.44	1,06,637.48	58,775.52	98,672.92			
TOTAL		1,07,605.29		1,00,085.56			

Note no. - 4

Other Financial Assets (Non-Current) (Rs. in Lakhs)					
PARTICULARS As at 31st March, 2020			As at 31st March, 2019		
Deposit Accounts with Banks (remaining maturity of more than 12 months) (Lien against LC/ Margin Money etc.)		32.25		16.79	
TOTAL		32.25		16.79	

#### Note no. - 5

#### Other non-current assets

				(Rs. in Lakhs)
PARTICULARS	ARS As at 31st March, 2020		As at 31st N	Narch, 2019
Unsecured, considered good				
Capital Advances Less: Provision for doubtful recovery	12,572.93 10,125.34	2.447.59	10,594.53 10,125.34	469.19
Other Advances (includes payments made under protest to statutory authorities)	711.90	2,447.00	711.90	-105.15
Less: Provision for doubtful recovery	467.90	244.00	467.90	244.00
TOTAL		2,691.59		713.19

### Note no. - 6

Inventories (Rs. in Lakhs)					
PARTICULARS As a		arch, 2020	As at 31st March, 2019		
Raw Materials (Includes Rs. 6.16 Lakhs in transit (Previous Year Rs. 15.52 Lakhs)) Packing Material Work - In - Procress Finished Goods	950.11 285.49 2,836.33 739.50		191.49 222.28 3,261.09 1,007.18		
Stores and Spares parts (Includes Rs. 15.02 Lakhs in transit (Previous Year Rs. 330.59 Lakhs)) * Fuel (Includes Rs. nil in transit (Previous Year Rs. 34.29 Lakhs))	4,267.03 2,921.13	11,999.59	4,226.66 5,304.71	14,213.41	
TOTAL		11,999.59		14,213.41	

\* The stores & spares inventory is net of provision for diminution in value of stock of Rs. 387.31 Lakhs (Previous Year Rs. 541.46 Lakhs).

<u>Note no 7</u> Trade receivables				(Rs. in Lakhs)	
PARTICULARS	As at 31st March, 2020 As at 31st			1st March, 2019	
Unsecured, considered good (Includes Rs. nil (Previous Year Rs. 459.47 Lakhs) from Holding Company)	-	-		497.65	
Unsecured, considered doubtful	-		61,943.41		
Less : Provision for expected credit loss	-	-	61,943.41	-	
TOTAL		-		497.65	

### <u>Note no. - 8</u>

Cash and cash equivalents (Rs. in Lakhs)					
PARTICULARS	As at 31st M	March, 2019			
Balances with Banks					
Current Accounts	186.65		662.90		
Deposit Accounts (original maturity of less than 3 months)	53.70	240.35	53.24	716.14	
Cheques, drafts on hand		- 1		0.74	
Cash on hand		9.76		5.42	
TOTAL		250.11		722.30	

Note no 9 Bank balances other than Cash and cash equivalents (Rs. in Lakhs)					
PARTICULARS	As at 31st March, 2020			As at 31st March, 2019	
Deposit Accounts (Lien against LC/ Margin Money, etc.) Deposit Accounts (remaining maturity of more than 3 months but less than 12 months)	6,392.05 3.93		6,340.96 6.64		
Balance with Banks *	170.49	6,566.47	168.69	6,516.29	
TOTAL		6,566.47		6,516.29	

\* Bank accounts freezed by Govt. Authorities, the balance of which is not available to the Company.

### Note no. - 10

PARTICULARS	As at 31st M	arch, 2020	As at 31st Marc	h, 2019
Loans to related parties (secured)				
Due from Subsidiary Companies (receivable on discharge of corporate				
guarantee) - Credit Impaired (contractual amount Rs. 27225.79 Lakhs	27,225.79		28,117.64	
and other advances)				
Less : Provision for expected credit loss	27,225.79	-	28,117.64	-
Loans to employees		16.78		8.50
Loans to others (Unsecured)				
Inter Corporate Deposits - Credit Impaired	-		1,14,857.24	
Less : Provision for expected credit loss	-		1,14,857.24	-
Loans to others (secured) - receivable on discharge of corporate				
guarantee				
Considered good		8,323.15		6,396.84
Credit Impaired (Rs Nil ( Previous year contractual amount Rs.			70,633.95	
70,633.95 Lakhs))	-		70,055.95	
Less : Provision for expected credit loss	-	-	70,633.95	-
TOTAL		8,339.93		6,405.34

### <u>Note no. - 11</u>

Other Financial Assets (Current) (Rs. in Lakhs					
PARTICULARS	As at 31st l	As at 31st March, 2020		March, 2019	
Interest Receivable Derivative Assets	130.20 -		155.92 2,917.80		
Other Receivable Account	146.06	276.26	55.56	3,129.28	
TOTAL		276.26		3,129.28	

Note no. - 12

Other current assets (Rs. in Lakhs)					
PARTICULARS	As at 31st March, 2020		As at 31st I	March, 2019	
Others (Unsecured, considered good)					
Balance with Statutory Authorities	8.80		59.06		
Advance to Suppliers	328.79		748.17		
Prepaid Expenses	149.34		122.99		
Other Advances (Includes Rs. 157.68 Lakhs (Previous Year Rs. nil) from Holding Company))	616.68	1,103.61	587.58	1,517.80	
Others (Unsecured, considered doubtful)					
Balance with Statutory Authorities	4,825.71		4,825.71		
Less: Provision for doubtful recovery	4,825.71	-	4,825.71	-	
Advance to Suppliers	-		429.90		
Less: Provision for doubtful recovery	-	-	429.90	-	
TOTAL		1,103.61		1,517.80	

### <u>Note no. - 13</u>

Equity Share Capital (Rs. in Lakhs)				
PARTICULARS	As at 31st March, 20	020	As at 31st M	March, 2019
Authorised				
4,000,000,000 Equity Shares (Previous Year 4,000,000,000) of Rs. 10/- each	4	,00,000.00		4,00,000.00
200,000,000 Preference Shares (Previous Year 200,000,000) of Rs. 100/- each	2	,00,000.00		2,00,000.00
TOTAL	6	,00,000.00		6,00,000.00
Issued, Subscribed and Paid up 3,400,000,000 (Previous Year 3,400,000,000) Equity Shares of Rs. 10/- each fully paid-up	3	,40,000.00		3,40,000.00
TOTAL	3	,40,000.00		3,40,000.00

Equity Shares :

1) 3,400,000,000 - 100% (Previous year 340,000,000 - 100%) Equity Shares of Rs 10/- each fully paid-up held by the Holding Company UltraTech Cement Limited.

2) Reconciliation of number of shares outstanding at the beginning and at the end of the year

Particulars	No. of shares	(Rs. in Lakhs)	No. of shares	(Rs. in Lakhs)
Outstanding at the beginning of the year	3,40,00,00,000	3,40,000.00	18,86,01,274	18,860.13
Less : Shares cancelled during the year (Refer note no. 3)	-	-	18,86,01,274	18,860.13
Add : Shares issued / converted during the year (Refer note no. 4)	-	-	3,40,00,00,000	3,40,000.00
Outstanding at the end of the year	3,40,00,00,000	3,40,000.00	3,40,00,00,000	3,40,000.00

3) During previous year, the Approved Resolution Plan (ARP) provided for cancellation of the shares held by the erstwhile shareholders, the face value of the shares cancelled has been adjusted against the debit balance of retained earnings.

4) During previous year, as per Approved resolution plan Company has issued 1,500,000,000 equity shares of Rs. 10 each and 190,000,000 8.5% Cumulative Redeemable Preference Shares of Rs. 100 each to UltraTech Cement Limited. However the said Preference share has been converted into 1,900,000,000 Equity shares of Rs 10 each on March 20, 2019.

5) Terms / Rights attached to equity shares:

The Company has only one class of equity shares having a par value of Rs. 10 per share. Each holder of equity shares is entitled to one vote per share.

In the event of liquidation of the Company, the holders of equity shares will be entitled to receive remaining assets of the Company, after distribution of preferential amounts. The distribution will be in proportion to the number of equity shares held by the shareholders

## <u>Note no. - 14</u>

Other Equity (Rs. in Lakhs)				
PARTICULARS As at 31st March, 2020		Narch, 2020	As at 31st N	1arch, 2019
Capital Redemption Reserve				
As per Last Balance Sheet		1,450.00		1,450.00
General Reserve				
As per Last Balance Sheet	10,613.27		7,843.00	
Add : Transaction cost towards issue of equity shares	-		(150.00)	
Add: Interest waiver on preference shares by the Holding Company	-	10,613.27	2,920.27	10,613.27
Balance In Profit & Loss Account		•		
As per Last Balance Sheet	(4,76,221.02)		(5,02,186.01)	
Less : Modified Retrospective impact of Leases	313.90		-	
	(4,75,907.12)		(5,02,186.01)	
Transferred from Statement of Profit and Loss	4,951.93		(5,936.03)	
Other comprehensive income for the year	(68.49)		(27.21)	
Cancellation of equity & preference shares (refer note no. 13(3))	-		23,318.94	
Less : Foreign subsidiaries reclassified as "held for sale"		(4,71,023.68)	8,609.29	(4,76,221.02)
TOTAL		(4,58,960.41)		(4,64,157.75)

#### Nature and purpose of reserves :

(1) Capital Redemption Reserve - The Company has recognised Capital Redemption Reserve on buyback of equity shares from its retained earnings. The amount in Capital Redemption Reserve is equal to nominal amount of the equity shares bought back.

(2) General Reserve - The Company has transferred a portion of the net profit of the Company before declaring dividend to general reserve pursuant to the earlier provisions of Companies Act 1956.

(3) Equity component of Compound Instrument (Non-cumulative Preference Shares) - Equity component of Compound Instrument represents difference between consideration received and fair value of liability, net off income tax effect, on initial recognition of Compound Instrument

(4) Foreign Currency Translation Reserve : Exchange differences relating to the translation of the results and net assets of the Group's

foreign operations from their functional currencies to the Group's presentation currency (i.e. Rs.) are accumulated in foreign currency translation reserve.

#### Note no. - 15 Borrowings (Non-Current)

Borrowings (Non-Current) (Rs. in Lakh			
PARTICULARS	As at 31st March, 2020	As at 31st N	Narch, 2019
Term Loans			
From Bank			
Secured	2,69,291.14		2,69,963.10
Less: Current Maturities of Long term Debts (refer note no. 19)	(4,050.00)		(675.00)
TOTAL	2,65,241.14		2,69,288.10

Notes:

Secured by first mortgage and charge on all the immovable properties present and future, first charge by way of hypothecation on all movable assets present and future.

Loan from HDFC Bank Limited is Repayable in 76 quarterly installment beginning February 2020; 1 Yr moratorium, Year 2: 1%, Year 3 to 5: 3% per year, Year 6 & 7: 4% per year, Year 8: 4.5%, Year 9 & 10: 5% per year, Year 11: 5.5%, Year 12: 6%, Year 13 & 14: 6.5% per year, Year 15 to 19: 7% per year, Year 20: 8%.

Interest Rate : HDFC Bank 1 month MCLR.

### Note no. - 16

Provisions (Non-Current) (Rs. in Lakhs				
PARTICULARS	As at 31st I	March, 2020	As at 31st M	March, 2019
For Leave Encashment	400.41		281.51	
For Mines Restoration	458.35	858.76	424.40	705.91
TOTAL		858.76		705.91

#### Movement of provisions during the year as required by Ind AS - 37 "Provisions, Contingent Liabilities and Contingent Asset" specified under Section 133 of the Companies Act, 2013:

PARTICULARS	As at 31st March, 2020	As at 31st March, 2019
Opening Balance	424.40	-
Add: Provision during the year	-	392.96
Add: Unwinding of discount on Mine Restoration Provision	33.95	31.44
Closing Balance	458.35	424.40

#### Note no. - 17

Borrowings (Current)				(Rs. in Lakhs)
PARTICULARS	As at 31st March, 2020		As at 31st N	/larch, 2019
Loans repayable on demand				
From Bank				
Secured		340.90		-
From related party				
Unsecured	1	L,78,920.00		1,79,975.00
TOTAL	1	L,79,260.90		1,79,975.00

#### <u>Note no. - 18</u> . .

Trade payables		(Rs. in Lakhs)
PARTICULARS	As at 31st March, 2020	As at 31st March, 2019
Due to Micro and Small Enterprises (To the extent identified with available information)	317.60	54.13
Creditors for trade and other expenses (Includes Rs. 176.00 Lakhs (Previous Year Rs. 17.21) from Holding Company))	6,191.83	7,110.86
TOTAL	6,509.43	7,164.99

## (Rs in Lakhs)

### <u>Note no. - 19</u>

Other Financial Liabilities (Current) (Rs. in Lakhs)				
PARTICULARS	As at 31st March, 2020		As at 31st N	/larch, 2019
Current maturities of Long term debt Interest accrued but not due on borrowings (Includes Rs. 1,073.59 Lakhs	4,050.00		675.00	
(Previous Year Rs. 1,183.10) from Holding Company)) Derivative Liability	2,869.22 5,280.18		3,155.21 -	
Other Payable	155.84		113.78	
Security and other Deposits	181.41		165.07	
Liability for corporate/ bank guarantee	4,937.14		4,512.36	
Current maturities of Long term Finance Lease Obligations	152.34	17,626.13	-	8,621.42
TOTAL		17,626.13		8,621.42

Note no. - 20

Other current liabilities (Rs. in Lakh				(Rs. in Lakhs)
PARTICULARS	As at 31st March, 2020		As at 31st M	March, 2019
Statutory Dues Payable Others Advance from customers (Includes Rs. 8,084.76 Lakhs (Previous Year Rs.	3,238.49 8.51		6,763.99 60.20	
5,500 Lakhs) from Holding Company))	8,090.30	11,337.30	8,768.36	15,592.55
TOTAL		11,337.30		15,592.55

<u>Note no. - 21</u>

Provisions (Current) (Rs. in Lakh				(Rs. in Lakhs)
PARTICULARS	As at 31st	As at 31st March, 2020		March, 2019
Provision for employee benefits For Gratuity	113.33		-	
For Leave Encashment	50.31	163.64	35.02	35.02
TOTAL		163.64		35.02

### **UltraTech Nathdwara Cement Limited**

(formerly known as Binani Cement Limited) (a wholly owned subsidiary of UltraTech Cement Limited)

### Notes to Consolidated financial statements for the year ended 31st March, 2020

#### Note no. 22

**Revenue from operations** 

		(Rs. in Lakhs)
PARTICULARS	For the year ended 31st March, 2020	For the period 20.11.2018 to 31.03.2019
Sale of Products		
Cement	1,21,672.79	42,691.44
Clinker	6,010.77	204.32
Power Sale	4.93	-
Other operating revenues		114.58
Scrap Sales	551.60	-
Excess Provisions written back (Net)	7,889.32	
Unclaimed liabilities written back	459.42	
Rent Recovery	98.20	
TOTAL	1,36,687.03	43,010.34

#### Note no. 23

Other Income

other meome		
		(Rs. in Lakhs)
	For the year and ad	For the period
PARTICULARS	For the year ended	20.11.2018 to
	31st March, 2020	31.03.2019
Net Exchange Rate Gain	4,839.58	3,911.58
Interest Income (Fixed Deposits)	439.94	266.16
Interest Income (Others)	250.12	-
Profit on Sales of Investment (Current)	-	1,315.66
Other Miscellaneous Income	24.46	40.33
TOTAL	5,554.10	5,533.73

#### Note No. 24 Cost of materials consumed

		(Rs. in Lakhs)
	For the year ended	For the period
PARTICULARS	31st March, 2020	20.11.2018 to
	515t Warch, 2020	31.03.2019
Opening Stock	191.49	325.85
Add : Purchases	27,553.57	9,809.22
Less : Closing Stock	950.11	191.49
TOTAL	26,794.95	9,943.58

\* Net of closing stock in respect of Foreign subsidiaries classified as "held for sale"

#### Note no. 25

Changes in inventories of finished goods, work-in-progress and Stock-in-Trade

		(Rs. in Lakhs)
	For the year end	For the period
PARTICULARS	31st March, 202	20 11 2018 to
	515t Warch, 202	31.03.2019
(Increase)/ Decrease in Work-in-Process		
Opening Stock	3,261.0	1,180.18
Less: Closing Stock	2,836.3	3,261.09
	424.7	(2,080.91)
(Increase)/ Decrease in Finished Stocks		
Opening Stock	1,007.1	1,694.05
Less: Closing Stock	739.5	<b>i0</b> 1,007.18
	267.6	<b>686.87</b>
TOTAL	692.4	(1,394.04)

\* Net of closing stock in respect of Foreign subsidiaries classified as "held for sale"

#### Note no. 26 Employee benefit expense

Linployee benefit expense		
		(Rs. in Lakhs)
PARTICULARS	For the year ended 31st March, 2020	For the period 20.11.2018 to 31.03.2019
Salaries and Wages	4,922.96	1,530.81
Contribution to Provident and other Funds	342.45	124.99
Gratuity Expenses	313.40	40.68
Workmen and Staff Welfare Expenses	313.92	61.19
TOTAL	5,892.73	1,757.67

### Note no. 27

Finance Costs

		(Rs. in Lakhs)
PARTICULARS	For the year ended 31st March, 2020	For the period 20.11.2018 to 31.03.2019
Interest expenses	36,769.85	13,989.32
Unwinding of discount on 0.01% Non-cumulative preference shares	-	-
Interest on 8.5% cumulative redeemable Preference Shares	-	2,920.27
Interest on Discounting of Mines Restoration	33.95	11.37
Other borrowing costs	-	7.48
(Gain) / Loss on foreign currency transactions (net)	-	
Interest on lease liability	30.83	-
TOTAL	36,834.63	16,928.44

Note no. 28 Freight and Forwarding Expenses

		(Rs. in Lakhs)
	For the year ended	For the period
PARTICULARS	•	20.11.2018 to
	31st March, 2020	31.03.2019
On Finished Products	1,779.05	1,360.19
On Clinker Transfer	1,980.12	87.55
TOTAL	3,759.17	1,447.74

## Note no. 29

Other expenses

		(Rs. in Lakhs)
PARTICULARS	For the year ended 31st March, 2020	For the period 20.11.2018 to 31.03.2019
Packing Materials	5,596.71	1,924.55
Consumption of Stores and Spares	5,127.74	2,354.09
Repairs and Maintenance		
Buildings	413.72	41.19
Plant and Machinery	1,082.96	301.76
Others	1,198.35	366.65
Rent	11.44	51.67
Insurance	184.11	97.23
Rates and Taxes	181.09	275.53
Advertisement and Sales Promotion	2.44	1.00
Directors Fee	2.83	-
Provision for doubtful debts/ Receivables	-	-
Commission	-	
Miscellaneous Expenses (refer note no. 38 for Auditor's		
Remuneration)	2,073.00	1,655.06
TOTAL	15,874.39	7,068.72

## <u>Note no. 30</u>

Depreciation and Amortization Expense

Depreciation and Amortization Expense		
		(Rs. in Lakhs)
	For the year ended	For the period
	31st March, 2020	20.11.2018 to
	51St March, 2020	31.03.2019
Depreciation	6,911.15	2,422.45
Amortization	10.00	12.61
Obsolescence	292.82	3.60
Depreciation-ROU Assets	252.49	-
TOTAL	7,466.46	2,438.66

#### Note 31 Principles of Consolidation:

These Consolidated Financial Statements (CFS) are prepared on the following basis in accordance with Ind AS on "Consolidated Financial Statements" (Ind AS – 110), specified under Section 133 of the Companies Act, 2013.

#### (i) Subsidiaries

Subsidiaries are entities controlled by the Group. The Group controls an entity when it is exposed to, or has rights to, variable returns from its involvement with the entity and has the ability to affect those returns through its power over the entity. The financial statements of subsidiaries are included in the consolidated financial statements from the date on which controls commences until the date on which control ceases.

#### (ii) Non-controlling interest (NCI)

NCI are measured at their proportionate share of the acquiree's net identifiable assets at the date of acquisition. Changes in the Group's equity interest in a subsidiary that do not result in a loss of control are accounted for as equity transactions.

#### (iii) Loss of control

When the Group loses control over a subsidiary, it derecognizes the assets and liabilities of the subsidiary, and any related NCI and other components of equity. Any interest retained in the former subsidiary is measured at fair value at the date the control is lost. Any resulting gain or loss is recognized in profit or loss.

#### (iv) Transactions eliminated on consolidation

The financial statements of the Company, its Subsidiaries used in the consolidation procedure are drawn upto the same reporting date i.e. March 31, 2020.

The financial statements of the Company and its subsidiary companies are combined on a line-by-line basis by adding together the book values of like items of assets, liabilities, income and expenses. Intra-group balances and transactions, and any unrealized income and expenses arising from intra-group transactions, are eliminated. Unrealized losses are eliminated in the same way as unrealized gains, but only to the extent that there is no evidence of impairment. The Company follows uniform accounting policies for like transactions and other events in similar circumstances.

The Consolidated Financial Statements are comprised of the financial statements of the members of the Group as under:

Name of the Company		% Share	holding and
	Principal Place of	Voting Power	
	Business	As at March	As at March 31,
		31, 2020	2019
(i) Subsidiary Companies:			
(a) Smooth Energy Private Limited (formerly known as	Tudia	1000/	1000/
Binani Energy Private Limited) @	India	100%	100%
(b) Bahar Ready Mix Concrete Limited (formerly	Tudia	1000/	1000/
known as Binani Ready Mix Concrete Limited)@	India	100%	100%
(c) Merit Plaza Limited	India	100%	100%
(d) Swiss Merchandise Infrastructure Limited	India	100%	100%
(e) Krishna Holdings PTE Limited (KHPL) \$**	Singapore	100%	100%
(f) Bhumi Resources PTE Limited (BHUMI) \$	Singapore	100%	100%
(g) Murari Holdings Limited (MUHL)\$	British Virgin Islands	100%	100%
(h) Mukundan Holdings Limited (MHL) \$	British Virgin Islands	100%	100%
(i) Star Super Cement Industries LLC (formerly known as Binani Cement Factory LLC. (SSCILLC)) \$**	United Arab Emirates	100%	100%
(ia) Binani Cement (Tanzania) Limited \$*	Tanzania	100%*	100%*
(ib) BC Tradelink Limited., Tanzania \$*	Tanzania	100%*	100%*
(ic) Binani Cement (Uganda) Limited \$*	Uganda	100%*	100%*
(j) Shandong Binani Rogan Cement Company Limited (SBRCC), China \$	Republic of China	92.50%	92.50%
(k) PT Anggana Energy resources (Anggana), Indonesia \$	Indonesia	100%	100%

\$ Assets of Foreign Subsidiaries classified as held for sale.

\* Wholly owned Subsidiary of SSCILLC

\*\*Owner's Interest in Krishna Holdings Ltd- UNCL- 55.54%, MHL-44.46%

Beneficial Interest in SSCILLC -MUHL- 51%, MHL-49%

@BRMC and Smooth Energy has applied for strike off

#### Note 32 Contingent Liabilities (to the extent not provided for) (Ind AS 37):

#### (a) Claims against the Group not acknowledged as debt:

			₹ in lakns
Particulars	Brief Description of Matter	As at March 31, 2020	As at March 31, 2019
	Claims against the Companies not acknowledged as debts in respect of CCI matter	16,732.00	16,732.00

statute de la la de la sec

The Company had filed appeals against the order of the Competition Commission of India ("CCI") dated August 31, 2016. Upon the National Company Law Tribunal ("NCLAT") disallowing its appeal against the CCI order dated 31/08/2016, aggrieved by the NCLAT order, the company had filed an appeal before the Hon'ble Supreme Court. The Hon'ble Supreme Court has, by its order dated 18/01/2019, granted a stay against the NCLAT order. Consequently, the Company has deposited an amount of Rs. 1673 lakhs equivalent to 10% of the penalty amount.

Based on the legal opinion taken at UltraTech Cement Limited level, the Company believes that it has a good case in this matter. Considering the uncertainty relating to the outcome of this matter, no provision has been considered in the books of accounts.

(b)As per Resolution Plan approved by NCLAT vide its order dated 14/11/2018, upon discharge and payment of resolution amount, all contingent liabilities, additional liabilities, litigations including statutory operational creditors and claims against the company upto the transfer date, stands fully discharged without

any payment and there will be no recourse to the company.

#### (c) Letter of Credit

		₹ in lakhs
Particulars	As at March 31, 2020	As at March 31, 2019
Letter of Credit opened by Banks	2,913.10	77.38

#### Note 33 Capital and other commitments:

Estimated amount of contracts remaining to be executed on capital account, not provided for (net of advances) ₹ 11550.22 lakhs. (March 31, 2019 ₹ 17398.48 lakhs).

#### Note 34A Employee Benefits (Ind AS 19):

### I. UltraTech Nathdwara Cement Limited

### (A) Defined Benefit Plans:

#### (a) Gratuity:

The gratuity payable to employees is based on the employee's service and last drawn salary at the time of leaving the services of the Group and is in accordance with the Rules of the Group for payment of gratuity.

#### Inherent Risk

The plan is defined benefit in nature which is sponsored by the company and hence it underwrites all the risks pertaining to the plan. In particular, this exposes the company to actuarial risk such as adverse salary growth, change in demographic experience, inadequate return on underlying plan assets. This may result in an increase in cost of providing these benefits to employee in future. Since the benefits are lump sum in nature the plan is not subject to any longevity risks.

			₹ in lakhs
	Particulars	As at March 31, 2020	As at March 31, 2019
		Gra	ituity
		Funded	Funded
	Change in defined benefit obligation		
(i)	Balance at the beginning of the year	925.71	863.01
	Adjustment of: Current Service Cost	334.32	84.10
	Past Service Cost	98.70	-
	Interest Cost	97.28	67.57
	Actuarial (gains) losses recognised in Other Comprehensive Income:		
	- Change in Financial Assumptions	91.42	3.33
	- Change in Demographic Assumption	-	-
	- Experience Changes Benefits Paid from the fund	(19.22)	(29.11)
		(60.52)	(63.18)
	Balance at the end of the year	1,467.70	925.71
	Change in Fair Value of Assets		
(ii)	Balance at the beginning of the y	1,292.98	356.66
	Expected Return on Plan Assets Interest income	3.72 118.21	4.45 27.93
	Re measurements due to:	110.21	
	Contribution by the employer Benefits Paid from the fund	- (60.52)	967.12 (63.18)
	Balance at the end of the year	1,354.38	1,292.98
(iii)	Net Asset / (Liability) recognised in the Balance Sheet Present value of Defined Benefit	(1,467.70)	(925.71)
()	Obligation Fair Value of Plan Assets	1,354.38	1,292.98
	Net Asset / (Liability) in the		
	Balance Sheet	(113.33)	367.27
(iv)	Expenses recognised in the Consolidated Statement of		
	Profit and Loss Current Service Cost	334.32	84.10
	Interest Cost Total Expense	(20.92)	39.65
	Less: Transferred to Pre-operative	313.40	123.74
	Expenses	-	-
	Amount charged to the Consolidated Statement of Profit and Loss	313.40	123.74
	Re-measurements recognised in Other Comprehensive Income (OCI):		
(v)	Changes in Financial Assumptions and experience changes	72.21	(25.79)
	Actual return on Plan assets less interest on plan assets	(3.72)	(4.45)
	Amount recognised in Other Comprehensive Income (OCI):	68.49	(30.24)
(vi)	Maturity profile of defined benefit obligation: Within the next 12 months Between 1 and 5 years Between 5 and 10 years 10 Years and above	94.06 390.76 791.45 1,751.66	60.31 233.13 439.41 1,516.24

	Sensitivity analysis for significant assumptions:*		
(vii)	Increase/(Decrease) in present value of defined benefits obligation at the end of the year	1,467.70	925.71
	1% increase in discount rate	(117.43)	(77.58)
	1% decrease in discount rate	135.49	89.93
	1% increase in salary escalation rate	133.93	89.74
	1% decrease in salary escalation rate	(118.30)	(78.80)
	1% increase in employee turnover rate	(3.06)	4.15
	1% decrease in employee turnover rate	3.23	(4.78)
<i>.</i>	The major categories of plan		
(viii)	assets as a percentage of total		
	<b>plan @</b> Insurer Managed Funds Debt, Equity and Other Instruments	100% NA	100% NA
(ix)	Actuarial Assumptions: Discount Rate (p.a.) Turnover Rate	6.84% 2.00%	7.79% 2.00%
	Mortality tables	Indian Assured Lives Mortality (2006-08) Ult	Lives Mortality
	Salary Escalation Rate (p.a.)	7.00%	7.00%
	Retirement age :		
	Management -	60	60
	Non-Management- Weighted Average duration of	58	58
(x)	Defined benefit obligation	11	11

\*The sensitivity analysis have been determined based on reasonably possible changes of the respective assumptions occurring at the end of the reporting period, while holding all other assumptions constant.

\*Indian Assured Lives Mortality (2006-08) Ult table.

The sensitivity analysis presented above may not be representative of the actual change in the projected benefit obligation as it is unlikely that the change in assumptions would occur in isolation of one another as some of the assumptions may be correlated.

Furthermore, in presenting the above sensitivity analysis, the present value of the projected benefit obligation has been calculated using the projected unit credit method at the end of the reporting period, which is the same method as applied in calculating the projected benefit obligation as recognised in the balance sheet. There was no change in the methods and assumptions used in preparing the sensitivity analysis from prior years.

#### (xi) Discount Rate:

The discount rate is based on the prevailing market rates of Indian government securities for the estimated terms of obligations.

### (xii) Salary Escalation Rate:

The estimates of future salary increases are considered taking into account inflation, seniority, promotion and other relevant factors.

(xiii) The Group's expected contribution during next year is ₹ 4.11 lakhs (March 31, 2019 ₹ Nil).

#### II. Star Super Cement Industry LLC

#### **Employees terminal benefits**

For employees terminal benefit provision, actuarial calculations are not made and also it is unfunded. Hence, provision is made on the assumption that all employees were to leave as of the end of the reporting period since this provides, in management's opinion, a reasonable estimate of the present value of the terminal benefits. During the period, the Company has recognised Rs. 36.86 Lakhs (Previous Year Rs 22.40 Lakhs) in the statement of Profit and Loss on account of employees terminal benefit provision and as at the balance sheet date the liability towards the same is Rs. 315.19 Lakhs (Previous Year Rs 389.70 Lakhs) disclosed under 'Liabilities Classified as Held For Sale'.

#### Note 34B Segment Reporting (Ind AS 108):

The Company is engaged in only one segment viz 'Manufacturing of Cement & Clinker' and as such, there is no separate reportable segment as per Ind AS 108 'Operating Segments'. Presently, the Company's operations are predominantly confined in India.

			₹ in lakhs
Segment Revenue	Within India	Outside India #	Total
Sales	<b>1,36,687.03</b> (1,16,864.62)	<b>93,096.98</b> (1,07,624.13)	<b>2,29,784.01</b> (2,24,488.75)
Other Income	<b>5,554.10</b> (5,897.88)	6,613.87	<b>12,167.97</b> (6,130.70)
Total Income	1,42,241.13	99,710.85	2,41,951.98
	(1,22,762.50)	(1,07,856.95)	(2,30,619.45)
Particulars	Within India	Outside India #	TOTAL
Non-Current Segment Assets*	1,70,939.78	59,080.59	2,30,020.37
	(1,69,350.05)	(59,014.50)	(2,28,364.55)

\* Excludes Tax Assets and Financial Assets.

# Assets of foreign subsidiaries classified as held for sale (refer note no. 43).

^ Bracket Figures denote Previous year Figures.

#### Note 35

Related party disclosures (Ind AS 24): Names of Related Parties with whom transactions were carried out during the year:

Name of Related Party	Relationship
UltraTech Cement Limited (w.e.f. 20 November 2018)	Holding company
Star Cement Co LLC	Fellow Subsidiary
Mr. D. D. Rathi- Non Executive Independent Director	Key Management Personnel (KMP)
Mrs. Alka Bharucha- Non Executive Independent Director	Key Management Personnel (KMP)
Mr. Rajendra Vijay- Chief Financial Officer	Key Management Personnel (KMP)

## (a) The following transactions were carried out with the related parties in the ordinary course of business:

		₹ in lakhs
Nature of Transaction/Relationship	Year Ended	Year Ended
	March 31, 2020	March 31, 2019
Sale of Cement and clinker:		
Holding Company	1,62,413.14	45,952.40
Fellow Subsidiary	1,123.30	-
Total	1,63,536.44	45,952.40
Sale of Traded Products:		
Holding Company	155.94	-
Total	155.94	-
Purchase of Goods:		
Holding Company	14,627.75	18,841.02
Fellow Subsidiary (Materials/ Fixed Assets)	4,378.52	182.12
Total	19,006.27	19,023.14
Services received from:		
Holding Company	147.77	9.78
Fellow Subsidiary	359.53	-
KMP (Remuneration)	62.01	434.87
KMP (Director Sitting fees)	2.65	-
Total	571.97	444.65
Interest expense		
Holding company (on Inter Corporate deposit )	14,640.25	5,534.49
Total	14,640.25	5,534.49
Other Transactions		
Holding company	147.31	-
Total	147.31	-
Equity Share Issued against Conversion of Preference Shares		
Holding Company	-	1,90,000.00
Total	-	1,90,000.00
Inter Corporate Deposits Received		
Holding Company	-	1,83,475.00
Total	-	1,83,475.00
Inter Corporate Deposits Repaid		
Holding Company	1,055.00	3,500.00
Total	1,055.00	3,500.00
Interest Expense on cumulative redeemable preference shares		
Holding Company	-	2,920.27
Total	-	2,920.27
Corporate Guarantees given by Holding Company		2,520.27
Holding Company	-	3,05,000.00
Total		3,05,000.00
		5,05,000.00

#### (b) Outstanding balances:

		₹ in lakhs
Nature of Transaction/Relationship	As at	As at
	March 31,2020	March 31,2019
Equity Share Capital		
Holding Company	3,40,000.00	3,40,000.00
Total	3,40,000.00	3,40,000.00
Loans and Advances:		
Holding Company (including ICD and Interest payable)	1,79,993.59	1,81,158.10
Total	1,79,993.59	1,81,158.10
Advances from Customers		
Holding Company	8,084.76	5,500.00
Total	8,084.76	5,500.00
Corporate Guarantees		
Holding Company	3,05,000.00	3,05,000.00
Total	3,05,000.00	3,05,000.00
Trade and other Receivables:		
Holding Company	241.46	459.47
Total	241.46	459.47
Trade Payables:		
Holding Company	176.00	17.21
Fellow Subsidiary	493.47	180.80
Total	669.47	198.02

#### Terms and Conditions of transactions with Related Parties:

The sales to and purchases from related parties are made in the normal course of business and on terms equivalent to those that prevail in arm's length transactions. Outstanding balances at the year-end are unsecured. There have been no guarantees provided or received for any related party receivables or payables.

For the year ended March 31, 2020, the Group has not recorded any impairment of receivables relating to amounts owed by related parties. This assessment is undertaken each financial year through examining the financial position of the related party and the market in which the related party operates.

#### Note 36 Income Taxes (Ind AS 12):

### I. The tax effect of significant timing differences that has resulted in deferred tax assets and liabilities are given below:

ItraTech Nathdwara Cement Limited	<u> </u>	₹ in lakh
Particulars	31st March 2020	31st March 20
a) Deferred Tax Liability		
Tangible and Intangible Assets	34,534.67	35,483.6
Other items	1,462.29	-
Total (a)	35,996.96	35,483.6
b) <b>Deferred Tax Asset</b> Unabsorbed Depreciation and Business Losses Allowances for Expected Credit Losses	(1,66,226.99)	(79,768.2 (21,302.0
Disallowance under Income Tax Act, 1961	(1,417.68)	(1,417.6
Total (b)	(1,67,644.67)	(1,02,487.9
Deferred Tax Liability/ (Assets) - (a+b) *	-	-
Less: Provided upto last year - Liability / (Assets)	-	-
Deferred Tax for the year - Liability / (Assets)	-	-
Recognised in P&L for the period/ year - Liability / (Assets) *	_	

\* Deferred tax assets have not been recognised in respect of allowances for business losses and unabsorbed depreciation and temporary deductible differences aggregating to Rs. 1,31,647.71 Lakhs as at 31st March 2020, where it is not probable that sufficient taxable income will be available in the future against which such deferred tax assets can be realised in the normal course of business.

B. Merit Plaza Limited		₹ in lakhs
Particulars	31st March 2020	31st March 2019
a) <b>Deferred Tax Liability</b> Deferred tax liability on fair valuation of Freehold Land	56.17	87.87
Total (a)	56.17	87.87
b) Deferred Tax Asset		
MAT Credit Entitlement	-	-
Total (b)	-	-
Deferred Tax Liability/ (Assets) - (a+b)	56.17	87.87
Less: Provided upto last period - Liability / (Assets)	87.87	116.06
Deferred Tax for the period - Liability / (Assets)	(31.71)	(28.19)
Recognised in P&L for the period - Liability / (Assets)	(31.71)	(28.19)

II. The reconciliation of estimated income tax expense at applicable income tax rate to income tax expense reported in Statement of Profit and Loss:

		₹ in lakhs
Particulars	31 March 2020	31 March 2019
Profit before Tax from Continuing Operations	4,921.11	(1,25,591.71)
Profit before Tax from Discontinuing Operations	9,003.32	2,044.55
Total Profit Before Tax	13,924.43	(1,23,547.16)
Applicable Income Tax Rate	34.94%	34.94%
Expected Income Tax Expense	4,865.75	(43,172.32)
Tax effect of adjustments to reconcile expected income tax expense to reported income tax expense:		
Recognition of Deferred Tax Asset on losses of previous years to the extent of Tax Expense of current year	(1,720.78)	(2,531.40)
Effect of unused tax losses on which deferred tax asset has not been recognised	202.20	44,316.86
Effect of Different Tax Rate in Local and Foreign Jurisdiction	256.72	2,883.44
Others	28.52	(2.67)
Income Tax Expense recognised in Statement of Profit and Loss for continuing and discontinuing operations	3,632.42	1,493.91

#### III. Unrecognised temporary differences:

Certain subsidiaries of the group have undistributed earnings which, if paid out as dividends, would be subject to tax in the hands of the recipient. An assessable temporary difference exists, but no deferred tax liability has been recognised as the parent entity is able to control the timing of distributions from this subsidiary and is not expected to distribute these profits in the foreseeable future.

#### Note 37 Earnings per Share (EPS) (Ind AS 33):

	₹ in lakhs
Year Ended	Year Ended
March 31, 2020	March 31, 2019
4,951.93	(1,25,554.03)
3,40,00,00,000	3,40,00,00,000
-	-
2 40 00 00 000	1 00 64 33 103
3,40,00,00,000	1,00,64,22,183
0.15	(12.48)
3,40,00,00,000	1,00,64,22,183
	-
3,40,00,00,000	1,00,64,22,183
0.15	(12.48)
	March 31, 2020 4,951.93 3,40,00,00,000 - 3,40,00,00,000 0.15

## Note 38 Auditors' remuneration including remuneration for Subsidiaries' Auditors (excluding GST) and expenses:

		₹ in lakhs
Particulars	Year Ended	Year Ended
Pai ticulai s	March 31, 2020	March 31, 2019
(a) Statutory Auditors:		
Audit fees (including Quarterly Limited Reviews)	23.74	36.00
Audit fees (Other Auditors)	40.45	44.49
Tax audit fees	3.00	3.00
Fees for other services	-	3.75
Expenses reimbursed	1.93	0.47
(b) Cost Auditors:		
Audit fees	1.00	1.00
Fees for other services	-	0.23
Expenses reimbursed	-	0.22

#### Note 39A Classification of Financial Assets and Liabilities (Ind AS – 107):

Classification of Financial Assets and Liabilities (Ind AS – 107): ₹ in lakhs				
	As at March 31, 2020		As	at
Particulars			March 31, 2020 March 31, 2019	
	Carrying Value	Fair Value	Carrying Value	Fair Value
Financial Assets at amortised cost				
Trade Receivables	-	-	497.65	497.65
Loans	1,15,945.22	1,15,945.22	1,06,490.90	1,06,490.90
Cash and Cash Equivalents	250.11	250.11	722.30	722.30
Bank balances other than Cash and cash equivalents	6,566.47	6,566.47	6,516.29	6,516.29
Other Financial Assets	308.54	308.54	228.27	228.27
Fair Value				
Hedging				
Instruments				
Derivative Assets	-	-	2917.80	2917.80
Total Financial	1,23,070.35	1,23,070.35	1,17,373.21	1,17,373.21
liabilities at amortised cost				
Borrowing	4,44,502.04	4,44,502.04	4,49,263.10	4,49,263.10
Trade Payables	6,509.43	6,509.43	7,164.99	7,164.99
Other Financial Liabilities	12,345.95	12,345.95	8,621.42	8,621.42
Fair Value				
Hedging				
Instrument				
Derivative Liability	5280.18	5280.18	-	-
Total	4,68,637.60	4,68,637.60	4,65,049.51	4,65,049.51

#### Note 39B Fair Value Measurements (Ind AS 113):

(I) The fair values of the financial assets and liabilities are included at the amount at which the instrument could be exchanged in an orderly transaction in the principal (or most advantageous) market at measurement date under the current market condition regardless of whether that price is directly observable or estimated using other valuation techniques.

The Group has established the following fair value hierarchy that categorises the values into 3 levels. The inputs to valuation techniques used to measure fair value of financial instruments are:

Level 1: This hierarchy uses quoted (unadjusted) prices in active markets for identical assets or liabilities. The fair value of all bonds which are traded in the stock exchanges is valued using the closing price or dealer quotations as at the reporting date.

Level 2: The fair value of financial instruments that are not traded in an active market (For example traded bonds, over the counter derivatives) is determined using valuation techniques which maximize the use of observable market data and rely as little as possible on company specific estimates. The mutual fund units are valued using the closing Net Asset Value. If all significant inputs required to fair value an instrument are observable, the instrument is included in Level 2.

Level 3: If one or more of the significant inputs is not based on observable market data, the instrument is included in Level 3.

		₹ in lakhs	
Particulars	Fair	Fair Value	
	As at	As at	
	March 31, 2020	March 31, 2019	
Fair value Hedge Instruments			
Derivative assets – Level 2	-	2,917.80	
Total	-	2,917.80	
Fair value Hedge Instruments			
Derivative liability – Level 2	5,280.18	-	
Total	5,280.18	-	

The management assessed that cash and bank balances, trade receivables, loans, trade payables, cash credits and other financial assets and liabilities approximate their carrying amounts largely due to the short-term maturities of these instruments.

The fair value of forward foreign exchange contracts is calculated as the present value determined using forward exchange rates and interest rate curve of the respective currencies.

(II) Disposal group classified as held for sale: The group continued to classify its foreign subsidiaries mainly in Dubai and China as a disposal group held for sale as the Company satisfied the criteria mentioned in Ind AS 105 with respect to extension of the period to complete the sale beyond one year and measured these disposal group at lower of their carrying amount and fair value less cost to sell.

The group has measured its disposal group at Rs 54,820 Lakhs as at March 31, 2020 (March 31, 2019: Rs 54,820 Lakhs). Based on the current discussion with the potential buyer, the fair value less costs of disposal of this net assets held for sale exceeds its carrying amount as at March 31, 2020 and therefore there is no further impairment loss required to be recognised during the year.

The fair value of net assets held for sale are determined by an independent valuer during the year ended March 2019 based on the 'Enterprise Value (EV)' of these Companies using Comparable Company Multiple (CCM) method. The fair value measurement is categorised as level 2 of the fair value hierarchy. During the current year the group has reversed the liability of Rs 3217.90 lakhs payable to third party by its subsidiary in Dubai excluded from disposal group as stated above and disclosed it under the head "Other operating income".

(III) Loan receivable from Body Corporate: The Company has loan receivables amounting to Rs 114,960.63 lakhs [Net of impairment of Rs 64,308.44 lakhs] as on March 31, 2020 [as at March 31, 2019: Rs 116,633.33 Lakhs (Net)]. The fair value of the equity shares pledged by the Body Corporate are determined by an independent valuation expert during the year ended March 2019. The fair value measurement is categorised as level 2 of the fair value hierarchy. In addition to the pledge of shares and other securities of the Body Corporate, the Company also has a collateral in respect of such loan granted through a pledge agreement with Body Corporate. The carrying value of the loan receivables are compared with the valuation of such collateral determined from the index price published by a company of international repute. The Company determined that fair value of equity shares determined during the year ended March 31, 2019 and the value of such pledge securities is higher than the carrying value of loan receivables as on March 31, 2020 and therefore no further impairment is required.

#### Note 40 Financial Risk Management Objectives (Ind AS 107):

The Group's principal financial liabilities, other than derivatives, comprises of borrowings, trade and other payables. The main purpose of these financial liabilities is to finance the Group's operations. The group's principal financial assets, other than derivatives include trade and other receivables, investments and cash and cash equivalents that derive directly from its operations.

The company's activities expose it to market risk, liquidity risk and credit risk. The company's overall risk management focuses on the unpredictability of financial markets and seeks to minimise potential adverse effects on the financial performance of the company. The company uses derivative financial instruments, such as foreign exchange forward contracts that are entered to hedge foreign currency risk exposure, variable interest rate exposure, commodity price risks. Derivatives are used exclusively for hedging purposes and not as trading or speculative instruments.

Risk	Exposure Arising From	Measurement	Management
I) Market Risk			
A) Foreign Currency Risk	Committed commercial transaction	Cash Flow Forecasting	(a) Forward foreign exchange contracts
	Financial asset and Liabilities not denominated in INR	Sensitivity Analysis	
B) Interest Rate Risk	Long Term Borrowings at variable rates	Sensitivity Analysis, Interest rate movements	(a) Portfolio Diversification
II) Credit Risk	Trade receivables, Investments, Derivative financial instruments, Loans and Bank balances	Ageing analysis, Credit Rating	<ul><li>(a) Credit limit &amp; credit worthiness</li><li>monitoring,</li><li>(b) Criteria based approval process</li></ul>
III) Liquidity Risks	Borrowings and Other Liabilities and Liquid Investments	Rolling cash flow forecasts	(a) Adequate unused credit lines and borrowing facilities

The Group has standard operating procedures and investment policy for deployment of surplus liquidity, which allows investment in debt securities and mutual fund schemes of debt categories only and restricts the exposure in equity markets.

The Corporate treasury team updates the Audit Committee on a quarterly basis about the implementation of the above policies. It also updates to the Internal Risk Management Committee of the Group on periodical basis about the various risks to the business and status of various activities planned to mitigate the risks.

#### I) Market Risk:

Market risk is the risk of loss of future earnings, fair values or future cash flows that may result from a change in the price of a financial instrument. The value of a financial instrument may change as a result of changes in the interest rates, foreign currency exchange rates, commodity prices, equity prices and other market changes that affect market risk sensitive instruments. Market risk is attributable to all market risk sensitive financial instruments including investments and deposits, foreign currency receivables, payables and borrowings.

#### A) Foreign Currency Risk:

Foreign currency risk is the risk of impact related to fair value or future cash flows of an exposure in foreign currency, which fluctuate due to changes in foreign exchange rates. The Company's exposure to the risk of changes in foreign exchange rates relates primarily to the import of fuels, raw materials & spare parts, capital expenditure and the Company's net investments in foreign subsidiaries.

When a derivative is entered into for the purpose of being a hedge, the Company negotiates the terms of those derivatives to match the terms of the hedged exposure.

The Company evaluates exchange rate exposure arising from foreign currency transactions. The Company follows established risk management policies and standard operating procedures. It uses derivative instruments like foreign currency swaps and forwards to hedge exposure to foreign currency risk.

		₹ in lakhs
Outstanding foreign currency exposure (Gross) as at	March 31, 2020	March 31, 2019
Trade Payables		
USD	65.92	188.03
Euro	101.90	-
Others	45.48	-

#### Foreign currency sensitivity on unhedged exposure:

100 bps increase or decrease in foreign exchange rates will have the following impact on profit before tax.

	As at	As at	
Particulars	March 31, 2020	March 31, 2019	
USD	(0.66)	(1.88)	
Euro	(1.02)	-	
Others	(0.45)	-	

Note: If the rate is decreased by 100 bps profit will increase by an equal amount.

#### B) Interest rate risk:

Interest rate risk is the risk that the fair value or future cash flows of a financial instrument will fluctuate because of changes in market interest rates. The company's exposure to the risk of changes in market interest rates relates primarily to the company's long term and short term borrowings with floating interest rates. The company constantly monitors the credit markets and rebalances its financing strategies to achieve an optimal maturity profile and financing cost.

#### Interest rate exposure

Interest rate exposure		₹ in lakhs
Particulars	Total borrowings	Floating rate borrowings
INR	4,48,552.04	4,48,552.04
Total as at March 31, 2020	4,48,552.04	4,48,552.04
INR	4,49,938.10	4,49,938.10
Total as at March 31, 2019	4,49,938.10	4,49,938.10

#### Foreign Currency and Interest Rate Risk Management:

#### Forward Exchange Contracts:

#### (A) Derivatives for hedging currency and interest rates, outstanding are as under:

					in lakns
Particulars	Hedged item	Currency	As at March 31, 2020	As at March 31, 2019	Cross Currency
	Loans	USD	1,520.00	1,850.00	Rupees
Forward Contracts	Imports	USD	30.00	32.99	Rupees
	Imports	EURO	0.00	1.35	Rupees

#### II) Credit Risk Management:

Credit risk arises when a customer or counterparty does not meet its obligations under a financial instrument or customer contract, leading to a financial loss. The company is exposed to credit risk from its operating activities (primarily trade receivables) and from its financing / investing activities, including deposits with banks, foreign exchange transactions and financial guarantees. The company has no significant concentration of credit risk with any counterparty.

₹ in lakhs

#### **Trade receivables**

Trade Receivables in case of UNCL consists of UltraTech Cement Ltd. only for the year 2019-20.

Total Trade receivables as on March 31, 2020 is ₹ nil (March 31, 2019 is ₹ 497.65 lakhs)

The group has total exposure in sales 99.96% (March 31, 2019 is 41%) and in receivables nil (March 31, 2019 is 93.17%).

#### Movement of provision for doubtful debts:

Particulars	March 31, 2020	March 31, 2019
Opening provision	61,943.41	62,485.79
Add: Provided during the year	33.71	-
Less: Provision written off	61,977.12	542.38
Closing Provision	-	61,943.41

#### Investments, Derivative Instruments, Cash and Cash Equivalent and Bank Deposit

Credit Risk on cash and cash equivalent, deposits with the banks / financial institutions is generally low as the said deposits have been made with the banks / financial institutions who have been assigned high credit rating by international and domestic rating agencies.

Credit Risk on Derivative Instruments is generally low as Group enters into the Derivative Contracts with the reputed Banks and Financial Institutions. Investments of surplus funds are made only with approved Financial Institutions / Counterparty. Investments primarily include investment in units of mutual funds, quoted Bonds, Non-Convertible Debentures issued by Government / Semi Government Agencies / PSU Bonds / High Investment grade corporates etc. These Mutual Funds and Counterparties have low credit risk.

#### III) Liquidity risk management:

Liquidity risk is defined as the risk that the company will not be able to settle or meet its obligations on time or at reasonable price. Prudent liquidity risk management implies maintaining sufficient cash and marketable securities and the availability of funding through an adequate amount of credit facilities to meet obligations when due. The company's treasury team is responsible for liquidity, funding as well as settlement management. The Company is not generating enough surplus to fund its future funding requirements however the Company has mitigated this risk basis the support letter obtained from holding company to fund its immediate or long term funding requirement and its plan to monitise its investment in foreign subsidiary. In addition, processes and policies related to such risks are overseen by senior management. Management monitors the company's liquidity position through rolling forecasts on the basis of expected cash flows.

The table below provides details regarding the remaining contractual maturities of financial liabilities and investments held for managing the risk at the reporting date based on contractual undiscounted payments.

				₹ in lakhs
As at March 31, 2020	Less than 1 year	1 to 5 years	More than 5 Years	Total
Borrowings (including current maturities of long- term debts)	1,83,310.90	35,775.00	2,29,466.14	4,48,552.04
Trade Payables	6,509.43	-	-	6,509.43
Interest accrued but not due on borrowings	2,869.22	-	-	2,869.22
Liability for corporate guarantee	4,937.14	-	-	4,937.14
Others	489.59	-	-	489.59
Derivative Liability	5,280.18	-	-	5,280,18

				₹ in lakhs
As at March 31, 2019	Less than 1 year	1 to 5 years	More than 5 Years	Total
Borrowings (including current maturities of long- term debts)	1,80,650.00	29,025.00	2,40,263.10	4,49,938.10
Trade Payables	7,164.99	-	-	7,164.99
Interest accrued but not due on borrowings	3,155.21	-	-	3,155.21
Liability for corporate guarantee	4,512.36	-	-	4,512.36
Others	278.85	-	-	278.85
Derivative Liability	-	-	-	-

#### Note 41 Capital Management (Ind AS 1):

The capital management of the Company is to (a) maximise shareholder value and provide benefits to other stakeholders and (b) maintain an optimal capital structure to reduce the cost of capital.

For the purposes of the Group's capital management, capital includes issued equity share capital, share premium and all other equity. The Group monitors capital using debt-equity ratio, which is total debt less liquid investments and bank deposits divided by total equity.

	···· · · · · · · · ·	₹ in lakhs
Particulars	As at March 31, 2020	As at March 31, 2019
Total Debt (Bank and other Borrowings)	4,48,301.93	4,49,215.80
Equity	(1,18,960.41)	(1,24,157.75)
Debt to Equity (Net)	(3.77)	(3.62)

#### Note 42 **Corporate Social Responsibility:**

Due to continuous losses in the previous three financial years, the Company is not required to spent any amount towards CSR activities during the current period.

#### Note 43 Assets / Disposal group held for sale (Ind AS 105):

## Discontinued operation: (a) Disposal of foreign operations :

During previous year, the Company had decided to sell its foreign operation mainly in China and UAE, held through it's subsidiaries. The company is in process of negotiation with the buyer and continue to classify these investments as "held for sale" as per Ind AS 105. The Company has classified these investments as held for sale as they meet the criteria laid down under Ind AS-105.

#### (b) Analysis of profit/ (loss) for the year from discontinued operation

		₹ in lakhs
Profit/ (Loss) for the period from discontinued operation	31st March 2020	31st March 2019
Revenue from operation including Other income Expenses	95,114.99 86,111.67	34,387.41 28,892.97
Profit before tax	9,003.32	5,494.44
Tax expenses	3,663.24	1,531.59
Profit after tax	5,340.08	3,962.85

#### (c) Major classes of assets and liabilities classified as held for sale

		₹ in lakhs
Particulars	31st March 2020	31st March 2019
Assets		
Property, Plant and Equipment (Incl CWIP & Intangibles)	58,944.66	58,944.66
Financial assets	31,385.12	31,385.12
Other assets	13,389.77	13,389.77
Assets Classified as held for sale	1,03,719.56	1,03,719.56
Liabilities		
Financial liabilities	45,078.12	45,078.12
Provisions	-	-
Other liabilities	3,821.44	3,821.44
Liabilities Classified as held for sale	48,899.56	48,899.56
Net assets directly associated with discontinued operation	54,820.00	54,820.00

#### (d)CASH FLOW FROM DISCONTINUING OPERATIONS

(d)CASH FLOW FROM DISCONTINUING OPERATIONS		₹ in lakhs
Particulars	31st March 2020	31st March 2019
Opening Cash & Cash Equivalents	2,746.24	2,393.76
Cash flows from Operating activities of discontinuing operations	3,479.13	5,754.69
Cash flows from Investing activities of discontinuing operations	(880.22)	(5,494.04)
Cash flows from Financing activities of discontinuing operations	(3,033.38)	91.83
Net cash inflows	(434.47)	352.48
Closing Cash & Cash Equivalents	2,311.77	2,746.24

#### Note 44 Revenue (Ind AS115)

(A) The Company is primarily in the Business of manufacture and sale of cement and cement related products. The product shelf life being short, all sales are made at a point in time and revenue is recognised as per offtake agreement.

### (B) Reconciliation of revenue recognised from Contract liability:

or revenue recognised from contract hability.			
		₹ in Lakhs	
	Year Ended	Year Ended	
Particulars	March 31, 2020	March 31, 2019	
Closing Contract liability-Advances from Customers	8,090.30	8,768.36	

The Contract liability outstanding at the beginning of the year has been recognised as revenue during the year ended March 31, 2020.

#### (C) Reconciliation of revenue as per contract price and as recognised in statement of profit and loss:

		₹ in Lakhs
Particulars	Year Ended	Year Ended
Particulars	March 31, 2020	March 31, 2019
Revenue as per Contract price	1,27,688.49	1,16,509.13
Less: Discounts and incentives	-	-
Revenue as per statement of profit and loss	1,27,688.49	1,16,509.13

#### Information as per the requirement of Section 22 of The Micro, Small and Medium Enterprises Development Act, 2006 Note 45

		1	₹ in Lakhs
Particulars		As at March 31, 2020	As at March 31, 2019
(a)	(i) The principal amount remaining unpaid to any supplier at the end of accounting year included in trade payables	317.60	54.13
	(ii) The interest due on above (iii) The total of (i) & (ii)	- 317.6	- 54.13
(b)	The amount of interest paid by the buyer in terms of section 16 of the Act	-	-
(c)	The amount of the payment made to the supplier beyond the appointed day during the accounting year	-	-
(d)	The amounts of interest accrued and remaining unpaid at the end of financial year	-	-
(e)	The amount of interest due and payable for the period of delay in making payment (which have been paid but beyond the due date during the year) but without adding the interest specified under this Act.	-	-
(f)	the amount of further interest remaining due and payable even in the succeeding years, until such date when the interest dues above are actually paid to the small enterprise, for the purpose of disallowance of a deductible expenditure under section 23 of the Micro, Small and Medium Enterprises Development Act, 2006.	-	-

The above information has been determined to the extent such parties have been identified and the Company is in the process of further identifying MSME parties as per the ('The Micro Small & Medium Enterprises Development Act 2006') and accordingly no provision of interest has been made during the period, in the books of accounts and the same is relied upon by the auditors.

## Note 46 Additional Information as required by Paragraph 2 of Part III - General Instruction for Preparation of CFS of Schedule III of the Companies Act, 2013.

									₹ in Lakhs
Sr. No	Net Assets i.e. total assets minus total liabilities		Share in profit or loss		Share in Other Comprehensive Income (OCI)		Share in Total Comprehensive Income (TCI)		
	Name of the entity in the group	As %of consolidated net assets	Amount (≹Lakhs)	As % of consolidate d profit / loss	Amount (₹Lakhs)	As %of consolidated OCI	Amount (₹ Lakhs)	As % of consolidate d TCI	Amount (₹ Lakhs)
1 2	Parent UltraTech Nathdwara Cement Ltd Subsidiaries Indian	100%	(1,19,411.29)	99%	4,924.38	100%	(68.49)	99%	4,855.89
(i) (ii) (iii) (iv)	Swiss Merchandise Infrastructure Pvt. Ltd. Merit Plaza Ltd. Smooth Energy Pvt. Ltd. Bahar Ready Mix Concrete Limited	0% 0% 0%	194.10 256.78 - -	0% 1% 0% 0%	1.25 32.93 (3.12) (3.50)		-	0% 1% 0% 0%	1.25 32.93 (3.12) (3.50)
	Total	100%	(1,18,960.41)	100%	4,951.94	100%	(68.49)	100%	4,883.45

Note 47

17 The following expenses are included in the different heads of expenses in the Consolidated Statement of Profit and Loss:

	Year	Ended March 31,	2020	Year Ended March 31, 2019			
Particulars	Raw Materials Consumed	Power and Fuel Consumed	Total	Raw Materials Consumed	Power and Fuel Consumed	Total	
Stores and Spares Consumed	1,125.76	461.09	1,586.85	532.87	204.77	737.65	
Royalty and Cess	4,463.81	-	4,463.81	3,976.88	-	3,976.88	

Note 48 (a)During previous year, exceptional items includes the financial impact of Approved Resolution Plan (ARP) effected in book of accounts in respect of discharge of obligations to financial, operational and statutory creditors. During previous year, as per ARP the company has identified assets and liabilities which are impaired and no longer payable have been disclosed under exceptional items.

(b) During previous year, as per Approved resolution plan Company has cancelled shares held by erstwhile shareholders and issued 1,500,000,000 equity shares of Rs. 10 each and 190,000,000 8.5% Cumulative Redeemable Preference Shares of Rs. 100 each to UltraTech Cement Limited. However the said Preference shares has been converted into 1,900,000,000 Equity shares of Rs 10 each on March 20, 2019.

#### Note 49 Leases:

#### (I) As a lessee (Ind AS 116)

(a) The Company has implemented Indian Accounting Standard for Leases ("Ind AS 116") with effect from April 1, 2019 using the modified retrospective approach, under which the cumulative effect of Initial application is recognized in retained earnings as on April 1, 2019. The effect of initial recognition as per Ind AS 116 is as follows:

	₹ in Lakhs
Particulars	As on April 01, 2019
Lease liability	543.67
Right of Use (ROU) asset	1,357.57
Prepaid Lease payment	500.00
Net Impact on Retained Earnings	313.90

(b) The difference between the future minimum lease rental commitments towards non-cancellable operating leases and finance leases reported as at March 31, 2019 compared to the lease liability as accounted as at April 1, 2019 is primarily due to contracts reassessed as lease contracts under Ind AS 116, reduction due to discounting of the lease liabilities as per the requirement of Ind AS 116 and exclusion of the commitments for the leases to which the Company has chosen to apply the practical expedient as per the standard.

											< III LdKIIS
Particulars	Gross Block				Deprecia	tion and Amo	ortisation		Net Block		
	As at	Reclassified	Additions	Deductions	As at	As at	Reclassified	For the	Deductions	As at	As at
	April 01, 2019	on account of Ind AS 116			March 31, 2020	April 01, 2019	on account of Ind AS 116	year		March 31, 2020	March 31, 2020
Leasehold Land					-					-	-
Leasehold Building					-					-	-
Plant and Machinery	1,519.90	500.00			2,019.90	662.33		252.49		914.81	1,105.08
Ships					-					-	-
Total	1,519.90	500.00	-	-	2,019.90	662.33	-	252.49	-	914.81	1,105.08

	₹ in Lakhs
Impact on Statement of Profit and Loss for FY20	Year Ended March 31,2020
Decrease in Power and Fuel, Freight & Forwarding expenses and Other expenses by	(422.16)
Increase in Finance cost by	30.83
Increase in Depreciation by	252.49
Net Impact on Statement of Profit and Loss	(138.84)

(e) Lease Expenses recognized in Statement of Profit and Loss, not included in the measurement of lease liabilities:

	₹ in Lakhs
Particulars	Year Ended
	March 31,2020
Expenses relating to short-term leases	11.44
Expenses relating to leases of low-value assets, excluding short-term leases	70.20
of low value assets	70.20

(f) Maturity analysis of lease liabilities- contractual undiscounted cash flows:

	₹ in Lakhs
Particulars	Year Ended March 31,2020
Less than one year	156.60
One to five years	-
More than five years	-
Total undiscounted lease liabilities at March 31, 2020	156.60
Discounted Lease liabilities included in the statement of financial position at March 31, 2020	152.34
Current lease liability	152.34
Non-Current lease liability	-

(g) The Weighted average incremental borrowing rate of 8.40% has been applied for measuring the lease liability at the date of initial application.

(h) Amounts recognised in Statement of Cash Flows:

	₹ in Lakhs
Particulars	Year Ended
· u deuluio	March 31,2020
Total cash outflow for leases	(422.16)

(i) Income from sub leasing of Right to use assets is ₹ nil.(i) Reconciliation of opening lease liability

(J) Reconciliation of opening lease liability
---

Particulars	₹ in Lakhs
Lease commitments as at 31 March 2019	2.20
Less: Impact of assessment of opening lease commitments under Ind AS 116*	(2.20)
Add/(less): contracts reassessed as lease contracts	543.67
Lease liabilities as on 1 April 2019	543.67

\* Being low value leased asset- excluded

₹in Lakhs

#### (II) As a lessee (Ind AS 17)

(a) Future minimum rentals payable under non-cancellable operating lease:

	₹ in Lakhs
Particulars	Year Ended March 31,2019
Not later than one year	2.20
Later than one year and not later than five years	-
More than five years	-

(b) Operating lease payment recognised in the Statement of Profit and Loss amounts to ₹ 195.14 Lakhs for the year ended March 31, 2019.

(c) General Description of leasing agreements:

- Leased Assets: Land, Godown, Offices, Flats, Machinery and Others.
- Future Lease rentals are determined on the basis of agreed terms.
- At the expiry of lease terms, the Company has an option to return the assets or extend the term by giving notice in writing.
- Lease agreements are generally cancellable and are renewable by mutual consent on mutually agreed terms.

#### Note 50 Estimation of uncertainty relating to the global health pandemic on COVID-I9 :

In light of the COVID-19 outbreak being declared a pandemic by the World Health Organisation, the group has been taking various precautionary measures to protect employees and workmen, their families, and the eco system in which they interact, while at the same time ensuring business continuity. This pandemic and government response are creating disruption in global supply chain and adversely impacting most of the industries which has resulted in global slowdown. The management has made an assessment of the impact of COVID-19 on the Group's operations including its plants located at Dubai and China, financial performance and position as at and for the year ended March 31, 2020 and has concluded that no there is no impact which is required to be recognised in the financial statements. Accordingly, no adjustments have been made to the financial statements.

\_ . . . .

In assessing the recoverability of its assets including inventory, receivables and loans ,the Group has considered internal and external information up to the date of approval of these financial statements. The group will continue to monitor any material changes on future economic conditions.

The Group have resumed operations in a phased manner at the plants in India, China and Dubai, taking cognizance of the Local Governments' views around resuming manufacturing activities with controlled entry and exit facilities, and after obtaining necessary permissions in this behalf.

Note 51 Previous year figures have been regrouped / reclassified wherever necessary to correspond with current year classification / disclosure.

Signatures to Note'1' to '51'

As per our report of even date attached

For MSKA & Associates Chartered Accountants ICAI Firm Registration No. 105047W

**Sd/-Anita Somani** Partner Membership No. 124118

Place : Mumbai Date : May 7 , 2020 For and on behalf of the Board of Directors

Sd/-K. C. Jhanwar Whole-time Director DIN: 01743559

sd/-**Rajendra Vijay** Chief Financial Officer

Place : Mumbai Date : May 7 , 2020 Sd/-Alka Bharucha Director DIN: 00114067

sd/-**Kamal Rathi** Company Secretary